ETHIOPIA



Service Provision Assessment 2021–22



Ethiopia Service Provision Assessment 2021–22

Final Report

Ethiopian Public Health Institute Addis Ababa, Ethiopia

> Ministry of Health Addis Ababa, Ethiopia

ICF Rockville, Maryland, USA

July 2023







This report presents the findings of the 2021–22 Ethiopia Service Provision Assessment (2021–22 ESPA). The survey received funding from the Government of Ethiopia (GoE) and the United States Agency for International Development (USAID). The Ethiopian Public Health Institute (EPHI) implemented the survey in collaboration with the Ministry of Health (MoH).

ICF provided technical assistance through The DHS Program, which assists countries in the collection of data to monitor and evaluate population, health and nutrition programmes.

Additional information about the 2021–22 ESPA may be obtained from the Ethiopian Public Health Institute (EPHI), Gulele Arbegnoch Street, Gulele Sub City, Addis Ababa, Ethiopia; telephone: +251.11.275.4647; fax: +251.11.275.4744; website: http://www.ephi.gov.et.

Information about The DHS Program may be obtained from ICF, 530 Gaither Road, Suite 500, Rockville, MD 20850, USA; telephone: +1-301-407-6500; fax: +1-301-407-6501; email: info@DHSprogram.com; internet: https://www.DHSprogram.com.

The contents of this report are the sole responsibility of EPHI and ICF and do not necessarily reflect the views of USAID, the United States Government, or other donor agencies.

Recommended citation:

Ethiopian Public Health Institute (EPHI) [Ethiopia], Ministry of Health (MoH) [Ethiopia] and ICF. 2023. *Ethiopia Service Provision Assessment 2021–22 Final Report*. Addis Ababa, Ethiopia, and Rockville, Maryland, USA: EPHI, MoH and ICF.

CONTENTS

		D FIGURES	
ACI	KNOWLI	EDGEMENTS	xvii
)	
		S AND ABBREVIATIONS	xxi
REA	ADING A	ND UNDESTANDING TABLES FROM THE 2021–22 ETHIOPIA SERVICE	
	PRO	VISION ASSESSMENT (ESPA)	XXV
1	OVE		1
1		RVIEW OF THE HEALTH SYSTEM IN ETHIOPIA	
	1.1	Country Context	
	1.2	Demographic Profile	
	1.3	Key Achievements in Ethiopia Health System	
	1.4	Progress towards Universal Health Coverage	
	1.5	Human Resources	
	1.6	Health Infrastructure	
	1.7	Health Financing	
	1.8	Medical Products and Supplies	
	1.9	Health Information System (HIS)	
	1.10	Health System in Ethiopia	
	1.11	Enabling Policies and Systems to Improve Health Outcomes	
		1.11.1 Health Policy	
		1.11.2 Health Strategic Plan	
	1.12	Public Private Partnership	
	1.13	Health Alignment and Harmonisation	
	1.14	Community Engagement	6
2	MET	HODOLOGY	7
	2.1	Overview	
	2.2	Institutional Framework	
	2.3	Objectives of the ESPA	
	2.4	Data Collection Methods	
	2.5	ESPA Content and Methods for Data Collection	
		2.5.1 Content of the 2021–22 ESPA	
		2.5.2 Data Collection Instruments	
		2.5.3 Data Collection Approaches	
	2.6	Sampling	
	2.0	2.6.1 Sampling Frame	
		2.6.2 Sample Design	
		2.6.3 Sampling Procedures and Sampled Facilities	
		2.6.4 Sampled Health Care Providers	
		2.6.5 Sampled Observation and Client Exit Interview	
		2.6.6 Sampling Weights	
	2.7	Training and Data Collection	
	2.1	2.7.1 Pre-Test	
		2.7.2 Main Assessment	
	2.8	Data Management and Analysis	
	2.9	Development of the Final Report	
		~ • · • · • · • · • · · · · · · · · · ·	

AVAI	LABILITY, QUA	FRASTRUCTURE, RESOURCES, MANAGEMENT, SERVIO LITY ASSURANCE SYSTEM AND HEALTH INFORMATION	ON
3.1	C		
3.2	•	ervices and Resources	
3.3		asic Client Services	
3.4		asic Amenities for Client Services	
3.5		Basic Equipment	
3.6		ions for Infection Control	
3.7		essing of Equipment for Reuse	
3.8		nostic Capacity	
3.9	•	ssential Medicine	
3.10	-	tems to Support and Maintain Quality Services	
	_	ment Meetings and Quality Assurance	
		Management Information System (HMIS)	
3.11		gement Practices at Facility Level	
		Supervision	
	-	ion of Health Service Providers	
3.12	Staffing pattern in	n Surveyed Facilities	35
3.13	Waste Manageme	ent	35
3.14	User Fees that De	ecrease Financial Barriers to Utilisation of Health Services	35
3.15	Patient Safety		36
CHIL	HEALTH AND	IMMUNISATION SERVICES	57
4.1	Background		57
4.2	Availability of Cl	hild Health and Immunisation Services	59
4.3	Child Health Serv	vices Readiness	60
4.4	Adherence to Gu	idelines for Sick Child Services Provision	63
	4.4.1 Full Asso	essment of Illnesses	63
	4.4.2 Diagnosi	is-specific Assessments	65
	_	r Opinion from Exit Interviews	
4.5		nt and Supportive System	
FAMI	LY PLANNING S	ERVICES	87
5.1	Family Planning	Services in Ethiopia	88
5.2		amily Planning Services	
	<u>-</u>	eptive Method Availability and Method Mix	
		cy of Availability of Family Planning Services	
		Planning Methods Offered and Provided	
		lity of Family Planning Commodities	
5.3		Service Readiness	
3.3			91
		es, Trained Staff, and Equipment to Support Quality Family	0.1
	_	Services	
~ ·		Prevention	
5.4		ndards for Quality Family Planning Service	94
		story and Physical Examination for First Visit Female Family	
	_	Clients	
		ing of Clients	
		eedback from Exit Interviews	
	5.4.4 Clients'	Knowledge of Contraceptive Methods	96

	5.5	Supportive Management For Providers of Family Planning service9	6
		5.5.1 Training9	6
		5.5.2 Supervision9	7
	5.6	Adolescent Health Services9	7
6	ANTI	ATAL CARE SERVICES11	.7
	6.1	Background11	7
	6.2	Availability of Antenatal Care Services11	8
	6.3	Antenatal Care Service Readiness11	9
	6.4	Items for Infection Control during Provision of Antenatal Care12	0
	6.5	Laboratory Diagnostic Capacity12	0
	6.6	Availability of Medicines, Vaccines, and Supplies for Routine Antenatal Care12	1
	6.7	Characteristics of Observed Antenatal Care Clients	1
	6.8	General Assessment and Client History for Observed First Visit ANC Clients12	2
		6.8.1 General Assessment and Client History for Observed First Visit ANC	
		Clients by Facility Type, Managing Authority, and Rural-urban Settings12	2
		6.8.2 General Assessment and Client History for Observed First-visit Antenatal	
		Care Clients by Regional Background12	.3
	6.9	Basic Physical Examination and Preventive Interventions for Antenatal Care Clients12	4
		6.9.1 Basic Physical Examination and Preventive Interventions for Antenatal	
		Care Clients by Facility Type, Managing Authority, and Rural-urban	
		Settings12	4
		6.9.2 Basic Physical Examination and Preventive Interventions for Antenatal	
		Care by Regional Background12	
	6.10	Counselling to Promote a Healthy Pregnancy Outcome	:5
		6.10.1 Counselling to Promote a Healthy Pregnancy Outcomes by Facility Type,	
		Managing Authority, and Rural-urban Settings	:5
		6.10.2 Counselling to Promote a Healthy Pregnancy Outcome by Regional	
		Background	6
	6.11	Content of ANC Counselling Related to Nutrition, Breastfeeding, and Family	_
		Planning	7
		6.11.1 Content of ANC Counselling Related to Nutrition, Breastfeeding, and	
		Family Planning by Facility Type, Managing Authority, and Rural-urban	
		Settings	. /
		6.10.2 Content of ANC Counselling Related to Nutrition, Breastfeeding, and	
	6.12	Family Planning by Regional Backgrounds	
	0.12	1 2	۰,0
		6.12.1 Content of Health Education Covered as Reported by Interviewed Clients by Facility Type, Managing Authority, and Rural-urban Settings	Q
		6.12.2 Content of Health Education Covered as Reported by Interviewed Clients	۰,0
		by Regional Background	Ω
	6.13	Antenatal Care Clients' Opinion	
	6.14	Management and Support System	
	6.15	Prevention of Mother-to-Child Transmission of HIV (PMTCT)	
	0.15	6.15.1 PMTCT Service Availability	
		6.15.2 PMTCT Service Readiness 13	
	6.16	Malaria Services in Facilities Offering Antenatal Care Services	
	6.17	Malaria Training for Antenatal Service Providers	
	6.18	Availability of Post Abortion Care (PAC) Services	
7	ULI I	ERY AND NEWBORN CARE16	1
,	7.1	Background	
	7.1	Delivery and Newborn Care in Ethiopia16	
	1.4	zenter, and the wooth care in zanopia	~

	7.3	Availability of Delivery and Newborn Care Services	162
		7.3.1 Normal Deliveries	162
		7.3.2 Caesarean Delivery	163
		7.3.3 Availability of Skilled Provider for Delivery Service	163
		7.3.4 Emergency Obstetric Care	163
		7.3.5 Newborn Care	
	7.4	Delivery and Newborn Care Service Readiness	165
		7.4.1 Guidelines, Trained Staff, and Equipment	165
		7.4.2 Emergency Transport	165
		7.4.3 Medicines for Delivery and Newborn Care	166
		7.4.4 Infection Prevention	
	7.5	Basic Management and Supportive System	166
8	HIV/A	AIDS AND SEXUALLY TRANSMITTED INFECTIONS	181
	8.1	Background	181
		8.1.1 HIV/AIDS in Ethiopia	181
		8.1.2 Definition of HIV/AIDS Indicators	181
	8.2	Availability of HIV Testing and Counselling Service	182
		8.2.1 Testing and Counselling	182
		8.2.2 Testing Systems	
		8.2.3 Access to HIV Post Exposure Prophylaxis (PEP) and System for Visual and	Į
		Auditory Privacy	
		8.2.4 HIV Testing Integration in Facilities with Specific Services	
	8.3	Items for Infection Control during Provision of HIV Testing Services	184
	8.4	Items for Infection Control during Provision of HIV Testing Services in the	
		Laboratory	185
	8.5	Items for Infection Control during Infection Prevention of HIV Testing Service	105
	0.6	at Service Site	
	8.6 8.7	Supportive Management for Providers of HIV Testing Service	
	8.7	8.7.1 Service Availability	
		8.7.2 Guidelines and Trained Staff	
		8.7.3 Availability of Medicines	
		8.7.4 HIV Care and Support Services Offered	
	8.8	Guidelines, Trained staff, and Items for Antiretroviral Therapy (ART) Services	
	0.0	8.8.1 ART Service Availability	
		8.8.2 Laboratory Diagnostic Capacity for Monitoring ARV Clients	
	8.9	Guidelines, Trained Staff, and Items for Sexually Transmitted Infections (STI)	107
	0.7	Services	189
		8.9.1 Items for Sexually Transmitted Infection Services	
		8.9.2 Medicines and Commodities for STIs	
	8.10	Items for Sexually Transmitted Infection Diagnosis and Partner Notification	
9	NON.	COMMUNICABLE DISEASES	205
	9.1	Background	
	9.2	Availability of Services for Non-communicable Diseases	
	, 	9.2.1 General Service Availability for Non-communicable Diseases	
		9.2.2 Diagnostic Service Availability for Non-communicable Diseases	
	9.3	Readiness to Provide Quality NCD Services	
	2.5	9.3.1 Readiness to Provide Quality Diabetes Services	
		9.3.2 Diagnostic Capacity and Essential Medicines for Diabetes	
		9.3.3 Readiness to Provide Quality Services for Cardiovascular Diseases	
		9.3.4 Readiness to Provide Quality Chronic Respiratory Diseases Services	

		9.3.5 Readiness to Provide Services for Cancer	213
		9.3.6 Readiness to Provide Services for Mental Illness	214
		9.3.7 Readiness to Provide Quality Chronic Renal Diseases Service	214
10	TUBE	RCULOSIS	229
	10.1	Background	229
	10.2	Availability of Tuberculosis Diagnosis and Management Services	230
		10.2.1 Availability of Tuberculosis Diagnosis Services	
		10.2.2 Availability of Tuberculosis Management Services	
	10.3	Readiness to Provide Quality Tuberculosis Services	232
		10.3.1 Availability of Guidelines and Trained Staff for TB Services	232
		10.3.2 Diagnostic Capability and Availability of Medicines for Treatment of Tuberculosis	232
11	MALA	ARIA	241
	11.1	Background	
	11.2	Availability of Malaria Services	
	11.3	Readiness to Provide Quality Malaria Services	
	11.5	11.3.1 Malaria Treatment and/or Diagnosis Guidelines and Training for Providers	
		11.3.2 Malaria Diagnostic Capacity	
		11.3.3 Malaria Medicines and Commodities	
		11.3.4 Malaria Service Readiness Index	
	11.4	Malaria Services in Facilities that Offer Curative Care Services for Sick Children	
	11.1	11.4.1 Malaria Diagnostic Capacity for Curative Services for Sick Children	
		11.4.2 Malaria Treatment Guidelines, Medicines, and Trained Personnel for	2
		Curative Services for Sick Children	244
		11.4.3 Malaria Service Readiness Index for Facilities Offering Curative Care for Sick Children	
		11.4.4 Malaria Diagnosis and Treatment Service Practices in Children	
12	NEGI	ECTED TROPICAL DISEASES	257
	12.1	Background	
	12.2	Neglected Tropical Diseases in Ethiopia	
	12.3	Availability of Services for Neglected Tropical Diseases	
	12.4	Readiness to Provide Quality NTDs Services	
		12.4.1 Availability of Medicines	
		12.4.2 Guidelines and Trained Staff	
13	HEAL	TH PROVIDER CLINICAL KNOWLEDGE	261
	13.1	ESPA Approach to Assessing Providers' Clinical Knowledge	261
	13.2	Health Provider Clinical Knowledge	
		13.2.1 Diagnostic Accuracy	
		13.2.2 Adherence to Clinical Guidelines	
REF	ERENCE	S	269
Appe	endix A:	CONTRIBUTORS	271
Appe	endix B:	QUESTIONNAIRES	275
11		isting Form: Health Workers Available on Day of Visit	
		ory Questionnaire	
		Worker Interview	
		vation of Antenatal Care Consultation	
		vation of Family Planning Consultation	

Observation of Sick Child Consultation	451
ANC Client Exit Interview	469
FP Client Exit Interview	481
Sick Child Caretaker Exit Interview	493
Sample List for Antenatal Care Observation	
Sample List for Family Planning Observation	
Sample List for Sick Child Observation.	

TABLES AND FIGURES

1	OVERVIEW	OF THE HEALTH SYSTEM IN ETHIOPIA	1
	Figure 1.1	Trends in the maternal mortality ratio, 2000–2019	2
	Figure 1.2	Trends in early childhood mortality rates, 2005–2019	2
	Figure 1.3	The Ethiopia health tier system	4
2	METHODO	LOGY	7
_	Table 2.1	Distribution of facilities in sample frame and final sample selection, by	•••••
	14010 2.1	region	17
	Table 2.2	Result of facility contact by background characteristics	
	Table 2.3	Distribution of surveyed facilities by background characteristics	
	Table 2.4	Distribution of providers in facility provider sample frame and final provider sample selection	20
	Table 2.5	Distribution of interviewed providers by background characteristics and by	
		the provider qualification	21
	Table 2.6	Distribution of observed and interviewed clients (unweighted)	22
	Table 2.7	Distribution of observed consultations	23
3	FACILITY-I	LEVEL INFRASTRUCTURE, RESOURCES, MANAGEMENT, SERVICE	,
3		ITY, QUALITY ASSURANCE SYSTEM AND HEALTH INFORMATION	
	Table 3.1a	Availability of all services	
	Table 3.1b	Availability of all services at health posts	
	Table 3.2	Availability of basic client services	
	Table 3.3	Availability of basic amenities for client services	41
	Table 3.4	Availability of basic equipment	
	Table 3.5.1	Standard precautions for infection control	43
	Table 3.5.2	Standard precautions for infection control	44
	Table 3.6	Capacity for processing of equipment for reuse	45
	Table 3.7.1	Laboratory diagnostic capacity and equipment for diagnostic imaging	46
	Table 3.7.2	Laboratory diagnostic capacity and equipment for diagnostic imaging	
	Table 3.8.1	Availability of essential medicines	48
	Table 3.8.2	Availability of essential medicines	49
	Table 3.9a	Management, quality assurance and quality standards	
	Table 3.9b	Health management information systems (HMIS)	51
	Table 3.10	Supportive management practices at the facility level	52
	Table 3.11	Staffing pattern in surveyed facilities	53
	Table 3.12	Waste management	
	Table 3.13	User fees and charges for specific health services	
	Table 3.14	Patient safety	56
	Figure 3.1	Trends in availability of basic client services	27
	Figure 3.2	Trends in the availability of basic amenities at health facilities in Ethiopia,	
	<i>5</i>	ESPA 2014 and ESPA 2021–22	28
	Figure 3.3	Trends in the availability of basic equipment at health facilities in Ethiopia,	
	C	ESPA 2014 and ESPA 2021–22	29
	Figure 3.4	Trends in the availability of laboratory diagnostic services at health	
	*	facilities Ethiopia (excluding health posts), ESPA 2014 and ESPA 2021–22	31

4	CHILD HEA	LTH AND IMMUNIZATION SERVICES	57
	Table 4.1	Availability of child health services	
	Table 4.2	Frequency of availability of child health services—curative care and	
		growth monitoring	70
	Table 4.3.1	Frequency of availability of child health services—vaccination services	71
	Table 4.3.2	Frequency of availability of child health services—vaccination services	72
	Table 4.4	Guidelines, trained staff, and equipment for child curative care services	73
	Table 4.5	Infection control and laboratory diagnostic capacity	74
	Table 4.6	Availability of essential and priority medicines and commodities	75
	Table 4.7	Guidelines, trained staff, and equipment for vaccination services	76
	Table 4.8	Availability of vaccines	77
	Table 4.9	Infection control for vaccination services	78
	Table 4.10.1	Assessments, examinations, and treatments for sick children	79
	Table 4.10.2	Assessments, examinations and treatments for sick children	
	Table 4.11	Assessments, examinations, and treatment for sick children, classified by	
		diagnosis or major symptoms	83
	Table 4.12.1	Feedback from caretakers of observed sick children on service problems—	
		Facility type	84
	Table 4.12.2	Feedback from caretakers of observed sick children on service problems— Region	Q/I
	Table 4.13	Supportive management for providers of child health services	
	Table 4.13	Training for child health services providers	
	1 4010 4.14	Training for clind health services providers	00
	Figure 4.1	Availability of child health services	59
	Figure 4.2	Availability of equipment for conducting a physical examination of a sick	
	8	child, among facilities offering out-patient curative care for sick children 2021–22 ESPA	61
	Figure 4.3	Availability of essential medicines among facilities offering child curative	01
	118010	care services, 2021–22 ESPA	62
	Figure 4.4	Availability of vaccines among facilities offering child vaccination services	
	8	and storing vaccines, 2021–22 ESPA	63
	Figure 4.5	Assessment of general danger signs and main symptoms and advice to	
	8	parents	64
	Figure 4.6	Training received by interviewed child health services providers in health	
	8	facilities, by topic and timing of most recent training, 2021–22 ESPA	
5	FAMILY PL	ANNING SERVICES	
	Table 5.1	Availability of family planning services	
	Table 5.2	Frequency of availability of family planning services	. 100
	Table 5.3.1	Methods of family planning offered, by facility type, managing authority,	
		and location	
	Table 5.3.2	Methods of family planning offered, by region	. 101
	Table 5.4.1	Methods of family planning provided ¹ by facility type, managing authority,	
		and location	
	Table 5.4.2	Methods of family planning provided ¹ by region	. 102
	Table 5.5.1	Availability of family planning commodities, by facility type, managing	
		authority, and region	
	Table 5.5.2	Availability of family planning commodities, by region	
	Table 5.6	Guidelines, trained staff, and basic equipment for family planning services	
	Table 5.7	Items for infection control during provision of family planning	. 105
	Table 5.8.1	Client history and physical examinations for first-visit female family	
		planning clients, by facility type, managing authority, and location	. 106

	Table 5.8.2	Client history and physical examinations for first-visit female family	
		planning clients, by region	. 107
	Table 5.9.1	Components of counselling and discussions during consultations for female first-visit family planning clients, by facility type, managing authority, and	
		location	. 108
	Table 5.9.2	Components of counselling and discussions during consultations for female first-visit family planning clients, by region	100
	Table 5.10.1	Components of counselling and discussions during consultations for all	. 10)
	14010 3.10.1	female family planning clients, by facility type, managing authority, and location	110
	Table 5.10.2	Components of counselling and discussions during consultations for all female family planning clients, by region	
	Table 5.11.1	Feedback from family planning clients on service problems, by facility type, managing authority, and location	
	Table 5.11.2	Feedback from family planning clients on service problems, by region	
	Table 5.11.2 Table 5.12	Client knowledge about contraceptive method	
	Table 5.12	Supportive management for providers of family planning services	
	Table 5.14	Training for family planning service providers	
	Table 5.14 Table 5.15	Availability of adolescent health services	
	Eigung 5 1	Descentages of family planning mathods offered and may ided among	
	Figure 5.1	Percentages of family planning methods offered and provided among facilities that offer any family planning services	01
	Figure 5.2	Guidelines and basic equipment for FP services	
	Figure 5.3	Percent of facilities with items to support quality counselling for family	, 92
	Figure 5.5	planning	93
	Figure 5.4	Availability of items for infection control for examination of family)
	1 iguic 3.4	planning clients in facilities, excluding health posts	93
	Figure 5.5	Observed elements of client history-taking for first-visit family planning)
	1 18010 010	clients in facilities	94
	Figure 5.6	Percentage of observed family planning consultations on conditions and	
	<i>G</i>	content of family planning counselling in facilities excluding health posts	95
6	ANTENATAI	L CARE SERVICES	117
	Table 6.1	Availability of antenatal care services	
	Table 6.2	Guidelines, trained staff, and basic equipment for antenatal care services	
	Table 6.3	Items for infection control during provision of antenatal care	
	Table 6.4	Diagnostic capacity	
	Table 6.5	Availability of medicines for routine antenatal care	. 137
	Table 6.6	Characteristics of observed antenatal care clients	. 138
	Table 6.7.1	General assessment and client history for observed first-visit antenatal care clients, by facility type, managing authority, and location	. 139
	Table 6.7.2	General assessment and client history for observed first-visit antenatal care clients, by region	
	Table 6.8.1	Basic physical examinations and preventive interventions for antenatal care	. 1 10
	14010 01011	clients, by facility type, managing authority, and location	. 141
	Table 6.8.2	Basic physical examinations and preventive interventions for antenatal care	
	Table 6.0.1	Content of automatal care councilling related to risk symptoms, by facility	. 143
	Table 6.9.1	Content of antenatal care counselling related to risk symptoms, by facility	145
	Table 6.9.2	type, managing authority, and location Content of antenatal care counselling related to risk symptoms, by region	
	Table 6.9.2 Table 6.10.1	Content of antenatal care counselling related to nisk symptoms, by region Content of antenatal care counselling related to nutrition, breastfeeding,	. 140
	1 4010 0.10.1	and family planning, by facility type, managing authority, and location	. 147

Table 6.10.2	Content of antenatal care counselling related to nutrition, breastfeeding,	
	and family planning, by region	. 148
Table 6.11.1	Antenatal care clients' reported health education received and knowledge	
	of pregnancy-related warning signs, by facility type, managing author, and	
	location	. 149
Table 6.11.2	Antenatal care clients' reported health education received and knowledge	
	of pregnancy-related warning signs, by region	. 150
Table 6.12.1	Feedback from antenatal care clients, by facility type, managing authority,	
	and location	. 151
Table 6.12.2	Feedback from antenatal care clients, by region	. 151
Table 6.13	Supportive management for providers of antenatal care services	
Table 6.14	Training for antenatal care service providers	. 153
Table 6.15	Availability of services for prevention of mother-to-child transmission of	
	HIV in facilities that offer antenatal care services	. 154
Table 6.16	Guidelines, trained staff, equipment, diagnostic capacity, and medicines for	
	prevention of mother-to-child transmission of HIV	. 155
Table 6.17	Malaria services in facilities that offer antenatal care services	. 156
Table 6.18.1	Malaria prevention interventions for antenatal care clients: insecticide-	
	treated bed nets and intermittent preventive treatment during pregnancy, by	
	facility type, managing authority, and location	. 157
Table 6.18.2	Malaria prevention interventions for antenatal care clients: insecticide-	
	treated bed nets and intermittent preventive treatment during pregnancy, by	
	region	. 158
Table 6.19	Malaria training for antenatal care service providers	. 159
Table 6.20	Availability of post abortion care (PAC) services	
Figure 6.1	Availability of items and resources to support quality ANC services among	
	facilities that offer ANC service	. 120
Figure 6.2	Availability of medicines and supplies for routine ANC services among	
	facilities that provide ANC services	. 121
Figure 6.3	Client history for observed first-visit ANC clients in facilities	. 122
Figure 6.4	Routine tests performed for observed first-visit ANC clients in facilities	. 122
Figure 6.5	Basic physical examinations for observed first-visit ANC clients in	
	facilities	. 124
Figure 6.6	Preventive interventions for ANC clients in facilities	. 125
Figure 6.7	Counselling topics on risk symptoms during ANC consultation among	
	observed ANC clients	. 126
Figure 6.8	Counselling topics on nutrition, exclusive breast feeding and postpartum	
	family planning during ANC consultation	. 127
Figure 6.9	Pregnancy related warning signs discussed during ANC consultations in	
	health facilities	. 128
Figure 6.10	Reported percentage of training and supervisions received by ANC	
	providers by region	. 129
	ND NEWBORN CARE	
Table 7.1	Availability of maternal health services	
Table 7.2	Guidelines, trained staff, and equipment for delivery services	. 170
Table 7.3.1	Medicines and commodities for delivery and newborn care, by facility	
	type, managing authority, and location	
Table 7.3.2	Medicines and commodities for delivery and newborn care, by region	
Table 7.4	Items for infection control during provision of delivery care	
Table 7.5	Signal functions for emergency obstetric care	. 174

7

	Table 7.6.1	Newborn care practices, by facility type, managing authority, and location	175
	Table 7.6.2	Newborn care practices, by region	176
	Table 7.7	Supportive management for providers of delivery care	177
	Table 7.8	Training for providers of normal delivery services: delivery care	178
	Table 7.9	Training for providers of normal delivery services: immediate newborn	
		care	179
	Table 7.10	Availability of maternity waiting home (MWH) services	180
	Figure 7.1	Availability of signal functions in facilities, excluding health posts	164
	Figure 7.2	Topics of training received by providers of normal delivery service among	
		facilities excluding health posts	167
	Figure 7.3	Training topics on immediate new-born care received by delivery service	
		providers in facilities excluding health posts	168
8	HIV/AIDS A	ND SEXUALLY TRANSMITTED INFECTIONS	
	Table 8.1	Availability of HIV testing and counselling services	
	Table 8.1.1	HIV testing integration in facilities	
	Table 8.2	Items for infection control during provision of HIV testing services	195
	Table 8.2.1	Items for infection control during provision of HIV testing services in the laboratory	106
	Table 8.2.2	Items for infection control during provision of HIV testing services at	170
	1 aute 6.2.2	service site	197
	Table 8.3	Supportive management for providers of HIV testing services	
	Table 8.4	Guidelines, trained staff and items for HIV/AIDS care and support services	
	Table 8.4.1	HIV care and support services offered	
	Table 8.4.1 Table 8.5	Guidelines, trained staff and items for antiretroviral therapy services	
	Table 8.5	Guidelines, trained staff and items for sexually transmitted infection	201
	1 able 6.0	services	202
	Table 8.6.1		
	1 able 8.6.1	Items for sexually transmitted infection services	203
	Figure 8.1	HIV testing integration with other services	184
	Figure 8.2	Guidelines, trained staff and items for sexually transmitted infection	
		services	189
9	NON-COMM	IUNICABLE DISEASES	205
	Table 9.1a	Service availability for non-communicable diseases	
	Table 9.1b	Service availability for non-communicable diseases	
	Table 9.1c	Service availability for non-communicable diseases	
	Table 9.1	Guidelines, trained staff, and equipment for diabetes services	
	Table 9.2	Diagnostic capacity and essential medicines for diabetes	
	Table 9.3	Guidelines, trained staff, and equipment for cardiovascular diseases	
	Table 9.4	Availability of essential medicines and commodities for cardiovascular	221
	1 4010 7.4	diseases	222
	Table 9.5	Guidelines, trained staff, and equipment for chronic respiratory diseases	
	Table 9.6	Availability of essential medicines and commodities for chronic respiratory	223
	1 4010 7.0	diseases	224
	Table 9.7	Guidelines and trained staff for cancer diseases	
	Table 9.7	Guidelines and trained staff for mental, neurological, and substance use	443
	1 auto 3.0	disordersdualitied staff for mental, neurological, and substance use	226
	Table 9.9	Guidelines and trained staff for chronic renal diseases	220 227
	エムロロ フ.フ	ATURGOTHICS AND ITALIEU STALL TOLCHIOTHIC TEHAL UISEASES	441

	Figure 9.1	Availability of services for non-communicable diseases, excluding health posts	206
	Figure 9.2	Percentages of facilities that offer only diagnostic services for non-	
		communicable diseases, by public versus private managing authority	207
	Figure 9.3	Items to support quality provision of diabetes services	208
	Figure 9.4	Items that support quality provision of services for cardiovascular diseases (CVDs) by managing authority	210
	Figure 9.5	Items to support quality provision of services for chronic respiratory diseases	
10	TUBERCUL	OSIS	229
	Table 10.1	Availability of services, guidelines, and trained staff for tuberculosis	
		services	234
	Table 10.1a	The most common method used for diagnosing pulmonary TB	235
	Table 10.1b	Availability of services, guidelines, and trained staff for tuberculosis services at health posts	236
	Table 10.2	Diagnostic capacity and availability of medicines for tuberculosis treatment	
	Table 10.2a	Availability of medicines for second-line tuberculosis treatment	
	Table 10.2b	Availability of quality control system for tuberculosis diagnostic	
	Figure 10.1	Availability of any TB treatment service and of any TB diagnostic service	
		by facility type	230
	Figure 10.2	Availability of any TB treatment service and of any TB diagnostic service by region	231
	Figure 10.3	Common methods used for diagnosis of pulmonary TB among facilities,	
		excluding health posts, Ethiopia SPA 2021–22	231
11	MALARIA		241
	Table 11.1	Availability of malaria services and availability of guidelines, trained staff,	
		and diagnostic capacity in facilities that offer malaria services	247
	Table 11.2	Availability of malaria medicines and commodities in facilities that offer	
		malaria services	248
	Table 11.3	Malaria diagnostic capacity in facilities that offer curative care for sick	240
	T-1-1- 11 4	children	
	Table 11.4	Malaria treatment in facilities that offer curative care for sick children	
	Table 11.5	Treatment of malaria in children	251
	Figure 11.1	Percentage of facilities that have tracer items for malaria services	244
	Figure 11.2	Percentage of facilities that have tracer items for malaria services	245
12	NEGLECTE	D TROPICAL DISEASES	253
	Table 12.1	Service availability for neglected tropical diseases	257
	Table 12.2	Availability of neglected tropical disease medicines in facilities that offer	
		neglected tropical disease services	258
	Table 12.3	Availability of neglected tropical disease guidelines and trained staff in facilities that offer neglected tropical disease services	259
	Figure 12.1	Availability of services for neglected tropical diseases, excluding health	
	<i>6</i> 12.1	posts	254
	Figure 12.2	Availability of medicines for neglected tropical diseases, excluding health	
	J	posts	255
	Figure 12.3	Availability of guidelines and trained staff for neglected tropical diseases,	
		excluding health posts	255

13	HEALTH PE	ROVIDER CLINICAL KNOWLEDGE	261
	Table 13.1		
	Table 13.2	-	
	Figure 13.1	Diagnostic accuracy of interviewed health care providers on specified	
	· ·	disease conditions among facilities	262

ACKNOWLEDGEMENTS

he Ethiopian Public Health Institute (EPHI) would like to thank the Ministry of Health (MoH), and the United States Agency for International Development (USAID) for providing financial and technical support in all phases of the 2021–22 Ethiopia Service Provision Assessment (ESPA) survey. In addition, the technical assistance provided by ICF was vital in ensuring the success of the survey.

We appreciate the contributions of members of the steering committee who oversaw the entire project, and members of the technical working group, who provided input into the planning, implementation and analysis phases of the survey.

We extend sincere appreciation to all individuals not mentioned in this document but who provided suggestions at different stages during the process of the survey. We would like to especially thank the field staff who carried out the interviews and the survey respondents at the sampled health facilities, all of whom were critical to the successful completion of the 2021–22 ESPA.

FOREWORD

he 2021–22 Ethiopia Service Provision Assessment (ESPA) survey is the second comprehensive survey of health facilities in Ethiopia. The first was the 2014 Ethiopia Service Provision Assessment Plus Survey (2014 ESPA+). The Ethiopian Public Health Institute (EPHI) and the Ministry of Health (MoH) have led the overall survey process. The institute undertakes research on priority health problems and generates and disseminates research findings to improve the health of Ethiopians throughout the country. Various research activities have been undertaken in collaboration with national and international development partners.

The purpose of the 2021–22 ESPA is to provide a comprehensive overview of the country's health services delivery system, specifically an assessment of the capacity and potential of all health care facilities to provide quality health care to Ethiopians in all regions.

The Ministry of Health (MoH) included monitoring and evaluation as an invaluable component of the Health Sector Development Programme (HSDP) which, in various phases, has been the source of health strategy for many years. However, it is technically impossible to obtain all necessary health-related data exclusively through the Health Management Information System (HMIS), commonly used by public and private health facilities. Conducting regular surveys is therefore crucial to capturing selected data sets and triangulating various sources to improve the quality of health services and the overall health system.

To measure progress in the Ethiopia health system and in quality of care, it was important to conduct the 2021–22 ESPA survey for improved planning and management of the health sector. Information from the survey will be critical to the development of the second Health Sector Transformational Plan (HSTP-II) which covers the period July 2020–June 2025. HSTP-II is the first part of a 10-year health sector plan. Quality health systems data are key to establishing effective and continuous equity-monitoring systems for tracking performance towards national and international targets, and health equity at all levels of the health system.

Equity monitoring is particularly important to systematically identify where inequalities exist in the health system, and to design and implement equity-oriented interventions to ensure that no one is left behind and build a resilient health system.

It is useful to further analyse the available data from the ESPA and to make it available to researchers who want to answer priority research questions. The EPHI will continue to generate evidence for interested groups working in the area of health policy.

I appreciate the efforts of team members from the different health development partners, who were involved in and supported the successful implementation of the survey, despite the challenges of the COVID-19 pandemic and security issues in some areas of the country.

I am very hopeful that the findings of the 2021–22 ESPA survey will be helpful to policymakers and program managers as they focus on the problems identified in the survey and give attention to the substantial gaps in service quality in the survey report. Finally, we urge health workers and program managers from all regional governments, development partners and stakeholders to play an active role in addressing the gaps in the provision of high-quality health services to the Ethiopian population.

Dr. Getachew Tollera, MD, MPh Deputy Director General Ethiopian Public Health Institute

ACRONYMS AND ABBREVIATIONS

ACT artemisinin combination therapy

ALT alanine transaminase

ANC antenatal care

APR annual performance report ARI acute respiratory infection

ARV antiretroviral

AYH adolescent and youth health

BCG bacillus calmette-guérin
BEmOC basic emergency obstetric care

CAFE computer-assisted field editing

CAPI computer-assisted personal interviewing

CD4 cluster of differentiation 4

CEmOC comprehensive emergency obstetric care

CKD chronic kidney diseases

CRD chronic respiratory disease services

CSA central statistical agency
CSF cerebrospinal fluid
CSS care and support services
CT computed tomography
CVD cardiovascular disease

DBS dried blood spot

DMPA medroxyprogesterone injection

eCHIS electronic community health information system

EDHS Ethiopia Demographic Health Survey

e-HMIS electronic health management information system

EmONC emergency obstetric and newborn care
EPI Expanded Programme on Immunisation
EPHI Ethiopian Public Health Institute

ESA Ethiopian Standard Agency

ESPA Ethiopia Service Provision Assessment

FANC Focused Antenatal Care

FGAE Family Guidance Association of Ethiopia

FMOH Federal Ministry of Health

FP family planning

GDP gross domestic product GoE Government of Ethiopia

HCT HIV counselling and testing HEWs health extension workers HLD high-level disinfection

HMIS health management information system HSTP Health Sector Transformational Plan

ICAP International Center for AIDS Care and Treatment Program

ICCM integrated community case management

ICU intensive care unit

IESO integrated emergency surgical officer

IMNCI integrated management of neonatal and childhood illness IMPAC integrated management of pregnancy and childbirth

ITN insecticide-treated net

IUCD intrauterine contraceptive device

JSI John Snow Inc

KMC kangaroo mother care

LQAS lot quality assurance sampling

MCC motivated, competent and compassionate

MDG Millennium Development Goal MDR-TB multi-drug resistance tuberculosis

MoH Ministry of Health

MVA manual vacuum aspiration

NCD non-communicable disease
NGO non-governmental organisation
NHA National Health Account
NMSP National Malaria Strategic Plan

NTDs neglected tropical diseases

OOP out-of-pocket

OPD outpatient department OPV oral polio vaccine ORD oral rehydration salts

PCV pneumococcal conjugate vaccine

PE physical examination

PEP post exposure prophylaxis service

PHC primary health care

PMT performance monitoring team

PMTCT prevention of mother-to-child transmission of HIV

PNC postnatal care

PPH post-partum haemorrhage

PTB pulmonary TB

QA quality assurance

SARA Service Availability and Readiness Assessment

SDG Sustainable Development Goal SDI service delivery indicator

SNNP Southern Nations, Nationalities, and Peoples

STI sexually transmitted infection

TB tuberculosis

THE total health expenditure

TT tetanus toxoid

UHC universal health coverage

UNFPA United Nations Population Fund UNICEF United Nations Children's Fund

USAID United States Agency for International Development

USD United States Dollar

WDA Women's Development Army

WHO World Health Organization

READING AND UNDERSTANDING TABLES FROM THE 2021–22 ETHIOPIA SERVICE PROVISION ASSESSMENT (ESPA)

he 2021–22 Ethiopia Service Provision Assessment (ESPA) final report is based on approximately 150 tables of data. For quick reference, they are located at the end of each chapter and can be accessed through links in the pertinent text (electronic version). Additionally, this report features figures that clearly highlight subnational patterns and background characteristics.

While the text and figures featured in each chapter highlight some of the most important findings from the tables, not every finding can be discussed or displayed graphically. For this reason, 2021–22 ESPA data users should be comfortable reading and interpreting tables.

The following pages provide an introduction to the organization of 2021–22 ESPA tables, the presentation of background characteristics, and a brief summary of sampling and understanding denominators. In addition, this section provides some exercises for users as they practice their new skills in interpreting 2021–22 ESPA tables.



Example 1: Availability of Basic Client Services

A Question Asked of All Surveyed Health Facilities

Table 3.2 Availability of basic client services									
Among all facilities, the percentages offering indicated basic client services and all basic client services, by background characteristics, Ethiopia SPA 2021–22									
			Curative care				2		
	Child	Child growth	services for	Any modern			4		
Background	vaccination	monitoring	children	family planning		Services for	All basic client	Number of	
characteristic	services ¹	services	under age 5	services	(ANC) services	STI	services ²	facilities	
Facility type									
Referral hospital	69	78	88	94	91	100	63	2	
General hospital	67	80	98	90	98	99	61	7	
Primary hospital	67	84	98	96	99	100	58	15	
Health centre	94	92	99	99	100	99	86	181	
Health post	90	88	88	87	80	15	8	755	
Specialty/higher clinic	2	24	71	5	8	58	2	7	
Medium clinic	0	15	76	63	39	95	0	92	
Lower clinic	0	5	93	55	20	75	0	97	
Managing authority									
Public	90	88	90	89	84	33	24	960	
Private	1	13	87	58	32	84	1	198	
Region									
Afar	64	63	94	87	59	36	17	19	
Amhara	70	79	83	86	69	47	22	250	
Oromia	78	74	89	85	83	46	24	430	
Somali	85	90	92	81	81	49	30	74	
Benishangul Gumuz	82	55	98	76	45	32	13	23	
SNNP	78	77	96	85	70	24	11	261	
Sidama	90	85	99	90	94	31	18	44	
Gambela	56	59	93	71	55	40	14	17	
Harari	68	70	84	71	69	44	22	4	
Addis Ababa	20	27	65	68	49	91	19	33	
Dire Dawa	58	58	83	66	75	77	29	5	
Urban/rural									
Urban	44	51	89	76	57	75	22	271	
Rural	85	82	89	87	80	32	20	887	
National	75	75	89	84	75	42	20	1,158	

Child vaccination EPI defined to include routine provision of pentavalent (DPT+HepB+HiB), oral polio, measles vaccinations (MCV1 and MCV2); bacillus Calmette-Guérin (BCG), pneumococcal conjugate vaccine (PCV); rotavirus vaccine; and inactivated polio vaccine (IPV) vaccinations at the facility Basic client services include outpatient curative care for sick children, child growth monitoring, facility-based child vaccination services, any modern methods of family planning, antenatal care and services for sexually transmitted infections (STI).

Step 1: Read the title and subtitle, highlighted in orange in the table above. They tell you about the topic and provide a brief description of the information contained in the table. In this case, the table is about the provision of basic client services in health facilities in Ethiopia from the 2021–22 Ethiopia Service Provision Assessment (ESPA).

Step 2: Scan the column headings—highlighted in green in Example 1. They describe how the information is categorized. In this table, there are eight columns of data. Each of the first six columns represents one basic client service—child vaccination, child growth monitoring, curative care for children under age 5, any modern methods of family planning, antenatal care and services for sexually transmitted infections (STIs). The seventh column shows what percentage of facilities have ALL six basic client services. The last column, in gray, lists the number of health facilities in each category. These numbers are the denominators, that is, the total number of facilities surveyed for each topic and each background characteristic. In this case, 1,158 total facilities were surveyed. Of these 1,158 surveyed facilities, two are referral hospitals, seven are general hospitals, 15 are primary hospitals, 181 are health centres, 755 are health posts, seven are specialty or higher clinics, 92 are medium clinics and 97 are lower clinics.

Step 3: Scan the row headings—the first vertical column highlighted in <u>blue</u> in Example 1. These show the different ways the data are divided into categories based on background characteristics. In this case, the table presents the availability of basic client services by facility type, managing authority, region and urban/rural area. Most of the tables in the 2021–22 ESPA will be divided into these same categories.

Step 4: Look at the row at the bottom of the table highlighted in red. These figures represent the total percentages, that is, the percentages of facilities that offer each of the six services. This table shows that 75% of health facilities offer child vaccination services. Overall, 20% of all health facilities provide ALL six basic client services.

Step 5: To find out what percentage of public health facilities offer antenatal care services, draw two imaginary lines, as shown on the table. This shows that 84% of public health facilities offer antenatal care services.

Practice: Use the table in Example 1 to answer the following questions:

- a) Are services for any modern methods of family planning more likely to be offered by urban or rural facilities?
- b) In which region are services for STIs least available?
- c) Which facility type is least likely to offer all six basic client services?
- c) Medium and lower clinics-0% each.
- b) SNNP—24% of facilities offer services for STIs.
- Answers:

 a) Rural—87% of rural facilities offer services for any modern methods of family planning, as compared with 76% of urban facilities.

Example 2: Availability of Antenatal Care (ANC) Services

A Question Asked of a Subset of Surveyed Health Facilities

Table 6.1 Availability of antenatal care services									
Among all facilities, the percentage offering antenatal care (ANC) services and, among facilities offering ANC services, the percentages offering the service on the indicated number of days per week and the percentages providing tetanus toxoid vaccine to pregnant women, by background characteristics, Ethiopia SPA 2021–22									
3	2 Percentage of		ANC service	facilities offer es are offered er of days per		Percentage of facilities providing tetanus toxoid vaccine to	Tetanus toxoid	Number of	
Background characteristic	facilities that offer ANC	Number of facilities	1–2	3–4	5 or more	pregnant women ²	vaccine every day ANC is offered	facilities offering ANC	
Facility type Referral hospital General hospital Primary hospital Health centre Heath post Specialty/higher clinic Medium clinic Lower clinic Managing authority Public	91 98 99 100 80 8 39 20	2 7 15 181 755 7 92 97	0 1 0 0 9 0 0 0	0 1 1 0 5 0 0	100 97 99 100 82 100 100	79 78 75 95 82 42 9 2	79 73 72 94 61 42 8 2	2 7 15 181 604 1 36 19	
Private Region Afar Amhara Oromia Somali Benishangul Gumuz SNNP Sidama Gambela	59 69 83 81 45 70 94 55	198 19 250 430 74 23 261 44 17	14 3 5 0 12 12 16 12	0 0 0 5 3 0 5 3	86 97 89 93 88 75 69 88	70 85 76 83 98 85 84 61	50 74 60 73 98 65 67 50	63 11 171 357 60 10 182 42 9	
Harari Addis Ababa Dire Dawa Urban/rural Urban	69 49 75	4 33 5	3 0 0	3 0 0	93 99 100	95 39 86 69	95 38 77 65	2 16 4	
Rural National	4 75	887 1,158	6	3	85 87	82 80	65 65	711 865	

¹ Some facilities offer ANC services less often than 1 day per week, and so the total percentage may be less than 100%.
² Among facilities offering ANC services, the percentages providing tetanus toxoid vaccine to pregnant women

- Step 2: Identify the two panels in green. First, identify the columns that refer to all facilities (a). Then, isolate the columns that refer only to facilities that offer ANC services (b).
- **Step 3:** Scan the row headings to identify the background characteristics. In this table, availability of ANC services is presented by facility type, managing authority, region and urban/rural area.
- **Step 4:** Now look at the first panel. What percentage of all health facilities offer ANC services? It's 75%. Now look at the second panel. How many health facilities offer ANC services? It's 865 health facilities, or 75% of the 1,158 health facilities in the survey sample (with rounding). The second panel is a subset of the first panel.

When reading and using the 2021–22 ESPA, be sure to identify which group of facilities is being displayed. For example, look at the first column in panel b. It is NOT correct to say that 6% of all health facilities offer ANC services 1–2 days per week. It is correct to say that 6% of facilities *offering ANC* services offer these services 1–2 days per week.

Step 1: Read the title and subtitle. In this case, the table is about two separate groups: (a) all health facilities and (b) facilities that offer antenatal care (ANC) services.

Practice: Use the table in Example 2 to answer the following questions:

- a) What type of facility is most likely to offer ANC services?
- b) What percentage of health facilities offering ANC services offer ANC services 3-4 days per week?
- c) How many public facilities offer ANC services? (Hint: the gray column shows the denominators, or the number of health facilities in the sample and subsample.)
- d) What percentage of health posts offering ANC services offer ANC services 5 or more days per week?
- e) In which region are ANC services least likely to be provided 5 or more days per week by facilities offering ANC services?
 - d) 82% of health posts offering ANC services offer these services 5 or more days per week.

 e) ANC services are least likely to be offered 5 or more days per week by facilities offering these services in Sidama Region—69%.
 - c) 802 public facilities offer ANC services.
 - b) 3% of facilities offering ANC services offer these services 3-4 days per week.
 - a) Health centres are most likely to offer ANC services-100%.

Answers

Example 3: Components of Counselling and Discussions during Consultations for All Female Family Planning Clients

Observed Consultations in the 2021–22 ESPA

Table 5.10.1 Components of counselling and discussions during consultations for all female family planning clients

property and the indicated discussions related to sever

Among all female family planning (FP) clients whose consultations were observed, the percentages whose consultation included the indicated components and the indicated discussions related to sexually transmitted infections (STIs) and condoms, by background characteristics, Ethiopia SPA 2021–22

2				Facilit	y type				Managin	g authority	Urbar	n/rural	
Components of consultation	Referral hospital	General hospital	Primary hospital	Health centre	Health post	Specialty/ higher clinic	Medium clinic	Lower 2	Public	Private	Urban	Rural	National
Privacy and confidentiality													
Visual privacy assured	80	78	85	81	74	81	89	92	78	90	88	75	80
Auditory privacy assured	73	70	81	75	64	77	79	83	71	81	77	70	80
Confidentiality assured	18	20	34	23	15	48	12	21	20	16	20	19	19
All three counselling conditions on privacy													
and confidentiality met ¹	13	19	32	19	14	48	9	20	18	15	18	17	17
Discussion related to STIs and condoms													
Use of condoms to prevent STIs	1	1	1	1	0	0	0	0	1	0	0	1	0
Use of condoms as dual method ²	0	2	1	0	0	0	0	0	0	0	0	0	0
Any discussion related to STIs ³	6	11	8	6	2	0	2	0	4	1	6	2	4
Concerns, side effects and individual													
client cards Concerns about methods discussed ⁴	67	58	56	49	50	29	44	47	50	46	48	50	49
Side effects discussed ⁵	39	46	39	34	36	23	27	16	35	23	33	33	33
Individual client card reviewed during	39	40	39	34	30	23	21	10	33	23	33	33	33
consultation	86	76	81	76	61	52	52	16	71	37	61	68	65
Individual client card written on after			0.		٥.	02	02	.0		0.	٥.	00	
consultation	94	87	92	88	79	65	70	32	85	54	77	81	80
Visual aids and return visit													
Visual aids were used during consultation	19	23	14	16	13	19	9	0	15	5	10	15	13
Return visit discussed	42	64	75	75	75	65	89	90	75	89	81	75	77
Number of observed female FP clients	4 22	46	92	1,160	808	2	249	189	2,121	447	1,032	1,535	2,568

Visual and auditory privacy and confidentiality assured during consultation

Use of condoms to prevent both pregnancy and sexually transmitted infections (STIs)

³ Discussed risks of STIs, using condoms to prevent STIs, or using condoms as dual method

⁴ Provider asked client about concerns with family planning method.

⁵ Method-specific side effect discussed with client, if client was provided or prescribed a method

- Step 1: In the 2021–22 ESPA, consultations with family planning (FP) clients were observed by interviewers. We can apply the same steps to read and understand tables from the previous two examples to this table about observed consultations. Read the title and subtitle—highlighted in orange in Example 3. In this case, the table is about the components and discussions that were observed during FP client consultations.
- **Step 2:** Scan the column headings—highlighted in green in Example 3. In this case, each column represents the background characteristics of facility types and basic health care centers. In this example, background characteristics are presented as columns and not as rows.
- Step 3: Scan the row headings—the first vertical column highlighted in blue in Example 3. For this table, the rows represent the components of the consultations: privacy and confidentiality; discussion related to STIs and condoms; concerns, side effects and individual client cards; and visual aids and return visits. These categories allow you to compare components of the consultations by facility type, managing authority and urban/rural location.
- **Step 4:** Note that the very last row, in gray, lists the number of observed female FP clients in each category. These numbers are the denominators, that is, the total number of FP clients observed for each background characteristic. In this case, a total of 2,568 female FP client consultations were observed. Among the 2,568 consultations, 22 took place in referral hospitals, 46 were in general hospitals, 92 were in primary hospitals, 1,160 were in health centres, 808 were in health posts, two were in specialty or higher clinics, 249 were in medium clinics and 189 were in lower clinics.
- **Step 5:** Look at the last column of the table. It represents the total percentage of each component observed during FP consultations. For example, among observed FP consultations, 80% took place in an area where visual privacy was assured and 4% involved any discussion related to STIs—the risk of STIs, using condoms to prevent STIs, or using condoms as a dual method (as defined in footnote 3).

Example 4: Understanding Survey Weights in 2021–22 ESPA Tables

In the 2021–22 ESPA, the sample is a group of facilities that have been selected from a list of all health facilities in the country. Most countries want to collect data and report information representing facilities in the entire country as well as facilities in regions.

In the case of the 2021–22 ESPA, researchers want to know about health facilities of different types, as well as facilities run by different managing authorities (public and private) and facilities at the regional level. We want the sample of different facility types surveyed to resemble the actual health facility types in Ethiopia. However, there are many more health posts than primary hospitals.

For example, let's say that we have enough money to visit 1,158 facilities for a survey that should be representative of all facility types (as shown in Table 2.3). In Ethiopia, health facility types are not evenly spread out; as noted, there are many more health posts than primary hospitals.

A sampling statistician can determine how many facilities of each type should be surveyed in order to get reliable statistics for the specific

Table 2.3 Distribution of surveyed facilities by background characteristics Percent distribution and number of surveyed facilities by background characteristics. Ethiopia SPA 2021–22						
	Weighted percent distribution of	Number of facilities surveyed				
Background characteristic	surveyed facilities	Weighted 2	Unweighted 1			
Facility type Referral hospital General hospital Primary hospital Health centre	0 1 1	2 7 15	32 123 218 268			
Health centre Health post Specialty/higher clinic Medium clinic Lower clinic	65 1 8 8	755 7 92 97	257 18 139 103			
Managing authority Public Private	83 17	960 198	829 329			
Region Afar Amhara Oromia Somali Benishangul Gumuz SNNP Sidama Gambela Harari Addis Ababa Dire Dawa	2 22 37 6 2 2 22 4 1 0 3	19 250 430 74 23 261 44 17 4 33	57 188 233 85 52 180 103 64 51 84 61			
Urban/rural Urban Rural	23 77	271 887	606 552			
National	100	1,158	1,158			

indicators the country is interested in. In the case of Ethiopia, the **blue column (1)** shows the actual number of facilities selected and interviewed by type and province, ranging from 18 specialty/higher clinics to 268 health centres. The sampling statistician assures us that these are enough facilities to get reliable results for each type of facility.

But now there is a new challenge. With this distribution of facilities by type, some types are overrepresented and some types are underrepresented. For example, the unweighted column tells us that 218 primary hospitals were surveyed, representing 19% of all facilities in the sample (218 primary hospitals/1,158 health facilities). In reality, primary hospitals account for only about 1% of all health facilities in Ethiopia. On the other hand, 257 health posts were surveyed, representing 22% of the facilities in the sample. In actuality, about 65% of health facilities in Ethiopia are health posts. Would our survey show the true state of health facilities in the target areas if we used this sample distribution?

In order to get statistics that are representative of the entire country, the distribution of the facilities in our sample needs to resemble the distribution of the different types of facilities in Ethiopia. Primary hospitals, for example, should contribute only a very small amount to the total. Likewise, health posts should contribute more. The numbers of facilities of each type are weighted, or adjusted, so that each type's contribution to the total is proportionate to the actual distribution of health facilities in Ethiopia. The numbers in the **purple column (2)** represent the "weighted" numbers. The total sample size of 1,158 facilities has not changed, but the distribution of facilities by type has been adjusted to represent their contribution to the total number of facilities in Ethiopia.

How do statisticians weight each category? They recalculate the categories to reflect the real distribution of facilities in the country. If you were to compare the **green column (3)** to the actual distribution of facilities in Ethiopia, you would see that each facility type surveyed is contributing to the total sample with the same weight that it contributes to the total number of facilities in Ethiopia. The weighted number of facilities in the survey now accurately represents how many facilities are health posts—65% of the facilities—and how few facilities are primary hospitals—only 1% of the facilities.

With sampling and weighting, it is possible to survey enough facilities to provide reliable statistics at the national and regional levels and by facility type without distorting the overall distribution of facilities within the country. In general, only the weighted numbers are shown in each of the 2021–22 ESPA tables, so don't be distressed if these numbers seem low—they may actually represent a larger number of facilities.

OVERVIEW OF THE HEALTH SYSTEM IN ETHIOPIA

1

1.1 COUNTRY CONTEXT

thiopia is the second-most populous African nation, with a population of more than 110 million. It has one of the fastest growing economies in the region, with a growth rate of 6.3% in FY2020–21. The per capita gross national income was \$960 in 2021, and the country aims to reach lower-middle-income status by 2025.

Ethiopia is bordered by Sudan and South Sudan on the west, Eritrea and Djibouti on the northeast, Somalia on the east and southeast, and Kenya on the south. It is located between the equator and the tropic of cancer, specifically between 30° and 150° north latitude and 330° and 480° east longitude.

The country has an area of 1.1 million square kilometres, with water occupying 7,444 square kilometres. Its rich geographical diversity includes rugged mountains, flat-topped plateaus, deep gorges, and river valleys. More than half of the country is 1,500 metres above sea level. The highest point is at Ras Dashen (4,620 metres above sea level) and the lowest point is at Danakil (Dallol) Depression (148 metres below sea level).

1.2 DEMOGRAPHIC PROFILE

Ethiopia is home to various ethnic groups, which speak more than 80 different languages. The country is characterised by rapid population growth (2.6%), a young age structure, and a high dependency ratio. There is a marked rural-urban differential in the distribution of the population. The total fertility rate in Ethiopia is 4.6 births per woman (2.3 in urban areas and 5.2 in rural areas). The corresponding crude birth rate was 32 per 1,000 in 2016. The average household size is 4.6, and the population is projected to reach 122.3 million by 2030.

Children under age 15 and individuals age 15–65 account for 47% and 49% of the population, respectively. Only 4% of the population is over age 65. The sex ratio for males and females is almost equal, and women of reproductive age (15–49) make up about 23% of the population. Nearly 80% of the population lives in rural areas, mainly depending on subsistence agriculture.²

Ethiopia has a federal democratic republic government that operates under a 1994 constitution. It is composed of nine regional states and two city administrations.³ The regional states and city administrations are subdivided into administrative woredas (districts). A woreda/district is the basic decentralised administrative unit and has an administrative council composed of elected members. The woredas are further divided into kebeles, the smallest administrative unit in the governance.

1.3 KEY ACHIEVEMENTS IN ETHIOPIA HEALTH SYSTEM

Ethiopia has shown remarkable progress in key population and health indicators in the past two decades. According to the World Bank, life expectancy increased from 57 in 2000 to 67 in 2020. While this is above the average for low-income countries (64 years), it remains lower than the global average (73 years) and that of low- and middle-income countries (71 years).

¹ https://www.worldbank.org/en/country/ethiopia/overview

² Ethiopia Central Statistics Agency

³ This does not include the two regions recently established by referendum.

Focusing on Ethiopia's key maternal and child health indicators, maternal mortality declined from 871 deaths per 100,000 births in 2000 to 412 in 2016, according to the 2016 Ethiopia Demographic Health Survey (EDHS) (**Figure 1.1**) (CSA and ICF 2017). In 2019, it declined to 401 per 100,000 live births, according to the 2021–22 ESPA, representing a reduction of 54%.⁴ However, this figure is still high when compared with the national and Sustainable Development Goal (SDG) targets for the year 2030.

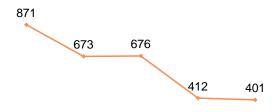
Similarly, Ethiopia registered major achievements in the reduction of infant and under-5 mortality rates over the past two decades (**Figure 1.2**). The under-5 mortality rate decreased from 123 per 1,000 live births in 2005 to 59 in 2019, while the infant mortality rate decreased from 77 per 1,000 live births to 47 in 2019. Neonatal mortality declined moderately, from 39 deaths per 1,000 live births in 2000 to 33 in 2019 (EPHI 2019).

1.4 PROGRESS TOWARDS UNIVERSAL HEALTH COVERAGE

Ethiopia is committed to achieving Universal Health Coverage (UHC) through primary health care (PHC). Substantial progress has been made over the past two decades. According to the Ministry of Health (MoH) annual reports, access to primary health care has increased from 50.7% in 2000 to more than 90% in 2021–22, but the UHC service coverage index has remained at 43%. The outpatient attendance rate increased from 0.27 to 1.44 per capita during the

Figure 1.1 Trends in the maternal mortality ratio, 2000–2019

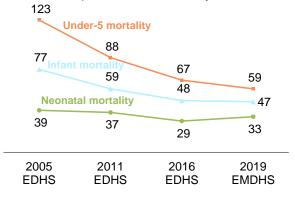
Pregnancy-related deaths per 100,000 live births



2000	2005	2010	2016	2019
EDHS	EDHS	EDHS	EDHS	EMDHS

Figure 1.2 Trends in early childhood mortality rates, 2005–2019

Deaths per 1,000 live births in the 5-year period before the survey



same period. Similarly, according to the 8th National Health Account (NHA), out-of-pocket (OOP) spending on health remains high, accounting for 30.5% of the Total Health Expenditure (THE) in 2019–20, with a significant proportion of households facing catastrophic health expenses.⁵

1.5 HUMAN RESOURCES

Over the past two decades, the Government of Ethiopia has been implementing initiatives to increase human resources in the field of health. The SDG index threshold of 4.45 doctors, nurses, and midwives per 1,000 population was selected as the criterion for measuring levels of health sector staffing. It serves as an indicator for assessing the minimum density needed for health personnel (health professional density) (WHO 2016).

According to the Ministry of Health's 2021–22 Annual Performance Report (APR), the health professional density (core health professional categories) for Ethiopia was 1.23 doctors, health officers, nurses, and midwives per 1,000 population in 2021–22, which is well below the SDG threshold. Regarding the ratio of health professionals to population, the ratio for national physicians (general practitioners, specialists,

⁴ https://data.worldbank.org/indicator/SH.STA.MMRT.NE?locations=ET

⁵ Ethiopia National health account reports 2019–20

subspecialist, and dental surgeons) to population is 1:7,576 (1.3 physicians per 10,000 population). The ratio for nurses to population at the national level is 1:1,415 (7.1 nurses per 10,000 population).

1.6 HEALTH INFRASTRUCTURE

Major undertakings were implemented in the past two decades to expand Ethiopia's health infrastructure and create access to services in the community, especially at the primary care level. According to the 2021–22 MoH Annual Performance Report (APR), there are a total of 17,534 health posts 3,673 health centres, and 400 hospitals in the country. In 2000, these figures were much lower—11,446 health posts, 721 health centres, and 88 hospitals.

1.7 HEALTH FINANCING

According to the 8th National Health Account (NHA), the Total Health Expenditure (THE) increased from 72 billion Ethiopian Birr (ETB), or United States Dollar (USD) 3.1 billion, in 2016–17, to ETB 127 billion (USD 3.62 billion) in 2019–20. For the Ethiopian fiscal year (EFY), these expenditures account for approximately 4.7% and 6.3%, respectively, of the Gross Domestic Product (GDP).

Ethiopia's per capita health expenditure has grown steadily over the past two decades, from USD 4.5 in 1995–96 to USD 33.2 in 2016–17 and to USD 36.3 (including COVID-19 spending) in 2019–20. This is still low compared with the USD 43 average for low-income African countries, and it is far less than the USD 86 per capita spending the World Health Organization recommended for delivery of essential health services.⁷

Since the introduction of the Health Sector Transformation Plan (HSTP I), the MoH has been working aggressively on community health insurance as a means to increase domestic resource mobilisation and reduce catastrophic health spending at the household level. According to the 2021–22 Annual Performance Report, 894 woredas (81%) are implementing the Community-Based Health Insurance (CBHI) programme and will begin providing services to more than 9.8 million households, including nearly 45 million household members.

1.8 MEDICAL PRODUCTS AND SUPPLIES

The MoH introduced and implemented various initiatives to increase the availability of pharmaceuticals and other supplies at the facility level, and to improve overall management and in-country production capacity during the Health Sector Transformation Plan I (HSTP-I) Period. However, there remain many challenges to ensuring the availability of essential drugs and supplies at the facility level. According to the 2018 Service Availability and Readiness Assessment (SARA) findings, availability of essential tracer drugs at public health facilities is 49%, with higher availability at referral hospital (86%) and health centres (48%).

1.9 HEALTH INFORMATION SYSTEM (HIS)

MoH investment in Health Information Systems (HIS) was identified as a major focus of the transformation agendas during HSTP I, bringing fundamental change to data quality, data use, digitisation, and HIS governance. In the HSTP I period, the MoH adopted the District Health Information System (DHIS2) as the national reporting platform, which improved reporting completeness to over 90%.

⁶ MoH Annual Performance Report

⁷ Ethiopia National Health Account Report 2019–20

1.10 HEALTH SYSTEM IN ETHIOPIA

The Ethiopian health system is a three-tiered, service-delivery structure, with primary-, secondary-, and tertiary-level health care.

Specialised hospital Tertiary-level health care 3.5-5.0 million **General hospital** Secondary-level health care 1.0-1.5 million people **Primary hospital** 60,000-100,000 people Health centre Health centre Primary-level health care 40,000 people 15,000-20,000 people **Health post** 3,000-5,000 people Urban Rural

Figure 1.3 The Ethiopia health tier system

Primary-level health care: This level consists of health posts, health centres, and primary hospitals. One health centre has five satellite health posts that provide services to approximately 25,000 people. Health posts are supposed to provide preventive care and health promotion services, in addition to treating individual cases such as malaria, pneumonia, scabies, trachoma and other mild illnesses. Health posts refer clients to health centres for services requiring higher-level care.

Health centres provide both preventive and curative services and serve as referral centres and practical training sites for health extension workers. Primary hospitals offer inpatient and ambulatory services to about 100,000 people and provide emergency surgery (including caesarean sections and blood transfusions).

Secondary-level health care: This level consists of general hospitals and is supposed to provide similar services to those of primary hospitals and serve, on average, one million people. They are referral centres for primary hospitals and training centres for health officers, nurses, and emergency surgeons.

Tertiary-level health care: This is the third tier in the Ethiopian health care system and consists of a specialised hospital that covers a population of approximately 5 million. It also serves as a referral centre for general hospitals.

The health care tier system includes both public and private health facilities and currently there are more than 21,000 private health facilities across the country. The private health facilities include clinics (all levels), diagnostic centres, pharmacies, and drug stores.

1.11 ENABLING POLICIES AND SYSTEMS TO IMPROVE HEALTH OUTCOMES

1.11.1 Health Policy

The Government of Ethiopia ratified a national health policy in 1993 that has served for three decades. It is currently being revised, with a focus on responding to sociodemographic, epidemiologic, and economic changes in the country. The revised policy considered the government's vision of Ethiopia becoming a middle-income country, and the national commitment to UHC and the SDGs. The policy document has undergone a series of consultations and been submitted to the Council of Ministers for final ratification.

1.11.2 Health Strategic Plan

Ethiopia has been following a national health strategic plan, organised by 5-year periods, since the 1990s. The government also implemented a health sector development plan from 1990 to 2010, that was in line with the Millennium Development Goals (MDG). The MoH developed the Health Sector Transformation Plan I (HSTP-I), which was implemented from 2011–12 to 2015–16, with a focus on bringing transformative changes to the health system. MoH is implementing the second Health Sector Transformation Plan II (HSTP-II) from 2020–21 to 2024–25.

HSTP-II Objectives: The HSTP-II identified four objectives to improve the health status of the Ethiopian population (MoH 2021a).

- 1. Accelerate progress towards universal health coverage
- 2. Protect people from health emergencies
- 3. Woreda transformation
- 4. Improve health system responsiveness

HSTP-II Strategic Directions: The HSTP-II includes 14 strategic directions, that are in line with the SDG and other global initiatives. Strategic directions are focus areas in the plan that have detailed targets and major activities that are implemented during the strategic plan implementation period.

HSTP-II Key Priorities: The HSTP-II plan identified four key priorities, or health sector transformation agendas, from the 14 strategic directions, based on the major challenges identified in the situational analysis. The key priorities focus on investment in transforming the health system.

The transformation agendas identified were:

- Quality and equity
- Information revolution
- Motivated, Competent, and Compassionate (MCC) health workforce
- Leadership
- Health financing

1.12 PUBLIC PRIVATE PARTNERSHIP

The MoH identified public-private partnership as one of the 14 strategic directions in the national health strategic plan. The government is working to create an enabling environment that engages the private sector in efforts to improve access to, and quality of, health services. Increasing public-private engagement can lead to a comprehensive range of health-related activities, including service delivery, supply forecasting, and management of health systems strengthening.

1.13 HEALTH ALIGNMENT AND HARMONISATION

The government developed a health harmonisation and alignment manual after the 2007 Paris declaration on aid effectiveness (FMoH 2007). The main objective was more effective and efficient harmonisation and alignment of programmes within the public sector, and the enlistment of partners and donors to help the country achieve more rapid progress towards the attainment of Sustainable Development Goals (SDGs) and Universal Health Coverage. Over the past two decades, the MoH has followed the principle of one plan, one report, and one budget in its efforts to realise harmonisation and alignment.

1.14 **COMMUNITY ENGAGEMENT**

Community engagement has been a primary principle and strategy for achieving the objectives of the national strategic plan. As part of the HSTP, the MoH identified community engagement and ownership as one strategic focus area. The health extension programme serves as a platform for community engagement by establishing the Women's Development Army (WDA) at the grassroots level. The WDA promotes the health agenda at both the community and household levels, so that individual health literacy will continue to improve.

2.1 OVERVIEW

he 2021–22 Ethiopia Service Provision Assessment (2021–22 ESPA) is the second survey of its kind following the 2014 ESPA+. The sample size for the ESPA 2021–22 was determined using a combination of census data and random samples. The public health care sector in Ethiopia is organised into a three-tier system of primary, secondary, and tertiary health care. The primary health care system is composed of a primary hospital, health centres, and five satellite health posts. Health posts are staffed with health extension workers (HEWs), Ethiopian community health workers, who mainly provide essential promotional and preventive services, with limited involvement in curative services. Tier one (primary hospital, health centre, and associated satellite health posts) constitutes the Primary Health Care Unit (PHCU). Tier two, the secondary health care system, constitutes general hospitals, while Tier three is composed of specialised hospitals.

The 2021–22 ESPA surveyed health facilities with the aim of providing information on the general performance of facilities that offer maternal, child, and reproductive health services, as well as services for specific infectious diseases, such as sexually transmitted infections (STIs), HIV/AIDS, tuberculosis (TB) and malaria; and the functions of the various components of the health system that may affect quality of services.

To provide a comprehensive picture of the strengths and weaknesses of the service delivery environment in Ethiopia, information was collected on each assessed service, from a representative sample of facilities managed by the government, non-governmental organisations (NGOs), and the private sector, in Ethiopia's nine regions and two city administrations.

The 2021–22 ESPA provides indicators at the national level and stratified by facility type and managing authority, according to urban-rural residence and region.

2.2 INSTITUTIONAL FRAMEWORK

The 2021–22 ESPA survey was undertaken by the Ethiopian Public Health Institute (EPHI). Technical support for the survey was provided by ICF International under the DHS Program. The United States Agency for International Development (USAID), the World Bank, UNICEF, Irish Aid, and the World Health Organization provided financial support. A technical committee was constituted to oversee all policy and technical issues related to the survey. The purpose of the 2021–22 ESPA survey was to collect information on the delivery of health care services in Ethiopia and to examine the preparedness of facilities for the provision of quality health services in the areas of: child health, maternal and new-born care, family planning, sexually transmitted infections, HIV and AIDS, tuberculosis, malaria, non-communicable diseases (NCDs), and neglected tropical diseases (NTDs).

This report presents results on facility infrastructure and service delivery based on information collected from the health facilities. The information will help health programme managers and policy makers to prioritise interventions that will enhance the provision of quality health services.

2.3 OBJECTIVES OF THE ESPA

The overall objective of the 2021–22 ESPA was to collect information on the availability and delivery of health care services in Ethiopia and to examine the readiness of facilities to provide quality health services

in the areas of child health, maternal and newborn care, family planning, sexually transmitted infections (STIs), HIV and AIDS, tuberculosis (TB), malaria, and other diseases such as NCDs and NTDs.

The specific objectives of the 2021–22 ESPA were to collect and provide information in the following areas:

- Overall availability of specific services in Ethiopian health facilities
- General readiness of health facilities to provide client services
- Service-specific readiness of health facilities
- Quality of services
- Client perception, feedback, and accountability systems
- Tracking of changes over time for future progress

2.4 DATA COLLECTION METHODS

Data collection instruments were developed for the 2021–22 ESPA, to respond to the following basic questions:

1. What is the availability of various health services in Ethiopia?

Specifically, what proportion of the different types of health facilities offer specific health services?

2. To what extent are facilities prepared to provide quality health services?

The 2021–22 ESPA used the Facility Inventory Questionnaire and Provider Interviews to collect information on whether a facility has the capacity to provide the specified health services at acceptable standards of quality.

Capacity is measured by the presence of essential equipment and supplies in a location reasonably accessible when providing a service. Quality of services, which is one aspect of capacity, is measured by the following facility characteristics: the training and supervision of staff; the availability of service delivery protocols and client education materials; the availability and use of health information records; the service delivery environment; and the facility systems for maintaining equipment and supplies.

The survey assessed support systems for general management, quality assurance, logistics for medicines, infection control, and systems for monitoring activities (such as tracking service coverage rates and referrals). Interviewers asked whether a facility had these support systems in place and noted whether those systems were functioning.

A facility's basic infrastructure can affect the quality of health services provided, and influence clients' willingness to use the facility. The 2021–22 ESPA collected data on whether facilities had electricity, water, and client amenities, and on whether the facility kept records of the services provided and which days of the week they are available. The 2021–22 ESPA also assessed staffing levels.

3. To what extent does the service delivery process follow generally accepted standards of care?

ESPA interviewers observed interactions between clients and providers to assess whether the process of service delivery meets standards for acceptable content and quality. The interviewer observed consultations for sick children, family planning services (FP) and antenatal care (ANC). They recorded what information is shared between the client and the provider and what processes the provider follows when assessing the client, conducting procedures, and providing treatment.

4. What issues affect clients' and service providers' satisfaction with the service delivery environment?

Each observed client was subsequently asked to participate in an exit interview to ascertain the client's perception of information shared and services received. This information provides further insight into the quality of the client-provider interaction. Also, providers were interviewed about their satisfaction with the work environment.

5. What is the level of clinical knowledge among health service providers in diagnosing and managing selected disease conditions?

For a few selected services, the 2021–22 ESPA used Provider Interviews to collect information on whether the health care provider has sufficient disease-specific knowledge to provide the service at acceptable standards.

2.5 ESPA CONTENT AND METHODS FOR DATA COLLECTION

2.5.1 Content of the 2021-22 ESPA

The Ethiopia Service Provision Assessment (ESPA) consists of two major activities: (1) a national level sample survey of formal sector, public and private functional health facilities, including sampled health centres, private clinics, and health posts, and (2) a census of hospitals in Ethiopia's nine regions and two city administrations. Pharmacies, diagnostic centres, regional laboratories, and individual doctors' offices are typically not included in this ESPA survey.

Four high-priority health services, all interrelated to some extent, were assessed: child health, family planning, maternal health, and specific infectious diseases (STIs, HIV/AIDS, TB, and malaria) and non-communicable diseases. In each of these four areas, the survey assessed whether components considered essential for quality health services are available and functional. The components assessed were those commonly promoted in different programmes supported by the government and development partners. The ESPA also assessed whether more sophisticated components were available, such as higher-level diagnostic and treatment modalities or support systems for health services that are usually introduced after basic-level services have been put in place.

The child health component of the survey was designed to assess the availability of preventive services (immunisation and growth monitoring) and outpatient curative care for sick children, with a focus on the process followed in providing services to sick children. Service provision was compared with the standards set in the guidelines for the World Health Organization's Integrated Management of Neonatal and Childhood Illness (IMNCI) (WHO 1997).

The family planning component focused on the process followed in counselling and providing contraceptive (family planning) methods to clients.

The maternal health component assessed counselling and screening during ANC visits, delivery service environment, and care during the postpartum period.

The non-communicable diseases component assessed the availability and readiness of services for diabetes, cardiovascular diseases, chronic respiratory diseases, cancer diseases, neurological and substance use disorders, and chronic renal diseases.

The infectious disease component assessed the availability of services for diagnosing and treating STIs, as well as HIV/AIDS, TB, and malaria.

2.5.2 Data Collection Instruments

To achieve the objectives of the assessment and to capture information from different categories, data were collected using the following four main survey instruments:

The **facility inventory questionnaire** was used to obtain information on facility readiness to provide each of the priority services. The facility inventory questionnaire collects information on the availability of specific items, including the location and functional status of the facility, components of support systems (e.g., logistics, maintenance, and management), and facility infrastructure, including the service delivery environment. The person most knowledgeable about the facility organisation and/or the provider most knowledgeable about each of the facility services, was interviewed by the data collectors. If another provider was needed to provide specific information, that provider was contacted (or visited, if appropriate) and interviewed to obtain that information. The inventory questionnaire is organised into the following three modules:

- **Module 1** collects information on service availability.
- Module 2 collects information on general facility readiness. Seven sections cover topics such as facility infrastructure (sources of water, electricity, etc.), staffing, health management information systems, health statistics, processing of instruments for reuse, health care waste management, availability of basic supplies and equipment, laboratory diagnostic capacity, and medicines and commodities.
- Module 3 collects information on service-specific readiness. The module covers child health (child vaccination, growth monitoring and curative care), family planning, antenatal care, prevention of mother-to-child transmission of HIV (PMTCT), delivery and newborn care, non-communicable diseases, and infectious diseases such as tuberculosis, malaria, and HIV/AIDS.

The **health provider questionnaire** was used to obtain information from a sample of health service providers, on their qualifications (training, experience, and continuing education), supervision they had received, and their perceptions of the service delivery environment. The health worker interview questionnaire was modified to include a set of service specific "knowledge" questions, based on the World Bank's Service Delivery Indicator (SDI) clinical knowledge assessment modules, to assess individual health providers' knowledge of managing common health conditions.

Observation protocols capture key components of consultations and examinations of sick children, antenatal care, and family planning. Upon entering a facility, interviewers sought to observe a sample of consultations for their respective service components (antenatal care, family planning, or sick child) as they occurred. The observations, which were recorded in a checklist, covered the process used in conducting specific procedures and examinations, and the content of information exchanged between the provider and the client (including history, symptoms, and advice).

The client exit interview questionnaire was used to assess the client's understanding of the consultation and/or examination as part of their visit to the facility. Client exit interviews were conducted with clients whose consultations had been observed.

2.5.3 Data Collection Approaches

After completing the definitive ESPA questionnaires in English, translations were prepared in Amharic and Afan Oromo. Then the English, Amharic, and Afan Oromo versions of the facility inventory questionnaire were loaded onto tablet computers, which were used during interviews to ask questions and record responses. This method is referred to as computer-assisted personal interviewing (CAPI). All the other survey questionnaires remained paper-based, but responses written on the paper questionnaires were entered into computers and edited in the field, a technique called computer-assisted field editing (CAFE).

2.6 SAMPLING

2.6.1 Sampling Frame

Excluding the Tigray region, a master list of 25,711 functioning health facilities in Ethiopia was obtained from the Ministry of Health. The list included: 372 hospitals (not including the 41 hospitals newly identified during data collection), 3,556 health centres, 16,841 health posts and 4,942 private clinics (specialty/higher clinics, medium clinics, and lower clinics). These facilities were managed by the following authorities: the government, private for-profit organisations, and non-governmental organisations (NGOs).

2.6.2 Sample Design

The 2021–22 ESPA is designed to provide representative results for each of Ethiopia's 11 regions separately, for all facilities together, and by facility type at the national level, that is, hospitals (including government hospitals and private hospitals), health centres, clinics, and health posts.

2.6.3 Sampling Procedures and Sampled Facilities

The 2021–22 ESPA sample is a stratified random sample of 1,407 health facilities, selected with equal probability systematic sampling, with the sample allocation given in **Table 2.1**.

Stratification was achieved by first separating the health facilities in each region by facility type. Then, all the clinics in each region, were further stratified by clinic designation (higher, medium, lower clinics, or specialty clinics). The sample allocation featured a power allocation across regions, to achieve comparable survey precision.

By facility type, all 413 of the hospitals in Ethiopia (both government owned and private, including 41 newly identified hospitals) are included in the sample, because of their relatively small number and the important role played in the health system. The health centres were sampled, yielding a total of 310 health centres. In Dire Dawa and Harari, all the health centres were included in the sample because of their small number.

A total of 356 clinics were sampled. All the higher clinics are included in the sample because of their small number. All the clinics in Harari region are included because of the small number of health facility in that region. A total of 328 health posts were sampled. The sample allocation features a power allocation with small adjustments because a proportional allocation would allocate too few health facilities, such as for Dire Dawa and Harari regions.

By facility type, health centres are slightly oversampled compared to clinics, and clinics are slightly oversampled compared to health posts. For clinics, all higher clinics were included, medium clinics were slightly oversample compared to lower clinics, and lower clinics were slightly oversampled compared to other clinics. This oversampling strategy prioritises health facilities that play an important role in the health system, thereby increasing survey precision.

Table 2.1 presents the distribution of facilities in the sample frame and the final sample selection by region. In this table, 135 hospitals were found for the sampling frame in Oromia, followed by Amhara (101) and SNNPR (69). Similarly, 1,418 health centres in Oromia were followed by Amhara (866) and SNNPR (610). The distribution of health posts shows the same pattern, with highest number in Oromia (7,109), then Amhara (3,529), and SNNPR (3,367). The number of clinics is high in Oromia (1,810), followed by Amhara (1,206), and Addis Ababa (722).

Because of their importance and their small numbers, all hospitals in Ethiopia were included in the survey, which allowed for inclusion of the hospitals newly identified during the survey. A representative sample of health centres, health posts, and clinics were selected and included in the survey. The sample selected for

the 2021–22 EDHS was a total of 1,407 health facilities, including 413 hospitals, 310 health centres, 328 health posts, and 356 clinics.

Table 2.2 shows the percent distribution of the facilities sampled and the results following attempts to visit those facilities. Some facilities were not covered in this survey because they were closed or not yet operational (7%), or for security reasons (9%). Two percent of facilities were not interviewed for a variety of reasons, including facility converted into a COVID centre, facility non-eligible, facility not found, and facility duplication. Data were successfully collected for a total of 1,158 facilities, representing 82% of those on the original sample list.

Table 2.3 shows the percent distribution of facilities that were successfully assessed, by background characteristics. Most health facilities in Ethiopia (using adjusted/weighted proportions to reflect actual facility distribution) are health posts (65%), health centres (16%), and private clinics (17%). Hospitals (2%) are the fewest in number. The majority of facilities (83%) are managed by the government; the remaining facilities (17%) are privately managed.

The Oromia region has the largest proportion of health facilities (37%) followed by SNNP and Amhara regions (22% each). The majority of health facilities are located in rural areas (77%) of the country.

2.6.4 Sampled Health Care Providers

Health care provider, for the purpose of this survey (2021–22 ESPA), is defined as *one who provides* consultation services, counselling or education, and laboratory services to clients. For example, health extension workers (HEWs) are not eligible to carry out observations or interviews, if they only take measurements or complete registrations. The sample of health care providers was selected from those who were present in the facility on the day of the visit, and who provided services. A maximum of 15 providers were interviewed in each facility. In facilities where 15 or fewer health care providers were available, all the providers present on the day of the visit were interviewed. In facilities with more than 15 health care providers, the required number of samples were selected at random (lottery), taking into consideration their qualifications, department in which they work, and the services they provide.

Table 2.4 provides information on the total number of health providers present in the sampled facilities on the day of the survey, and the number selected for interviews, by type of facility and provider. The table also shows the proportion of providers present at the time of the assessment who were interviewed (with the health provider questionnaire), according to provider type. At the national level, the total number of providers present on the day of the survey was 21,298. Among these, 40% (8,564 providers) were selected for the health provider interview with the health provider questionnaire.

Table 2.5 shows the number and percent distribution of health providers who were interviewed with the health provider questionnaire. About 98% (8,424 providers) were interviewed, out of a total of 8,564 selected health providers, mainly from government-managed health facilities (84%), most often in health centres (44%) and health posts (22%). By provider type, the interview was frequently carried out with diploma nurses (21%) and BSc nurses (13%).

2.6.5 Sampled Observation and Client Exit Interview

Samples of observations and exit clients (who were to be interviewed with the client exit interview questionnaire), were systematically selected based on the number of clients expected for each service on the day of the survey. The rule to observe is a maximum of five clients per provider of a specific service with a maximum of 15 observations for each service per facility. When several eligible women came for antenatal care and family planning services, interviewers selected two new clients to follow. For child health consultations, children younger than 5 years, who presented with an illness, rather than an injury or accident, were selected for observation. The exit interview is conducted only for clients whose consultation is observed before leaving the facility.

Table 2.6 shows the number of clients attending the facility on the day of the survey who were eligible for observation, the number whose consultations were observed and interviewed, and the percentages of eligible clients who were observed and interviewed, by type of service and type of facility. Among the eligible clients available on the day of the survey, the highest number was the antenatal care (ANC) clients (5,280), followed by sick children (4,363) and, family planning clients (2,931). Among ANC clients, sick children, and family planning clients available on the day of the survey, 82% (4,335 ANC clients), 86% (3,742 sick children), and 88% (2,572 FP clients) were observed and interviewed, respectively.

Table 2.7 shows the weighted percent distribution of observed consultations as well as the weighted and unweighted numbers of observed clients, by type of service, facility type and selected background characteristics.

At the national level, the percentage of observed consultations for sick children is high in health centres (56%), followed by health posts (10%). Similarly, the percentage of observed consultation for family planning clients is high in health centres (45%), followed by health posts (31%). The same pattern is seen at the national level for the percentage of observed consultations for ANC clients. It is high in health centres (63%), followed by health posts (14%).

2.6.6 Sampling Weights

Because of the non-proportional allocation of the sampled health facilities to the different regions, and the different health facility types, sampling weights are required for any analysis using the 2021–22 ESPA data. This action will ensure the actual representation of the survey results at the national level, by survey domain, and by health facility type. Since the 2021–22 ESPA sample is a stratified sample, sampling weights were calculated based on sampling probabilities, separately for each sampling stratum. We use P_{1h} to represent the sampling probability of the health facilities in stratum h, the health facility design weight W_h for all health facilities selected from stratum h is the inverse of the selection probability:

$$W_h = 1/P_{1h}$$

The health facility design weight was adjusted for non-response at the sampling stratum level to get the health facility sampling weight. The sampling weight was then normalised at national level to get the health facility standard weight. The normalisation of the sampling weight was aimed to get the total number of unweighted cases equal to the total number of weighted cases at national level. The provider weight was calculated based on the facility standard weight, multiplied by the inverse of the selection probability of providers (providers interviewed over providers listed) from each sampling stratum by provider category, with correction of nonresponse and then normalised to get the provider standard weight.

The client weights for sick child, family planning, and ANC clients were calculated in a similar way based on the facility standard weight multiplied by the inverse of the selection probability of clients (clients interviewed over clients listed) from each sampling stratum, by client category, with correction of nonresponse and then normalised to get the client standard weight for each client category. The normalised weights are relative weights which are valid for estimating means, proportions, ratios, and rates, but not valid for estimating population totals and not valid for pooled data. Since the normalised weights are relative weights, the number of weighted cases presented in the survey report are relative numbers, they reflect the population distribution but not the actual sample size. Therefore, for the oversampled health facilities such as government hospitals, the number of weighted cases will be much smaller than the actual sample size because the percentage share in the entire health facility population is small compared to other types of health facilities.

2.7 TRAINING AND DATA COLLECTION

2.7.1 Pre-Test

The questionnaires were pretested to detect possible problems in the flow of the questionnaires, to gauge the length of time required to carry out the interviews, and to identify errors in the translations. The pretest also helped to detect problems with the data entry programmes developed for both the CAPI and CAFE activities.

The pre-test for the 2021–22 ESPA took place May 4–29, 2021, around Adama City, Ethiopia. During pre-test data collection, health facilities in the Oromia region, around Adama City, that were not sampled in the main survey were surveyed for 2 days to test and refine the survey instruments and the computer programmes developed for both CAPI and CAFE. After the pre-test, the questionnaires and computer programmes were finalised for the main data assessment. The Ethiopian Public Health Institute (EPHI) led the training, while ICF and MoH staff were involved in the training according to their expertise.

2.7.2 Main Assessment

The main training for the 2021–22 ESPA took place 7 July to 4 August 2021, with 23 master trainers conducting the main training. Thirty-seven team leaders and 148 interviewers, mostly health providers (nurses, nurse midwives, and clinicians) hired by EPHI, were trained as interviewers in the application of the questionnaires and computer programmes. Including six regional coordinators, two data managers and two central coordinators, a total of 23 master trainers led the main training.

The training included classroom lectures and discussions, practical demonstrations, mock interviews, role plays, and field practices. The participants were given a daily homework assignment to conduct mock interviews among themselves using the survey tools. The first two weeks of training were dedicated to training interviewers on the use of paper questionnaires and participating in field practice. The two-day field practice was to ensure that the participants understood the content of the paper questionnaires, as well as how to organise themselves once they enter a health facility.

During the third week of training, participants were introduced to tablet computers, and then transitioned to the use of the tablet computers for data collection (CAPI) and for data entry and editing (CAFE); this part of the training was carried out using the completed paper questionnaires from the facilities visited during the pre-test. During the fourth week, participants practiced all the questionnaire types, and the CAPI/CAFE approaches, in teams and in pairs. The first three days of the fifth week were dedicated to field practice using computers, followed by two days of discussion for concerns raised during the field practice.

Following completion of the main survey training, 37 teams were formed, each consisting of a team leader, three interviewers and a driver.

Main data collection took place 11 August 2021 to 4 February 2022. The team leader was responsible for checking all the questionnaires before leaving the facility. Each team received a list of facilities to visit, including facility names, types, and locations. On average, data collection took two days per facility. Interviewers ensured that the respondent for each component of the facility inventory questionnaire was the most knowledgeable person for the service or system being assessed. Informed consent was obtained from the person in charge of the facility, from providers for the provider interview and observation, and from clients for the client observation and the exit interview.

Fieldwork supervision was coordinated by EPHI. The Technical working group (TWG) members, MoH staff, EPHI staff, and ICF personnel participated in supportive fieldwork supervision. Six regional coordinators were assigned to supervise six or seven teams. They made periodic visits to their teams to review the workload and to monitor data quality. Two data managers and two central co-ordinators were assigned to the survey central office. Field check tables generated by the data entry programme were used

to check the quality of the data collected, and, where necessary the central office staff communicated to the regional coordinators and resolved any problems that occurred. Two data coders were engaged to support the survey central team for double entry.

2.8 DATA MANAGEMENT AND ANALYSIS

The information entered on the interviewers' PC-tablets was downloaded daily by the team leader to his/her computer, and sent regularly to the central office, preferably when data collection was completed in a health facility. The data from the field were sent to the EPHI server through the Internet File Streaming System (IFSS). Double entry of the paper questionnaires by the data coders, and verification was carried out. Secondary editing was done by the data managers and if any error or inconsistency was found, teams were informed to correct and resend the data. The data managers finalised and backed up the data in the EPHI server with password protection. The data was secured and could not be accessed by unauthorised person.

Data cleaning was carried out to check range and structure, and a selected set of checks for internal consistency were implemented. All errors detected during machine editing were corrected. Technical assistance for the data editing programmes was provided by ICF International. All data entry and editing programmes were written using CSPro.

Several conventions were observed during the analysis of the 2021–22 ESPA.

- First, unless otherwise indicated, the 2021–22 ESPA considered only those items observed by the interviewers themselves to be available.
- Second, in most facilities, multiple health workers contribute to the services received by clients. The health worker, who ultimately assesses the client, makes the final diagnosis, prescribes treatment, if necessary, and is identified as the primary provider for the particular service. This health worker is the provider observed by the interviewer using observation protocol.
- Third, quite often, certain measurements (e.g., measuring blood pressure and temperature) are routinely done by health workers other than the primary provider, and separate from the actual consultation. Where this system is used, and all clients receive these measurements as part of their visit, clients who are selected for observation are assumed to have received these measurements, even if the primary provider does not take these measurements.

2.9 DEVELOPMENT OF THE FINAL REPORT

After ICF produced the 2021–22 ESPA analysis results tables for the final report, a team composed of staff from EPHI, MoH, UNICEF and other health development partners drafted the final report chapters, assigned to 11 working teams. The draft chapters were reviewed by an independent team and selected individuals from EPHI, MoH and health development partners. ICF finalised the report.

LIST OF TABLES

- Table 2.1 Distribution of facilities in sample frame and final sample selection, by region
- Table 2.2 Result of facility contact by background characteristics
- Table 2.3 Distribution of surveyed facilities by background characteristics
- Table 2.4 Distribution of providers in facility provider sample frame and final provider sample selection
- Table 2.5 Distribution of interviewed providers by background characteristics and by the provider qualification
- Table 2.6 Distribution of observed and interviewed clients (unweighted)
- Table 2.7 Distribution of observed consultations

Table 2.1 Distribution of facilities in sample frame and final sample selection, by region

Number of facilities of each type in the sample frame, number of each type selected for the survey sample, by region, Ethiopia SPA 2021–22

	Region									T	Total													
	A	far	Am	hara	Ord	omia	So	mali		hangul muz	SI	NNP	Sic	dama	Gar	nbela	Ha	arari	Addis	Ababa	Dire	Dawa		
Facility type		Number selected		Number selected		Number selected	Sample frame	Number selected		Number selected				Number selected		Number selected	Sample frame	Number selected		Number selected		Number selected		Number selected
Referral hospital	1	1	7	7	7	7	1	1	0	0	6	6	1	1	0	0	1	1	8	8	1	1	33	33
General hospital	2	2	17	17	48	48	4	4	2	2	10	10	7	7	1	1	4	4	29	29	5	5	129	129
Primary hospital	5	5	77	77	80	80	7	7	4	4	53	53	17	17	4	4	1	1	3	3	0	0	251	251
Health centre	98	26	866	44	1418	50	213	31	56	22	610	40	136	28	29	20	8	8	107	26	15	15	3556	310
Health post Specialty/higher	330	26	3529	45	7109	52	1181	36	505	29	3367	45	546	30	210	23	30	21	0	0	34	21	16841	328
clinic	1	0	9	6	1	1	0	0	0	0	0	0	2	2	0	1	2	1	25	12	4	4	44	27
Medium clinic	14	12	277	26	356	28	24	16	30	18	36	21	61	22	28	10	18	16	456	24	16	11	1316	204
Lower clinic	31	8	920	18	1453	25	51	9	104	11	662	21	0	0	94	17	5	3	241	6	21	7	3582	125
National	482	80	5702	240	10472	291	1481	104	701	86	4744	196	770	107	366	76	69	55	869	108	96	64	25752	1,407

Table 2.2 Result of facility contact by background characteristics

Percent distribution of sampled facilities according to the result of the visit of the survey team by background characteristics, Ethiopia SPA 2021–22

Background characteristic	Completed ³	Closed/ not yet operational ⁴	Under security issues ⁵	Other ⁶	Total percent	Number of sampled facilities ⁷
Facility type						
Referral hospital	97	0	3	0	100	33
General hospital	95	2	2	2	100	129
Primary hospital	87	1	10	2	100	251
Health centre	86	3	10	1	100	310
Health post	78	5	15	2	100	328
Specialty/higher clinic	67	26	0	7	100	27
Medium clinic	68	19	10	3	100	204
Lower clinic	82	14	0	3	100	125
Managing authority						
Public ¹	85	3	11	1	100	976
Private ²	76	15	5	3	100	431
Region						
Afar	71	9	19	1	100	80
Amhara	78	5	15	2	100	240
Oromia	80	4	14	2	100	291
Somali	82	13	4	2	100	104
Benishangul Gumuz	60	3	34	2	100	86
SNNP	92	7	1	1	100	196
Sidama	96	4	0	0	100	107
Gambela	84	12	0	4	100	76
Harari	93	7	0	0	100	55
Addis Ababa	78	14	0	8	100	108
Dire Dawa	95	5	0	0	100	64
Urban/rural						
Urban	72	10	15	3	100	847
Rural	99	1	0	0	100	560
National	82	7	9	2	100	1,407

Note: Some rows may not add to 100% due to rounding.

1 Public = government/public/other government (military, prison federal police)

2 Private = private for profit/NGO (mission/faith based/non-profit)

3 Completed: Data collection was completed for these facilities.

4 Closed/not yet operational: The facilities were closed or not functional at the time of the survey.

5 Under security issues: The facilities were unreachable by the survey teams at the time of the survey due to receivify issues.

security issues.

6 Other: The facilities were converted into a COVID Centre; or the facilities are non-eligible for this survey, for example, a dermatologist clinic; or the facilities were not found; or the facilities were duplicated with another one on the list from the sample.

⁷ The Tigray region sample (144 facilities) was excluded from the survey sample due to security issues.

Table 2.3 Distribution of surveyed facilities by background characteristics

Percent distribution and number of surveyed facilities by background characteristics, Ethiopia SPA 2021–22 $\$

Etinopia Of 7/2021 221			
	Weighted percent	Number of fac	cilities surveyed
	distribution of		
Background	surveyed		
characteristic	facilities	Weighted	Unweighted
Facility type			
Referral hospital	0	2	32
General hospital	1	7	123
Primary hospital	1	15	218
Health centre	16	181	268
Health post	65	755	257
Specialty/higher clinic	1	7	18
Medium clinic	8	92	139
Lower clinic	8	97	103
Managing authority			
Public	83	960	829
Private	17	198	329
Region			
Afar	2	19	57
Amhara	22	250	188
Oromia	37	430	233
Somali	6	74	85
Benishangul Gumuz	2	23	52
SNNP	22	261	180
Sidama	4	44	103
Gambela	1	17	64
Harari	0	4	51
Addis Ababa	3	33	84
Dire Dawa	Õ	5	61
Urban/rural			
Urban	23	271	606
Rural	77	887	552
National	100	1,158	1,158

Table 2.4 Distribution of providers in facility provider sample frame and final provider sample selection

Number of providers of each type that were present on the day of the survey (provider sample frame), number of each type selected for the health worker interview (SPA sample) and percentage of eligible providers of each type that were selected for the health worker interview, by type of facility and provider qualification, Ethiopia SPA 2021–22

	Facility type									To	otal	Percentage of total for							
	Referra	l hospital	Genera	l hospital	Primary	hospital	Health	n centre	Healt	h post		ty/higher inic	Medium clinic Lower clinic				or p inc E		
Qualifications of providers	Sample frame	Number selected	Sample frame	Number selected		Number selected	Sample frame	Number selected		Number selected		Number selected		Number selected	Sample frame	Number selected		Number selected	
Provider type																			
General practitioner	398	103	706	259	1.071	551	77	45	0	0	10	8	44	41	0	0	2,306	1,007	44
MD specialist: general surgeon	8	0	82	5	35	3	0	0	0	0	2	2	10	6	0	0	137	16	12
MD specialist: obstetrician and		-		_		_	-	-		•	_	_		-	•				.=
gynaecologist	29	4	99	61	31	20	1	1	0	0	4	2	8	6	0	0	172	94	55
MD specialist: internist	22	1	83	25	20	10	0	0	Ö	Ö	5	3	12	10	Ö	Ö	142	49	35
MD specialist: paediatrician	27	2	79	50	14	10	0	0	0	0	6	4	5	5	0	0	131	71	54
MD psychiatrist	2	0	0	0	2	0	Ō	0	Ö	Ö	Ö	0	Ō	0	Ö	Ö	4	0	0
Other MD specialist, including																			
service specialist	27	1	85	5	10	1	0	0	0	0	1	1	5	2	0	0	128	10	8
Health officer	28	8	172	68	318	172	578	374	3	3	7	7	94	89	24	24	1,224	745	61
Nurse (Diploma)	124	16	879	176	1,355	374	1,125	763	55	55	22	17	162	153	112	110	3,834	1,664	43
Nurse (BSc)	871	139	1,622	362	1,747	573	640	334	12	12	20	20	87	78	28	27	5,027	1,545	31
Public health nurse	1	0	9	2	26	6	14	8	0	0	0	0	1	1	0	0	51	17	33
Midwives (BSc)	401	110	666	290	915	534	258	192	1	1	2	2	4	4	Ö	Ö	2,247	1.133	50
Midwives (Diploma)	53	12	296	137	646	337	378	299	5	5	3	3	11	11	2	2	1,394	806	58
Specialised nurse including																	.,		
neonatology, etc.	53	5	87	15	153	49	7	2	0	0	0	0	2	2	0	0	302	73	24
Integrated Emergency Surgical																			
Officer (IESO)	6	1	55	6	186	37	3	2	0	0	0	0	2	2	1	1	253	49	19
MSC in medical laboratory	6	2	9	2	14	5	Ō	0	Ö	Ö	Ö	Ö	0	0	Ö	0	29	9	31
Laboratory technologist	162	19	450	95	414	118	117	52	0	0	9	7	37	28	5	5	1.194	324	27
Laboratory technician	88	9	292	34	571	141	335	209	Ö	Ö	20	16	132	103	12	12	1,450	524	36
Microbiologist	21	6	9	5	12	1	1	0	0	0	0	0	0	0	0	0	43	12	28
Bio-medical engineer	1	Ö	3	Ō	5	0	0	0	Ö	Ö	Ö	Ö	1	1	Ö	Ö	10	1	10
Health extension worker level 3	0	0	2	0	1	0	10	5	144	142	0	0	1	1	0	0	158	148	94
Health extension worker level 4	Ö	Ö	0	Ō	5	Ö	55	12	181	180	Ö	Ö	1	1	Ö	Ö	242	193	80
Other clinical staff not listed above	81	8	270	15	261	31	131	11	2	2	13	1	21	2	5	2	784	72	9
No technical qualification/non-		-							_	_		•		_	-	_			-
clinical staff	0	0	14	2	14	0	2	0	1	0	0	0	5	0	0	0	36	2	6
National	2,409	446	5,969	1,614	7,826	2,973	3,732	2,309	404	400	124	93	645	546	189	183	21,298	8,564	40

Table 2.5 Distribution of interviewed providers by background characteristics and by the provider qualification

Percent distribution and number of interviewed providers by background characteristics and provider qualification, Ethiopia SPA 2021–22 $\,$

	Weighted percent distribution of	Number of interviewed providers				
Background characteristic	interviewed providers	Weighted	Unweighted			
Facility type						
Referral hospital	2	186	439			
General hospital	6	545	1,586			
Primary hospital Health centre	12 44	1,050	2,925 2,294			
Health post	22	3,704 1,847	399			
Specialty/higher clinic	1	52	81			
Medium clinic	9	722	518			
Lower clinic	4	319	182			
National	100	8,424	8,424			
Managing authority Public	84	7.062	C 01E			
Private	16	7,062 1,362	6,815 1,609			
National	100	8,424	8,424			
Region		5,	3,			
Afar	1	119	252			
Amhara	22	1,814	1,568			
Oromia	32	2,693	2,094			
Somali Benishangul Gumuz	4 2	363 175	463 274			
SNNP	21	1,795	1,423			
Sidama	5	400	689			
Gambela	1	109	328			
Harari	1	42	246			
Addis Ababa Dire Dawa	10 1	842 72	773 314			
National	100	8,424	8,424			
Urban/rural						
Urban	47	3,959	5,451			
Rural	53	4,465	2,973			
National	100	8,424	8,424			
Provider type	4	007	4.004			
General practitioner	4 0	337 6	1,004 12			
MD specialist: general surgeon MD specialist: obstetrician and	U	Ö	12			
gynaecologist	1	47	94			
MD specialist: internist	0	19	49			
MD specialist: paediatrician	0	34	70			
Other MD specialist, including service specialist	0	2	7			
Health officer	12	1,024	736			
Nurse (Diploma)	21	1,794	1,616			
Nurse (BSc)	13	1,069	1,505			
Public health nurse	0	22	16			
Midwives (BSc) Midwives (Diploma)	7 8	628 638	1,131 804			
Specialised nurse including	O	030	004			
neonatology, etc.	0	28	71			
Integrated Emergency Surgical Officer	0	07	40			
(IESO) MSC in medical laboratory	0 0	27 5	49 9			
Laboratory technologist	3	263	313			
Laboratory technician	8	659	513			
Microbiologist	0	8	12			
Bio-medical engineer	0	2	1			
Health extension worker level 3 Health extension worker level 4	8 12	703 1,044	148 193			
Other clinical staff not listed above	12	63	70			
No technical qualification/non-clinical						
staff	0	0	1			
National	100	8,424	8,424			

Table 2.6 Distribution of observed and interviewed clients (unweighted)

Number of clients attending facility on the day of the survey eligible for observation, number whose consultations were observed and who were interviewed and the percentages of eligible clients who were observed and interviewed, by type of service, type of facility and urban/rural, Ethiopia SPA 2021–22

	Total number of		Percentage of
	clients present on the day of the	Actual number of clients observed	clients who were observed and
Facility type	survey	and interviewed	interviewed
OUTPATIEN	IT CURATIVE CARE F	OR SICK CHILDREN	ı
Facility type			
Referral hospital	394	261	66
General hospital	814	659	81
Primary hospital Health centre	1,346 1,244	1,191 1,077	88 87
Health post	1,244	1,077	95
Specialty/higher clinic	24	24	100
Medium clinic	258	256	99
Lower clinic	163	160	98
National	4,363	3,742	86
Urban/rural			
Urban	2,907	2,424	83
Rural	1,456	1,318	91
National	4,363	3,742	86
	FAMILY PLANNI	NG	
Facility type			
Referral hospital	219	145	66
General hospital Primary hospital	443 899	410 818	93 91
Health centre	963	833	87
Health post	117	116	99
Specialty/higher clinic	13	13	100
Medium clinic	152	148	97
Lower clinic	125	89	71
National	2,931	2,572	88
Urban/rural			
Urban	1,908	1,601	84
Rural	1,023	971	95
National	2,931	2,572	88
	ANTENATAL CA	RE	
Facility type	5.47	050	0.4
Referral hospital General hospital	547 1,279	350 1,004	64 78
Primary hospital	1,279	1,004	78 86
Health centre	1,273	1,097	86
Health post	74	74	100
Specialty/higher clinic	11	11	100
Medium clinic	91	80	88
Lower clinic	24	24	100
National	5,280	4,335	82
Urban/rural	2.722	2.025	70
Urban Rural	3,722 1,558	2,925 1,410	79 91
National	5,280	4,335	82
	0,200	.,000	<u></u>

Table 2.7 Distribution of observed consultations

Percent distribution and number of observed consultations for outpatient curative care for sick children, family planning and antenatal care, by type of facility and urban/rural, Ethiopia SPA 2021–22

	Percent distribution of	Number of observ	ved consultations
Facility type	observed consultations	Weighted	Unweighted
OUTPATIEN	IT CURATIVE CARE FOR	R SICK CHILDREN	
Facility type			
Referral hospital	2	59	261
General hospital	3	112	659
Primary hospital	6	208	1,191
Health centre	56	2,100	1,077
Health post	10	385	114
Specialty/higher clinic	1	49	24
Medium clinic	12	447	256
Lower clinic	10	382	160
National	100	3,742	3,742
Urban/rural			
Urban	47	1,771	2,424
Rural	53	1,971	1,318
National	100	3,742	3,742
	FAMILY PLANNING	3	
Facility type			
Referral hospital	1	22	145
General hospital	2	46	410
Primary hospital	4	92	818
Health centre	45	1,160	833
Health post	31	808	116
Specialty/higher clinic	0	2	13
Medium clinic	10	249	148
Lower clinic	7	193	89
National	100	2,572	2,572
Urban/rural			
Urban	40	1,033	1,601
Rural	60	1,539	971
National	100	2,572	2,572
	ANTENATAL CARE		
Facility type			
Referral hospital	2	98	350
General hospital	_ 5	220	1,004
Primary hospital	11	489	1,695
Health centre	63	2,735	1,097
Health post	14	591	74
Specialty/higher clinic	0	4	11
Medium clinic	3	142	80
Lower clinic	1	57	24
National	100	4,335	4,335
Urban/rural			
Urban	43	1,880	2,925
Rural	57	2,455	1,410
National	100	4,335	4,335

Key Findings

- One-fifth of health facilities in Ethiopia offer all of the basic client services. In general, six of ten hospitals and nine of ten health centres offer all basic services.
- About half of the facilities have regular, uninterrupted electricity (i.e., the facility is connected to a central power grid, has solar power, or both, and power is routinely available during regular service hours) or have a functioning generator with fuel.
- Half of all health facilities have an improved water source in the facility (i.e., water piped into the facility or onto the facility grounds or else water from a public tap or standpipe, a tube well or borehole, a protected dug well, a protected spring, rainwater, or bottled water), and the outlet for this source is within 500 metres of the facility.
- Nationally, almost three of four facilities (73%) have a functioning client latrine, although only two-thirds of health posts have a functioning client latrine (65%).
- Transport for emergencies is available in about two-thirds of health facilities (i.e., the facility has a functioning ambulance or other vehicle for emergency transport that is stationed at the facility and had fuel available on the day of the survey), or else the facility has access to an ambulance or other vehicle stationed at, or operating from, another facility.
- Among all facilities, the average travel time from the health facility to the ambulance station is 47 minutes.
- Regarding the 14 essential medicines, medroxyprogesterone (Depo Provera) injections (68%), mebendazole tablets (43%), and artemether lumephrantrine (42%) are the medicines most likely to be available in facilities, excluding health posts.
- Only two of five (41%) health facilities, excluding health posts, report using e-HMIS.
- Overall, only 1% of health facilities charge for vaccinations; however, 4% of general hospitals and 3% of referral hospitals have user fees for vaccination services.
- Only 23% of facilities had an incinerator and placenta pit.

3.1 BACKGROUND

his chapter reports on facility level infrastructure, resources, service availability, quality assurance, the health information system, and management at the facility level. Although health care services can be offered under a variety of conditions, some common elements of the health system ensure their quality, acceptability, and effective utilisation. The first part of this chapter looks at the extent to which health care facilities in Ethiopia have the following resources:

- A basic package of services and staff qualified to deliver them
- Facility infrastructure to support service delivery and utilisation
- Basic equipment availability
- Standard infection prevention supplies
- Essential medicines
- Laboratory service capacity

The second part of the chapter considers whether the facilities have management systems in place to:

- Address management issues
- Implement a quality assurance system
- Maintain staffing
- Encourage community participation and mechanisms to decrease financial barriers to care.

Finally, the chapter considers whether Ethiopian health care facilities provide the basic support systems that are critical to the provision of quality services, including:

- Logistics systems to support the ongoing maintenance of equipment and infrastructure
- Medication delivery systems to ensure medicines, vaccines, and contraceptives are available when needed
- Infection prevention systems to ensure safe practices in the prevention of infection and illness
- Patient safety

3.2 AVAILABILITY OF SERVICES AND RESOURCES

Availability of All Services

The Ethiopian health care service delivery system comprises a network of facilities that provide both preventive and curative health services. Most hospitals and health centres are expected to offer a full range of basic services, including outpatient services for all age groups; maternal and child health care services (antenatal, delivery and postnatal care); family planning; treatment of sexually transmitted infections (STIs); immunisation; and child growth monitoring. However, some specialised facilities may not offer all services and they are excluded from this study. If a facility does not offer all services, it should not be assumed that the facility is substandard, but clients may have to visit more than one facility to meet all their family's basic health care needs.

Tables 3.1a and **3.1b** show the percentage of facilities that offer specific health services, and the weighted and unweighted numbers of facilities offering the services. The comprehensive inventory of the available individual services contributes to use the service. As depicted in **Table 3.1a**, among all health facilities, excluding health posts, emergency services (93%) is the most available service, followed by curative care services for sick children under age 5 (92%), diagnosis or treatment of STIs, excluding HIV (91%), and diagnosis or management of non-communicable diseases (84%). Neonatology and Intensive Care Unit (ICU) services are available in only 6% and 2% of health facilities, respectively.

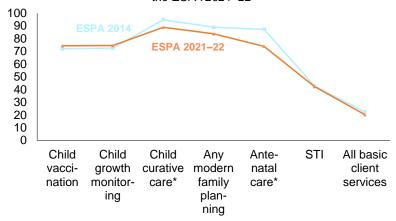
The majority of the health posts offered family planning services, including modern fertility awareness and vasectomy and tubal ligation methods (94%); facility-level child vaccination services (90%); and facility or outreach child curative services (88%). However, only about one-quarter (27%) of health posts were offering diagnosis, treatment, or follow-up for TB (**Table 3.1b**).

3.3 AVAILABILITY OF BASIC CLIENT SERVICES

This section assesses the availability of basic maternal, child health, family planning, and sexually transmitted diseases screening services, both individually and as a package. **Table 3.2** shows the availability of these basic services, by background characteristics.

Figure 3.1 Trends in availability of basic client services

Among all facilities, percent offering indicated basic client services at health facilities in Ethiopia, ESPA 2014 and the ESPA 2021–22



Note: An asterisk indicates a significant change between the two surveys.

Table 3.2 and **Figure 3.1** present information on the availability of basic client services, both individually and as a package.

Overall, only one-fifth (20%) of facilities were found providing all basic health services. Most of the facilities offered curative child health (89%), modern family planning (84%), antenatal care (75%) and child vaccination (75%) services. Less than half (42%) of facilities provided STI services.

Less than two-thirds of referral hospitals offered all basic client services. Availability of components of basic client services ranged from 63% for all basic client services, to 69% for child vaccination services, and to 100% for STI services (see **Table 3.2**).

The 2021–22 ESPA survey showed that only 61% of general hospitals provide all basic client services. Offering basic client services at general hospital ranges from 67% for child vaccination services to 99% for STI services (see **Table 3.2**).

The 2021–22 EPSA survey results have shown that 58% of primary hospitals provide all basic client services. Offering basic client services at the primary hospital level ranges from 67% for child vaccination services to 100% for STI services (see **Table 3.2**).

The study showed that 86% of health centres provide all basic client services. Offering basic client services at the health centres ranges from 92% for child growth monitoring services to 100% for Antenatal Care (ANC) services (see **Table 3.2**).

Overall, 8% of health posts offer all basic client services. Basic client's services at the health post level ranges from 15% for Sexually Transmitted Infections (STI) services to 90% for child vaccination services.

The availability of basic client services by region is presented in **Table 3.2**. The results show that the availability of child vaccination services ranges from 20% in Addis Ababa to 90% in Sidama region. Similarly, ANC service availability ranges from 45% in Benshagul region to 94% in Sidama region.

3.4 AVAILABILITY OF BASIC AMENITIES FOR CLIENT SERVICES

Although good services can be provided in minimal service delivery settings, both clients and providers are more likely to be satisfied with a facility that has basic amenities and infrastructure such as a regular

source of electricity, a supply of improved water and basic sanitation. **Table 3.3** presents information on the availability of basic amenities for client services.

In general, about half of all facilities have regular, uninterrupted electricity (that is, the facility is connected to a central power grid and/or has solar power, and the power is routinely available during regular service hours) or a functioning generator with fuel. Specialty/higher clinics (100%) and general hospitals (98%) are most likely to have regular, uninterrupted electricity. Lower clinics are least likely to have regular, uninterrupted electricity (41%). About half (46%) of health posts have regular, uninterrupted electricity.

Approximately half of all facilities have an improved water source in the facility (water is piped into the facility or onto facility grounds, or else the facility uses water from a public tap or standpipe, a tube well or borehole, a protected dug well, or a protected spring, rainwater or bottled water), and the outlet from this source is within 500 meters of the facility. Health posts are less likely than other types of facilities to have an improved water source (37%).

On average, less than three of four facilities (73%) have a functioning client latrine. Health posts (65%) are least likely to have a functioning latrine.

Only three in ten facilities have communication equipment, and only one in ten have a computer with internet access. Private facilities are more likely to have communication equipment and a computer with internet access than public facilities.

Overall, transport for emergencies is available for less than two-thirds of facilities (that is, the facility has a functioning ambulance or other vehicle for emergency transport that is stationed at the facility and had fuel available on the day of the survey, or the facility has access to an ambulance or other vehicle stationed at or operating from another facility). Medium clinics, specialty/higher clinics and lower clinics are least likely to have emergency transport (42%, 33% and 32%, respectively). Over 6 of 10 health posts have emergency transport.

Figure 3.2 Trends in the availability of basic amenities at health facilities in Ethiopia, ESPA 2014 and ESPA 2021–22

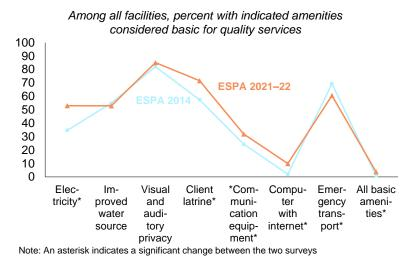


Figure 3.2 shows that there were improvements between 2014 and 2021–22 in the availability of basic amenities. The improvements were especially marked in the regarding the availability of a computer with internet access, regular electricity, communication equipment, and a client latrine. Improvement was least evident for improved water source.

3.5 AVAILABILITIES OF BASIC EQUIPMENT

Quality services can be provided with the support of basic medical equipment such as adult, child and infant scales, thermometers, and stethoscopes. The 2021–22 ESPA assessed the availability of various types of equipment necessary for evaluating the status of the general outpatient service area, for the purpose of providing preventive interventions. **Table 3.4** shows the availability of basic equipment at various types of health facilities in Ethiopia.

Nationally, 59% and 40% of health facilities have child and infant scales available in the general outpatient service area. Facilities managed by the government are more likely to have child and infant scales (64% and 44%) than private facilities (35% and 23%). Nationally, 86% and 73% of facilities have a thermometer and stethoscope available in the general outpatient service area, while almost all private facilities have this equipment (98% and 100%).

Over half (57%) of the health facilities have blood pressure apparatus available in the outpatient service area. Private health facilities are more likely to have blood pressure apparatus (100%) than public health facilities (48%).

Figure 3.3 shows that there were improvements between 2014 and 2021–22 in the availability of basic equipment at health facilities. The improvements were especially marked regarding the availability of a thermometer, measuring tape, stadiometer, infant scale, and child scale. Improvements were least evident with respect to the availability of a stethoscope, light source, and adult scale.

Among all facilities, percent with indicated equipment considered basic for quality services 100 90 80 70 60 ESPA 2021-22 50 40 30 20 10 0 Adult Child Infant Stadi-Measu- Thermo- Stetho-Blood All basic Light presequipscale scale* scale ometer ring meter* scope source tape' sure ment* apparatus*

Figure 3.3 Trends in the availability of basic equipment at health facilities in Ethiopia, ESPA 2014 and ESPA 2021–22

Note: An asterisk indicates a significant change between the two surveys.

3.6 STANDARD PRECAUTIONS FOR INFECTION CONTROL

Infection control in health facilities is critical for the prevention of nosocomial infections that complicate delivery of health care services in Ethiopia. Strict adherence to infection control guidelines and constant caution are necessary to prevent such infections, particularly in the current context of COVID-19.

Tables 3.5.1 and **3.5.2** show the percentage of health facilities that had 18 items considered basic for infection control, by background characteristics. There was considerable variability in the availability of the items, but facilities were most likely to have either soap and running water or alcohol-based hand disinfectant (84%), and least likely to have eye protection (9%) and guidelines for standard precautions (22%). In general, the tables show that hospitals and private specialty clinics are more likely than other health facilities to have basic items for infection control. Health facilities in rural areas are less likely to have basic infection control items than those in urban areas, for all items. **Tables 3.5.1** and **3.5.2** also show

the availability of materials for infection prevention. Soap and running water, gowns, and the guidelines for standard precautions are available in 31%, 66%, and 22% of health facilities, respectively.

3.7 CAPACITY FOR PROCESSING OF EQUIPMENT FOR REUSE

For most equipment used for client examinations, either sterilisation or high-level disinfection (HLD) procedures are sufficient to prevent the spread of infection. However, to effectively kill the spores that cause illnesses such as tetanus, either dry-heat sterilisation or an autoclave system (or the less frequently used chemical sterilisation) is required. This type of system is necessary for processing surgical equipment that will be reused, such as blade handles and scissors used to cut the umbilical cord. Depending on the size of the facility, different types of equipment may be processed using different methods or may be processed at more than one location in the facility. **Table 3.6** shows the capacity of health facilities for processing equipment for reuse.

Nationally, 45% of health facilities have reusable equipment, 29% have equipment and knowledge of processing time, and 10% have written guidelines for sterilisation. Among all health facilities, Referral Hospitals are most likely to have reusable equipment (100%) and written guidelines for sterilisation (63%), while health posts are least likely to have reusable equipment (20%) and written guidelines for sterilisation (1%). Across regions, Addis Ababa has the highest availability of reusable equipment (100%), and Afar has the lowest (29%). Afar and Gambela are least likely to have written guidelines for sterilisation (4% each).

3.8 LABORATORY DIAGNOSTIC CAPACITY

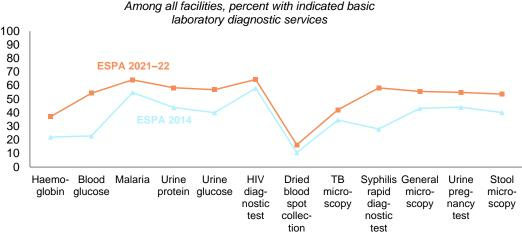
The quality of services offered by a health facility is greatly improved by their capacity to conduct laboratory diagnostic tests. Health facilities do not require a designated laboratory building, but the presence of diagnostic tests in the facility, (including the availability of reagents and the equipment needed for each test), depends on the facility type. **Tables 3.7.1** and **3.7.2** present information on the availability of basic and advanced diagnostic testing capacity, by type of facility and background characteristics. Among all facilities, excluding health posts, the capacity to conduct basic diagnostic tests is higher than the capacity to conduct advanced diagnostic tests.

Overall, about two-thirds of health facilities, excluding health posts, provide basic diagnostic services. About 65% of facilities, excluding health posts, have the capacity to diagnose malaria and HIV, and 43% conduct TB microscopic investigation. Only 37% of the facilities offer haemoglobin tests, and less than one-fifth are able to provide DBS collection and ALT/creatinine tests (16% each). Less than one-fifth of health facilities, excluding health posts, have the capacity to provide advanced diagnostic tests and CSF/body fluid counts (63%). Very few facilities (2%), are able to offer CD4 count, TB rapid diagnostic tests (5%), and syphilis serology (7%).

The availability of equipment for diagnostic imaging at health facilities, excluding health posts, was also assessed. About one-tenth (14%) of facilities have ultra sonogram capacity, while only 5% and 1% have x-ray and CT scan machines, respectively. (**Table 3.7.1**).

Figure 3.4 shows that there were improvements between 2014 and 2021–22 in the availability of all laboratory diagnostic services.

Figure 3.4 Trends in the availability of laboratory diagnostic services at health facilities Ethiopia (excluding health posts), ESPA 2014 and ESPA 2021–22



Note: An asterisk indicates a significant change between the two surveys.

3.9 AVAILABILITY OF ESSENTIAL MEDICINE

Essential medicines are those that satisfy the priority health care needs of the population. High-quality healthcare services depend on the regular supply of essential medicines. The medicines are selected based on disease prevalence and relevance for public health, evidence of clinical efficacy and safety, and comparative costs and cost-effectiveness. In a functioning health system, essential medicines are intended to be available at all times, in adequate amounts, in appropriate dosage forms, and with assured quality, at a price that the community can afford.

Tables 3.8.1 and **3.8.2** show the availability of essential medicines by background characteristics. Facilities are likely to have medroxyprogesterone injection (DMPA), (68%) mainly at referral hospitals (94%) and primary hospitals (91%). The least available essential medicine is captopril tablet/capsule (2%). Facilities in the Afar region are more likely to have medroxyprogesterone injection (DMPA) (78%) than those in other regions.

3.10 Management Systems to Support and Maintain Quality Services

Basic management and support systems are required to ensure that health services can consistently provide an acceptable level of quality.

3.10.1 Management Meetings and Quality Assurance

Information on the availability of functioning systems for each of the assessed components is shown in **Table 3.9a**.

Management Meetings

A health facility must have an established system for identifying and addressing management and administrative issues to function well. This system may involve meetings to discuss scheduling and day-to-day issues or meetings to discuss broader management issues, such as financing, utilisation, or plans for health-related campaigns. The meetings should be regularly scheduled, and specific staff should have defined areas of responsibility. The 2021–22 ESPA looked for evidence of functioning management committee meetings held monthly or more often and asked for official documentation of proceedings. The system is considered to be functioning if there is a record of committee meetings, with documented decisions and follow-up on issues discussed.

Overall, 67% of health facilities, excluding health posts, reported having routine management committee meetings monthly or more often; however, only 51% of facilities, excluding health posts, had actual documentation of a recent meeting. Ten percent of facilities, excluding health posts, reported having a board meeting monthly or more often. (**Tables 3.9a**).

Facilities in Addis Ababa (88%) and Sidama (91%) regions are more likely than facilities in other regions to have routine management committee meetings, and 69% of facilities in Sidama have documentation of recent meetings.

Quality Assurance

Quality assurance (QA), an important component of service delivery, refers to a system for monitoring the quality of care, identifying problems, and instituting changes to resolve those problems. Quality assurance systems require an established standard against which quality is measured; there must also be systematic methods to assess results and develop interventions. The following are examples of QA activities and approaches:

Table 3.9a provides information on health facilities in Ethiopia reporting QA activities.

Overall, 30% of health facilities report regular QA activities with observed documentation of QA activities. Referral hospitals (94%), and general hospitals (72%) are most likely to report regular QA activities with observed documentation. Health facilities in Addis Ababa and Amhara regions are more likely (41%) to conduct regular QA activities than those in other regions. More than half (51%) of public facilities reported conducting regular QA activities, compared with just 9% of private facilities.

Among all health facilities, excluding health posts, 44% have established QA structures. Almost all referral hospitals (97%), and 81% of general hospitals have instituted QA activities. Three-fourths of health facilities, excluding health posts, in Sidama region have established QA structures.

3.10.2 Health Management Information System (HMIS)

A health management information system (HMIS) is the routine collection, aggregation, analysis, presentation, and utilisation of health and health-related data for evidence-based decisions by health workers, managers, policymakers, and others. HMIS uses tools like registers, tally sheets, and reporting formats at the facility level and family folders and forms at the health post level, to regularly collect health services data. These two systems (paper based and electronic) are used to collect, compile, analyse, and send reports to higher levels. If the HMIS system has a computer with DHIS2 software installed and in use, it is considered an electronic system. At the health post level, if eCHIS software is installed and in use, the system is considered an electronic system.

Table 3.9b provides information on HMIS systems in Ethiopia and related activities.

Among all health facilities, excluding health posts, 74% reported having a health management information system (HMIS) in place, with 41% having an electronic HMIS (e-HMIS/DHIS2). Overall, nearly one in three health facilities (33%) report having a functional DHIS2. Government managed facilities (58%) are most likely to have DHIS2, compared with private facilities (7%). Health facilities in the Dire Dawa region are most likely to report having a functional DHIS2S (74%), whereas Afar and Gambela are least likely (15% each).

Data Quality and Information Use

The objective of data quality assessment in the HMIS is to improve the quality of the data obtained during data collection, aggregation, and transmission of priority indicator/data. Knowing about data quality problems allows health professionals and managers to develop plans to solve the problems. Ethiopia uses different techniques at the facility and administrative levels to assess data quality and to take corrective

measures. One of these is Lot Quality Assurance Sampling (LQAS). LQAS is a technique useful for assessing whether the desired level of reporting accuracy has been achieved. Here it is done by comparing data in relevant record forms (i.e., registers or tallies) with the HMIS reports.

As part of information use platforms, it is obliged to establish and conduct Performance Monitoring Team (PMT) throughout the health system. Performance Monitoring Team (PMT) is a team of multidisciplinary health workforce with primarily responsibility to improve data quality and to use information to monitor progress and improve performance at all levels.

Table 3.9b shows that among all health facilities, except health posts, 43% have implemented data quality assurance systems. Additionally, 36% conducted LQAS for the most recent month's report. Government managed health facilities are more likely to have data quality assurance systems (77%) than private facilities (8%). By region, health facilities in Sidama are more likely to report having data quality assurance systems (63%) and conduct LQAS (52%) in recent months, compared with Somali and Gambela regions, which are least likely to have data quality assurance systems (12% and 20%, respectively).

With respect to performance monitoring teams (PMT), 43% of all health facilities, except health posts, have performance monitoring teams. Nine of ten referral hospitals and eight of ten general hospitals have PMT. By region, three-fourths of health facilities, excluding health posts, in Sidama have established PMT, while only two of ten health facilities in Gambela have PMT.

Management Practices Supporting Community Involvement

Encouraging community input as part of a facility's functions, makes the facility more accountable to the community it serves, and helps the facility to better understand the community's needs. Supporting community involvement increases the probability of better health-seeking behaviour, which in turn may improve the health of the population. Government policy recommends that facilities maintain an interface with the community.

Community Representation

Overall, one in four facilities (26%) report having a routine management meeting with community participation at least once every six months, with documentation of a recent meeting (**Tables 3.9a** and **3.9b**). Community participation in management meetings is most likely to take place in referral hospitals (50%), health centres (48%), and primary hospitals (41%). By region, health facilities in Sidama (42%) and Hareri (37%) are most likely to have routine community participation in management meetings.

Client Feedback

Client feedback is important to health facilities for planning purposes and program evaluation. The 2021–22 ESPA assessed whether health facilities have a system to elicit and review client opinion. Among all health facilities, excluding health posts, only 34% reported having a system for determining client opinion, a procedure for reviewing client opinion, and a report of a recent review of client opinion. Referral hospitals (84%) and general hospitals (71%) are more likely than other types of health facilities to have systems to elicit client feedback. By region, facilities in Addis Ababa are most likely (52%) to have a system for obtaining client opinions (**Table 3.9a**).

3.11 SUPPORTIVE MANAGEMENT PRACTICES AT FACILITY LEVEL

The 2021–22 ESPA collected information on facility availability of supervisory and staff development activities, which are important for supporting quality health care. **Table 3.10** provides summary information on supportive management practices at the facility level.

3.11.1 External Supervision

Supervision by external bodies has many benefits. It helps ensure that system-wide standards and protocols are followed at the facility level and promotes an organisational culture that expects them to be implemented. It provides an opportunity to expose staff to a wider scope of ideas and relevant experiences, including on-the-job training for some providers. It can also motivate service providers, especially if the supervisor is supportive. In the 2021–22 ESPA, a facility reporting at least one supervisory visit by external supervisors during the six months preceding the survey is defined as having routine external supervision.

Overall, only 6% of health facilities reported having routine external supervision (**Table 3.10**). Referral hospitals (88%) are more likely than other types of facilities to have routine external supervision. Facilities in Addis Ababa and Harari regions (37% and 49%, respectively) are more likely to have routine external supervision than the larger regions such as Oromia (1%) and Amhara (2%).

3.11.2 Training

Health service providers must continually be exposed to new information to maintain current knowledge and technical competence. The 2021–22 ESPA assessed whether, during the 24 months preceding the survey, providers had received any formal or structured in-service training related to the services they offer. Although it is recognised that providers may receive new information and individual instruction related to their work during routine supervisory visits, the 2021–22 ESPA assessed only structured, "classroom-type" training. If at least half of the health service providers interviewed at a facility reported receiving in-service training relevant to their jobs during the 24 months preceding the survey, that facility is defined as having routine staff development activities.

Overall, 74% of facilities satisfy these criteria for routine staff training (**Table 3.10**). Health posts (88%) and health centres (78%) are more likely to have routine staff training than other types of facilities. Private facilities are less likely to meet the criteria for routine staff training (49%), compared with public/government facilities (82%).

3.11.3 Supervision of Health Service Providers

In addition to general facility-level supervision, the work of individual staff must be assessed so that each person's strengths and weaknesses can be identified, and appropriate support provided through facility-level infrastructure, resources, and systems. If at least half of the interviewed health service providers in a facility reported being personally supervised at least once during the six months preceding the survey, the ESPA defines the facility as providing routine staff supervision.

About eight of ten health facilities meet the criteria for routine staff supervision (**Table 3.10**). Health posts (92%), health centres (68%), and lower clinics (89%) are most likely to have routine staff supervision. By region, the lowest levels of personal supervision are reported for facilities in Afar (61%) and Somali (69%).

3.12 STAFFING PATTERN IN SURVEYED FACILITIES

The staffing patterns of health facilities in Ethiopia are monitored by the Ethiopian Standards Agency (ESA). Specialised hospitals in Ethiopia should have at least four sub-specialists, 26 MD specialists, 26 general practitioners, 81 BSc nurses, 89 diploma nurses, 24 midwives, 11 laboratory technologists, 10 laboratory technicians, and 4 biomedical engineers.

Referral hospitals meet the 2021 staffing requirements of the ESA for general practitioners, MD specialists, degree nurses and diploma nurses, midwives, laboratory technologists, and biomedical engineers.

General hospitals meet the ESA standards, except for nurse/midwives. These facilities had had 47 degree nurses and 28 non-degree nurses, when the ESA standards require 48 degree nurses, 49 diploma nurses, and 13 midwives.

The 2021–22 ESPA found that primary hospitals and health centres in Ethiopia fulfil the ESA staffing requirements. The detailed staffing pattern of health facilities in Ethiopia is shown in **Table 3.11**.

3.13 WASTE MANAGEMENT

Hazardous waste includes infectious waste (such as bandages and cotton balls that may be contaminated by blood or other bodily fluids) and sharps waste (such as needles and syringes, blades and ampoules). Appropriate final disposal of hazardous waste is an important aspect of infection control. The most effective means for hazardous waste disposal is incineration and subsequent burial of the residue. Burying items in deep pits is also an effective means of disposal.

When assessing whether facilities have adequate waste disposal systems, the most important issue is verifying that there is a disposal process that eliminates the possibility of contamination through contact. If the waste is visible and not protected from animals or people, either before or after being removed, burned, or buried, there is an increased chance that people might inadvertently come in contact with it, risking infection. Detail on waste management is provided in **Table 3.12**.

Overall, the 2021–22 ESPA indicated that waste management at Ethiopian health facilities is poor. Only 23% of facilities have an incinerator, 15% have written guidelines for health care waste management, 23% have a placenta pit, and 15% have a septic tank. Just 7% of health facilities have staff trained on waste management.

3.14 USER FEES THAT DECREASE FINANCIAL BARRIERS TO UTILISATION OF HEALTH SERVICES

User fees can have a positive effect on the utilisation of health facilities by increasing the funds available for provision of health services. They may also have a negative effect by deterring poor clients from using services.

User fees with exemption schemes for vulnerable people often help to augment inadequate facility budgets. However, providing exemptions or discounts for poor clients can result in budget shortages if there is no system for reimbursing the facility for the exempted or discounted costs. Some other approaches encourage appropriate use by poor clients and reimburse facilities for client services. These include insurance plans, credit plans (delayed payment for services received) and charity or equity funds that reimburse the costs of certain clients, thus increasing access to care by reducing out-of-pocket payments at the time-of-service utilisation.

Health facilities should display their fees if they charge for any services. This action improves accountability, reduces the likelihood of corruption, and helps clients calculate the costs they will incur in seeking services.

Table 3.13 summarises information on health facilities that charge user fees for client services. Among all facilities, 96% routinely charge some form of user fee for client services, including 95% of private facilities.

Overall, only 1% of the health facilities charge for vaccination, ARV for treatment, and ARV for PMTCT. However, 4% of general hospitals and 3% of referral hospitals have user fees for vaccination services. By region, facilities in Afar (3%), Addis Ababa (2%), Sidama (3%), and Oromia (1%) charge users for vaccination. Both regional health centres and government health centres (1% each) have user fees for ARV treatment.

Two percent of health facilities have user fees for anti-tuberculosis medicines, except referral hospitals which exclude charges for anti-tuberculosis medicines. Twelve percent of facilities charge for HIV diagnostic tests, 27% charge for malaria rapid diagnostic tests, and 22% and 5%, respectively, charge for family planning services and normal delivery.

3.15 PATIENT SAFETY

Patient safety is a health care issue that emerged with the evolving complexity of health care systems and increasing instances of patient harm in health care facilities. It aims to prevent and reduce risks, errors, and harm that occurs to patients during provision of health care. A cornerstone of the discipline is continuous improvement, based on learning from errors and adverse events. Patient safety is fundamental to delivering quality health services. There is clear consensus that health services should be effective, safe, and people centred. In addition, to realise the benefits of quality health care, health services must be timely, equitable, integrated and efficient (WHO 2019b)

Ethiopia has developed a national strategy for health care quality and safety (MoH 2021b). The goals are to continually improve health outcomes and confidence in the system through improved evidence-based essential health care provision; to improve people-centred care; to reduce harm arising from the care delivery; to improve efficiency in the health care delivery; and to create a quality culture through continuous learning and improvement.

The 2021–22 ESPA assessed the availability of patient safety in the Ethiopia health care systems. **Table 3.14** shows the availability of various patient safety factors, such as risk assessment, having an incident officer, and on having a patient right statement.

Among all health facilities, excluding health posts, 58% include availability of communication channels for urgent critical results, and 42% have informed signed consent by the patient available. Only 15% of facilities reported offering risk assessment of inpatient/outpatients, emergency room cases, and observed records from other departments within the last year. Incident officers were available at 11% of facilities. By region, health facilities offering risk assessments were highest in Sidama (31%) and Addis Ababa (22%) and lowest in Afar (4%).

LIST OF TABLES

	Table 3.1a	Availability of all services
ŧ.	Table 3.1b	Availability of all services at health posts
	Table 3.2	Availability of basic client services
ŧ.	Table 3.3	Availability of basic amenities for client services
ŧ.	Table 3.4	Availability of basic equipment
ŧ.	Table 3.5.1	Standard precautions for infection control
•	Table 3.5.2	Standard precautions for infection control
ŧ.	Table 3.6	Capacity for processing of equipment for reuse
•	Table 3.7.1	Laboratory diagnostic capacity and equipment for diagnostic imaging
•	Table 3.7.2	Laboratory diagnostic capacity and equipment for diagnostic imaging
•	Table 3.8.1	Availability of essential medicines
•	Table 3.8.2	Availability of essential medicines
•	Table 3.9a	Management, quality assurance and quality standards
	Table 3.9b	Health management information systems (HMIS)
•	Table 3.10	Supportive management practices at the facility level
	Table 3.11	Staffing pattern in surveyed facilities
•	Table 3.12	Waste management
•	Table 3.13	User fee or charge for different services
•	Table 3.14	Patient safety

Table 3.1a Availability of all services

Among all facilities (excluding health posts), the percentages and numbers that offer specific services, Ethiopia SPA 2021–22

	Percentage of facilities		cilities offering
Service provided	offering service (weighted)	Weighted	Unweighted
Child vaccination services (EPI) at the facility ¹	47	187	528
Growth monitoring services at the facility ²	51	206	568
Curative care services for children under age 5 at the facility	92	369	837
Family planning services, including modern, fertility awareness, sterilisation methods ³	83	336	772
Antenatal care services	65	261	704
Service for the prevention of mother-to-child transmission of HIV (PMTCT) ⁴	52	209	623
Normal delivery ⁵	54	216	645
Diagnosis or treatment of malaria ⁶	84	340	843
Diagnosis or treatment of STIs, excluding HIV ⁷	91	368	851
Diagnosis, treatment prescription or follow-up for TB ⁸	64	259	713
HIV testing and counselling (HTC) services ⁹	65	262	723
HIV/AIDS antiretroviral prescription or treatment follow-up services ¹⁰	18	74	398
HIV/AIDS care and support services ¹¹	24	96	430
Diagnosis or management of non-communicable diseases ¹²	84	338	805
Minor surgical services ¹³	63	252	686
Caesarean delivery (caesarean section) ¹⁴	6	23	341
Laboratory diagnostic services ¹⁵	73	295	787
Blood typing services	66	265	728
Blood transfusion services ¹⁶	6	23	334
Neglected tropical diseases	52	209	574
Paediatric inpatient services	50	203	494
Paediatric emergency services	15	60	398
Emergency services	93	373	856
Inpatient services ¹⁷	28	114	531
Intensive care unit (ICU) services	2	7	122
Surgical and orthopaedic care services	5	18	261
Neonatology services	6	23	291
Mental, neurological and substance use disorders services	22	88	392
Adolescent health services	28	114	250
Post abortion care services	43	173	560
Maternity waiting home services	27	109	217
National	-	403	901

- ¹ Child vaccination EPI defined to include routine provision of pentavalent (DPT+HepB+HiB), oral polio, measles vaccinations (MCV1 and MCV2); bacillus Calmette-Guérin (BCG); pneumococcal conjugate vaccine (PCV); rotavirus vaccine; and inactivated polio vaccine (IPV) vaccinations at the facility ² Child Growth Monitoring services: Growth monitoring is the regular monitoring of a "well" child, to see how s/he is developing. It usually involves measurement
- of a child's weight and height from birth through age 5 years. The rate of growth is checked against a chart to assure they were within an acceptable range. These services are usually offered from "well baby" clinics. We are interested if the facility offers these services in the facility.

 3 Facility provides, prescribes or counsels clients on any of the following: contraceptive pills (combined or progestin-only), Depo Provera injectable, implants,
- IUCDs, male condoms, female condoms, female sterilisation (tubal ligation), male sterilisation (vasectomy) or periodic abstinence method.
- Facility reports that it provides any of the following services for the prevention of mother-to-child transmission (PMTCT) of HIV: HIV testing and counselling for pregnant women or children born to HIV-positive women; provision of antiretroviral (ARV) prophylaxis to HIV-positive pregnant women or to newborns of HIV-positive women; provision of infant and young child feeding for PMTCT; provision of nutritional counselling for HIV-positive pregnant women and their infants; or provision of family planning counselling to HIV-positive pregnant women.

 Normal delivery refers to a birth that is vaginal, spontaneous in onset, low-risk at the start of labour and remaining so through labour and delivery. Delivery services are almost always with newborn care services, which refer to treatment received by a newborn child from the date of birth and for the first 4 weeks of
- ⁶ Facility reports that it offers malaria diagnosis and/or treatment services. Also, facilities offering curative care for sick children where providers of sick child services were found on the day of the survey to be making diagnosis of malaria or offering treatment for malaria were counted as offering malaria diagnosis and/or
- 7 These include any service to diagnose or treat sexually transmitted infections, excluding HIV infection.
 8 Facility reports that providers assigned to the facility diagnose TB, prescribe treatment for TB or provide TB treatment follow-up services for clients put on treatment elsewhere.
- ⁹ Facility reports that is has the capacity to conduct HIV testing in the facility, either by rapid diagnostic testing or ELISA, and an unexpired HIV rapid diagnostic test kit is available in the facility on the day of the survey or other test capability is available.

 10 Facility reports that providers in the facility prescribe antiretroviral (ARV) treatment and/or provide clinical follow-up for clients on ARV treatment. Outreach
- antiretroviral therapy (ART) facilities are included in this definition.

 11 Facility reports that providers in the facility prescribe or provide any of the following:

 Treatment for any opportunistic infections or for symptoms related to HIV/AIDS, including treatment for topical fungal infections;

- · Systematic intravenous treatment for specific fungal infections such as cryptococcal meningitis;
- Treatment for Kaposi's sarcoma;
- Palliative care, such as symptom or pain management, or nursing care for terminally ill or severely debilitated patients;
 Nutritional rehabilitation services, including client education, provision of nutritional or micronutrient supplementation;
- Fortified protein supplementation;
- Care for paediatric HIV/AIDS patients;
 Preventive treatment for TB, i.e., isoniazid with pyridoxine;
- Primary preventive treatment for opportunistic infections, such cotrimoxazole preventive treatment;
- General family planning counselling and/or services for HIV-positive clients;
- Condoms
- 12 Diagnosis and management of non-communicable diseases including diabetes, cardiovascular diseases and chronic respiratory conditions in adults
- ¹³ These are defined as any situation that requires suture, incision, excision, manipulation or procedures that can be performed in the general outpatient department OPD and not requiring the use of a surgical theatre. Examples include incision and drainage of an abscess, suturing of cuts, etc. Facility reports that it provides caesarean delivery services in facility.
- 15 These include the collection of specimens and diagnostic tests, including rapid diagnostic tests. Note that for the purposes of this assessment, a laboratory does not necessarily require the availability of a specific or designated laboratory building, but the mere presence of the ability to conduct tests in the facility. It may be a room in a facility, with equipment set up to conduct various tests
- 16 Blood transfusion is the process of delivering whole blood or blood products (such as red blood cells, white blood cells, or plasma) into an individual's circulatory system intravenously to replace lost components of the blood.
- 17 Services provided to a patient who is admitted to a hospital or clinic for treatment that requires at least one overnight stay in the course of treatment, examination, or observation

Table 3.1b Availability of all services at health posts

Among all health posts, the percentages and numbers that offer specific services, Ethiopia SPA 2021–22

	Percentage of facilities offering service	Number of facilities offering service			
Service provided	(weighted)	Weighted	Unweighted		
Child vaccination services (EPI) at the facility ¹	90	681	232		
Growth monitoring services at the facility ²	88	662	225		
Curative care services for children under age 5 at the facility	88	665	236		
Family planning services, including modern, fertility awareness,					
sterilisation methods ³	94	711	234		
Antenatal care services	80	604	201		
Diagnosis or treatment of malaria ⁴	62	466	188		
Diagnosis, treatment prescription or follow-up for TB5	27	205	71		
National	-	755	257		

¹ Child vaccination EPI defined to include routine provision of pentavalent (DPT+HepB+HiB), oral polio, measles vaccinations (MCV1 and MCV2); bacillus Calmette-Guérin (BCG), pneumococcal conjugate vaccine (PCV); rotavirus vaccine; and inactivated polio vaccine (IPV) vaccinations at the facility

² Child Growth Monitoring services: Growth monitoring is the regular monitoring of a "well" child, to see how s/he is developing. It usually involves measurement of a child's weight and height from birth through age 5 years. The rate of growth is checked against a chart to assure they were within an acceptable range. These services are usually offered from "well baby" clinics. We are interested if the facility offers these services in the facility.

³ Facility provides, prescribes or counsels clients on any of the following: contraceptive pills (combined or progestinonly), Depo Provera injectable, implants, IUCDs, male condoms, female condoms, female sterilisation (tubal ligation), male sterilisation (vasectomy) or periodic abstinence method.

⁴ Facility reports that it offers malaria diagnosis and/or treatment services. Also, facilities offering curative care for sick children where providers of sick child services were found on the day of the survey to be making diagnosis of malaria or offering treatment for malaria were counted as offering malaria diagnosis and/or treatment services.

⁵ Facility reports that providers assigned to the facility diagnose TB, prescribe treatment for TB or provide TB treatment follow-up services for clients put on treatment elsewhere.

Table 3.2 Availability of basic client services

Among all facilities, the percentages offering indicated basic client services and all basic client services, by background characteristics, Ethiopia SPA 2021–22

Background characteristic	Child vaccination services ¹	Child growth monitoring services	Curative care services for children under age 5	Any modern family planning services	Antenatal care (ANC) services	Services for STI	All basic client services ²	Number of facilities
Facility type								
Referral hospital	69	78	88	94	91	100	63	2
General hospital	67	80	98	90	98	99	61	7
Primary hospital	67	84	98	96	99	100	58	15
Health centre	94	92	99	99	100	99	86	181
Health post	90	88	88	87	80	15	8	755
Specialty/higher clinic	2	24	71	5	8	58	2	7
Medium clinic	0	15	76	63	39	95	0	92
Lower clinic	0	5	93	55	20	75	0	97
Managing authority								
Public	90	88	90	89	84	33	24	960
Private	1	13	87	58	32	84	1	198
Region								
Afar	64	63	94	87	59	36	17	19
Amhara	70	79	83	86	69	47	22	250
Oromia	78	74	89	85	83	46	24	430
Somali	85	90	92	81	81	49	30	74
Benishangul Gumuz	82	55	98	76	45	32	13	23
SNNP	78	77	96	85	70	24	11	261
Sidama	90	85	99	90	94	31	18	44
Gambela	56	59	93	71	55	40	14	17
Harari	68	70	84	71	69	44	22	4
Addis Ababa	20	27	65	68	49	91	19	33
Dire Dawa	58	58	83	66	75	77	29	5
Urban/rural								
Urban	44	51	89	76	57	75	22	271
Rural	85	82	89	87	80	32	20	887
National	75	75	89	84	75	42	20	1,158

¹ Child vaccination EPI defined to include routine provision of pentavalent (DPT+HepB+HiB), oral polio, measles vaccinations (MCV1 and MCV2); bacillus Calmette-

Guérin (BCG), pneumococcal conjugate vaccine (PCV); rotavirus vaccine; and inactivated polio vaccine (IPV) vaccinations at the facility.

² Basic client services include outpatient curative care for sick children, child growth monitoring, facility-based child vaccination services, any modern methods of family planning, antenatal care and services for sexually transmitted infections (STI).

Table 3.3 Availability of basic amenities for client services

Among all facilities, the percentages with indicated amenities considered basic for quality services, and the average travel time to the ambulance station in minutes, by background characteristics, Ethiopia SPA 2021-22

				Am	enities				
Background characteristic	Regular electricity¹	Improved water source ²	Visual and auditory privacy ³	Client latrine ⁴	Communi- cation equipment ⁵	Computer with internet ⁶	Emergency transport ⁷	Average travel time to the ambulance station in minutes8	Number of facilities
Facility type									
Referral hospital General hospital Primary hospital Health centre Health post Specialty/higher clinic Medium clinic Lower clinic	94 98 88 74 46 100 78 41	97 94 92 77 37 100 98 76	91 94 98 93 81 100 95 88	100 95 92 88 65 100 86 81	97 94 83 40 20 66 66 66	88 80 67 19 2 21 35	100 98 97 80 62 33 42	10 11 35 47 32 21	2 7 15 181 755 7 92 97
Managing authority			00	٠.	02		02	.00	Ŭ.
Public Private	52 62	46 88	84 92	70 84	25 65	6 28	66 38	46 56	960 198
Region Afar Amhara	76 54	54 68	79 83	97 77	27 22	9 9	27 55	44 32	19 250
Oromia Somali	47 85	55 32	85 77	69 78	36 35	8 2	66 47	49 71	430 74
Benishangul Gumuz SNNP	75 51	68 33	95 88	74 64	17 26	8 9	72 63	61 47	23 261
Sidama Gambela	41 85 63	51 48 89	86 79 90	95 63 69	28 74 70	14 19 32	84 51 64	52 17 93	44 17 4
Harari Addis Ababa Dire Dawa	75 72	100 89	99 97	100 93	70 77 54	55 32	63 86	19 21	33 5
Urban/rural									
Urban Rural	58 53	76 46	91 83	83 69	56 24	28 5	51 65	73 42	271 887
National	54	53	85	73	32	10	62	47	1,158

Note: The indicators presented in this table comprise the basic amenities domain for assessing general service readiness within the health facility assessment methodology proposed by WHO and USAID (WHO 2012).

¹ Facility is connected to a central power grid and there has not been an interruption in power supply lasting for more than 2 hours at a time during normal working hours in the 7 days before the survey, or facility has a functioning generator or invertor with fuel available on the day of the survey, or else facility has back-up solar power.

² Water is piped into facility or piped onto facility grounds or bottled water is used or else water from a public tap or standpipe, a tube well or borehole, a

protected dug well, protected spring, or rainwater, and the outlet from this source is within 500 meters of the facility.

3 A private room or screened-off space available in the general outpatient service area that is a sufficient distance from other clients so that a normal conversation could be held without the client being seen or heard by others.

⁴ The facility had a functioning flush or pour-flush toilet, a ventilated improved pit latrine, pit latrine with slab or composting toilet.

⁵ The facility had a functioning land-line telephone, a functioning facility-owned cellular phone or wireless telephone, a private cellular phone that is supported by the facility or a functioning shortwave radio available in the facility.

⁶ The facility had a functioning computer with access to the internet that is not interrupted for more than 2 hours at a time during normal working hours, or

facility has access to the internet via a cellular phone inside the facility.

⁷ The facility had a functioning ambulance or other vehicle for emergency transport that is stationed at the facility and had fuel available on the day of the survey, or facility has access to an ambulance or other vehicle for emergency transport that is stationed at another facility or that operates from another facility.

⁸ For facilities with access to an ambulance or other vehicle for emergency transport that is stationed at another facility or that operates from another facility, the time taken (in minutes) to travel from the facility to the ambulance station on different road types (all weather road, dry weather road, foot path/rail) by different mode of transport (car, cart, foot or motorcycle).

Table 3.4 Availability of basic equipment

Among all facilities, the percentages with equipment considered basic to quality client services available in the general outpatient service area, by background characteristics, Ethiopia SPA 2021–22

					Equipment					
Background	Adult	Child	Infant	Stadio- meter (or height rod) for measuring	Measuring tape (for head circum-	Thermo-	Stetho-	Blood pressure	Light	Number of
characteristic	scale	scale1	scale ²	height	ference)	meter	scope	apparatus ³	source4	facilities
Facility type										
Referral hospital	91	59	53	78	59	91	97	97	78	2
General hospital	78	56	48	68	59	82	96	93	73	7
Primary hospital	84	51	52	76	64	90	98	88	49	15
Health centre	72	51	39	58	50	85	94	90	48	181
Health post	54	68	45	32	49	83	60	36	24	755
Specialty/higher clinic	100	56	27	49	41	100	100	100	96	7
Medium clinic	93	45	27	58	41	99	100	100	74	92
Lower clinic	86	22	14	38	40	98	99	100	64	97
Managing authority										
Public	58	64	44	38	49	84	67	48	29	960
Private	91	35	23	50	43	98	100	100	72	198
Region										
Afar	85	70	34	55	47	94	88	83	32	19
Amhara	67	69	43	36	53	91	74	60	30	250
Oromia	60	54	36	39	57	86	78	60	40	430
Somali	80	75	15	46	56	71	78	67	35	74
Benishangul Gumuz	77	80	65	51	36	95	86	81	31	23
SNNP	54	52	49	34	34	87	58	35	27	261
Sidama	52	80	66	40	26	60	52	45	44	44
Gambela	62	41	25	48	16	94	77	71	66	17
Harari	93	56	38	55	44	73	95	86	45	4
Addis Ababa	97	50	26	80	48	95	99	97	93	33
Dire Dawa	80	58	38	69	50	92	100	95	52	5
Urban/rural										
Urban	76	48	36	55	47	90	91	87	63	271
Rural	59	63	42	35	49	85	67	47	28	887
National	63	59	40	40	48	86	73	57	36	1,158

Note: The indicators presented in this table comprise the basic equipment domain for assessing general service readiness within the health facility assessment methodology proposed by WHO and USAID (WHO 2012).

¹ A scale with gradation of 250 grams or a digital standing scale with a gradation of 250 grams or lower where an adult can hold a child to be weighed, available somewhere in the general outpatient area

² A scale with gradation of 100 grams or a digital standing scale with a gradation of 100 grams where an adult can hold an infant to be weighed, available somewhere in the general outpatient area

 ³ A digital blood pressure machine or a manual sphygmomanometer with a stethoscope available somewhere in the general outpatient area
 4 A spotlight source that can be used for client examination or a functioning flashlight available somewhere in the general outpatient area

Table 3.5.1 Standard precautions for infection control

Percentages of facilities with sterilisation equipment somewhere in the facility and other items for standard precautions available in the general outpatient area of the facility on the day of the survey, by background characteristics, Ethiopia SPA 2021–22

				Faci	lity type				Managing authority		Urban/rural			
Items	Referral hospital	General hospital	Primary hospital	Health centre	Health post	Specialty/ higher clinic	Medium clinic	Lower clinic	Public	Private	Urban	Rural	National	
Sterilisation equipment ¹	100	98	96	68	2	99	83	68	17	77	65	16	27	
Equipment for high-level disinfection ²	78	83	79	77	18	31	58	58	30	59	56	29	35	
Safe final disposal of sharps waste ³	91	87	89	79	45	98	71	63	52	69	65	52	55	
Safe final disposal of infectious waste ⁴	84	83	84	76	60	98	70	60	64	67	66	64	64	
Appropriate storage of sharps waste ⁵	81	75	73	61	94	87	80	82	87	82	78	89	86	
Appropriate storage of infectious waste ⁶	75	62	49	41	34	86	68	50	36	59	58	34	40	
Disinfectant ⁷	91	87	67	63	66	85	94	99	66	95	87	66	71	
Syringes and needles ⁸	88	69	56	60	92	75	88	88	85	86	82	86	86	
Soap	84	80	61	40	35	97	73	67	36	71	64	36	42	
Running water9	88	86	70	42	28	98	76	67	32	73	63	31	39	
Soap and running water	81	79	58	32	21	96	71	62	24	68	58	23	31	
Alcohol-based hand disinfectant	97	97	94	71	82	100	87	85	80	87	87	80	81	
Soap and running water or else alcohol-														
based hand disinfectant	100	98	95	73	83	100	96	91	82	94	92	81	84	
Latex gloves ¹⁰	97	83	77	70	83	99	96	96	80	96	90	81	83	
Medical masks	94	93	75	70	69	100	98	77	70	87	86	69	73	
Gowns	97	95	92	86	54	65	95	85	61	89	86	59	66	
Eye protection	56	42	28	22	2	23	36	10	7	23	23	5	9	
Guidelines for standard precautions ¹¹	59	53	39	37	15	22	49	19	20	32	35	18	22	
Number of facilities	2	7	15	181	755	7	92	97	960	198	271	887	1,158	

Note: The indicators presented in this table comprise the standard precautions domain for assessing general service readiness within the health facility assessment methodology proposed by WHO and USAID (WHO 2012).

¹ Facility reports that some instruments are processed in the facility and the facility has a functioning electric dry heat steriliser, a functioning electric autoclave or a non-electric autoclave with a functioning heat source available somewhere in the facility.

² Facility reports that some instruments are processed in the facility and the facility has an electric pot or other pot with heat source for high-level disinfection by boiling or high-level disinfection by steaming, or else facility has chlorine, CIDEX, formaldehyde, glutaraldehyde or H2O2 (Peroxide)for chemical high-level disinfection available somewhere in the facility on the day of the survey.

³ The process of sharps waste disposal is incineration and the facility has a functioning incinerator with fuel on the day of survey, or else the facility disposes of sharps waste by means of open burning in a protected area, dumping without burning in a protected area or removal offsite with storage in a protected area prior to removal offsite.

⁴ The process of infectious waste disposal is incineration and the facility has a functioning incinerator with fuel on the day of survey, or else the facility disposes of infectious waste by means of open burning in a protected area, dumping without burning in a protected area, or removal offsite with storage in a protected area prior to removal offsite.

⁵ Sharps container observed in general outpatient service area, in area where HIV testing is done if facility does HIV testing, as well as in area where minor surgery is done, if facility does minor surgeries

⁶ Waste receptacles observed in general outpatient service area, in area where HIV testing is done if facility does HIV testing, as well as in area where minor surgery is done, if facility does minor surgeries

⁷ Chlorine-based or other country-specific disinfectants used for environmental disinfection available in the general outpatient area

⁸ Single-use standard disposable syringes with needles or else auto-disable syringes with needles available in the general outpatient area

⁹ Piped water, water in bucket with specially fitted tap or water in pour pitcher available in the general outpatient area

¹⁰ Non-latex equivalent gloves are acceptable.

¹¹ Any guideline for infection control in health facilities available in the general outpatient area

Table 3.5.2 Standard precautions for infection control

Percentages of facilities with sterilisation equipment somewhere in the facility and other items for standard precautions available in the general outpatient area of the facility on the day of the survey, by background characteristics, Ethiopia SPA 2021–22

_						Region						
					Benishangul							
Items	Afar	Amhara	Oromia	Somali	Gumuz	SNNP	Sidama	Gambela	Harari	Addis Ababa	Dire Dawa	National
Sterilisation equipment ¹	17	30	28	17	22	19	28	18	38	94	60	27
Equipment for high-level disinfection ²	13	31	44	27	19	27	36	43	30	58	38	35
Safe final disposal of sharps waste ³	62	70	48	51	40	52	50	43	87	76	63	55
Safe final disposal of infectious waste ⁴	58	75	57	51	29	74	54	40	80	77	66	64
Appropriate storage of sharps waste ⁵	79	91	84	77	98	88	89	75	95	77	91	86
Appropriate storage of infectious waste ⁶	40	39	46	60	50	23	22	18	41	81	65	40
Disinfectant ⁷	72	87	66	70	76	65	50	81	77	85	95	71
Syringes and needles ⁸	72	97	82	82	99	85	79	60	86	78	87	86
Soap	42	49	44	43	41	28	35	27	68	89	68	42
Running water ⁹	24	42	37	44	52	31	39	25	69	90	76	39
Soap and running water	17	37	31	31	31	21	29	20	65	87	62	31
Alcohol-based hand disinfectant	83	96	81	75	56	75	61	82	94	81	92	81
Soap and running water or else alcohol-based												
hand disinfectant	85	96	83	77	64	78	64	84	95	96	94	84
Latex gloves ¹⁰	82	91	89	76	91	70	57	74	94	95	95	83
Medical masks	66	92	66	63	65	66	69	71	68	95	98	73
Gowns	69	83	69	52	100	42	54	70	89	98	75	66
Eye protection	12	12	9	9	10	2	3	6	25	60	36	9
Guidelines for standard precautions ¹¹	15	35	17	20	41	14	12	13	31	63	30	22
Number of facilities	19	250	430	74	23	261	44	17	4	33	5	1,158

Note: The indicators presented in this table comprise the standard precautions domain for assessing general service readiness within the health facility assessment methodology proposed by WHO and USAID (WHO 2012).

¹ Facility reports that some instruments are processed in the facility and the facility has a functioning electric dry heat steriliser, a functioning electric autoclave or a non-electric autoclave with a functioning heat source available somewhere in the facility.

² Facility reports that some instruments are processed in the facility and the facility has an electric pot or other pot with heat source for high-level disinfection by boiling or high-level disinfection by steaming, or else facility has chlorine, formaldehyde, CIDEX, glutaraldehyde or H2O2 (Peroxide) for chemical high-level disinfection available somewhere in the facility on the day of the survey.

³ The process of sharps waste disposal is incineration and the facility has a functioning incinerator with fuel on the day of survey, or else the facility disposes of sharps waste by means of open burning in a protected area, dumping without burning in a protected area, or removal offsite with storage in a protected area prior to removal offsite.

⁴ The process of infectious waste disposal is incineration and the facility has a functioning incinerator with fuel on the day of survey, or else the facility disposes of infectious waste by means of open burning in a protected area, dumping without burning in a protected area, or removal offsite with storage in a protected area prior to removal offsite.

⁵ Sharps container observed in general outpatient service area, in area where HIV testing is done if facility does HIV testing, as well as in area where minor surgery is done, if facility does minor surgeries

⁶ Waste receptacles observed in general outpatient service area, in area where HIV testing is done if facility does HIV testing, as well as in area where minor surgery is done, if facility does minor surgeries

⁷ Chlorine-based or other country-specific disinfectants used for environmental disinfection available in the general outpatient area

⁸ Single-use standard disposable syringes with needles or else auto-disable syringes with needles available in the general outpatient area

⁹ Piped water, water in bucket with specially fitted tap or water in pour pitcher available in the general outpatient area

¹⁰ Non-latex equivalent gloves are acceptable.

¹¹ Any guideline for infection control in health facilities available in the general outpatient area

Table 3.6 Capacity for processing of equipment for reuse

Percentage of facilities with the equipment and other items to support the final processing of instruments for reuse, by background characteristics, Ethiopia SPA 2021–22

		Percentage of	facilities having:		
Background characteristic	Equipment for reuse ¹	Equipment and knowledge of process time ²	Equipment, knowledge of process time and automatic timer ³	Written guidelines for sterilisation or HLD ⁴	Number of facilities
Facility type					
Referral hospital	100	94	88	63	2
General hospital	99	90	82	51	7
Primary hospital	99	88	81	41	15
Health centre	95	72	47	31	181
Health post	20	5	2	1	755
Specialty/higher clinic	99	79	47	22	7
Medium clinic	92	76	55	28	92
Lower clinic	88	76	53	13	97
Managing authority					
Public	36	19	12	8	960
Private	92	77	55	21	198
Region					
Afar	29	26	12	4	19
Amhara	48	34	24	16	250
Oromia	49	30	20	5	430
Somali	36	17	11	12	74
Benishangul Gumuz	35	17	13	8	23
SNNP	32	20	11	7	261
Sidama	43	24	16	10	44
Gambela	48	37	17	4	17
Harari	55	40	23	18	4
Addis Ababa	100	81	70	64	33
Dire Dawa	71	44	30	28	5
Urban/rural					
Urban	81	63	47	21	271
Rural	34	19	11	7	887
National	45	29	19	10	1,158

¹ Facility reports that some equipment is processed in the facility and facility has a functioning electric dry heat steriliser, a functioning electric autoclave, a non-electric autoclave with a functioning heat source, an electric boiler or steamer or a non-electric boiler or steamer with a functioning heat source available anywhere in the facility or high level disinfectant that are used for sterilisation or high level disinfection of equipment for reuse.

- Autoclave: Wrapped items processed for at least 30 minutes, unwrapped items processed for at least 20 minutes
- Boiling or steaming: Items processed for at least 20 minutes
- Chemical high-level disinfection: Items processed in chlorine-based or glutaraldehyde or CIDEX or formaldehyde solution and soaked for at least 20 minutes
- ³ An automatic timer here refers to a passive timer that can be set to indicate when a specified time has passed. It may be part of the sterilisation process or the high-level disinfection (HLD) equipment.
- ⁴ Hand-written instructions that are pasted on walls and which clearly outline the procedures to follow for processing of the high-level disinfection (HLD) equipment are acceptable.

² Processing area has functioning equipment and power source for processing method and the responsible worker reports the correct processing time (or equipment automatically sets the time) and processing temperature (if applicable) for at least one method. Definitions for capacity for each method assessed were a functioning equipment and the following processing conditions:

[•] Dry heat sterilisation: Temperature at 160°C–169°C and processed for at least 120 minutes, or temperature at least 170°C and processed for at least 60 minutes

Table 3.7.1 Laboratory diagnostic capacity and equipment for diagnostic imaging

Among all facilities (excluding health posts), the percentages with capacity to conduct basic and advanced laboratory diagnostic tests in the facility, by facility type, managing authority, and urban/rural, Ethiopia SPA 2021–22

			F	acility typ	е		Managing	gauthority	Urban/rural			
	Referral	General	Primary	Health	Specialty/ higher	Medium	Lower					
Laboratory tests	hospital	hospital	hospital	centre	clinic	clinic	clinic	Public	Private	Urban	Rural	National
Basic diagnostic tests												
Haemoglobin	100	97	85	30	68	68	5	36	38	51	22	37
Blood glucose	100	96	92	60	45	85	5	64	45	66	41	54
Malaria diagnostic test	84	90	86	83	53	70	21	82	46	64	65	65
Urine protein	100	98	92	73	68	75	5	75	42	66	50	58
Urine glucose	97	98	91	69	68	77	5	71	43	65	49	57
HIV diagnostic test	100	98	98	98	21	46	17	98	32	56	75	65
DBS collection	84	80	39	27	0	4	0	29	3	20	12	16
TB microscopy	81	91	79	60	7	45	0	61	24	46	38	43
Syphilis rapid diagnostic												
test	100	94	97	81	25	66	4	82	35	61	56	59
General microscopy	88	90	86	68	65	77	5	70	42	63	48	56
Urine pregnancy test	100	97	88	70	56	69	5	71	39	60	50	55
Stool microscopy	81	90	85	65	65	76	4	67	41	62	46	54
Advanced diagnostic tests												
Serum electrolytes												
(chemistry analyser)	94	94	72	9	46	35	4	15	23	29	7	19
Full blood count with	34	34	12	9	40	33	4	13	23	29	,	19
differentials	94	94	72	9	46	35	4	15	23	29	7	19
Blood typing and cross	34	34	12	9	40	33	4	13	23	25	,	19
matching	53	38	31	13	16	12	1	15	7	14	8	11
CD4 count	75	36 41	18	13	0	0	0	4	0	3	1	2
Syphilis serology	75 47	37	22	9	5	6	1	10	4	9	5	7
Gram stain	47 97	83	47	9 15	31	44	1	19	24	32	11	22
CSF/body fluid counts	97 97	97	47 97	74	68	94	5	77	24 49	3∠ 71	55	63
TB culture	19	7	1	0	0	0	0	1	0	0	0	0
TB rapid diagnostic test	63	46	28	5	0	0	0	9	0	5	4	5
Liver or renal function test	63	46	28	Э	U	U	U	9	U	5	4	5
(ALT or creatinine)	97	89	51	4	45	40	1	9	24	29	2	16
(ALT of creatinine)	97	69	51	4	45	40		9	24	29	2	16
Equipment for diagnostic imaging												
X-ray machine	38	50	28	0	16	9	0	3	6	8	1	5
Ultrasonogram	84	95	80	2	33	29	2	8	19	23	3	14
CT scan	31	15	2	0	1	0	0	0	1	1	0	1
Number of facilities	2	7	15	181	7	92	97	205	198	212	191	403

Note: The basic test indicators presented in this table comprise the diagnostic capacity domain for assessing general service readiness within the health facility assessment methodology proposed by WHO and USAID (WHO 2012).

DBS = dried blood spot

CSF = cerebrospinal fluid CT = computed tomography

Table 3.7.2 Laboratory diagnostic capacity and equipment for diagnostic imaging

Among all facilities (excluding health posts), the percentages with capacity to conduct basic and advanced laboratory diagnostic tests in the facility, by background characteristics, Ethiopia SPA 2021–22

<u>-</u>						Region						
					Benishangul							
Laboratory tests	Afar	Amhara	Oromia	Somali	Gumuz	SNNP	Sidama	Gambela	Harari	Addis Ababa	Dire Dawa	National
Basic diagnostic tests												
Haemoglobin	32	38	29	54	40	25	40	27	63	84	87	37
Blood glucose	58	62	50	54	36	46	58	21	60	80	78	54
Malaria diagnostic test	86	59	56	78	54	76	79	69	57	82	70	65
Urine protein	42	57	54	63	53	56	65	31	73	91	87	58
Urine glucose	45	57	52	59	53	55	61	31	73	90	87	57
HIV diagnostic test	84	67	59	92	33	75	88	36	47	56	91	65
DBS collection	17	23	13	15	19	11	17	9	30	24	28	16
TB microscopy	36	49	42	20	20	42	56	14	50	43	38	43
Syphilis rapid diagnostic test	49	55	59	60	55	58	78	27	57	71	82	59
General microscopy	64	57	56	43	48	52	66	16	77	70	50	56
Urine pregnancy test	46	51	53	42	48	61	67	30	70	76	75	55
Stool microscopy	57	57	55	33	46	48	64	16	67	67	50	54
Advanced diagnostic tests												
Serum electrolytes (chemistry analyser)	24	17	12	31	18	16	26	7	37	51	69	19
Full blood count with differentials	24	17	12	31	18	16	26	7	37	51	69	19
Blood typing and cross matching	0	11	3	47	13	17	44	2	13	18	5	11
CD4 count	7	2	1	3	0	2	4	5	13	3	5	2
Syphilis serology	9	8	5	22	4	6	17	3	13	10	5	7
Gram stain	23	16	16	26	4	21	38	9	37	60	38	22
CSF/body fluid counts	73	67	57	54	63	58	84	32	67	92	88	63
TB culture	0	0	0	1	2	0	1	0	3	1	0	0
TB rapid diagnostic test	2	5	5	7	7	3	7	1	7	2	9	5
Liver or renal function test (ALT or												
creatinine)	21	7	10	20	11	13	18	6	37	69	51	16
Equipment for diagnostic imaging												
X-ray machine	1	5	3	2	0	4	8	1	10	12	21	5
Ultrasonogram	24	11	10	9	4	11	25	3	30	37	42	14
CT scan	0	0	0	0	0	0	1	0	0	2	6	1
Number of facilities	7	95	152	15	7	68	13	9	2	33	3	403

Note: The basic test indicators presented in this table comprise the diagnostic capacity domain for assessing general service readiness within the health facility assessment methodology proposed by WHO and USAID (WHO 2012).

DBS = dried blood spot

CSF = cerebrospinal fluid

CT = computed tomography

Table 3.8.1 Availability of essential medicines

Percentages of facilities having the 17 essential medicines available, by background characteristics, Ethiopia SPA 2021–22

				Facilit	y type				Managing authority		Urban/rural		_	
Essential medicines	Referral hospital	General hospital	Primary hospital	Health centre	Health post	Specialty/ higher clinic	Medium clinic	Lower clinic	Public	Private	Urban	Rural	National	
Amitriptyline tablets/capsules ¹	69	75	76	42	0	3	10	3	10	8	19	6	9	
Amoxicillin tablets/capsules ²	84	83	82	64	26	6	20	13	35	17	40	29	32	
Artemether lumephrantrine*	88	71	78	78	40	2	10	15	48	13	32	45	42	
Atenolol tablets/capsules ³	81	80	74	22	0	3	9	2	5	8	15	3	6	
Captopril tablets/capsules4	56	45	39	6	0	2	3	2	2	3	7	1	2	
Ceftriaxone injectable ⁵	75	89	91	71	0	6	20	6	15	14	30	11	15	
Ciprofloxacin tablets/capsules ⁶	81	89	88	80	0	6	22	11	17	17	31	13	17	
Cotrimoxazole oral suspension ⁷	81	83	86	71	13	6	12	8	25	13	30	21	23	
Diazepam tablets/capsules8	88	63	57	27	0	4	4	2	6	5	13	4	6	
Diclofenac tablets/capsules9	84	94	92	84	8	6	34	32	24	33	41	21	26	
Glibenclamide tablets/capsules ¹⁰	88	86	88	49	0	4	8	2	11	8	20	8	10	
Mebendazole tablets ¹¹	78	85	90	79	39	6	22	14	48	18	45	42	43	
Medroxyprogesterone (Depo Provera) injection ¹²	94	80	91	86	69	4	42	42	73	42	60	70	68	
Omeprazole/cimetidine tablets/capsules ¹³	88	85	91	79	0	6	19	3	17	12	30	12	16	
Paracetamol oral suspension ¹⁴	69	77	81	70	17	6	13	17	28	18	31	25	26	
Salbutamol inhaler ¹⁵	88	84	86	58	0	6	21	2	13	13	27	9	13	
Simvastatin/atorvastatin tablet/capsule ¹⁶	53	52	43	7	0	3	10	2	2	9	11	1	3	
Number of facilities	2	7	15	181	755	7	92	97	960	198	271	887	1,158	

Note: The indicators presented in this table comprise the essential medicines domain for assessing general service readiness within the health facility assessment methodology proposed by WHO and USAID (WHO 2012). Essential medicines are medicines that satisfy the priority health care needs of the population. They need to be available in the health facility at all times, with adequate amounts, standard dosage forms, and with fair costs (WHO 2004).

- ¹ For the management of depression in adults
- ² First-line antibiotics for adults
- ³ Beta-blocker for management of angina/hypertension
- ⁴ Vasodilator, for management of hypertension
- ⁵ Second-line injectable antibiotic
- ⁶ Second-line oral antibiotic
- ⁷ Oral antibiotic for children
- 8 Muscle relaxant for management of anxiety, seizures
- 9 Oral analgesic
- ¹⁰ For management of type 2 diabetes
- ¹¹ For treatment of parasitic infections
- ¹² Contraceptive injection
- 13 Proton pump inhibitor, for the treatment of peptic ulcer disease, dyspepsia and gastro-oesophageal reflux disease
- ¹⁴ Fever-reduction and analgesic for children
- 15 For the management and relief of bronchospasm in conditions such as asthma and chronic obstructive pulmonary disease
- ¹⁶ For the control of elevated cholesterol

Table 3.8.2 Availability of essential medicines

Percentages of facilities having the 17 essential medicines available, by background characteristics, Ethiopia SPA 2021–22

						Region						_
					Benishangul							-
Essential medicines	Afar	Amhara	Oromia	Somali	Gumuz	SNNP	Sidama	Gambela	Harari	Addis Ababa	Dire Dawa	National
Amitriptyline tablets/capsules ¹	7	13	10	13	4	3	6	6	23	25	26	9
Amoxicillin tablets/capsules ²	55	37	25	64	21	29	20	31	46	31	55	32
Artemether Lumephrantrine*	68	54	30	66	68	41	44	45	56	22	47	42
Atenolol tablets/capsules ³	9	7	5	8	3	3	4	2	20	23	24	6
Captopril tablets/capsules ⁴	3	2	3	3	1	1	3	1	13	5	10	2
Ceftriaxone injectable ⁵	21	18	15	11	12	11	16	20	18	33	32	15
Ciprofloxacin tablets/capsules ⁶	16	19	18	13	8	13	16	21	23	34	35	17
Cotrimoxazole oral suspension ⁷	39	23	21	63	15	15	21	21	44	23	51	23
Diazepam tablets/capsules8	9	7	6	6	7	3	5	4	12	18	15	6
Diclofenac tablets/capsules9	49	28	20	48	59	18	20	40	50	52	57	26
Glibenclamide tablets/capsules ¹⁰	14	11	13	5	5	6	6	4	22	27	26	10
Mebendazole tablets ¹¹	66	47	35	63	48	44	48	47	34	32	44	43
Medroxyprogesterone (Depo Provera)												
injection ¹²	78	62	73	54	57	70	72	66	62	53	54	68
Omeprazole/cimetidine tablets/capsules ¹³	20	17	16	12	12	15	15	10	25	35	35	16
Paracetamol oral suspension ¹⁴	51	34	18	64	42	18	22	41	45	25	46	26
Salbutamol inhaler ¹⁵	19	14	14	10	7	7	7	9	22	41	26	13
Simvastatin/atorvastatin tablet/capsule ¹⁶	3	3	3	2	0	2	2	1	3	23	8	3
Number of facilities	19	250	430	74	23	261	44	17	4	33	5	1,158

Note: The indicators presented in this table comprise the essential medicines domain for assessing general service readiness within the health facility assessment methodology proposed by WHO and USAID (WHO 2012). Essential medicines are medicines that satisfy the priority health care needs of the population. They need to be available in the health facility at all times, with adequate amounts, standard dosage forms, and with fair costs (WHO, 2004).

- ¹ For the management of depression in adults
- ² First-line antibiotics for adults
- ³ Beta-blocker for management of angina/hypertension
- ⁴ Vasodilator, for management of hypertension
- ⁵ Second-line injectable antibiotic
- ⁶ Second-line oral antibiotic
- ⁷ Oral antibiotic for children
- ⁸ Muscle relaxant for management of anxiety, seizures
- 9 Oral analgesic
- ¹⁰ For management of type 2 diabetes
- ¹¹ For treatment of parasitic infections
- ¹² Contraceptive injection
- 13 Proton pump inhibitor, for the treatment of peptic ulcer disease, dyspepsia and gastro-oesophageal reflux disease
- ¹⁴ Fever-reduction and analgesic for children
- ¹⁵ For the management and relief of bronchospasm in conditions such as asthma and chronic obstructive pulmonary disease
- ¹⁶ For the control of elevated cholesterol

Table 3.9a Management, quality assurance and quality standards

Among all facilities (excluding health posts), the percentages with regular management meetings and having documentation of a recent meeting, the percentages of facilities with quality assurance activities and the percentages of facilities with a system for eliciting client opinion, by background characteristics, Ethiopia SPA 2021–22

Background characteristic	Having routine management meeting	Management meeting monthly or more often, with observed documentation of a recent meeting	Monthly or more often board meeting	Management meeting with community participation at least once every 6 months, with documentation of a recent meeting	The facility has taken any follow- up action regarding the decisions made	Regular quality assurance activities with observed documentation of quality assurance activity ¹	System for determining client opinion, procedure for reviewing client opinion and report of recent review of client opinion	Facility routinely carries out quality assurance activities during the Gregorian year	The health facility has established quality structure	The health facility conducts quality committee meeting as stated in the terms of reference (TOR)	Number of facilities
Facility type											
Referral hospital	100	88	25	50	91	94	81	97	97	97	2
General hospital	95	84	15	40	87	72	71	78	81	78	7
Primary hospital	99	92	10	41	92	58	68	68	79	71	15
Health centre	96	86	19	48	83	50	48	59	69	53	181
Specialty/higher clinic	46	4	12	2	6	18	21	29	15	15	7
Medium clinic	56	27	1	8	25	14	32	19	21	13	92
Lower clinic	19	3	0	3	3	1	3	5	11	0	97
Managing authority											
Public	95	86	18	47	83	51	50	60	69	55	205
Private	39	16	1	5	15	9	19	14	18	8	198
Region											
Afar	56	26	10	21	20	24	7	28	35	21	7
Amhara	61	53	21	26	52	41	36	45	44	35	95
Oromia	63	53	5	28	52	21	29	32	44	26	152
Somali	75	30	12	24	25	8	20	23	21	12	15
Benishangul Gumuz	41	22	7	6	20	10	10	16	27	20	7
SNNP	78	56	3	32	54	40	45	43	49	39	68
Sidama	91	69	6	42	75	33	42	45	75	66	13
Gambela	44	19	2	5	22	8	14	10	27	19	9
Harari	73	43	27	37	43	40	37	40	40	40	2
Addis Ababa	88	54	16	17	47	41	52	46	45	39	33
Dire Dawa	79	45	13	29	41	36	32	49	46	44	3
Urban/rural											
Urban	64	43	8	22	41	30	34	36	40	31	212
Rural	71	61	12	31	59	30	35	39	49	33	191
National	67	51	10	26	50	30	34	37	44	32	403

¹ Facility reports that it routinely carries out quality assurance activities and had documentation of a recent quality assurance activity. This could be a report or minutes of a quality assurance meeting, a supervisory checklist, a mortality review or an audit of records or registers.

Table 3.9b Health management information systems (HMIS)

Among all facilities (excluding health posts), the percentages having a system for HMIS in place and HMIS related activities, by background characteristics, Ethiopia SPA 2021–22

				Practice of compiling		Average functional			Facility							
				report	Α	desktop/			conducted							
	Having			monthly or	designated	laptop	Facility have		LQAS for							
	Health	Electronic		more often	person who	computers	PMT	Facility	the most							
	Management	Health		and	is data	dedicated	(Performance		recent						0	
Dealessand	Information	Management	Have	documents	manager or	for	Mentoring or		month's			0	Daaloos	Computer	Card room	Ni
Background	System in	Information	functional DHIS2	the most	HMIS focal	HMIS/HIT unit	Monitoring	assurance	report-	Shelf1	MPI ²	Computer for HMIS	Backup	and backup	for client cards ⁴	Number of facilities
characteristic	place	System	טחוס2	recent report	person	unit	Team)	systems	observed	Stielli	IVIPI	IOI HIVIIS	system	system ³	carus	racilities
Facility type																
Referral hospital	94	91	91	91	94	5	91	91	91	72	25	75	47	81	38	2
General hospital	95	92	88	95	82	3	80	65	54	72	26	83	50	87	42	7
Primary hospital	100	93	76	94	76	1	76	71	62	63	20	82	45	87	35	15
Health centre	95	68	56	92	73	1	77	77	66	75	27	54	22	57	37	181
Specialty/higher																
clinic	49	27	26	33	2	0	2	7	6	84	28	17	1	18	20	7
Medium clinic	61	16	10	63	6	0	10	12	10	75	5	15	10	18	27	92
Lower clinic	45	3	0	58	2	0	2	3	0	63	9	3	4	7	21	97
Managing authority																
Public	94	68	58	91	73	1	77	77	66	75	26	55	23	58	36	205
Private	54	13	7	60	5	0	7	8	5	68	8	12	8	15	25	198
Region																
Afar	71	29	15	64	31	1	41	30	16	63	12	28	15	34	48	7
Amhara	83	45	39	78	48	1	43	49	48	71	10	32	19	41	36	95
Oromia	74	39	31	86	37	1	40	45	36	72	23	31	11	31	28	152
Somali	74	24	18	36	30	1	43	20	12	84	10	18	4	21	11	15
Benishangul Gumuz	58	31	24	39	31	0	24	31	17	86	8	35	10	40	20	7
SNNP	66	43	33	65	47	1	47	41	34	66	16	39	18	41	28	68
Sidama	83	49	37	88	51	1	64	63	52	93	21	52	25	55	47	13
Gambela	25	17	15	39	14	0	19	16	8	55	12	18	5	18	46	9
Harari	87	47	47	60	40	1	40	30	30	63	7	47	17	50	20	2
Addis Ababa	80	45	36	80	26	2	43	33	25	70	17	44	25	44	32	33
Dire Dawa	96	78	74	95	49	1	53	41	36	70	40	73	45	73	56	3
Urban/rural																
Urban	73	40	31	74	30	1	34	31	26	71	14	30	17	33	31	212
Rural	76	43	35	78	51	1	52	55	47	72	20	39	14	42	30	191
National	74	41	33	76	40	1	43	43	36	72	17	34	16	37	31	403

Note: District Health Information Software 2 (DHIS2) is a free and open-source health management data platform used by governments worldwide. LQAS = lot quality assurance sampling

¹ Shelf standard size: height 30 cm, width 50 cm, and depth 35 cm (in supine position and each cell contains 50 cards)

² A box used to keep master patient index (MPI) cards

³ Computers that are used for HMIS purposes only

⁴ For hospitals greater or equal to 60m

Table 3.10 Supportive management practices at the facility level

Among all facilities, the percentages that had an external supervisory visit during the 6 months before the survey, and the percentages of facilities where at least half of the interviewed providers reported receiving routine work-related training and personal supervision recently, by background characteristics, Ethiopia SPA 2021–22

	Percentage of facilities with			Percentage of facil	ities having routine:		Number of facilities where at least two eligible providers
	supervisory visit					Percentage with	were interviewed
	during the 6				Training and	supportive	with health worker
Background	months before the	Number of	Staff	Personal	personal	management	interview
characteristic	survey ¹	facilities	training ²	supervision ³	supervision	practices4	questionnaire ⁵
Facility type							
Referral hospital	88	2	87	45	29	26	2
General hospital	47	7	72	64	35	21	7
Primary hospital	22	15	66	58	34	6	15
Health centre	9	181	78	68	45	7	181
Health post	4	755	88	92	78	4	235
Specialty/higher clinic	13	7	42	48	9	1	5
Medium clinic	11	92	49	71	35	2	88
Lower clinic	3	97	42	89	29	2	50
Managing authority							
Public	6	960	82	80	61	5	440
Private	7	198	49	77	34	2	144
Region							
Afar	12	19	61	65	36	1	8
Amhara	2	250	73	83	57	0	112
Oromia	1	430	81	82	63	2	257
Somali	9	74	72	69	45	18	22
Benishangul Gumuz	10	23	85	73	62	8	16
SNNP	10	261	68	69	39	8	93
Sidama	9	44	63	88	54	7	27
Gambela	18	17	65	72	44	7	9
Harari	49	4	87	83	67	36	3
Addis Ababa	37	33	51	83	37	14	32
Dire Dawa	33	5	80	86	70	26	5
Urban/rural							
Urban	12	271	60	74	40	6	212
Rural	5	887	82	83	63	4	371
National	6	1,158	74	79	55	5	583

¹ Facility reports that it received at least one external supervisory visit from the district, regional or national office during the 6 months period before the survey.

² At least half of all interviewed providers reported that they had received any in-service training as part of their work in the facility during the 24 months before the survey. This refers to structured sessions and does not include individual instructions a provider might receive during routine supervision.

³ At least half of all interviewed providers reported that they had been personally supervised at least once during the 6 months before the survey. Personal supervision refers to any form of technical support or supervision from a facility-based supervisor or from a visiting supervisor. It may include, but is not limited to, review of records and observation of work, with or without any feedback to the health worker.

observation of work, with or without any feedback to the health worker.

4 Facility had an external supervisory visit during the 6 months before the survey and staff has received routine training and supervision.

⁵ Interviewed providers who did not personally provide any clinical services assessed by the survey, for example, administrators who might have been interviewed, are excluded.

Table 3.11 Staffing pattern in surveyed facilities

Median number of providers assigned to, employed by, or seconded to health care facilities, by type of provider and background characteristics, Ethiopia SPA 2021–22

		Median	number of pro	viders assigne	d to/employed	by/seconded	to facility		
Background characteristic	General practitioner and medical specialist ¹	Health officer	Integrated emergency surgical officer (IESO)	Degree nurse, professional nurse or midwife	Non degree nursing professional	Health extension worker	Laboratory and micro- biologist	Bio-medical engineer	Number of facilities
Facility type									
Referral hospital	111	8	-	206	50	-	35	4	2
General hospital	22	2	2	47	28	-	11	2	7
Primary hospital	11	3	2	19	17	-	7	-	15
Health centre	-	3	-	3	7	6	2	-	181
Health post	-	-	-	-	-	2	-	-	755
Specialty/higher clinic	2	-	-	2	-	-	2	-	7
Medium clinic	-	1	-	1	2	-	2	-	92
Lower clinic	-	-	-	-	2	-	-	-	97
Managing authority Public	-	-	-	-	-	2	-	-	960
Private	-	-	-	-	2	-	-	-	198
Region									
Afar	-	-	-	-	2	-	-	-	19
Amhara	-	-	-	-	-	2	-	-	250
Oromia	-	-	-	-	-	2	-	-	430
Somali	-	-	-	-	-	1	-	-	74
Benishangul Gumuz	-	-	-	-	2	2	-	-	23
SNNP	-	-	-	-	-	2	-	-	261
Sidama	-	-	-	-	-	3	-	-	44
Gambela	-	-	-	-	2	1	-	-	17
Harari	-	-	-	-	1	-	-	-	4
Addis Ababa	2	2	-	2 2	2	-	3	-	33
Dire Dawa	-	-	-	2	2	1	2	-	5
Urban/rural									
Urban	-	1	-	-	2	-	2	-	271
Rural	-	-	-	-	-	2	-	-	887
National	-	-	-	-	-	2	-	-	1,158

Note: The median number of providers was reported by the person in charge of the facility.

¹ MD specialist includes general surgeon, anaesthesiologist, obstetrician and gynaecologist, internist, paediatrician, psychiatrist, radiologist and other capitals appeared to the provider appearance of the facility. service specialist.

Table 3.12 Waste management

Among all health facilities, the percentage with access to items basic to appropriate management of solid and liquid wastes, by background characteristics Ethiopia SPA 2021–22

			Pe	ercentage o	of facilities hav	ring access to	:			
Background characteristic	Incinerator	Placenta pit	Septic tank, soak away pit, percolation ditch or collection tank for manage- ment of liquid waste	Sewage line	Dilution/ neutralising tank	Written guidelines for health care waste manage- ment	Trained staff	Municipal line	Sucking car	Number of facilities
Facility type										
Referral hospital	91	94	97	84	28	84	47	31	94	2
General hospital	83	95	86	89	20	63	37	37	78	7
Primary hospital	84	96	81	79	12	47	16	20	62	15
Health centre	71	90	42	50	6	34	19	17	34	181
Health post	5	6	2	3	1	7	4	1	4	755
Specialty/higher clinic	64	7	56	41	19	20	Ö	33	57	7
Medium clinic	50	28	43	54	0	28	4	18	55	92
Lower clinic	30	8	16	21	0	12	0	9	27	97
Managing authority										
Public	19	24	11	14	2	14	7	5	12	960
Private	42	20	32	38	1	20	3	15	42	198
Region										
Afar	23	19	14	18	0	0	3	1	18	19
Amhara	24	22	15	21	4	22	9	13	19	250
Oromia	23	24	14	20	2	10	5	5	16	430
Somali	21	21	11	3	1	9	2	0	14	74
Benishangul Gumuz	10	33	17	13	1	37	15	6	11	23
SNNP	18	19	9	8	1	11	7	1	6	261
Sidama	30	35	25	35	3	12	7	3	34	44
Gambela	22	11	2	7	0	8	6	3	5	17
Harari	32	20	29	30	7	19	20	17	43	4
Addis Ababa	67	39	67	62	4	68	14	37	78	33
Dire Dawa	45	54	54	42	4	26	16	13	53	5
Urban/rural										
Urban	44	36	35	43	4	26	7	16	45	271
Rural	17	19	8	10	1	11	6	4	8	887
National	23	23	15	18	2	15	7	6	17	1,158

Table 3.13 User fees and charges for specific health services

Among all facilities (excluding health posts), the percentage that implement routine user fees or charges for client services, the percentage with fixed or separate fees, and the percentage with fees for specific health services, by background characteristics, Ethiopia SPA 2021–22

	Percentage of facilities with				Pe	ercentage of fa	cilities that hav	ve a fee for the fo	llowing service	s:		
Background characteristic	routine user- fees or charges for client services ¹	Number of facilities	Percentage of facilities with fixed fees	Vaccines	Family planning services, including FP commodities	Normal deliveries	HIV diagnostic test	Malaria rapid diagnostic test	ARV for treatment	ARV for PMTCT	Anti- tuberculosis medicines	Number of facilities having routine user fee
Facility type												
Referral hospital	94	2	27	3	0	0	0	43	0	0	3	2
General hospital	98	7	25	4	15	29	21	43	1	1	2	7
Primary hospital	97	15	23	1	18	20	19	37	0	1	0	15
Health centre	100	181	24	1	1	2	3	22	1	2	4	181
Specialty/higher clinic	100	7	66	0	3	2	2	33	0	0	0	7
Medium clinic	88	92	32	0	51	13	38	45	0	0	0	81
Lower clinic	95	97	38	0	40	0	7	18	0	0	0	92
Managing authority												
Public	97	205	24	1	1	2	3	22	1	2	4	197
Private	95	198	36	0	44	9	22	32	0	0	0	188
Region												
Afar	99	7	19	3	16	0	16	30	0	0	0	7
Amhara	96	95	34	0	24	2	17	28	0	1	1	91
Oromia	97	152	15	1	29	7	14	28	1	1	3	148
Somali	97	15	49	0	9	0	8	31	0	2	3	14
Benishangul Gumuz	97	7	17	0	35	0	0	8	0	0	0	7
SNNP	97	68	49	0	7	3	3	15	0	1	0	66
Sidama	99	13	1	3	13	6	14	50	0	4	6	13
Gambela	97	9	51	0	30	4	0	19	0	0	0	8
Harari	83	2	8	0	8	4	4	36	0	0	4	1
Addis Ababa	84	33	53	2	22	14	18	38	2	1	2	28
Dire Dawa	86	3	42	0	11	17	12	23	0	0	5	3
Urban/rural												
Urban	92	212	27	0	30	8	18	35	1	2	2	195
Rural	100	191	32	1	14	2	6	19	0	0	2	190
National	96	403	30	1	22	5	12	27	1	1	2	385

¹ Fixed fee that covers all services that a client receives and separate fee for different components of the services provided by the facility ARV = antiretroviral

PMTCT = prevention of mother-to-child transmission

Table 3.14 Patient safety

Among all facilities excluding health post, the percentage offering risk assessment of inpatient, outpatient and ER case team, other departments within the last year, the percentage having incident officer, patient safety (patient right statement), a system to identify, analyse, monitor risks, adverse events, incidents and errors, the percentage with availability of signed consent and availability of communication channels for urgent critical results, by background characteristics, Ethiopia SPA 2021–22

			Percentage	e of facilities:			
Background characteristic	Offering risk assessment of inpatient, outpatient and ER case team, other departments within the last 1- year observed record	Having incident officer	Having patient safety (patient right statement)	Having a system to identify, analyse, monitor risks, adverse events, incidents and errors	With availability of informed signed consent by the patient	With availability of communication channels for urgent critical results	Number of facilities
Facility type							
Referral hospital	69	66	88	75	88	88	2
General hospital	43	46	76	61	88	86	7
Primary hospital	39	39	78	51	88	85	15
Health centre	20	14	42	33	50	67	181
Specialty/higher clinic	3	15	18	18	33	37	7
Medium clinic	9	4	26	13	40	56	92
Lower clinic	4	2	21	4	17	39	97
Managing authority							
Public	23	17	46	35	52	68	205
Private	6	3	24	10	31	48	198
Region							
Afar	4	7	10	18	39	47	7
Amhara	19	10	38	25	36	75	95
Oromia	9	7	31	10	43	49	152
Somali	14	14	32	23	24	40	15
Benishangul Gumuz	7	8	18	7	14	14	7
SNNP	16	11	34	32	44	59	68
Sidama	31	39	56	57	65	77	13
Gambela	17	8	28	27	31	46	9
Harari	7	13	27	20	27	43	2
Addis Ababa	22	16	52	43	57	72	33
Dire Dawa	16	10	27	28	34	35	3
Urban/rural							
Urban	18	11	34	26	42	56	212
Rural	11	10	37	19	41	61	191
National	15	11	35	23	42	58	403

Key Findings

- Nine of ten health facilities in Ethiopia (89%) offer outpatient curative care for sick children under age 5. However, only 61% of health facilities offer all three basic child health services: out-patient curative care, child growth monitoring, and child vaccination.
- Health facilities in rural areas and public-owned facilities are the major providers of four child health services (under-5 out-patient curative care, growth monitoring, child vaccination, and vitamin A supplementation), compared with health facilities in urban areas and privateowned health facilities.
- Among public facilities providing out-patient curative care for sick children, less than one-fifth have at least one interviewed child health services provider who was trained in IMNCI (18%) and growth monitoring (19%) during the 24 months preceding the survey.
- Among private facilities providing out-patient curative care for sick children, not more than 3% have at least one interviewed child health services provider who was trained in IMNCI or growth monitoring during the 24 months preceding the survey.
- Only 4% of providers assessed all three of the general danger signs during observed consultations for sick children.
- Thirty-three percent of providers assessed all three of the main symptoms during observed consultations for sick children.
- Exit interviews with caretakers of observed sick children indicate that lack of medicines in the health facility (15%) was considered the major problem related to service provision.
- Less than one-quarter (23%) of providers received inservice training on topics related to child health during the 24 months preceding the survey. Training for malaria diagnosis (13%) and malaria treatment (12%) was higher than training for other topics.

4.1 **BACKGROUND**

he availability of child health services and quality of care are key determinants of successful child health outcomes in Ethiopia, and are the focus of efforts to reduce child morbidity and mortality. Under-5 mortality decreased by two-thirds between 1999 and 2020 (from 167 to 47 deaths per 1,000 live births). However, over 170,000 children under five years of age die each year, primarily from preventable or treatable diseases (UNIGME 2020).

The Expanded Programme on Immunisation (EPI), launched in Ethiopia in 1980, implemented curative care for children under five at all facility levels, using the Integrated Management of Neonatal and Childhood Illnesses (IMNCI) strategy. Provision of micronutrients and growth monitoring, and diagnosis and treatment of malnutrition were some of the key EPI interventions to reduce childhood morbidity and thereby avert preventable under-5 mortality (MoH 2022).

Initially, there were six antigens in the EPI schedule, subsequently increased to 12 antigens, that were universally available in programmes throughout Ethiopia (MoH 2018). Key barriers to the expansion of EPI included shortcomings in services delivery strategies and human resource capacity, threats to immunisation supply chain management and logistics, and gaps in monitoring and supportive supervision. Addressing these supply side challenges can ultimately increase quality and coverage of EPI services (MoH 2018).

Ethiopia adopted the Integrated Management of Neonatal and Childhood Illnesses (IMNCI) strategy in 1995. It was later expanded to include treatment of newborns (Integrated Management of Newborn and Childhood Illnesses), as a key part of under-5 curative care within the primary health care system.

The IMNCI strategy aims to reduce morbidity and mortality among children under five by improving health workers' skills through training and supportive supervision; improving health systems, including equipment, supplies, organisation of work and referral systems; and improving childcare at the community and household levels, in line with key family practices. IMNCI was expanded to the community level in 2010 under the Integrated Community Case Management (iCCM) strategy, which allowed Health Extension Workers (HEWs) to treat pneumonia using antibiotics and integrate it with management of diarrhoea, malaria, and severe acute uncomplicated malnutrition.

Under the Food and Nutrition Policy (FNP), which implemented key strategies to improve the nutritional status of children in 2018, community-based nutrition included growth monitoring, vitamin A supplementation, and diagnosis and treatment of acute malnutrition (FDRE 2021).

The 2021–22 ESPA provides current information on child health that can be used to assess the overall situation of child health services in Ethiopia, including availability, readiness, and quality of child health services.

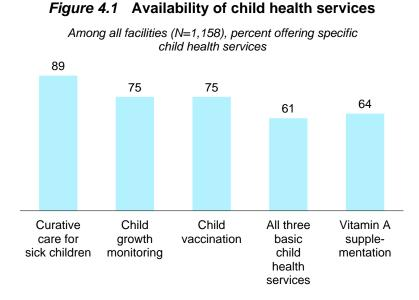
This chapter is organised around four sections relevant to the delivery of child health services at health facilities in Ethiopia: The four sections are:

- Availability of services: The 2021–22 ESPA survey assessed the availability basic child health services, namely out-patient curative care for sick children, routine childhood vaccination services under EPI, routine growth monitoring services, and vitamin A supplementation services. Section 4.2 includes Figure 4.1 and Tables 4.1-4.3 and examines the availability of child health services and how often they are available.
- Service readiness: Section 4.3 includes Figure 4.2–4.4 and Tables 4.4–4.9 and addresses the readiness of facilities to provide good-quality client services, including the availability of basic amenities and equipment, infection prevention and control procedures, laboratory diagnostic capacity, and essential medicines.
- Adherence to standards: Section 4.4 includes Figure 4.5 and Tables 4.10.1–4.12.2 and examines the content of observed sick child consultations and feedback from caretakers of observed sick children.
- Basic management and administrative systems: Section 4.5 includes Figure 4.6, Tables 4.13, and 4.14 and considers the extent to which essential management and administrative systems, including inservice training and supervision, are in place to support quality services.

4.2 AVAILABILITY OF CHILD HEALTH AND IMMUNISATION SERVICES

Out-patient Curative Care, Child Growth Monitoring, and Child Vaccination

Overall, 61% of health facilities in Ethiopia provide all three of the basic child health services: outpatient curative care, child growth monitoring, and child vaccination, including all vaccines as a package (Figure 4.1 and Table 4.1). Outpatient curative care for children under five years of age is provided by 89% of facilities, while growth monitoring and child vaccination services are provided by 75% of facilities. Regarding facility type, 99% of health centres offer outpatient curative care for sick children, compared with 98% of both general hospitals and primary



hospitals. Out-patient curative care for sick children is less likely to be available in specialty/ higher clinics (71%) and medium clinics (76%).

Facilities offering all three basic child health services as well as all five child vaccines include: nine of ten health centres (88%), six of ten primary hospitals (59%), and seven of ten health posts (70%). On average, 75% of all facilities in Ethiopia offer child vaccination services, including most health centres (94%) and health posts (90%), compared with only 2% of higher clinics. None of the private lower clinics or medium clinics provide the three basic child health services together at the same time (**Table 4.1**).

Child health services vary in the frequency of availability by type of health facility. Provision of outpatient curative care for sick children 5 or more days per week is 99% at primary hospitals, 99% at health centres, and 80% at health posts. Availability is lower for Pentavalent vaccine, PCV, routine polio, and rotavirus vaccine, with availability of 5 or more days per week reported in only two-thirds of primary hospitals (63%) and health centres (62%). Measles and BCG are offered less frequently (1–2 days per week), and the frequency of availability for health posts is 1–2 days per week, or less (**Table 4.2** and **Table 4.3.1**).

Sixty percent of general hospitals in Ethiopia offer all three basic child health services and all five child vaccines (**Table 4.1**). The percentage of general hospitals offering out-patient curative care for sick children 5 or more days per week is 98%; the frequency for growth monitoring is almost the same, 97% (**Table 4.2**).

Fifty-three percent of referral hospitals offer all three basic child health services, including all five child vaccines. The child health service most offered at referral hospitals is out-patient curative care for sick children (88%), the least offered child health service is routine vitamin A supplementation (66%) (**Table 4.1**). The percentage of referral hospitals offering out-patient curative care for sick children 5 or more days per week is 96%; the frequency for growth monitoring is 100% (**Table 4.2**).

By region, health facilities in Sidama (82%) and Somali (76%) are more likely to offer all three basic child health services than facilities in Addis Ababa (19%). Public facilities are more likely to provide all three basic child health services (70%) than private facilities (39%). Sixty-four percent of facilities provide routine vitamin A supplementation (**Table 4.1**).

Among all facilities providing child vaccination, DPT/Pentavalent (31%), measles (6%) and IPV (28%) services are available 5 or more days per week (Table 4.3.1).

4.3 CHILD HEALTH SERVICES READINESS

Readiness for Curative Care Services for Sick Children

To improve the diagnosis of illnesses and to minimise missed opportunities to provide preventive interventions, IMNCI standards recommend that any consultation for a sick child also includes:

- Assessing vaccination status and providing vaccines that are due
- Assessing nutritional status and counselling the caretaker on any problems identified
- Assessing overall health status
- Ensuring that the child receives the first dose of any prescribed medicine, including antibiotics, at the facility and leaves the facility with the necessary medications
- Ensuring that caretaker knows how to administer medications and treatments, knows about appropriate foods, and knows how much food the child needs both during the illness and when not sick
- Ensuring that the caretaker knows when to return, either because signs indicate that the child must be seen immediately or because of scheduled follow-up

The 2021–22 SPA assessed the child health services readiness of health facilities in Ethiopia through availability of equipment, supplies, guidelines, and health system components necessary to adhere to IMNCI guidelines and to support quality out-patient care for sick children. The assessed elements are as follows:

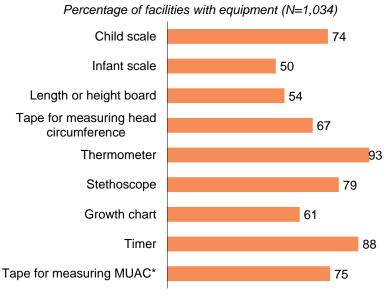
- Guidelines, trained staff, and equipment for adhering to IMNCI guidelines for assessing the sick child
- Infection prevention items and laboratory diagnostic capacity
- Essential medicines for treating sick children in accordance with IMNCI guidelines
- IMNCI job aids, including the chart booklet, recording forms, and mother/caretaker cards

Guidelines, Trained Staff, and Equipment for Assessing the Sick Child

In Ethiopia, 66% of facilities offering out-patient curative care for sick children have IMNCI guidelines, and 54% have growth monitoring guidelines. However, less than one-fifth of facilities have at least one staff member who received training in IMNCI (16%) and growth monitoring (16%) during the 24 months (anytime) preceding the survey (**Table 4.4**).

More than two-thirds of facilities have equipment for conducting a physical examination of a sick child, except for infant scales (50%), measuring boards for length/height (54%), and growth charts (61%). Figure 4.2 summarises information on these items. Table 4.4 provides details by background characteristics.

Figure 4.2 Availability of equipment for conducting a physical examination of a sick child, among facilities offering out-patient curative care for sick children 2021-22 ESPA



^{*} MUAC = mid upper arm circumference

Government managed facilities have the greatest child health services readiness in terms of availability of guidelines for staff. For example, among all governmental facilities offering out-patient curative care services for sick children, 77% have IMNCI guidelines and 65% have growth-monitoring guidelines. However, less than one-fifth of government facilities have at least one trained child health services provider who received in-service training in integrated management of childhood illness IMNCI (18%) or growth monitoring (19%) during the 24 months preceding the survey (**Table 4.4**). Among private facilities, not more than 3% had at least one child health services provider who was trained in IMNCI or growth monitoring during the 24 months preceding the survey.

Infection Control Items and Laboratory Diagnostic Capacity

Infection control items and laboratory diagnostic equipment are critical to prevention of facility-acquired infections during provision of child health services. Items assessed for infection control include soap, running water, hand disinfectant, latex gloves, sharps containers, and waste receptacles. Laboratory diagnostic capacity is assessed by the availability of equipment used to carry out laboratory diagnostic services including haemoglobin testing, malaria testing, and stool microscopy.

Among facilities offering out-patient curative care for sick children, only 30% had soap and running water at the service site on the day of the survey. However, 81% had alcohol-based hand disinfectant and 83% had either soap and running water, or alcohol-based hand disinfectant. The majority (91%) of health facilities had sharps containers, while only 44% had waste receptacles. Compared with governmental facilities, private facilities had greater availability of items for infection control.

About half (54%) of the health facilities offering out-patient care for sick children had laboratory diagnostic capacity for malaria. Diagnostic capacity was much lower for haemoglobin testing (14%) and stool microscopy (19%). By region, diagnostic capacity in health facilities ranged from 7% (SNNP) to 85% (Addis Ababa) for haemoglobin testing and from 7% (Benishangul Gumuz) to 75% (Addis Ababa) for stool microscopy. Only about one-tenth of rural health facilities had diagnostic capacity for haemoglobin testing (7%) or stool microscopy (11%) (**Table 4.5**). Almost no health posts and lower clinics had diagnostic capacity for haemoglobin testing or stool microscopy.

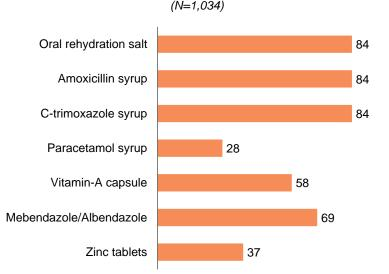
Essential Drugs for Treating Sick Children

The 2021–22 ESPA assessed the availability of essential medicines and priority medicines for management of common childhood illness among facilities offering out-patient curative care for sick child.

More than three-quarters of facilities offering out-patient curative care services for sick children had amoxicillinsyrup/suspension/dispersible (84%), co-trimoxazole syrup/suspension/dispersible (84%) and oral rehydration salts, ORS (84%). Fewer facilities had vitamin-A capsules (58%) and mebendazole/ albendazole (69%) and paracetamol syrup or suspension (28%) and zinc tablets (37%) were available in only about one-third of facilities (Table 4.6 and Figure 4.3). Private facilities had lower availability of essential medicines, especially vitamin-A capsules (3%) and zinc tablets (14%). Less than one-tenth of

Figure 4.3 Availability of essential medicines among facilities offering child curative care services, 2021–22 ESPA

Percentage of facilities offering essential medicines



specialty clinics had essential medicines, except for ORS (55%), for out-patient curative care services of sick children.

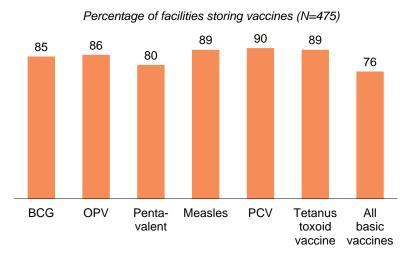
Priority medicines were available in not more than one-quarter of facilities offering out-patient curative care services for sick children. None of the health posts had ampicillin powder for injection, ceftriaxone powder for injection, or benzathine penicillin for injection. Less than one-fifth (16%) of the health posts had gentamycin injection. Only a few private facilities offering out-patient curative care services for sick children had priority medicines, 3% to 16% (**Table 4.6**).

Availability of Vaccines

The availability of child vaccines was assessed at facilities that provide vaccination services and store vaccines. Figure 4.4 summarises these findings, and Table 4.8 provides additional information on vaccine availability by facility type, managing authority, and region.

Pentavalent, polio, measles, and BCG vaccines were available in more than 85% of the facilities offering child vaccination services. Overall, more than two-thirds (76%) of these facilities had all five basic child vaccines available on the day of the survey.

Figure 4.4 Availability of vaccines among facilities offering child vaccination services and storing vaccines, 2021-22 ESPA



The availability of all the basic child vaccines was lower in health posts (69%) compared to other types of facilities. By region, facility availability of all basic child vaccines ranged from 63% in Afar to 98% in Addis Ababa.

Infection Control for Vaccination Services

Infection control is vital to the overall quality of services at child health facilities and requires specific supplies. As shown in **Table 4.9**, most facilities offering child vaccination services have sharps containers (95%), while only a minority have soap and running water (25%). Referral hospitals have a higher proportion of all infection control items than most other types of facilities.

Having clean hands is a critical infection control measure in health facilities. All facilities offering child vaccination services should have some means of hand washing or hand cleaning. On the day of the survey, 80% of facilities offering child vaccination services in Ethiopia had alcohol-based hand disinfectant, but less than 40% had either soap or running water at the service site.

4.4 ADHERENCE TO GUIDELINES FOR SICK CHILD SERVICES PROVISION

To assess whether providers adhere to standards for providing good-quality services, the survey interviewers observed sick child consultations using observation checklists based on IMNCI guidelines. The observers noted whether recommended procedures were carried out and what information the provider shared. The study did not assess whether the information shared was correct or whether findings were interpreted appropriately.

4.4.1 Full Assessment of Illnesses

IMNCI protocols for assessing a sick child provide guidelines for quality of care. The survey observers assessed whether the provider of child curative care services adhered to the IMNCI guidelines.

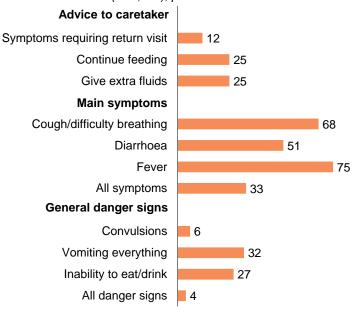
IMNCI General Danger Signs

According to IMNCI guidelines, providers should check for three general danger signs when assessing a sick child: whether the child has "inability to eat or drink anything", "vomits everything", and "has had convulsions at home during this illness or a convulsion is observed in the facility".

Only 4% of all sick children observed in the health facilities were assessed for the three general danger signs (**Figure 4.5**). Specifically, 27% of providers assessed whether the sick child was not able to eat or drink anything (including breastfeeding), 32% assessed whether they vomited everything, and 6% assessed for the presence of convulsions. Fifty-nine percent of the observed children

Figure 4.5 Assessment of general danger signs and main symptoms and advice to parents

Among observed consultations with sick children (N=3,742), percent that include:



were not assessed for any of the three danger signs (Table 4.10.1).

Among sick children whose consultation with a provider was observed in a health post, about 9% of providers assessed whether the child was not able to eat or drink anything (including breastfeeding), 11% assessed whether the child vomited everything, and 1% assessed for convulsions. None of the health extension workers (HEWs) assessed all three danger signs. Eighty-four percent of the HEWs did not assess any of the three danger signs (**Table 4.10.1**).

IMNCI Main Signs and Symptoms

Regardless of the reason for the consultation, IMNCI guidelines require that each child be checked for three main symptoms: cough or difficulty breathing, diarrhoea, and fever. This information may be shared when the child's caretaker discusses the reason for the visit or, if it is not spontaneously mentioned, the provider may probe for information about the symptoms.

Providers assessed all three main symptoms in 33% of observed consultations in the assessed facilities (**Figure 4.5**, **Table 4.10.2**). The most widely assessed symptom was fever (75%), followed by cough or difficulty breathing (68%), and diarrhoea (51%). Nearly two in ten consultations included an assessment of ear pain or discharge. Eight percent of providers asked about the mother's HIV status, and about 6% asked about the presence of TB disease in the household. By region, providers in Benishangul Gumuz were most likely to assess all three main symptoms (72%), while providers in Harari and Somali were least likely (6%). Detailed information by region is provided in **Table 4.10.2**.

Among consultations observed in health posts, 16% assessed all three main symptoms. Fever (57%) was the symptom assessed most frequently during sick child consultations, and in nearly five of ten

consultations, cough or difficulty breathing (48%) and diarrhoea (48%) were assessed (**Table 4.10.1**). Seventy-two percent of providers in the Benishangul Gumuz region assessed all three main symptoms; in contrast, only 6% of the providers in Somali and Harari regions assessed all three main symptoms. Detailed information by region is provided in **Table 4.10.2**.

Physical Examination

After obtaining verbal information on the various signs and symptoms of illness, the provider should conduct a physical examination. The examination should include a hands-on evaluation of the child to (1) verify the presence or absence of fever, by touch or by measuring the child's temperature; (2) assess the state of dehydration by pinching the skin; (3) visually check if the child has anaemia by looking at the palms, conjunctiva, or mouth; and (4) count the rate of respirations if a respiratory problem is suspected.

In most of the consultations observed, the child's body temperature was taken (80%), while 40% of providers counted respiratory rates for 60 seconds. Providers checked for anaemia by observing the pallor of palms (7%), conjunctiva (10%) and child's mouth (31%). Pedal oedema was rarely assessed (4%) during consultations. Additional information on physical examinations is presented in Table 4.4.1 and the regional variation is shown in **Table 4.4.2**.

Among sick child consultations observed in health posts, 79% assessed temperature with a thermometer, while 15% felt the child for fever or body hotness. Only a few providers checked for pallor by looking at palms (6%) or by looking at conjunctiva (7%) (**Table 4.4.1**).

Essential Advice to Caretakers

According to IMNCI guidelines, a sick child's caretaker should always receive the following essential advice before leaving the health facility: (1) give the sick child extra fluids during the illness, (2) continue to feed the sick child, and (3) watch for signs and symptoms that indicate the child should be brought back immediately to the health facility.

Overall, providers were observed recommending these practices in relatively few consultations (Figure **4.5**). Providers mostly suggested giving extra fluids and to continue feeding the child (25%); only 12% provided advice about symptoms that would require immediate return to the facility. By region, providers in Addis Ababa and Amhara were more likely to give caretakers the three pieces of essential advice than providers in other regions Table 4.10.2.

4.4.2 Diagnosis-specific Assessments

At the end of each observed sick child consultation, providers were asked about the child's diagnosis, classification, or the major symptoms for which the child was seen, and the treatment prescribed, if any. IMNCI guidelines indicate specific symptoms or diagnoses for which antibiotics should be prescribed or for which children should be admitted to the facility or referred to a higher level of care.

While simple observation does not necessarily provide enough information to determine the appropriateness of diagnosis and treatment, certain interventions can reasonably be expected for a given diagnosis. The 2021–22 ESPA did not evaluate the appropriateness of specific actions by providers.

Overall, 3% of observed sick children in assessed facilities were either admitted or referred to another facility (**Table 4.11**). Children with fever (9%) were more likely to be referred, compared with children diagnosed with other problems.

Respiratory Illness

Children with severe respiratory illnesses should be thoroughly examined by a provider and, if indicated, hospitalised. In most of these cases, use of antibiotics is warranted. Among children diagnosed with

pneumonia in health facilities in Ethiopia, the respiratory rate was checked in 62% of cases and temperature was checked in 87%. Overall, only 1% of children diagnosed with pneumonia were either referred elsewhere or hospitalised. Ninety-three percent were put on some form of antibiotic (1% an injectable antibiotic and 93% an oral antibiotic) (**Table 4.11**).

Of the children diagnosed with bronchial spasm or asthma, 98% had their temperature checked, and 93% were put on antibiotics (Table 4.11). Providers prescribed antibiotics for 85% children diagnosed with cough or other upper respiratory illness, despite not having other serious symptoms such as fever or difficult or shortness of breathing, even though such cases are most often viral in nature.

Febrile Illness

For children with severe febrile illness (especially in high malaria risk areas), IMNCI guidelines recommend the use of an antimalarial and antipyretic, followed by referral to an appropriate facility for further treatment. Most children (94%) diagnosed with fever in health facilities had their temperature taken (**Table 4.11**). Only 9% of children diagnosed with fever were either referred or admitted. Fifty-nine percent received oral antibiotics, and 2% received an antimalarial drug (Table 4.11).

Malaria

Among children diagnosed with malaria, 100% were assessed for all three IMNCI main symptoms, and 44% were assessed for all three IMNCI general danger signs. Temperature was assessed for 88%, and anaemia was assessed in 22%. Overall, only 3% of children were referred elsewhere or hospitalised. Antimalarial medicine was given to 81% of children with malaria, while providers gave antibiotics to 29% of the cases (Table 4.11).

Diarrhoea

The 2021–22 ESPA observers recorded the physical assessment and treatment of children diagnosed with gastro-intestinal illnesses. There were two categories of diagnoses: (1) diarrhoea without dehydration and (2) diarrhoea with dehydration (Table 4.11). Providers assessed dehydration in 73% of cases in the first category and in 66% of cases in the second category. Only 1% of children in the second category were admitted or referred to another facility.

ORS was prescribed for 80% of children in the first category (diarrhoea without dehydration) and 88% of children in the second category (diarrhoea with dehydration); 18% were put on intravenous fluids. Fortytwo percent of children in both categories received zinc tablets. (**Table 4.11**).

4.4.3 Caretaker Opinion from Exit Interviews

Before leaving the facility, caretakers of observed sick children were interviewed about their opinions of the consultation process, the perceived quality of the provider's services, and the principal problems encountered on the day of the visit. The interviewer read a list of issues commonly related to client satisfaction and asked the caretaker to rate whether each issue posed a major problem, a minor problem, or no problem. Tables 4.12.1 and 4.12.2 provide information on caretakers' opinions by facility type and region.

Caretakers were asked about problems encountered during service provision. Lack of medicines in the health facility was mentioned as a major problem (15%), ranging from 7% in lower clinics to 35% in health posts. Ten percent of caretakers considered lack of medicines in the facility and the cost of services to be major problems in private facilities. By region, lack of medicines in the facility was considered a more profound problem (49%) in Somali than other regions. (**Table 4.12.1** and **4.12.2**).

4.5 **BASIC MANAGEMENT AND SUPPORTIVE SYSTEM**

Management practices that support quality child health care services include training and personal supervision. Table 4.13 summarises the information on child health services providers' training and personnel supervision. Figure 4.6 and Table 4.14 present detailed information on in-service training, from the perspective of child health services providers.

Training and Supervision

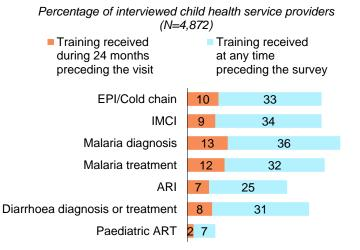
Overall, 23% of child health services providers received training related to child health during the 24 months preceding the survey. Lower clinics are the least likely (3%) to provide staff training. Compared with other facility types, a higher proportion of providers in health posts received training (33%). Providers in public health facilities (25%) are more likely to report receiving training related to child health than providers in private facilities (7%) (**Table 4.13**).

Regarding supervision, 69% of child health services providers received personal supervision during the 6 months preceding the survey. However, only 16% received both training related to child health during the 24 months preceding the survey and personal supervision during the 6 months preceding the survey (**Table** 4.13).

Sixty-nine percent of providers in both public and private facilities received personal supervision during the 6 months preceding the survey. Less than half of the providers in specialty/higher clinics (45%) and referral hospitals (49%) received personal supervision during the 6 months preceding the survey.

Child health services providers were interviewed about whether they had received in-service training related to child health services in the past 24 months, or at any time. Compared to other training topics, training on malaria diagnosis was received by a higher proportion of interviewed providers (13%) than training on malaria treatment (12%) in the 24 months preceding the survey. Among child health services providers in all health facilities, the topic that received the least training was paediatric ART (2%) (Figure 4.6).

Figure 4.6 Training received by interviewed child health services providers in health facilities, by topic and timing of most recent training, 2021–22 ESPA



Among interviewed child health

services providers in health posts, 14% received in-service training on iCCM in the 24 months preceding the survey. Malaria diagnosis (23%) and malaria treatment (20%) were the training topics most likely to be received. Acute respiratory infection (11%) and paediatric ART (2%) were among the topics that received the least training in the 24 months preceding the survey (**Table 4.14**).

LIST OF TABLES

•	Table 4.1	Availability of child health services
•	Table 4.2	Frequency of availability of child health services - curative care and growth monitoring
•	Table 4.3.1	Frequency of availability of child health services—vaccination services
•	Table 4.3.2	Frequency of availability of child health services—vaccination services
•	Table 4.4	Guidelines, trained staff and equipment for child curative care services
•	Table 4.5	Infection control and laboratory diagnostic capacity
•	Table 4.6	Availability of essential and priority medicines and commodities
•	Table 4.7	Guidelines, trained staff and equipment for vaccination services
•	Table 4.8	Availability of vaccines
•	Table 4.9	Infection control for vaccination services
•	Table 4.10.1	Assessments, examinations and treatments for sick children
•	Table 4.10.2	Assessments, examinations and treatments for sick children
•	Table 4.11	Assessments, examinations and treatment for sick children, classified by diagnosis or major symptoms
•	Table 4.12.1	Feedback from caretakers of observed sick children on service problems
•	Table 4.12.2	Feedback from caretakers of observed sick children on service problems
•	Table 4.13	Supportive management for providers of child health services
•	Table 4.14	Training for child health service providers

Table 4.1 Availability of child health services

Among all facilities, the percentage offering specific child health services at the facility, by background characteristics, Ethiopia SPA 2021–22

-			Percenta	ge of facilities th	nat offer:			
Background characteristic	Out-patient curative care for sick children	Growth monitoring	Child vaccination ¹	All three basic child health services	Child vacc+ ²	All three basic child health services, including all vaccines ³	Routine vitamin A supplementa- tion	Number of facilities
Facility type Referral hospital General hospital Primary hospital Health centre Health post Specialty/higher clinic Medium clinic Lower clinic	88 98 98 99 88 71 76 93	78 80 84 92 88 24 15	69 67 67 94 90 2 0	63 63 59 88 74 2 0	59 64 67 94 85 2 0	53 60 59 88 70 2 0	66 61 57 89 74 1 4	2 7 15 181 755 7 92 97
Managing authority Public Private	90 87	88 13	90 1	76 1	86 1	73 1	76 3	960 198
Region Afar Amhara Oromia Somali Benishangul Gumuz SNNP Sidama Gambela Harari Addis Ababa Dire Dawa	95 83 89 92 98 96 99 93 84 65 83	63 79 74 90 55 77 85 59 70 27 58	64 70 78 85 82 78 90 56 68 20 58	53 60 62 76 55 69 82 50 63 19	64 62 76 74 82 77 87 52 68 19	53 54 62 66 55 68 80 46 63 18	82 59 64 79 57 66 85 26 63 25 55	19 250 430 74 23 261 44 17 4 33 5
Urban/rural Urban Rural National	89 89 89	51 82 75	44 85 75	39 71 63	41 81 71	36 68 61	36 72 64	271 887 1,158

¹ Child vaccination EPI defined to include routine provision of pentavalent (DPT+HepB+HiB), oral polio, measles vaccinations; bacillus Calmette-Guérin (BCG), pneumococcal conjugate vaccine (PCV); rotavirus vaccine; inactivated polio vaccine (IPV) vaccinations at the facility. The definition for this column is established so that pentavalent, oral polio measles are required to be present all three together, whereas BCG, pneumococcal, rotavirus and inactivated polio are not required to be present but are added to the count of this column when each of them individually are present.
² Routine provision of pentavalent (DPT+HepB+HiB), polio, measles, BCG, and pneumococcal vaccination in the facility

³ Includes out-patient curative care for sick children, growth monitoring, and all five child vaccinations

Table 4.2 Frequency of availability of child health services—curative care and growth monitoring

Among all facilities offering out-patient curative care for sick children and growth monitoring, the percentage providing the service at the facility at specific frequencies in a week, by background characteristics, Ethiopia SPA 2021–22

		atient cura ildren (da)			Growth	monitorin	g (days pe	r week) 1
			5 or	Number			5 or	Number
Background			more	of			more	of
characteristic	1–2	3–4	days	facilities	1–2	3–4	days	facilities
Facility type								
Referral hospital	0	4	96	2	0	0	100	1
General hospital	1	0	98	7	3	0	97	6
Primary hospital	0	0	99	15	3	0	93	13
Health centre	0	0	99	179	6	1	90	166
Health post	7	11	80	665	14	7	49	662
Specialty/higher clinic	0	0	99	5	0	0	100	2
Medium clinic	0	0	98	71	1	0	99	14
Lower clinic	0	0	100	90	0	0	100	5
Managing authority								
Public	6	9	84	862	12	6	58	844
Private	0	0	99	173	1	0	99	25
Region								
Afar	0	10	90	18	2	13	72	12
Amhara	0	0	99	208	8	5	61	196
Oromia	4	9	87	381	8	5	69	320
Somali	0	12	88	67	11	10	75	66
Benishangul Gumuz	5	0	91	22	0	0	75	12
SNNP	7	13	74	249	16	7	34	200
Sidama	25	0	75	44	47	3	41	38
Gambela	7	0	93	15	19	1	64	10
Harari	3	3	94	3	7	10	83	3
Addis Ababa	0	0	99	21	1	0	99	9
Dire Dawa	3	0	95	4	9	0	91	3
Urban/rural								
Urban	1	2	97	243	3	0	78	138
Rural	6	9	84	792	13	7	55	731
National	5	7	87	1,034	12	6	59	869

¹ Some facilities provide the service less than one day per week; therefore, the total percentages may not add to 100%.

Table 4.3.1 Frequency of availability of child health services—vaccination services

Among facilities offering routine child vaccination services, the percentage providing the service at the facility at specific frequencies, by background characteristics, Ethiopia SPA 2021–22

	R	outine poli	o vaccinat	ion	Routine	DPT/penta	avalent va	ccination	Rou	utine meas	les vaccin	ation	R	outine BC0	G vaccinat	ion	Pr	neumococ	cal vaccina	ation
Background characteristic	1–2	3–4	5 or more days	Number of facilities	1–2	3–4	5 or more days	Number of facilities	1–2	3–4	5 or more days	Number of facilities	1–2	3–4	5 or more days	Number of facilities	1–2	3–4	5 or more days	Number of facilities
Facility type																				
Referral hospital	0	0	100	1	0	5	95	1	55	5	40	1	50	14	36	1	0	5	95	1
General hospital	16	1	79	5	15	1	80	5	70	3	14	5	62	5	18	5	18	1	77	5
Primary hospital	30	4	60	10	29	3	63	10	58	1	18	10	59	1	14	10	30	4	60	10
Health centre	24	4	59	170	24	2	62	170	64	1	10	170	63	1	9	170	24	3	59	170
Health post	24	3	20	657	23	3	22	681	31	0	5	679	30	0	4	670	23	3	19	670
Specialty/higher clinic	0	0	100	O ¹	0	0	100	O ¹	100	0	0	O ¹	100	0	0	O ¹	0	0	100	O ¹
Medium clinic	100	0	0	O ²	100	0	0	O ²	100	0	0	0 ²	100	0	0	O ²	100	0	0	0 ²
Lower clinic	0	0	100	O ¹	0	0	100	O ¹	100	0	0	O ¹	100	0	0	O ¹	0	0	100	O ¹
Managing authority																				
Public	24	3	29	842	23	3	30	865	38	0	6	863	37	0	6	855	23	3	28	854
Private	32	0	66	3	34	0	64	3	78	0	2	3	63	14	2	3	32	0	66	3
Region																				
Afar	16	8	40	12	23	8	40	12	40	0	15	12	40	0	10	12	16	8	40	12
Amhara	7	3	41	155	9	3	37	174	29	0	11	174	27	0	11	174	6	3	39	174
Oromia	29	3	21	336	29	2	28	336	44	0	1	336	44	0	0	336	30	3	19	328
Somali	24	5	59	63	20	8	62	63	45	0	29	61	44	0	28	57	20	9	61	61
Benishangul Gumuz	12	0	83	19	12	0	76	18	28	0	17	18	22	0	16	19	12	0	77	18
SNNP	25	0	17	199	24	0	17	204	29	0	3	204	27	0	3	199	24	0	17	204
Sidama	49	4	15	40	46	8	14	40	52	5	7	40	49	5	7	40	44	5	15	39
Gambela	53	1	6	9	47	1	11	9	45	0	2	9	44	0	0	9	41	1	4	9
Harari	10	7	80	2	10	7	80	2	73	4	2	2	73	0	4	2	10	7	80	2
Addis Ababa	1	8	91	6	2	8	89	6	72	1	22	6	66	2	15	6	2	12	86	6
Dire Dawa	52	0	45	3	44	3	47	3	78	0	5	3	79	2	8	3	53	0	43	3
Urban/rural																				
Urban	18	4	50	114	21	1	50	118	49	0	9	118	41	1	7	118	17	3	48	116
Rural	25	3	25	731	24	3	27	750	36	0	6	748	36	0	5	739	24	3	24	740
National	24	3	29	845	23	3	31	868	38	0	6	866	37	0	6	857	23	3	28	856

Note: Some facilities provide the service less than one day per week; therefore, the total percentages may not add to 100%.

DPT = diphtheria, pertussis, and tetanus; BCG = bacillus Calmette-Guérin

² The figures in this table for specialty/higher clinic, and lower clinic are based on one unweighted facility. Thus, this table shows a zero on the weighted number of facilities column.

The figures in this table for medium clinic are based on three unweighted facilities. Thus, this table shows a zero on the weighted number of facilities column.

Table 4.3.2 Frequency of availability of child health services—vaccination services

Among facilities offering routine child vaccination services, the percentage providing the service at the facility at specific frequencies, by background characteristics, Ethiopia SPA 2021–22

			avirus nation		Inac		io vaccine ination	(IPV)	Human papillomavirus (HPV) vaccination				
			5 or	Number			5 or	Number			5 or	Number	
Background			more	of			more	of			more	of	
characteristic	1–2	3–4	days	facilities	1–2	3–4	days	facilities	1–2	3–4	days	facilities	
Facility type													
Referral hospital	0	5	95	1	0	5	95	1	0	0	100	0	
General hospital	18	0	78	5	17	3	77	5	33	0	67	1	
Primary hospital	31	4	60	10	30	4	60	10	21	2	60	3	
Health centre	23	4	60	170	25	3	59	168	16	1	64	39	
Health post	23	3	18	677	23	3	19	664	16	2	18	190	
Specialty/higher clinic	0	0	100	O ¹	0	0	100	O ¹	-	-	-	O ¹	
Medium clinic	100	0	0	0 ²	100	0	0	O ²	100	0	0	O ²	
Lower clinic	0	0	100	O ¹	0	0	100	O ¹	-	-	-	O ¹	
Managing authority													
Public	23	3	28	861	24	3	28	845	16	2	26	233	
Private	30	0	68	3	34	0	64	3	86	0	14	03	
Region													
Afar	16	8	46	12	26	12	30	8	0	0	0	1	
Amhara	6	3	40	174	6	3	39	172	0	6	47	74	
Oromia	31	3	19	336	30	3	22	328	25	0	9	80	
Somali	14	9	63	59	22	6	57	56	1	3	81	13	
Benishangul Gumuz	12	0	71	18	12	0	71	18	40	0	60	3	
SNNP	24	0	17	204	24	0	17	204	30	0	4	51	
Sidama	48	5	14	40	49	5	14	40	10	0	33	7	
Gambela	42	1	5	9	42	1	5	9	4	0	3	2	
Harari	10	7	80	2	10	7	80	2	29	0	53	03	
Addis Ababa	6	8	86	6	6	8	86	6	5	0	95	1	
Dire Dawa	53	0	43	3	58	0	38	3	42	0	58	1	
Urban/rural													
Urban	16	4	48	116	17	3	49	116	3	0	44	31	
Rural	25	3	24	748	25	3	25	732	18	3	23	201	
National	23	3	28	864	24	3	28	848	16	2	26	233	

Note: Some facilities provide the service less than one day per week; therefore, the total percentages may not add to 100%.

The figures in this table for specialty/higher clinic, and lower clinic are based on one unweighted facility, except for Human Papillomavirus (HPV) vaccination that has zero unweighted facilities. Thus, this table shows a zero on the weighted number of facilities column.

The figures in this table for medium clinic are based on three or less unweighted facilities. Thus, this table shows a zero on the weighted number of facilities column.

³ The figures in this table for the column, Human Papillomavirus (HPV) vaccination, and rows for Private Managing Authority and Harari region are based on five and seven unweighted facilities, respectively. Thus, this table shows a zero on the weighted number of facilities column.

Table 4.4 Guidelines, trained staff, and equipment for child curative care services

Among all facilities offering out-patient curative care services for sick children, the percentage having indicated guidelines, trained staff, and equipment, by background characteristics, Ethiopia SPA 2021–

	Guidelines		Trained staff		Equipment										
Background characteristic	IMNCI	Growth monitoring	IMNCI ¹	Growth monitoring ²	Child scale ³	Infant scale ⁴	Length or height board	Tape for measuring head circum- ference	Thermo- meter	Stetho- scope	Growth chart	Timer	Tape for measuring MUAC	out-patient curative care for sick children	
Facility type															
Referral hospital	29	36	18	18	82	82	100	96	100	100	64	100	79	2	
General hospital	36	40	16	16	90	82	95	92	98	100	62	100	72	7	
Primary hospital	45	45	8	12	75	77	92	89	99	99	76	98	81	15	
Health centre	92	73	30	37	87	73	89	83	98	98	78	97	89	179	
Health post	74	63	15	14	77	50	44	63	90	67	70	85	89	665	
Specialty/higher clinic	17	3	43	16	99	36	55	100	100	100	30	100	33	5	
Medium clinic	11	4	1	4	58	36	65	70	100	100	3	93	7	71	
Lower clinic	4	1	0	0	36	14	47	53	100	99	0	91	2	90	
Managing authority															
Public	77	65	18	19	79	55	54	68	92	74	72	87	89	862	
Private	8	3	2	3	48	26	56	63	100	100	5	93	8	173	
Region															
Afar	64	39	46	43	86	50	74	61	96	87	46	80	58	18	
Amhara	64	54	24	21	82	49	56	74	100	82	69	90	77	208	
Oromia	70	55	8	13	72	43	52	78	91	83	55	93	73	381	
Somali	33	39	31	34	82	31	67	72	96	91	74	79	86	67	
Benishangul Gumuz	32	46	35	34	85	69	55	39	95	86	43	99	56	22	
SNNP	77	65	12	9	65	61	48	51	92	67	68	80	81	249	
Sidama	63	50	17	14	88	76	50	40	68	52	59	98	82	44	
Gambela	42	38	8	12	54	38	62	35	100	79	31	96	59	15	
Harari	66	66	55	54	80	56	64	63	85	94	59	100	76	3	
Addis Ababa	46	23	11	14	64	62	82	77	100	100	28	100	28	21	
Dire Dawa	50	39	3	18	71	51	74	70	91	100	37	98	69	4	
Urban/rural															
Urban	40	30	15	14	70	48	66	75	99	95	42	93	51	243	
Rural	74	62	16	17	75	51	51	65	91	74	67	87	83	792	
National	66	54	16	16	74	50	54	67	93	79	61	88	75	1,034	

Note: The indicators presented in this table comprise the guidelines, trained staff, and equipment domains for assessing readiness to provide preventive and curative child health services within the health facility assessment methodology proposed by WHO and USAID (WHO 2012).

At least one interviewed provider of child health services in the facility reported receiving in-service training in Integrated Management of Newborn and Childhood Illness (IMNCI) during the 24 months preceding the survey. Training refers only to in-service training. The training must have involved structured sessions; it does not include individual instruction that a provider might have received during routine supervision.

² At least one interviewed provider of child health services in the facility reported receiving in-service training in growth monitoring during the 24 months preceding the survey. Training refers only to inservice training. The training must have involved structured sessions; it does not include individual instruction that a provider might have received during routine supervision.

³ A scale with gradation of 250 grams or a digital standing scale with gradation of 250 grams or less where an adult can hold a child to be weighed

⁴ A scale with gradation of 100 grams or a digital standing scale with gradation of 100 grams where an adult can hold an infant to be weighed

Table 4.5 Infection control and laboratory diagnostic capacity

Among facilities offering out-patient curative care services for sick children, the percentage with indicated items for infection control observed to be available at the service site on the day of the survey and the percentage having the indicated laboratory diagnostic capacity in the facility, by background characteristics, Ethiopia SPA 2021–22

				Items for infe	ection control				Laborato	ory diagnostic	capacity	
Background		Running	Soap and	Alcohol-based hand	Soap and running water or else alcohol-based hand	Latex	Sharps	Waste			Stool	Number of facilities offering outpatient curative care for sick
characteristic	Soap	water ¹	running water	disinfectant	disinfectant	gloves ²	container	receptacle ³	Haemoglobin⁴	Malaria ⁵	microscopy ⁶	children
Facility type			-					•	-			
Referral hospital	68	71	64	93	100	86	100	82	100	86	86	2
General hospital	75	77	74	92	93	78	87	73	97	91	91	7
Primary hospital	55	59	50	89	91	73	73	66	85	85	85	15
Health centre	34	38	27	70	71	66	81	58	31	83	64	179
Health post	34	27	21	83	84	82	96	35	na	47	na	665
Specialty/higher clinic	99	99	99	100	100	99	81	99	55	52	53	5
Medium clinic	69	72	68	85	95	92	84	70	67	78	83	71
Lower clinic	65	65	60	84	91	98	81	49	na	21	na	90
Managing authority												
Public	35	30	23	80	82	79	93	40	10	55	15	862
Private	69	70	66	86	93	95	81	60	35	48	41	173
Region												
Afar	43	23	16	82	85	85	85	47	12	79	21	18
Amhara	53	46	44	97	98	91	96	50	15	61	25	208
Oromia	40	33	28	80	82	86	88	48	15	43	21	381
Somali	44	39	28	79	82	78	84	66	11	60	7	67
Benishangul Gumuz	39	50	29	55	63	91	98	53	11	83	14	22
SNNP	27	29	19	76	78	70	93	25	7	54	12	249
Sidama	31	36	26	60	60	56	96	27	11	59	18	44
Gambela	25	21	18	85	87	77	75	20	15	79	9	15
Harari	47	50	45	91	91	89	94	46	34	46	36	3
Addis Ababa	91	90	90	82	96	96	84	90	85	95	75	21
Dire Dawa	63	68	56	92	95	94	89	66	49	70	30	4
Urban/rural												
Urban	58	56	51	85	90	89	82	62	37	55	47	243
Rural	35	31	24	80	81	79	94	38	7	54	11	792
National	40	37	30	81	83	81	91	44	14	54	19	1,034

Note: The laboratory diagnostic capacity indicator measures presented in this table comprise the indicators in the diagnostics domain for assessing readiness to provide preventive and curative child health services within the health facility assessment methodology proposed by WHO and USAID (WHO 2012). na = not applicable

¹ Piped water, water in bucket with specially fitted tap, or water in pour pitcher

² Non-latex equivalent gloves are acceptable.

³ Waste receptacle with plastic bin liner

⁴ Facility had functioning equipment and reagents for colorimeter, haemoglobinometer or HemoCue.

⁵ Facility had unexpired malaria rapid diagnostic test kit available somewhere in the facility or a functioning microscope with necessary stains and glass slides to perform malaria microscopy.

⁶ Facility had a functioning microscope with glass slides and formal saline (for concentration method) or normal saline (for direct method) or Lugol's iodine solution.

Table 4.6 Availability of essential and priority medicines and commodities

Among facilities offering out-patient curative care services for sick children, the percentage where indicated essential and priority unexpired medicines to support care for the sick child were observed to be available in the facility on the day of the survey, by background characteristics, Ethiopia SPA 2021–22

				Essential ı	medicines					Priority r	medicines		Number of facilities offering out-
Background characteristic	ORS ¹	Amoxicillin syrup, suspension or dispersible ¹	Cotrimoxazole syrup, suspension or dispersible	Paracetamol syrup or suspension ¹	Vitamin A capsules ¹	Mebendazole/ albendazole	Zinc tablets	Artemisinin combination therapy	Ampicillin powder for injection	Ceftriaxone powder for injection	Gentamycin injection	Benzathine penicillin for injection	patient curative care for sick children
Facility type													
Referral hospital	96	100	100	71	64	89	50	89	64	75	54	39	2
General hospital	91	100	100	79	42	92	52	72	57	89	67	38	7
Primary hospital	96	100	100	81	47	98	62	78	57	91	76	41	15
Health centre	95	100	100	70	77	92	48	78	39	71	62	47	179
Health post	87	89	89	18	67	75	40	45	na	na	16	na	665
Specialty/higher clinic	55	7	7	7	0	7	7	1	na	na	na	na	5
Medium clinic	54	49	49	14	3	14	15	8	na	na	na	na	71
Lower clinic	64	42	42	18	2	19	9	16	na	na	na	na	90
Managing authority													
Public	89	92	92	30	69	79	42	53	9	16	27	11	862
Private	60	na	na	19	3	20	14	13	5	12	16	3	173
Region													
Afar	93	88	88	53	64	76	48	72	13	22	15	13	18
Amhara	88	83	83	40	58	73	32	64	9	19	35	10	208
Oromia	83	83	83	18	61	65	34	33	8	16	26	12	381
Somali	91	95	95	69	77	82	81	69	10	11	37	9	67
Benishangul Gumuz	96	77	77	42	57	58	35	70	4	12	17	5	22
SNNP	80	84	84	18	51	71	33	41	6	11	13	5	249
Sidama	92	88	88	22	73	70	52	45	10	16	23	8	44
Gambela	78	74	74	40	16	64	36	48	5	21	17	6	15
Harari	77	83	83	54	56	71	57	67	4	22	35	12	3
Addis Ababa	68	84	84	37	28	40	22	33	27	37	30	18	21
Dire Dawa	78	76	76	55	58	66	46	56	11	39	39	19	4
Urban/rural													
Urban	72	72	72	33	37	57	35	33	15	28	28	16	243
Rural	88	88	88	27	65	73	38	50	7	12	24	8	792
National	84	84	84	28	58	69	37	46	9	16	25	9	1,034

Note: The essential medicines comprise the medicines and commodities indicated for assessing readiness to provide preventive and curative child health services within the health facility assessment methodology proposed by WHO and USAID (WHO 2012).

ORS = oral rehydration salts

na = not applicable

¹ These medicines and commodities are also in the group of priority medicines for children.

Table 4.7 Guidelines, trained staff, and equipment for vaccination services

Among facilities offering child vaccination services, the percentage having EPI guidelines, trained staff, and basic equipment necessary for vaccination services, by background characteristics, Ethiopia SPA 2021–22

				Equipr	ment		Number of facilities offering
Background			Vaccine	Vaccine carrier	Sharps	Syringes and	child vaccination
characteristic	Guidelines ¹	Trained staff ²	refrigerator	with ice pack3	container	needles4	services
Facility type							
Referral hospital	64	5	91	100	100	100	1
General hospital	73	16	98	95	91	91	5
Primary hospital	67	10	92	96	97	89	10
Health centre	67	28	93	96	93	85	170
Health post	55	20	42	93	96	91	681
Specialty/higher clinic	0	0	100	100	100	100	0 ⁵
Medium clinic	59	0	100	100	100	100	06
Lower clinic	100	100	100	100	100	100	0 ⁵
Managing authority							
Public	58	22	53	94	95	90	865
Private	68	25	97	100	93	93	3
Region							
Afar	54	36	73	100	85	77	12
Amhara	58	33	64	99	100	99	174
Oromia	56	18	45	91	94	86	336
Somali	59	50	80	93	89	90	63
Benishangul Gumuz	94	34	89	94	100	99	19
SNNP	56	9	44	93	95	90	204
Sidama	49	8	40	95	99	86	40
Gambela	53	18	74	100	94	75	9
Harari	81	64	86	100	100	96	2
Addis Ababa	94	9	96	100	100	96	6
Dire Dawa	75	16	73	100	94	90	3
Urban/rural							
Urban	54	26	70	93	97	95	119
Rural	58	21	50	94	95	89	750
National	58	22	53	94	95	90	868

Note: The indicators presented in this table comprise those included as part of the staff, training, and equipment domains for assessing readiness to provide routine child vaccination services within the health facility assessment methodology proposed by WHO and USAID (WHO 2012).

1 National guidelines for the Expanded Programme on Immunisation (EPI) or other guidelines for immunisations

2 At least one interviewed provider of child vaccination services in the facility reported receiving in-service training in EPI during the 24 months preceding the survey. Training refers only to in-service training. The training must have involved structured sessions; it does not include individual instruction that a provider might have received during requires expensively. might have received during routine supervision.

³ If facility reports that it purchases ice for use with the vaccine carriers, this was accepted in place of ice packs.

Single-use standard disposable syringes with needles or auto-disable syringes with needles

of facilities column.

⁶ The figures in this table for medium clinic are based on three unweighted facilities. Thus, this table shows a zero on the weighted number of facilities column.

Table 4.8 Availability of vaccines

Among facilities that offer child vaccination services and routinely store vaccines at the facility, the percentage having unexpired indicated vaccines observed on the day of the survey, by background characteristics, Ethiopia SPA 2021–22

		Percenta		s offering child vac e the following vac			/accines		Number of facilities offering child
Background characteristic	Pentavalent ¹	Oral polio vaccine	Measles vaccine	All three vaccines Penta+Polio+ Measles ²	BCG vaccine	Pneumo- coccal conjugate vaccine	Tetanus Toxoid vaccine	All basic child vaccines ³	vaccination services and storing vaccines
Facility type									
Referral hospital	100	95	95	89	100	100	89	79	1
General hospital	100	97	96	94	96	99	100	94	5
Primary hospital	98	94	96	91	96	97	98	88	10
Health centre	98	94	98	92	97	97	95	85	166
Health post Specialty/higher	85	81	83	76	77	85	82	69	292
clinic	100	100	100	100	100	100	100	100	04
Medium clinic	100	100	100	100	100	100	100	100	05
Lower clinic	100	100	100	100	100	100	100	100	0^{4}
Managing authority									
Public	90	86	89	82	85	90	87	75	472
Private	100	100	100	100	100	100	100	100	2
Region									
Afar	84	83	76	75	74	82	74	63	9
Amhara	91	91	91	91	90	89	90	87	107
Oromia	89	81	88	80	84	89	82	73	164
Somali	95	90	90	86	84	86	91	79	45
Benishangul Gumuz	100	94	87	81	75	100	93	74	16
SNNP	85	84	86	73	81	91	90	68	99
Sidama	100	84	100	84	93	91	93	75	16
Gambela	92	91	85	84	92	90	77	68	8
Harari	90	84	96	78	86	96	80	68	2
Addis Ababa	100	100	98	98	99	100	100	98	6
Dire Dawa	96	96	92	92	92	96	85	85	2
Urban/rural									
Urban	99	89	99	87	99	100	99	86	85
Rural	88	85	86	81	82	87	84	73	390
National	90	86	89	82	85	90	87	76	475

Note: The measures presented in this table comprise the indicators included as part of the medicines and commodities domain for assessing readiness to provide routine child vaccination services within the health facility assessment methodology proposed by WHO and USAID (WHO 2012).

¹ Pentavalent = DPT + hepatitis B + haemophilus influenza B

³ At least one unexpired vial or ampoule each of pentavalent (DPT+HepB+HiB) vaccine, oral polio vaccine and measles vaccine with relevant diluents available ³ At least one unexpired vial or ampoule each of pentavalent vaccine, oral polio vaccine, measles vaccine, BCG vaccine, pneumococcal conjugate vaccine and tetanus toxoid vaccine with relevant diluents ⁴ The figures in this table for specialty clinic/higher clinic, and lower clinic are based on one unweighted facility. Thus, this table shows a zero on the weighted

number of facilities column.

⁵ The figures in this table for medium clinic are based on two unweighted facilities. Thus, this table shows a zero on the weighted number of facilities column.

Table 4.9 Infection control for vaccination services

Among facilities offering child vaccination services, the percentage with indicated items for infection control observed to be available at the service site on the day of the survey, by background characteristics, Ethiopia SPA 2021–22

	Perd	centage of facili	ties offering child	vaccination s	ervices that have i	ndicated item	s for infection o	control	
Background characteristic	Soap	Running water ¹	Soap and running water	Alcohol- based hand disinfectant	Soap and running water or else alcohol-based hand disinfectant	Latex gloves ²	Sharps container	Waste receptacle ³	Number of facilities offering child vaccination services
Facility type									
Referral hospital	73	77	73	91	100	82	100	95	1
General hospital	61	63	55	90	90	73	91	70	5
Primary hospital	49	55	44	90	91	73	97	62	10
Health centre	36	37	30	71	73	69	93	58	170
Health post	36	29	23	82	83	83	96	38	681
Specialty/higher clinic	100	100	100	100	100	100	100	100	0^{4}
Medium clinic	100	100	100	100	100	100	100	100	05
Lower clinic	100	100	100	100	100	100	100	0	0^4
Managing authority									
Public	36	31	24	80	81	80	95	42	865
Private	93	93	93	98	98	89	93	76	3
Region									
Afar	31	15	6	94	96	80	85	56	12
Amhara	49	36	36	98	98	91	100	48	174
Oromia	40	31	25	81	82	85	94	48	336
Somali	45	44	35	71	77	79	89	65	63
Benishangul Gumuz	37	43	23	56	62	88	100	48	19
SNNP	17	21	12	72	74	68	95	23	204
Sidama	28	31	22	55	55	54	99	22	40
Gambela	20	19	13	84	84	68	94	22	9
Harari	69	73	67	90	90	94	100	54	2
Addis Ababa	73	66	61	94	98	89	100	82	6
Dire Dawa	58	66	53	93	96	87	94	64	3
Urban/rural									
Urban	47	37	33	90	90	86	97	65	119
Rural	35	30	23	78	80	79	95	39	750
National	36	31	25	80	82	80	95	42	868

Piped water, water in bucket with specially fitted tap, or water in pour pitcher Non-latex equivalent gloves are acceptable.

Notificate equivalent groups are properties of the state facilities column.

The figures in this table for medium clinic are based on three unweighted facilities. Thus, this table shows a zero on the weighted number of facilities column.

Table 4.10.1 Assessments, examinations, and treatments for sick children

Among sick children whose consultations with a provider were observed, the percentage for whom the indicated assessment, examination, or intervention was a component of the consultation, by components of consultation and facility type, Ethiopia SPA 2021–22

				Facilit	y type				Managin	g authority	Urbar	n/rural	
	Referral	General	Primary	Health	Health	Specialty/	Medium	Lower					<u>-</u> '
Components of consultation	hospital	hospital	hospital	centre	post	higher clinic	clinic	clinic	Public	Private	Urban	Rural	National
Qualification of provider													
Generalist general practitioner, medical specialist	93	93	78	3	0	60	18	0	12	17	22	5	13
Health officer, integrated emergency surgical officer													
(IESO)	1	2	8	27	0	4	62	22	21	40	30	22	25
Nurse or midwife (BSc, public health or specialised)	3	3	10	23	1	35	11	5	18	9	23	9	16
Nurse or midwife (diploma)	0	1	4	46	15	0	9	73	37	34	23	48	36
Health extension worker	0	0	0	0	84	0	0	0	12	0	2	15	9
Other	3	0	0	1	0	0	0	0	1	0	0	1	1
History: assessment of general danger signs													
Inability to eat or drink anything	18	30	28	29	9	24	26	35	26	29	28	26	27
Vomiting everything	32	37	36	32	11	23	33	51	29	41	35	30	32
Convulsions	7	7	6	7	1	9	5	4	6	5	5	6	6
All general danger signs	4	5	5	5	0	8	2	3	4	3	3	5	4
None of the above	62	53	55	57	84	74	60	46	61	54	56	62	59
History: assessment of main symptom													
Cough or difficulty breathing	60	67	65	69	48	76	78	72	66	74	71	66	68
Diarrhoea	43	47	48	54	48	49	44	55	52	49	51	52	51
Fever	60	73	70	77	57	81	82	77	73	79	77	73	75
All three main symptoms ¹	25	29	32	36	16	34	33	40	32	36	34	32	33
Ear pain or discharge from ear	13	15	14	20	25	17	15	11	20	14	16	20	18
All 3 main symptoms plus ear pain/discharge	7	9	9	14	12	17	10	6	13	8	10	13	12
None of the symptoms	16	10	10	6	13	3	3	3	7	4	6	7	7
History: other assessment													
Asked about mother's HIV status	5	5	4	12	10	0	1	0	10	1	8	8	8
Asked about TB disease in any parent in last 5													
years	11	7	6	6	5	0	6	6	6	6	7	5	6
Asked about 2 or more episodes of diarrhoea in													
child .	6	5	5	7	10	0	5	2	7	4	6	6	6
Asked about severe pneumonia	6	8	5	8	3	0	9	2	7	6	6	6	6
Asked about severe disease	4	5	2	2	0	0	1	0	2	1	2	2	2

Continued...

Table 4.10.1—Continued

				Facilit	y type				Managin	g authority	Urba	n/rural	
Components of consultation	Referral hospital	General hospital	Primary hospital	Health centre	Health post	Specialty/ higher clinic	Medium clinic	Lower clinic	Public	Private	Urban	Rural	National
Physical examination													
Weighted child	74	51	60	61	48	25	34	12	59	26	51	50	50
Plotted weight on growth chart	22	8	13	18	7	21	5	0	16	4	17	10	13
Took child's temperature with thermometer ²	96	85	87	82	79	76	79	68	82	75	81	79	80
Felt the child for fever or body hotness	25	27	25	25	15	66	28	41	24	35	30	24	27
Any assessment of temperature	96	87	88	87	86	100	86	85	87	87	89	85	87
Counted respiration (breaths) for 60 seconds	47	37	38	39	27	59	51	38	38	45	41	38	40
Listened to chest with stethoscope or counted pulse	66	59	54	19	0	36	34	7	21	25	28	16	22
Checked skin turgor for dehydration	20	19	21	19	16	31	20	17	19	19	20	18	19
Checked for pallor by looking at palms	6	13	9	8	6	52	4	1	8	6	7	8	7
Checked for pallor by looking at conjunctiva	15	19	20	9	7	56	8	5	10	10	11	8	10
Looked into child's mouth	27	32	32	25	25	58	49	39	26	46	38	24	31
Checked for neck stiffness	5	6	4	4	0	20	2	1	4	3	5	2	4
Looked in child's ear	7	15	10	9	2	21	10	7	8	11	10	7	9
Felt behind child's ears for tenderness	6	9	9	6	3	21	7	3	5	7	7	5	6
Undressed child for examination	28	27	16	12	3	34	4	6	12	8	13	9	11
Pressed both feet to check for oedema	10	6	5	4	2	4	1	3	4	3	5	3	4
Checked for enlarged lymph nodes in 2 or more													
sites	6	9	4	3	0	21	4	1	3	4	4	2	3
Essential advice to caretaker													
Give extra fluids to child	26	17	20	28	25	57	25	14	26	22	28	23	25
Continue feeding child	23	21	21	28	21	57	17	17	26	19	26	23	25
Symptoms requiring immediate return	12	13	17	14	4	21	13	2	13	9	13	10	12
Number of sick child observations	59	112	208	2,100	385	49	447	382	2,810	932	1,771	1,971	3,742

Note: Five children were provided services by a health surveillance assistant and are excluded from that panel of the table.

1 Cough or difficulty breathing, diarrhoea, and fever

2 Either the provider or another health worker in the facility was observed taking the child's temperature or the facility had a system whereby all sick children had their temperature taken before being seen.

Table 4.10.2 Assessments, examinations and treatments for sick children

Among sick children whose consultations with a provider were observed, the percentage for whom the indicated assessment, examination, or intervention was a component of the consultation, by component of consultation and region, Ethiopia SPA 2021–22

						Region						
-					Benishangul							
Components of consultation	Afar	Amhara	Oromia	Somali	Gumuz	SNNP	Sidama	Gambela	Harari	Addis Ababa	Dire Dawa	National
Qualification of provider												
Generalist general practitioner, medical specialist	13	16	9	16	4	10	26	11	54	35	34	13
Health officer, integrated emergency surgical officer (IESO)	18	10	31	22	9	33	14	27	8	36	19	25
Nurse or midwife (BSc, public health or specialised)	15	27	14	15	4	8	12	0	9	25	24	16
Nurse or midwife (diploma)	45	38	42	9	52	36	24	51	23	5	21	36
Health extension worker	9	6	4	38	31	13	24	10	6	0	2	9
Other	0	3	0	0	0	0	0	0	0	0	0	1
History: assessment of general danger signs												
Inability to eat or drink anything	16	21	31	11	37	27	15	30	7	37	36	27
Vomiting everything	24	28	34	26	34	31	30	38	28	41	32	32
Convulsions	4	6	6	3	4	5	5	4	2	11	3	6
All general danger signs	4	5	3	1	4	4	1	4	1	6	1	4
None of the above	69	66	55	68	56	62	63	58	71	48	54	59
History: assessment of main symptom												
Cough or difficulty breathing	56	56	75	49	87	71	54	60	50	77	56	68
Diarrhoea	42	55	54	37	82	48	32	46	48	42	36	51
Fever	74	67	81	67	92	72	63	86	47	71	57	75
All three main symptoms ¹	16	26	42	6	72	30	14	31	6	30	17	33
Ear pain or discharge from ear	11	12	21	4	61	18	12	18	3	21	12	18
All 3 main symptoms plus ear pain/discharge	3	8	13	1	57	11	7	12	1	13	4	12
None of the symptoms	3	6	6	7	1	7	13	4	15	8	15	7
History: other assessment												
Asked about mother's HIV status	1	5	6	0	47	12	3	7	0	14	1	8
Asked about TB disease in any parent in last 5 years	1	4	6	1	37	7	1	1	0	8	1	6
Asked about 2 or more episodes of diarrhoea in child	29	9	4	2	4	8	3	5	2	8	1	6
Asked about severe pneumonia	3	6	7	1	1	8	3	2	2	9	0	6
Asked about severe disease	1	1	1	0	1	2	3	0	1	5	0	2

Continued...

Table 4.10.2—Continued

						Region						
					Benishangul							
Components of consultation	Afar	Amhara	Oromia	Somali	Gumuz	SNNP	Sidama	Gambela	Harari	Addis Ababa	Dire Dawa	National
Physical examination												
Weighted child	47	59	48	45	81	51	46	47	50	34	44	50
Plotted weight on growth chart	13	18	17	2	2	4	9	3	10	11	1	13
Took child's temperature with thermometer ²	81	89	75	86	98	76	65	83	75	92	63	80
Felt the child for fever or body hotness	30	30	25	32	25	22	26	29	31	31	41	27
Any assessment of temperature	88	92	83	90	99	86	76	92	79	93	73	87
Counted respiration (breaths) for 60 seconds	29	37	47	41	56	26	29	16	21	45	29	40
Listened to chest with stethoscope or counted pulse	14	23	26	11	7	15	16	6	38	25	21	22
Checked skin turgor for dehydration	22	26	17	34	12	16	12	11	30	8	11	19
Checked for pallor by looking at palms	9	15	4	8	10	5	7	4	5	8	8	7
Checked for pallor by looking at conjunctiva	7	11	6	34	10	11	6	13	23	12	11	10
Looked into child's mouth	27	31	27	60	27	28	31	16	37	44	33	31
Checked for neck stiffness	5	7	2	3	5	1	2	1	3	7	3	4
Looked in child's ear	9	11	6	5	19	8	8	7	7	20	13	9
Felt behind child's ears for tenderness	10	9	3	5	9	4	5	3	7	15	8	6
Undressed child for examination	5	21	10	1	1	6	7	3	21	13	10	11
Pressed both feet to check for oedema	6	7	1	5	6	3	9	4	7	4	5	4
Checked for enlarged lymph nodes in 2 or more sites	2	4	2	3	0	3	3	2	5	10	5	3
Essential advice to caretaker												
Give extra fluids to child	21	38	18	31	20	24	16	20	16	40	21	25
Continue feeding child	16	37	20	33	14	19	15	16	22	30	19	25
Symptoms requiring immediate return	4	24	5	9	2	13	11	11	7	24	8	12
Number of sick child observations	80	762	1,575	189	98	578	89	78	18	244	29	3,742

¹ Cough or difficulty breathing, diarrhoea, and fever ² Either the provider or another health worker in the facility was observed taking the child's temperature or the facility had a system whereby all sick children had their temperature taken before being seen.

Table 4.11 Assessments, examinations, and treatment for sick children, classified by diagnosis or major symptoms

Among sick children whose consultations with a provider were observed, the percentage diagnosed with specific illnesses or the symptoms for which the indicated IMCI assessment, physical examination, and/or treatment was provided, by components of consultation, Ethiopia SPA 2021-22

			Respiratory illness			Febrile illness		Gastro-intes	tinal illnoss			
	Severe		Bronchial spasm/	Cough or other upper respiratory		replie iiiless			Any diarrhoea with	-		All observed
Components of consultation	pneumonia	Pneumonia	asthma	illness	Fever	Measles	Malaria ⁴	dehydration	dehydration	Ear infection	Malnutrition	children
IMCI assessment												
3 main symptoms ¹	97	100	100	99	100	100	100	100	99	78	69	92
3 general danger signs ²	62	42	22	44	28	35	44	41	67	20	40	41
Current eating or drinking habits	34	20	2	17	19	35	16	32	52	9	26	20
Caretaker advised to continue feeding and												
to increase fluid intake	14	13	0	16	12	0	6	41	63	11	27	16
Physical exam												
Temperature	78	87	98	92	94	100	88	93	94	90	92	87
Respiratory rate	50	63	46	59	59	100	29	46	56	34	40	46
Dehydration	16	10	35	12	18	0	13	73	66	10	18	19
Anaemia	18	12	4	10	36	36	22	10	17	9	14	13
Ear (looked in ear/felt behind ear)	15	5	2	10	14	0	14	5	11	64	11	9
Oedema	4	1	0	1	13	0	6	5	2	7	12	4
Referred for any laboratory test	20	9	28	11	8	35	32	25	13	3	3	11
Treatment												
Referred outside or admitted	21	0	0	1	9	0	3	0	1	1	5	3
Any antibiotic	58	94	93	85	59	29	29	86	88	91	53	73
Injectable antibiotic	11	0	1	0	0	0	0	0	0	0	2	0
Oral antibiotic	49	94	92	85	59	29	29	86	88	90	52	72
Any antimalarial	6	2	1	2	2	0	81	0	2	0	0	3
ÁCT	6	1	1	1	2	0	64	0	1	0	0	2
Oral non-ACT	0	1	0	1	0	0	14	0	1	0	0	1
Injectable Artesunate	0	0	0	0	0	0	4	0	0	0	0	0
Quinine	0	0	0	0	0	0	4	0	0	0	0	0
Oral bronchodilator	1	0	41	1	0	0	0	0	0	0	0	0
Oral medication for symptomatic treatment	48	54	34	48	64	65	52	28	34	35	18	38
Oral rehydration (ORS)	8	10	33	10	14	29	15	80	88	8	22	20
Home ORT (plan A) with zinc	0	3	20	4	3	29	7	28	46	1	7	7
Intravenous fluid	1	0	0	0	0	0	0	0	18	0	2	0
Zinc	7	5	13	8	12	Õ	10	42	42	7	10	13
Described signs or symptoms requiring	•	· ·	.0	•		· ·		:=		•	. •	. 0
immediate return	8	10	15	15	22	0	7	14	46	9	10	12
Discussed follow-up visit	17	27	42	23	35	Ö	27	36	26	33	33	26
Number of children ³	35	968	29	841	151	1	115	193	52	137	159	3,742

ACT = artemisinin combination therapy

¹ The three IMCI main symptoms are cough/difficulty breathing, diarrhoea, and fever. ² The three IMCI general danger signs are inability to eat/drink anything, vomiting everything, and febrile convulsion.

³ A child may be classified under more than one diagnosis; therefore, the numbers in the individual columns may add to more than the total number of observed children.

⁴ Malaria reflects the provider-reported diagnosis, which may have been based on rapid diagnostic test (RDT), microscopy, or clinical diagnosis. The interviewing team does not verify this information.

Table 4.12.1 Feedback from caretakers of observed sick children on service problems—Facility type

Among interviewed caretakers of sick children, the percentage who considered specific service issues to be major problems for them on the day of the visit, by facility type and client service issues, Ethiopia SPA 2021–22

				Facili	ty type				Managin	g authority	Urba	n/rural	
Client service issue	Referral hospital	General hospital	Primary hospital	Health centre	Health post	Specialty/ higher clinic	Medium clinic	Lower	Public	Private	Urban	Rural	National
Poor behaviour/attitude of provider	6	2	1	4	0	0	0	0	1	0	2	2	2
Poor behaviour/attitude of provider	0	3	1	4	0	0	0	0	4	0	3	3	3
Insufficient explanation about child's illness	/	6	3	.5	4	0	1	3	5	1	3	5	4
Long wait to see provider	29	10	14	12	2	4	3	2	11	2	10	8	9
Not able to discuss problems	7	4	3	6	3	0	1	2	5	1	3	5	4
Medicines not available in facility	15	11	11	14	35	29	13	7	17	10	12	18	15
Facility open limited days	1	2	3	6	20	0	1	0	7	0	4	7	6
Facility open limited hours	8	3	5	7	20	14	1	0	8	1	5	8	7
Facility not clean	3	4	2	7	13	0	1	0	8	0	5	6	6
Services costly	3	8	3	4	0	19	12	5	4	10	7	3	5
Insufficient visual privacy	4	3	1	3	3	0		Ô	3	0	2	2	2
Insufficient auditory privacy	4	3	2	4	4	7	Ö	Ö	4	1	3	3	3
Number of interviewed caretakers of sick children	59	112	208	2,100	385	49	447	382	2,810	932	1,771	1,971	3,742

Table 4.12.2 Feedback from caretakers of observed sick children on service problems—Region

Among interviewed caretakers of sick children, the percentages who considered specific service issues to be major problems for them on the day of the visit, by region and client service issue, Ethiopia SPA 2021–22

						Region						
					Benishangul							
Client service issue	Afar	Amhara	Oromia	Somali	Gumuz	SNNP	Sidama	Gambela	Harari	Addis Ababa	Dire Dawa	National
Poor behaviour/attitude of provider	1	3	4	1	0	1	1	1	5	2	3	3
Insufficient explanation about child's illness	8	3	5	9	0	2	4	1	3	1	4	4
Long wait to see provider	8	10	10	2	1	7	10	6	13	16	7	9
Not able to discuss problems	7	3	5	6	0	3	7	1	4	1	4	4
Medicines not available in facility	22	9	11	49	15	24	6	7	26	21	4	15
Facility open limited days	7	3	3	41	0	7	1	4	13	1	3	6
Facility open limited hours	9	4	4	43	1	9	3	3	14	4	4	7
Facility not clean	5	3	6	28	0	6	1	3	13	2	3	6
Services costly	8	6	5	1	1	7	6	2	2	7	4	5
Insufficient visual privacy	0	1	3	10	0	0	5	2	2	1	3	2
Insufficient auditory privacy	0	4	3	19	0	0	1	1	3	1	3	3
Number of interviewed caretakers of sick												
children	80	762	1,575	189	98	578	89	78	18	244	29	3,742

Table 4.13 Supportive management for providers of child health services

Among interviewed child health service providers, the percentage who report receiving training related to their work and personal supervision during the specified time periods, by background characteristics, Ethiopia SPA 2021–22

	of interviewed p	roviders who		
Background characteristic	Training related to child health during the 24 months preceding the	Personal supervision during the 6 months preceding the	Training related to child health during the 24 months and personal supervision during the 6 months preceding the	Number of interviewed
Characteristic	survey ¹	survey ²	survey	providers
Facility type Referral hospital General hospital Primary hospital Health centre Health post Specialty/higher clinic Medium clinic Lower clinic	13 16 12 21 33 25 8 3	49 57 53 67 75 45 72 69	7 11 7 15 23 12 6 3	63 194 364 1,942 1,782 18 263 245
Managing authority				
Public Private	25 7	69 69	17 5	4,244 628
Region				
Afar Amhara Oromia Somali Benishangul Gumuz SNNP Sidama Gambela Harari Addis Ababa Dire Dawa Urban/rural Urban Rural	37 35 18 36 31 16 21 25 39 18 33	56 65 70 64 69 64 83 56 79 80 85	23 22 12 23 29 11 20 17 32 15 31	74 888 1,816 261 122 1,039 234 66 27 311 35
National	26 23	69	16	,
Inational	۷3	69	10	4,872

¹ Training refers only to in-service training. The training must be structured sessions; it does not include individual instruction that a provider might have received during routine supervision.
² Personal supervision refers to any form of technical support or supervision from a facility-based supervisor or from a visiting supervisor. It may include, but is not limited to, review of records and observation of work, with or without any feedback to the health worker.

Table 4.14 Training for child health services providers

Among interviewed child health services providers, the percentage who reported receiving in-service training on topics related to child health during the specified period before the survey, by background characteristics, Ethiopia SPA 2021–22

	Percentage of providers of child health services who reported that they received in-service training on:														
	EPI/co	ld chain	IN	/ICI	Malaria	diagnosis	Malaria	treatment	А	ıRI	Diarrhoea diagnosis or treatment		Paediatric ART		
Background characteristic	During the past 24 months	At any time	During the past 24 months	At any time	During the past 24 months	At any time	During the past 24 months	At any time	During the past 24 months	At any time	During the past 24 months	At any time	During the past 24 months	At any time	Number of interviewed providers ⁴
Facility type															pro moono
Referral hospital	2	7	3	8	2	12	2	9	1	7	1	6	0	5	63
General hospital	4	15	3	14	5	15	4	14	3	11	2	13	2	10	194
Primary hospital	3	9	2	10	5	14	4	13	2	9	2	9	1	6	364
Health centre	7	18	7	23	10	25	10	24	6	16	6	19	2	7	1,942
Health post	19	62	14	58	23	57	20	51	11	44	14	56	2	8	1,782
Specialty/higher clinic	25	49	25	66	25	51	25	49	25	51	25	51	0	37	18
Medium clinic	0	18	0	20	5	31	3	23	0	15	2	23	2	10	263
Lower clinic	0	9	0	11	1	18	0	18	0	8	0	6	0	2	245
Managing authority															
Public	12	36	10	36	15	37	13	34	7	27	9	33	2	7	4,244
Private	1	15	1	18	4	25	3	21	1	14	2	17	1	9	628
Region															
Afar	21	33	26	35	30	40	27	36	15	25	25	35	2	6	74
Amhara	21	43	16	44	23	46	22	42	13	30	16	38	1	10	888
Oromia	8	32	4	32	8	33	7	30	3	25	4	30	2	5	1,816
Somali	25	45	16	29	22	37	18	36	16	32	15	32	5	12	261
Benishangul Gumuz	16	34	18	36	26	47	26	45	16	33	18	34	9	21	122
SNNP	5	28	7	34	12	33	9	31	5	23	6	31	1	8	1,039
Sidama	4	29	6	31	18	36	13	28	3	21	5	25	2	5	234
Gambela	6	28	6	29	14	46	13	42	5	27	7	33	2	4	66
Harari	19	38	19	38	27	42	27	40	16	29	18	35	10	19	27
Addis Ababa	4	19 19	5 1	21 18	5 22	19 44	4 17	15 38	3 1	14 18	5	21 22	3 0	6 4	311 35
Dire Dawa	4	19	1	18	22	44	17	38	1	18	1	22	Ü	4	35
Urban/rural															
Urban	6	20	6	22	8	25	7	21	5	17	6	20	2	7	1,732
Rural	13	40	10	40	16	42	15	38	8	30	10	37	2	7	3,140
National	10	33	9	34	13	36	12	32	7	25	8	31	2	7	4,872

EPI = expanded programme on immunisation IMCI = integrated management of childhood illness ARI = acute respiratory infection

Key Findings

- The proportion of facilities that offer any family planning (FP) service was 90%; modern methods of FP account for 84%.
- Health facilities that offered at least two types of temporary, modern FP methods account for 89%.
- About 90% of health facilities offer FP services for 5 or more days per week.
- Among the health facilities that provide FP services, 69% reported having every method available on the day of the survey.
- The most commonly offered short-acting, modern FP method is the 3-month progestin-only injectable (83%), followed by combination oral contraceptive pills (82%).
- Fifty-seven percent of facilities that offer any modern FP have guidelines on FP, 27% have staff trained on FP, and 52% have samples of FP methods available.
- Soap, running water, or alcohol-based hand washing antiseptics are available in 85% of facilities that offer any modern FP method.
- During history taking in the FP service, the service providers asked age, history of any pregnancy, and regularity of menstrual cycle in 45%, 92%, and 29% of health facilities, respectively.
- During observation, 43% of first-visit FP clients had their blood pressure checked and 44% had their weight measured on the day of the survey.
- Seventy-seven percent of first-visit FP counselling sessions in health facilities were conducted under conditions that assured visual privacy, and 73% took place under conditions that ensured auditory privacy.
- Assessment of a client's medical history was not common in surveyed facilities; providers asked only 9% of clients about any chronic illnesses.
- Only 5% of FP clients considered unavailability of FP commodities in the facility as a major problem, which was slightly higher at health posts (8%) and public health facilities (6%).
- Eighteen percent of providers reported receiving training on FP during the 24 months before the survey.
- Regarding clients' knowledge, 95% of clients responded correctly about how often they take any pill, and 99% correctly answered questions about how long progestin injectable protects from pregnancy.
- Supervision of FP providers is more common than training, with 70% of providers in facilities receiving supervision during the 6 months before the survey.

5.1 FAMILY PLANNING SERVICES IN ETHIOPIA

he modern family planning (FP) services in Ethiopia were pioneered by the Family Guidance Association of Ethiopia (FGAE), which was established in 1966. The Ministry of Health (MoH) also began providing maternal and child health (MCH) and FP services in health facilities. Since 1980, the MoH has further expanded its FP services through cyclic country support programmes by the United Nations Population Fund (UNFPA) and other stakeholders (MoH 2018).

Since the release of the first national FP guideline in 1996, the MoH has worked to expand access to FP information and various FP method options. In addition to the usual facility-based service, the MoH has substantially increased access to FP services through its health extension programme, which has deployed more than 39,878 health extension workers (HEWs) who provide FP information and short-term FP methods such as condoms, contraceptive pills and injectables (Optimizing HEP 2020–2035). The MoH has also introduced an FP service integration guide to expanding access to quality and comprehensive FP service. This includes integration with antenatal care (ANC), labour and delivery, postnatal care (PNC), abortion care, child health, an expanded programme of immunisation (EPI), HIV/AIDS and sexually transmitted infection prevention and control (HIV/STI), adolescent and youth health (AYH) and other health service areas (MoH 2021a; MoH 2021b).

According to Ethiopia's national FP guidelines, the provision of FP services depends upon the integration of services throughout the health care system from the community level to the specialised referral hospitals. The guidelines recommend that FP counselling and services should be available to all clients (outpatient clients, postpartum women, post-abortion women and individuals with special needs), and must have services provided by health workers with contraceptive clinical and counselling skills (MoH 2018).

In Ethiopia, five rounds of demographic and health surveys (EDHS) have been conducted to assess the progress of the health sector goals in the Growth and Transformation Plan (GTP), which is closely aligned with the Sustainable Development Goals (SDG). The 2019 survey found that the use of modern FP has steadily increased over the last 15 years from 14% in 2005 to 41% in 2019 (EMDHS 2019).

In 2021, Ethiopia launched the FP2030 commitment, which is a global plan designed to improve access, utilisation and the quality of FP family services. Through the FP2030 commitments, the Government of Ethiopia aims to decrease the unmet need for FP from the current level of 22% to 17%, and teenage pregnancy among adolescent girls from the current 13% to 3% by 2030.

The FP component of the 2022 ESPA collected information on:

- Availability of FP services: Section 5.2 describes the status of FP service availability (Table 5.1), the frequency of service availability (Table 5.2), FP methods offered (Figure 5.1 and Table 5.3), FP methods provided (Figure 5.1 and Table 5.4), and the availability of FP commodities (Table 5.5).
- **Family planning service readiness:** Section 5.3 details the availability of basic amenities, equipment and infection control processes that reflect the readiness of facilities to provide FP services, including availability of guidelines, trained staff, basic equipment for quality FP services (**Figure 5.2, 5.3** and **Table 5.6**), and items for infection control during FP services (**Figure 5.4** and **Table 5.7**).
- Adherence to standards: Section 5.4 examines the client assessment and counselling, client opinions from exit interviews and clients' knowledge of contraceptive methods (Figure 5.5, 5.6, Tables 5.8, 5.9, 5.10, 5.11 and 5.12).
- Basic management and support system of the FP service: Section 5.5 describes the training status and supervision activities that support quality services (Tables 5.13 and 5.14).

Adolescent health services: Section 5.6 describes the availability of adolescent health services (Table 5.15).

5.2 AVAILABILITY OF FAMILY PLANNING SERVICES

The following definitions are used in this chapter:

- A facility is said to offer a FP method if the facility reports that it provides the method, prescribes the
 method for clients to obtain elsewhere, or counsels clients on the method without making that method
 available to the client in the facility.
- A facility is said to *provide* a FP method if the facility reports that it stocks the method and makes it available to clients when they visit the facility. Thus, these clients can obtain the method without leaving the facility.

Tables 5.1 through **5.5** summarise the availability of FP services, the frequency they are offered among health facilities, specific methods that are provided and the availability of FP commodities.

5.2.1 Contraceptive Method Availability and Method Mix

A facility that offers various FP methods can best meet clients' needs. The methods that can be provided safely with minimal training are pills, injectables and condoms, as well as counselling on the standard days method and periodic abstinence. Safely providing implants, intrauterine contraceptive devices (IUCDs), tubal ligation and vasectomy requires a higher level of skill and a more developed infrastructure.

At the national level, 90% of the health facilities offered any FP method, whereas 84% offered any modern FP method. The majority of the referral hospitals (94%), general hospitals (90%), primary hospitals (96%), health centres (99%) and health posts (94%) offered all FP methods. Only 69% of private facilities offered any FP method, whereas 95% of public facilities (95%) did. The availability of any method of FP service varied by region with 96% in Sidama, 91% in Amhara, 93% in Oromia, 91% in SNNPR, 76% in Harari, 75% in Dire Dawa and 70% in Addis Ababa (**Table 5.1**).

Almost all health centres (99%), most primary hospitals (96%), referral hospitals (94%) and general hospitals (90%), as well as health posts (87%) offered any modern method of FP service. The percentage of facilities that provide permanent FP methods account for the lowest proportion (17%), which varies among facility types and regions with ranges from 78% in referral hospitals to 3% in the specialty/higher clinics, and from 43% in Harari to 3% in the Dire Dawa Region (**Table 5.1**).

5.2.2 Frequency of Availability of Family Planning Services

The national FP service guideline recommends that clients have the right to services that are free of charge or affordable, and are available at convenient times and places (MoH 2018). In addition to various methods, facilities must offer FP services regularly to meet clients' needs.

Among the facilities that offered any FP services, 90% of the health facilities offered FP services five or more days per week, while all referral hospitals and 99% of general hospitals, primary hospitals and health centres offered the services five or more days per week. Only 85% of health posts offered FP services five or more days per week. There were also slight differences among regions in the percentage of health facilities that offered FP services five or more days per week, with ranges from 81% in Benishangul Gumuz to 100% in Dire Dawa (**Table 5.2**).

5.2.3 Family Planning Methods Offered and Provided

Methods of Family Planning Offered

The ESPA 2022 found that the most commonly offered, short-acting modern FP methods in Ethiopian health facilities include the 3-month progestin-only injectable (83%), followed by combined oral contraceptive pills (82%). Implants (74%) and IUCDs (33%) are the most commonly offered long-acting FP methods. Female condoms (6%), tubal ligation (19%) and vasectomy (18%) were the least offered FP methods (**Table 5.3.1**). The emergency contraceptive method is technically not considered a FP method, but as a backup method. Findings from the 2022 ESPA show that 55% of facilities that offer any FP service offer emergency contraception (**Table 5.3.1**). Sixty-two percent of facilities provide counselling on the traditional periodic abstinence method (**Table 5.3.1**).

The ESPA found variation in the specific FP methods offered by the facility types and method mix. For example, combined oral contraceptive pills, progestin-only injectable (3 monthly) and implants are offered in all referral hospitals and 97% in the general hospitals. Progestin-only injectable (3 monthly) is the FP method offered in most health facilities such as referral hospitals (100%), general hospitals (97%), primary hospitals (99%), health posts (82%), specialty clinics (79%), medium clinics (72%) and lower clinics (69%) (**Table 5.3.1**).

In addition, 89% of the health facilities offered at least two modern FP methods with variation among the facility types. Referral hospitals (100%), general hospitals (100%), primary hospitals (100%), health centres (98%), health posts (88%), specialty clinics (79%), medium clinics (76%) and lower clinics (76%) offered at least two modern FP methods to the clients (**Table 5.3.1**).

There is significant variation among the regions in the FP methods that are offered. Progestin-only injectable (3 monthly) is offered predominantly in the health facilities of Afar (95%), Harari (94%), Sidama (91%), Addis Ababa (89%), Oromia (85%) and the Gambela regions (80%). Combined oral contraceptive pills are offered most frequently in health facilities in Amhara (81%), Somali (99%), Benishangul Gumuz (98%), SNNP (86%) and Dire Dawa (79%). More than 40% of the health facilities in Sidama offer permanent FP methods such as tubal ligation (44%) and vasectomy (43%), and in Harari with tubal ligation (57%) and vasectomy (57%). In other regions, the percentage of facilities that offer permanent FP methods is less than 20% (**Table 5.3.2**).

The regions with higher percentages of health facilities that offered at least two modern FP methods are Somali (99%), Benishangul Gumuz (98%), Sidama (94%), Harari (94%), Afar (91%) and SNNP (90%). The regions with lowest percentages of health facilities that offered at least two modern FP methods are Dire Dawa (78%) and Gambela (80%) (**Table 5.3.2**).

Methods of Family Planning Provided

The ESPA assessed if the facilities provide specific FP methods that enabled clients to obtain the method before leaving the facility. The ESPA found that about 82% of the health facilities provided at least two types of modern FP methods to clients, 64% provided clients with at least four types of modern FP methods, 77% provided combined oral contraceptives and progestin-only injectable, followed by implants (67%), male condoms (63%) and progestin-only contraceptive pills (57%). Methods such as tubal ligation (1%), vasectomy (1%), female condoms (2%) and IUCD (17%) were provided to the clients by fewer facilities (**Table 5.4.1**).

The provision of FP methods also varied by facility types and method mix. All referral hospitals (100%) provide progestin-only injectables (3 monthly) and implants. Progestin-only injectable (2 or 3 monthly) is provided in most health facilities such as general hospitals (91%), primary hospitals (97%) and specialty clinics (79%). The combined oral contraceptive pills are provided in health centres (95%), health posts (78%) and lower clinics (63%) (**Table 5.4.1**).

In summary, the proportion of FP methods offered and provided are similar among facilities, which suggests that facilities focus on the FP methods they have in stock to counsel and offer to clients. This is more clearly visible in female condoms (which are not available in most facilities) and permanent FP methods that require a higher level of skill and a more developed infrastructure. **Figure 5.1** shows the comparison of FP methods offered and methods provided.

Percentage of facilities (N=1,046) ■ Methods offered Methods provided 82 83 77 69 66 63 57 33 19 18 17 6 2 1 1 Combined Progestin-Inject-Female **IUCD Implant** Tubal Male Vasecables ligation oral only condom condom tomy contracontraceptive ceptive pills pills

Figure 5.1 Percentages of family planning methods offered and provided among facilities that offer any family planning services

5.2.4 Availability of Family Planning Commodities

Stock-outs of FP methods contribute to the discontinuation and unwillingness to begin contraception. The ESPA assessed the availability of contraceptive methods on the day of the survey among facilities that report providing these FP methods. As shown in **Table 5.5.1**, most facilities that provide FP had stocks of male condoms (95%), Depo Provera injectable (3 monthly) (94%), IUCD (92%) and implants (91%). Female condoms (42%) are the least available in stock (**Table 5.5.1**).

Among the health facilities that provide FP services, 69% reported having every method provided by facility on the day of the survey, with 80% in referral hospitals and 66% in health posts (**Table 5.5.1**). Every method provided by the facility was available on the day of the survey at the high proportion of health facilities in Dire Dawa (93%) and the Gambela regions (89%).

5.3 FAMILY PLANNING SERVICE READINESS

5.3.1 Guidelines, Trained Staff and Equipment to Support Quality Family Planning Services

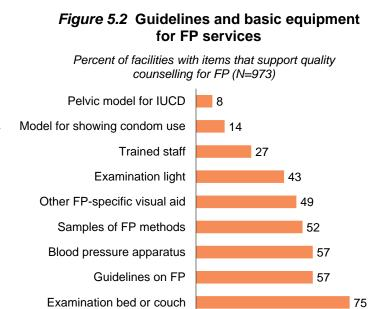
To provide a quality FP service to clients, facilities need all the required equipment, trained staff and standard guidelines. There should be recording tools and guidelines such as individual cards or records, FP guidelines and visual aids for client counselling and education. Since counselling about FP often takes place in a location different from where procedures (such as pelvic examinations and IUCD insertions) are conducted, the conditions for counselling are assessed separately from those for procedures. **Table 5.6** provides aggregate information on items that support quality counselling by facility type, managing authority and region.

Fifty-seven percent of the assessed facilities that offer any modern FP method have FP guidelines, 27% have staff trained on FP, 57% have a blood pressure apparatus, 43% have examination lights, 75% have an

examination bed or couch, 52% have samples of FP methods available and 8% have a pelvic model for IUCD (**Table 5.6**).

The availability of FP service guidelines varies by facility type, managing authority and region, where it ranges from 83% in referral hospitals to 17% in the specialty/higher clinics, and 58% of public and 48% of private facilities. The availability of FP guidelines was high (76%) in facilities of the Benishangul Gumuz Region, and the lowest (27%) in facilities of the Gambela Region (**Table 5.6**). Specialty/higher clinics have much better-trained staff in FP (65%), while lower clinics have fewer staff trained in FP (18%).

Family planning is often a culturally sensitive issue to discuss with some clients. Counselling clients in locations where they cannot be overheard improves communication and ultimately, the likelihood that the method provided will be suitable for the client. Nationally, 8% of facilities have a pelvic model for IUCD counselling and 14% have a model for condom use (Figure 5.2 and Table 5.6). Visual aids are also crucial in FP counselling. Flip charts or leaflets were available in 49% of the facilities (Table 5.6). The availability of the pelvic model for IUCD varied across regions,



managing authorities and facility types. General hospitals have better availability for a pelvic model for IUCD (41%). Across regions, Addis Ababa had better availability of a pelvic model for IUCD (30%). **Figure 5.2** shows the percent of facilities with items that support quality counselling for FP by facility type.

Forty-nine percent of health facilities have other FP-specific visual aids available to provide for FP counselling; 14% of health facilities have a model for showing condom use, and 52% have samples of FP methods (**Figure 5.2**). Other FP-specific visual aids available to for FP counselling varied across regions, managing authorities and facility type. Referral hospitals have better FP counselling aids (67%). In contrast, lower clinics have a lower counselling activity (35%) (**Table 5.6**).

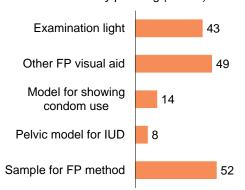
Equipment for Examinations

Unique among modern FP methods, the IUCD requires a pelvic examination before insertion. A physical examination may be helpful to evaluate problems with a method or simply for routine checkups that are unrelated to the use of FP. These examinations require an adequate level of infection control, the infrastructure and items needed to examine the client. Tables 5.6 and Figure 5.3 provide information on the availability of specific items to support quality counselling for family planning.

The ESPA assessed items required for conducting pelvic examinations for FP clients, an examination bed or couch, and an examination light. The most commonly missing item was an examination light,

Figure 5.3 Percent of facilities with items to support quality counselling for family planning

Items to support quality counselling for family planning (N=973)



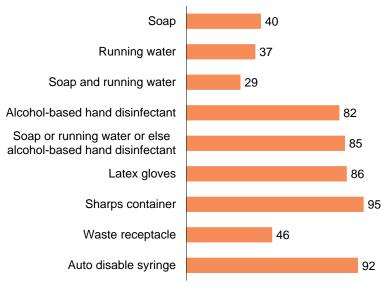
which was available in 43% of facilities, and 100% in the specialty/higher clinics (see Table 5.6).

5.3.2 Infection Prevention

The 2021–22 ESPA assessed the presence of items for infection control in areas where FP procedures, such as pelvic examinations for IUCD insertions and provision of implants and injectables, most often occur. Items assessed for infection control were hand-washing supplies (running water, soap, or hand antiseptics), latex gloves, antiseptic solution, sharps container, waste receptacle and disposable syringes. The availability of these items varied among the health facilities, from sharps container (95%), syringe (92%), latex gloves (86%), alcoholbased hand disinfectant (82%), waste receptacle (46%) and soap and running water (29%). Soap and running water or alcohol-based

Figure 5.4 Availability of items for infection control for examination of family planning clients in facilities, excluding health posts

Percentage of facilities having infection control items in family planning service area (N=973)



hand antiseptics are available in the FP service area in 85% of facilities (Figure 5.4).

All (100%) facilities in Addis Ababa and only 62% of facilities in the Sidama Region had soap and running water or alcohol-based hand antiseptics for infection prevention (**Table 5.7**).

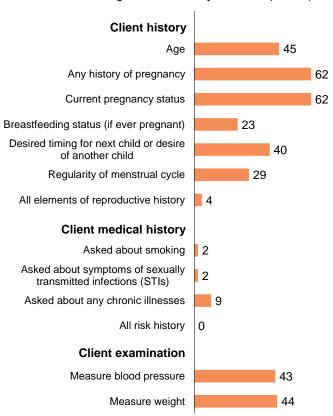
5.4 ADHERENCE TO STANDARDS FOR QUALITY FAMILY PLANNING SERVICE

5.4.1 Client History and Physical Examination for First Visit Female Family Planning Clients

During a FP visit, especially during a client's first visit, providers are expected to elicit information about the client's personal and health history to assist them in making an informed choice about contraceptive use and choice. This involves screening clients for the appropriateness of specific FP methods. During observed FP consultations in health facilities. excluding health posts, providers asked the clients' age at the firstvisit of clients (45%), and about any history of pregnancy in 62% of the first-visit clients. Service providers asked about current pregnancy and regularity of menstrual cycle in 62% and 29% of the facilities during the first FP visit, respectively. However, only service providers in 4% of the health facilities asked all elements of reproductive history (Figure 5.5 and Table 5.8.1).

Figure 5.5 Observed elements of client history-taking for first-visit family planning clients in facilities

Percentage of client history elements (N=563)



Among all facilities, providers asked only 2% of first-visit FP

clients if they had symptoms of STI and 10% about chronic illnesses. Providers asked none of the first-visit clients about their risk history in surveyed facilities (**Table 5.8.1** and **Table 5.8.2**).

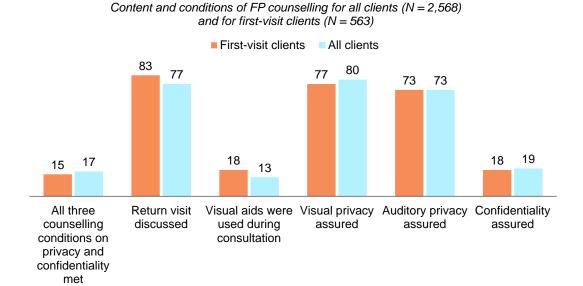
During observation, 43% of first-visit FP clients had their blood pressure checked and 44% had their weight measured on the survey day (**Tables 5.8.1** and **5.8.2**). The blood pressure of all clients visiting the higher clinics and 61% of clients visiting the referral hospitals for FP services was measured (**Tables 5.8.1** and **5.8.2**).

During observations of FP consultation sessions in health posts, 79% of first-visit clients were asked about their age in health posts, 72% were asked about their history of pregnancy, and only 16% of clients were asked about the regularity of their menstrual cycle (**Table 5.8.1** and **Table A-5.8.2**). Only 3% of first-visit FP clients in health posts had their blood pressure measured, while providers weighed 45% of first-visit clients in health posts on the survey day (**Tables 5.8.1** and **5.8.2**).

Ethiopia's national FP guideline states that clients have the right to privacy and confidentiality while receiving services. This includes privacy and confidentiality during counselling, physical examinations and clinical procedures, as well as the staff's handling of clients' medical records and other personal information (FMOH 2018). The 2021–22 ESPA findings show that about 77% of first-visit FP counselling sessions in health facilities were conducted under conditions that assured visual privacy, and 73% took place under conditions that ensured auditory privacy. However, provider assurance of confidentiality in

only 18% of counselling sessions and all three counselling conditions on privacy and confidentiality were met in 15% of first-visit FP counselling sessions in the surveyed facilities. Similarly, 60% of first-visit FP clients in Dire Dawa, followed by 39% in Amhara, met all three counselling conditions of privacy and confidentiality. However, only 4% and 1% in the Gambela Region met all three counselling conditions of privacy and confidentiality. Providers discussed return visits with clients in 83% of the observed sessions. Visual aids were used in 18% of first-visit FP consultations (**Figure 5.6**, **Table 5.9.1**).

Figure 5.6 Percentage of observed family planning consultations on conditions and content of family planning counselling in facilities excluding health posts



Client cards are important in making information available to providers during consultations and in avoiding collecting the same information multiple times. Client cards are also crucial for monitoring FP clients over time. Individual client cards are reviewed by FP providers in 65% of consultations and written during or after 80% of consultations (**Table 5.9.1**).

Providers asked only 6% of first-visit clients in health facilities about their partner's attitude toward FP. The use of condoms to prevent STIs and dual methods to prevent pregnancy and STIs were discussed with only 1% of first-visit clients, and STIs were discussed with 5% of first-visit FP clients (**Table 5.9.1** and **Table 5.9.2**).

The ESPA 2021–22 findings show that about 53% of first-visit FP counselling sessions in health posts were conducted under conditions that assured visual privacy. However, providers confirmed that the auditory privacy of clients was available in only 60% of the counselling sessions. Most providers (96%) in health posts discussed return visits with clients. Only 11% of first-visit clients in health posts were asked about their partner's attitude towards FP. Providers reviewed individual client cards in 35% of consultations and wrote on the cards during or after 80% of consultations conducted in health posts (**Table 5.9.1** and **Table 5.9.2**).

5.4.2 Counselling of Clients

The FP clients who are new or who come for follow-up visits about contraception should receive certain information during their visits. The provider should explain or review with the client how to use the FP method, the possible side effects, actions to take if experiencing any side effects, and when the client should return for a follow-up visit. Among FP clients whose consultations were observed in health facilities, 49% reported that providers discussed concerns about the method, and 33% said that the provider explained or mentioned possible side effects (**Table 5.10.1** and **Table 5.10.2**).

Among FP clients whose consultations were observed in the health posts, 50% reported that providers discussed concerns about the method, and 36% said that the provider explained or mentioned possible side effects (**Table 5.10.1** and **Table 5.10.2**).

5.4.3 Client Feedback from Exit Interviews

Tables 5.11.1 and **5.11.2** provide information on the feedback from FP clients on service problems.

Major Problems

Clients were asked to rate if specific issues posed a significant problem, minor problem, or no problem during the visit. Very few issues were considered as major problems by a small proportion of clients. About 4% of the clients felt that the waiting time to see a provider was a significant problem at the aggregate level, whereas it was 11% and 9% in the general and primary hospitals, respectively. The majority (over 98%) of interviewed FP clients did not consider the cost of service, lack of methods and medicines, the hours that a facility is open, and insufficient visual or auditory privacy to be major problems (**Table 5.11** and **5.11.2**).

5.4.4 Clients' Knowledge of Contraceptive Methods

Knowledge of FP is a prerequisite to obtaining access to and using a suitable contraceptive method promptly and effectively. Interviewers collected information about five modern FP methods: male condom, any pill, the IUCD, progestin injectable and implants at facilities, excluding health posts, whereas three modern FP methods include any pill, progestin injectable and implants at health posts.

Table 5.12 and **Table 5.12** show the percentage of FP clients who received, were prescribed, or were referred for the indicated method and who knew the correct response to questions about the methods by background characteristics.

In all facilities, 95% of clients responded correctly to how often they take any pill. About 99% of FP clients correctly responded to questions about progestin injectable, and stating how long it protects from pregnancy. Knowledge of progesterone injectable is nearly universal among the interviewed clients in Ethiopia, regardless of facility type and region, with the lowest at 93% in the Dire Dawa Region. Similarly, clients in Gambela (77%) were the least to respond correctly to questions about the length of protection from pregnancy from the implant (**Table 5.12**).

5.5 SUPPORTIVE MANAGEMENT FOR PROVIDERS OF FAMILY PLANNING SERVICE

Management practices for supporting quality FP services include proper documentation and record keeping, procedures for user fees, and staff supervision and development. Details on staff training and supervisory activities are provided in **Table 5.13**.

5.5.1 Training

Since the types of contraceptive methods change over time, continual training for providers is essential. Ethiopia's FP guidelines recommend that healthcare providers need knowledge, skills, on-going training and professional development opportunities to remain current in their field and continuously improve the quality of services they deliver (MoH 2011).

Overall, only 18% of providers reported receiving training related to FP during the 24 months before the survey date, while 43% providers who work in specialty/higher clinics reported that they received training during the past 24 months. Providers who work at lower clinics (10%), health centres (16%), referral hospitals (19%), primary hospitals (19%) and health posts (19%) reported that they have received FB training. Thirty-nine percent of providers in Harari and 37% in Afar reported that they have received training related to FP during the past 24 months; 14% of providers in SNNP, 16% in Amhara, 17% in

Sidama and 8% in Oromia reported that they have received FP training during the past 24 months before the survey date. (**Table 5.13**).

There are also small proportions of providers who report receiving training in various topics in the preceding 24 months by topics that ranged from 6% receiving training in FP for HIV clients and post-partum FP to 9% receiving training in FP counselling (**Table 5.14**).

5.5.2 Supervision

Supervising individual staff members helps to promote adherence to standards and identify problems that contribute to poor quality of services. Ethiopia's national FP guideline recommends that health care staff function best in a supportive work environment where supervisors and managers encourage quality improvement and value staff. Such supervision enables staff to perform their tasks well and better meet the needs of their clients (MoH 2011).

Supervision of FP providers is more common than training, with 70% of providers stating that they had received supervision during the past six months before the survey. In addition, regional variations show a range from 85% in the Dire Dawa Region to 56% in Gambela (**Table 5.13**) with training status. Many providers in Dire Dawa (85%), Sidama (83%) and Harari (81%) received supervision on FP during the past six months (**Table 5.13**). Health facilities providers who receive FP supervision varies from 48% in referral hospitals to 71% in lower and medium clinics.

Only 14% of facilities received both FP training during the past 24 months and supportive supervision activities during the previous six months. Additional information on staff supervision is provided in **Table 5.13**.

5.6 ADOLESCENT HEALTH SERVICES

Only 28% of facilities (excluding health posts) offer adolescent health services, guideline and trained provider for adolescent health services both were available in 15 percent of facilities. Referral hospitals and health centres were the highest facility types that offer adolescent health services (both at 47%) and among regions Sidama and Amhara were the highest regions that offer adolescent health services (both at 40%) (**Table 5.15**).

LIST OF TABLES

•	Table 5.1	Availability of family planning services
•	Table 5.2	Frequency of availability of family planning services
•	Table 5.3.1	Methods of family planning offered, by facility type, managing authority and
		location
•	Table 5.3.2	Methods of family planning offered, by region
•	Table 5.4.1	Methods of family planning, by facility type, managing authority and location
•	Table 5.4.2	Methods of family planning, by region
•	Table 5.5.1	Availability of family planning commodities, by facility type, managing authority
		and location
•	Table 5.5.2	Availability of family planning commodities, by region
•	Table 5.6	Guidelines, trained staff and basic equipment for family planning services
•	Table 5.7	Items for infection control during provision of family planning
•	Table 5.8.1	Client history and physical examinations for first-visit female family planning
		clients, by facility type, managing authority and location
•	Table 5.8.2	Client history and physical examinations for first-visit female family planning
		clients, by region
•	Table 5.9.1	Components of counselling and discussions during consultations for female first-
		visit family planning clients, by facility type, managing authority and location
•	Table 5.9.2	Components of counselling and discussions during consultations for female first-
		visit family planning clients, by region
•	Table 5.10.1	Components of counselling and discussions during consultations for all female
		family planning clients, by facility type, managing authority and location
•	Table 5.10.2	Components of counselling and discussions during consultations for all female
		family planning clients, by region
•	Table 5.11.1	Feedback from family planning clients on service problems, by facility type,
		managing authority and location
•	Table 5.11.2	Feedback from family planning clients on service problems, by region
	Table 5 12	Client knowledge about contracentive method

- Client knowledge about contraceptive method
- Table 5.13 Supportive management for providers of family planning services
- **Table 5.14** Training for family planning service providers
- Availability of adolescent health services Table 5.15

Table 5.1 Availability of family planning services

Among all facilities, the percentages that offer methods of family planning, and the percentage that offer any modern family planning, by background characteristics, Ethiopia SPA 2021–22

	١	Methods of fami	ly planning (FF	P)				
	Percentage that offers	Percentage that offers	Percentage that offers	Percentage that offers	- -	5		
	any short- term modern	any long-term modern	counselling	any	Percentage that offer male	Percentage that offers	Darsantana	
Background	method of	method of	on periodic abstinence/	temporary method of	or female	any modern	Percentage that offers	Number of
characteristic	FP ¹	FP ²	rhythm	FP ³	sterilisation ⁴	FP ⁵	any FP ⁶	facilities
Characteristic	I F	I F	IIIyuiiii	I F	Steriiisation	I F	ally i F	lacilities
Facility type								
Referral hospital	94	0	56	94	78	94	94	2
General hospital	90	0	68	90	62	90	90	7
Primary hospital	96	0	70	96	43	96	96	15
Health centre	99	0	67	99	17	99	99	181
Health post	84	2	56	94	18	87	94	755
Specialty/higher clinic	5	0	4	6	3	5	6	7
Medium clinic	58	5	53	73	16	63	73	92
Lower clinic	50	2	42	67	4	55	67	97
Managing authority								
Public	87	2	58	95	19	89	95	960
Private	54	3	47	69	11	58	69	198
Region								
Afar	87	0	51	89	4	87	89	19
Amhara	81	1	46	91	19	86	91	250
Oromia	80	5	53	93	11	85	93	430
Somali	81	0	50	82	13	81	82	74
Benishangul Gumuz	76	Ö	38	77	10	76	77	23
SNNP	84	Ö	68	91	25	85	91	261
Sidama	90	0	85	96	42	90	96	44
Gambela	71	0	70	87	4	71	87	17
Harari	71	0	71	76	43	71	76	4
Addis Ababa	68	0	53	70	22	68	70	33
Dire Dawa	63	3	62	75	3	66	75	5
Urban/rural								
Urban	73	2	50	81	14	76	81	271
Rural	83	2	58	93	19	87	93	887
National	81	2	56	90	17	84	90	1,158

¹ Facility provides, prescribes, or counsels clients on any of the following short-term methods of family planning: contraceptive pills (combined or

progestin-only), Depo Provera injectable (3 monthly), male condom, or female condom.

² Facility provides, prescribes, or counsels clients on any of the following long-term methods of family planning: implants and intrauterine

Facility provides, prescribes, or counsels clients on any of the following temporary methods of family planning: implants and intrauterine contraceptive devices (IUCDs).

Facility provides, prescribes, or counsels clients on any of the following temporary methods of family planning: contraceptive pills (combined or progestin-only), Depo Provera injectable (3 monthly), implants, IUCDs, male condoms, female condoms, or periodic abstinence.

Providers in the facility perform male or female sterilisation or counsel clients on male or female sterilisation.

Facility provides, prescribes, or counsels clients on any of the following: contraceptive pills (combined or progestin-only), Depo Provera injectable (3 monthly), implants, IUCDs, male condoms, female condoms, female sterilisation (tubal ligation), or male sterilisation (vasectomy).

Facility provides, prescribes or counsels clients on any of the following: contraceptive pills (combined or progestin-only), Depo Provera injectable (3 monthly), implants, IUCDs, male condoms, female condoms, female sterilisation, (tubal ligation), male sterilisation (vasectomy), or periodic

⁽³ monthly), implants, IUCDs, male condoms, female condoms, female sterilisation (tubal ligation), male sterilisation (vasectomy), or periodic abstinence.

Table 5.2 Frequency of availability of family planning services

Among facilities that offer any family planning services, the percentages that offer any method on the indicated number of days per week, by background characteristics, Ethiopia SPA 2021–

	Percentag plannin	Number of facilities that offered any family		
Background characteristic	1–2	3–4	5 or more days	planning services
Facility type Referral hospital General hospital Primary hospital Health centre Health post Specialty/higher clinic Medium clinic	0 1 0 1 7 0 3	0 0 0 0 7 0	100 99 99 99 85 100 97	2 7 14 180 711 0 67
Lower clinic Managing authority Public Private	6 1	6 0	100 89 99	910 136
Region Afar Amhara Oromia Somali Benishangul Gumuz SNNP Sidama Gambela Harari Addis Ababa Dire Dawa	0 0 6 3 0 8 10 11 3 8	9 0 4 7 0 11 5 0 3 0	86 100 90 90 94 81 85 89 94 92	17 226 402 60 17 237 43 14 3 23 4
Urban/rural Urban Rural National	1 6 5	2 6 5	97 88 90	219 827 1,046

Note: The unweighted number of specialty/higher clinics that offer any family planning services is five. When the weights are applied in this table, this figure becomes zero.

¹ Includes services for contraceptive pills (combined or progestin-only), injectables (combined or progestin-only), implants, intrauterine contraceptive devices (IUCDs), male condoms, female condoms, periodic abstinence, tubal ligation, or vasectomy

Table 5.3.1 Methods of family planning offered, by facility type, managing authority and location

Among facilities that offer any family planning services, the percentages that provide, prescribe, or counsel clients on specific family planning methods, by background characteristics, Ethiopia SPA 2021–22

		Facility type							Managin	g authority	Urban/rural		_
Methods provided, prescribed or counselled	Referral hospital	General hospital	Primary hospital	Health centre	Health post	Specialty/ higher clinic	Medium clinic	Lower clinic	Public	Private	Urban	Rural	National
Combined oral contraceptive pills	100	97	98	97	82	79	63	68	85	66	82	83	82
Progestin-only contraceptive pills	97	93	95	84	62	66	67	51	67	60	72	65	66
Progestin-only injectable (2 or 3 monthly)	100	97	99	95	82	79	72	69	85	71	81	83	83
Male condom	97	90	91	88	66	79	49	65	71	58	69	69	69
Female condom	13	16	7	7	5	14	7	11	6	10	8	6	6
Intrauterine contraceptive device	97	95	93	76	20	66	59	15	32	39	50	29	33
Implant	100	95	99	94	74	66	65	25	78	47	74	74	74
Tubal ligation	83	68	43	16	20	72	22	5	20	16	17	20	19
Vasectomy	47	43	26	16	18	72	22	5	18	15	15	19	18
At least 2 temporary modern methods ¹	100	100	100	98	88	79	76	76	91	77	89	89	89
At least 4 temporary modern methods ¹	100	97	99	94	70	66	65	50	75	59	76	72	73
Emergency contraception	97	91	93	83	45	79	59	60	54	60	70	50	55
Periodic abstinence/rhythm	60	76	72	67	59	72	73	63	61	68	61	62	62
Number of facilities that offer any family		-	4.4	400	744	•	07	05	040	400	040	007	4.040
planning services	2	7	14	180	711	0	67	65	910	136	219	827	1,046

Note: The unweighted number of specialty/higher clinics that offer any family planning services is five. When the weights are applied in this table, this figure becomes zero.

Table 5.3.2 Methods of family planning offered, by region

Among facilities that offer any family planning services, the percentages that provide, prescribe, or counsel clients on specific family planning methods, by background characteristics, Ethiopia SPA 2021–22

						Region						_
Methods provided, prescribed, or					Benishangul							
counselled	Afar	Amhara	Oromia	Somali	Gumuz	SNNP	Sidama	Gambela	Harari	Addis Ababa	Dire Dawa	National
Combined oral contraceptive pills	90	81	78	99	98	86	91	78	94	71	79	82
Progestin-only contraceptive pills	70	63	60	76	83	73	85	69	92	70	52	66
Progestin-only injectable (2 or 3												
monthly)	95	74	85	97	94	82	91	80	94	89	71	83
Male condom	78	72	74	41	73	61	90	76	85	56	64	69
Female condom	2	6	5	13	6	5	14	1	61	12	5	6
Intrauterine contraceptive device	18	36	35	27	28	21	71	24	70	69	45	33
Implant	53	63	82	49	93	77	90	27	91	77	70	74
Tubal ligation	4	21	12	15	13	27	44	5	57	32	7	19
Vasectomy	3	21	9	15	13	27	43	5	57	27	2	18
At least 2 temporary modern methods ¹	91	89	86	99	98	90	94	80	94	81	78	89
At least 4 temporary modern methods ¹	68	69	75	52	93	75	90	63	94	70	70	73
Emergency contraception	60	72	51	46	39	41	75	59	79	64	61	55
Periodic abstinence/rhythm	57	51	57	61	49	75	88	80	94	76	82	62
Number of facilities that offer any family												
planning services	17	226	402	60	17	237	43	14	3	23	4	1,046

¹ Any methods other than male or female sterilisation

¹ Any methods other than male or female sterilisation

Table 5.4.1 Methods of family planning provided by facility type, managing authority and location

Among facilities that offer any family planning services, the percentages that provide clients with specific modern family planning methods, by background characteristics, Ethiopia SPA 2021–22

				Facilit	ty type				Managing authority		Urban/rural			
Methods provided	Referral hospital	General hospital	Primary hospital	Health centre	Health post	Specialty/ higher clinic	Medium clinic	Lower clinic	Public	Private	Urban	Rural	National	
Combined oral contraceptive pills	97	87	95	92	78	41	44	63	81	54	73	79	77	
Progestin-only contraceptive pills	90	77	90	80	53	14	41	45	59	45	59	56	57	
Progestin-only injectable (2 or 3 monthly)	100	91	97	91	76	79	59	62	80	61	73	79	77	
Male condom	87	79	86	85	60	79	31	58	65	44	59	64	63	
Female condom	0	7	1	3	2	14	0	4	2	2	2	2	2	
Intrauterine contraceptive device	93	92	89	71	1	52	24	6	17	18	36	12	17	
Implant	100	91	97	91	67	52	44	14	73	31	65	68	67	
Tubal ligation	57	37	24	0	0	59	7	0	1	5	5	0	1	
Vasectomy	27	15	7	1	0	21	7	0	0	4	3	0	1	
At least 2 temporary modern methods ²	100	97	99	97	82	79	56	65	85	61	78	83	82	
At least 4 temporary modern methods ²	100	87	96	91	60	66	42	41	67	42	64	64	64	
Emergency contraception	80	77	89	76	31	14	37	55	41	46	55	39	42	
Number of facilities offering any family planning														
services	2	7	14	180	711	0	67	65	910	136	219	827	1,046	

Note: The unweighted number of specialty/higher clinics that offer any family planning services is five. When the weights are applied in this table, this figure becomes zero.

Table 5.4.2 Methods of family planning provided by region

Among facilities that offer any family planning services, the percentages that provide clients with specific modern family planning methods, by background characteristics, Ethiopia SPA 2021–22

						Region						
_					Benishangul							
Methods provided	Afar	Amhara	Oromia	Somali	Gumuz	SNNP	Sidama	Gambela	Harari	Addis Ababa	Dire Dawa	National
Combined oral contraceptive pills	86	76	74	85	90	82	86	73	86	56	67	77
Progestin-only contraceptive pills	63	57	50	58	78	66	69	57	71	47	45	57
Progestin-only injectable (2 or 3 monthly)	92	69	79	76	92	78	83	76	89	84	68	77
Male condom	77	69	66	31	68	57	77	71	67	35	63	63
Female condom	0	2	5	1	0	0	0	0	2	2	2	2
Intrauterine contraceptive device	18	20	17	2	16	14	15	12	27	45	43	17
Implant	53	58	76	27	90	75	69	18	76	56	67	67
Tubal ligation	1	1	2	0	0	1	2	0	9	5	5	1
Vasectomy	0	0	1	0	0	1	1	0	9	2	2	1
At least 2 temporary modern methods ²	88	80	82	78	92	85	87	76	89	69	70	82
At least 4 temporary modern methods ²	67	65	65	34	90	66	80	54	71	49	65	64
Emergency contraception	55	59	38	31	32	33	46	50	51	34	55	42
Number of facilities that offer any family												
planning services	17	226	402	60	17	237	43	14	3	23	4	1,046

¹ The facility reports that it stocks the method in the facility and makes it available to clients without clients having to go elsewhere to obtain it. In the case of vasectomy and tubal ligation, facility reports that providers in the facility perform the procedures.

¹ The facility reports that it stocks the method in the facility and makes it available to clients without clients having to go elsewhere to obtain it. In the case of vasectomy and tubal ligation, facility reports that providers in the facility perform the procedures.

² Any methods other than male or female sterilisation

² Any methods other than male or female sterilisation

Table 5.5.1 Availability of family planning commodities, by facility type, managing authority and region

Among facilities that provide¹ the indicated modern family planning method, the percentages where the commodity was observed to be available on the day of the survey, by background characteristics, Ethiopia SPA 2021–22

				Facili	ty type				Managing authority		Urban/rural		_	
Method	Referral hospital	General hospital	Primary hospital	Health centre	Health post	Specialty/ higher clinic	Medium clinic	Lower clinic	Public	Private	Urban	Rural	National	
Combined oral contraceptive pills	97	93	98	95	87	100	87	99	89	94	94	88	89	
Progestin-only contraceptive pills	89	86	76	89	77	100	85	80	80	79	89	78	80	
Depo Provera injectable (3 monthly)	100	95	96	95	94	83	95	100	94	97	95	94	94	
Male condom	92	93	97	92	94	100	99	100	94	99	97	94	95	
Female condom	-	50	67	31	50	100	100	0	46	8	29	45	42	
Intrauterine contraceptive device	100	98	95	93	37	100	99	100	91	98	95	89	92	
Implant	97	94	96	94	90	100	94	98	91	94	96	90	91	
Every method provided by facility was														
available on day of survey	80	75	72	72	66	83	80	80	68	77	77	67	69	
Emergency contraception	92	91	75	88	77	100	99	97	82	94	91	81	83	

Note: The denominators for each characteristic/method combination are different and are not shown in the table.

For the specialty/higher clinic column, the unweighted number of facilities stocking the indicated method and providing it to clients is one for Progestin-only contraceptive pills, female condom and emergency contraception. The unweighted number of facilities is two for intrauterine contraceptive device and implant; the unweighted number of facilities is three for combined oral contraceptive pills and four for Depo Provera injectable (3 monthly) and male condom. All these facilities (100%) indicated to be stocking the method and providing it to clients, except for Depo Provera injectable (3 monthly), where about three facilities out of four (83%) indicated stocking and providing the method to clients.

The combined oral contraceptive pills, injectable contraceptives and the male condom measures presented in the table comprise the medicines and commodities domain for assessing readiness to provide family planning services within the health facility assessment methodology proposed by WHO and USAID 2012. Each commodity or method shown in this table was observed to be available in the service area or location where commodities are stored, and at least one of the observed commodities or methods was valid within expiration date.

¹ The facility reports that it stocks the method in the facility and makes it available to clients without clients having to go elsewhere to obtain it.

Table 5.5.2 Availability of family planning commodities, by region

Among facilities that provide¹ the indicated modern family planning method, the percentages where the commodity was observed to be available on the day of the survey, by background characteristics, Ethiopia SPA 2021–22

						Region						
Method	Afor	Amhara	Oromia	Somali	Benishangul Gumuz	SNNP	Sidama	Gambela	Harari	Addis Ababa	Dire Dawa	National
Method	Afar	Amnara	Oromia	Soman	Guilluz	SININP	Sidama	Gambeia	пагап	Addis Ababa	Dire Dawa	ivational
Combined oral contraceptive pills	95	92	93	86	92	83	88	95	84	67	96	89
Progestin-only contraceptive pills	84	85	75	66	90	84	90	97	85	74	88	80
Depo Provera injectable (3 monthly)	95	95	96	86	80	95	89	100	92	90	100	94
Male condom	94	95	98	84	99	89	90	100	70	97	96	95
Female condom	-	33	44	89	0	6	-	-	100	16	100	42
Intrauterine contraceptive device	78	99	93	65	100	78	94	83	100	99	100	92
Implant	97	99	88	66	100	94	90	86	100	85	100	91
Every method provided by facility was												
available on day of survey	80	80	65	68	78	65	63	89	62	64	93	69
Emergency contraception	88	95	79	46	92	80	76	72	79	95	91	83

Note: The denominators for each characteristic/method combination are different and are not shown in the table; the denominators are shown below in a working table for reference purposes.

The combined oral contraceptive pills, injectable contraceptives and the male condom measures presented in the table are the medicines and commodities domain for assessing readiness to provide family planning services within the health facility assessment methodology proposed by WHO and USAID 2012. Each commodity or method shown in this table was observed to be available in the service area or location where commodities are stored, and at least one of the observed commodities or methods was valid within expiration date.

¹ The facility reports that it stocks the method in the facility and makes it available to clients without clients having to go elsewhere to obtain it.

Table 5.6 Guidelines, trained staff and basic equipment for family planning services

Among facilities that offer any modern family planning methods, the percentage having family planning guidelines, the percentage having at least one staff member recently trained on family planning service delivery, and the percentage with the indicated equipment observed to be available on the day of the survey, by background characteristics, Ethiopia SPA 2021-22

	that offer a family pla	e of facilities any modern anning and ving:	Equipment									
Background characteristic	Guidelines on family planning ¹	Staff trained in family planning ²	Blood pressure apparatus ³	Examination light	Examination bed or couch	Samples of family planning methods	Pelvic model for IUCD ⁴	Model for showing condom use	Other family planning- specific visual aid ⁵	offer any modern family planning methods		
Facility type Referral hospital General hospital Primary hospital Health centre Health post Specialty/higher clinic Medium clinic Lower clinic Managing authority Public	83 77 55 67 55 17 63 35	53 58 48 42 23 65 33 18	77 92 66 78 44 100 91 92	73 86 63 56 33 100 76 64	97 98 96 95 66 100 94 93	87 77 72 69 49 65 35 40	33 41 22 18 4 17 8 8	73 58 43 35 7 17 26 4	67 65 63 63 45 52 50 35	2 7 14 179 659 0 59 53		
Private Region Afar Amhara Oromia Somali Benishangul Gumuz SNNP Sidama Gambela Harari Addis Ababa Dire Dawa	53 59 54 58 76 58 50 27 67 68 55	25 47 25 31 24 48 21 29 20 75 32 50	90 79 60 62 81 85 32 43 80 83 80 89	73 36 31 54 46 28 31 50 61 51 79 39	95 82 67 73 68 93 82 88 67 88 96 93	38 42 47 52 49 84 52 74 25 66 61 71	8 5 8 7 7 14 7 10 2 22 30 17	35 22 9 11 13 18 13 49 33 55	25 52 50 40 64 47 46 22 64 57 54	116 16 214 365 60 17 220 40 12 3 22 4		
Urban/rural Urban Rural National	62 55 57	33 26 27	77 51 57	66 37 43	83 73 75	50 53 52	13 7 8	28 11 14	62 45 49	205 768 973		

Note: The measures presented in the table about guidelines for family planning and staff trained in FP are the staff and training domains, and blood pressure apparatus is the equipment domain for assessing readiness to provide family planning services within the health facility assessment methodology proposed by WHO and USAID

The unweighted number of specialty/higher clinics that offer any modern family planning method is four. When the weights are applied in this table, this figure becomes

zero.

National guidelines or any other guidelines on family planning. ² The facility had at least one interviewed staff member providing the service who reports receiving in-service training in some aspect of family planning during the 24 months before the survey. The training must involve structured sessions and does not include individual instruction that a provider might have received during routine supervision.

³ Å functioning digital blood pressure apparatus or else a manual sphygmomanometer with a stethoscope

⁴ IUCD = intrauterine contraceptive device

⁵ Flip charts or leaflets

Table 5.7 Items for infection control during provision of family planning

Among facilities that offer any modern family planning methods, the percentages with indicated items for infection control observed to be available at the service site on the day of the survey, by background characteristics, Ethiopia SPA 2021–22

Percentage of facilities that offer any modern family planning services and having items for infection control										
Background characteristic	Soap	Running water ¹	Soap and running water	Alcohol- based hand disinfectant	Soap and running water or else alcohol-based hand disinfectant	Latex gloves ²	Sharps container	Waste receptacle ³	Syringe ⁴	Number of facilities that offer any modern family planning methods
Facility type										
Referral hospital	87	90	83	93	97	93	97	90	97	2
General hospital	68	77	66	90	91	86	95	77	95	7
Primary hospital	47	67	44	79	81	84	97	57	91	14
Health centre	36	39	31	80	81	86	96	57	89	179
Health post	35	29	21	83	84	84	96	38	92	659
Specialty/higher					•	-				
clinic	83	83	83	100	100	83	83	83	83	0
Medium clinic	75	79	68	86	99	97	93	77	96	59
Lower clinic	76	73	71	82	92	99	84	57	89	53
Managing authority										
Public	36	31	24	82	84	84	96	43	92	857
Private	74	78	70	82	94	98	89	66	92	116
Danian										
Region Afar	38	24	15	81	82	87	87	44	79	16
Anhara	36 51	24 40	38	97	6∠ 98	94	99	51	100	214
Oromia	42	33	36 27	82	96 84	94 92	99 94	51 51	90	365
Somali	42	33 47	34	72	75	92 84	9 4 88	62	89	60
Benishangul Gumuz	33	57	31	55	63	87	100	52 52	99	17
SNNP	25	31	18	78	81	72	96	26	89	220
Sidama	33	39	27	59	62	58	100	24	89	40
Gambela	27	21	20	87	90	84	75	27	77	12
Harari	58	64	56	91	91	92	98	55	90	3
Addis Ababa	89	95	86	81	100	98	91	92	98	22
Dire Dawa	52	59	47	85	88	93	88	70	84	4
	-	-			-	-			٠.	·
Urban/rural	0.4	50	50	0.5	00	0.4	00	05	0.4	005
Urban	61	59	53	85	92	94	93	65	94	205
Rural	35	31	23	82	83	84	96	40	91	768
National	40	37	29	82	85	86	95	46	92	973

Note: The unweighted number of specialty/higher clinics that offer any modern family planning method is four. When the weights are applied in this table, 1 Piped water, water in bucket with specially fitted tap, or water in pour pitcher
2 Non-latex equivalent gloves are acceptable.
3 Waste receptacle with plastic bin liner
4 Single use standard disposable syringe with needles or auto-disable syringes with needles

Table 5.8.1 Client history and physical examinations for first-visit female family planning clients, by facility type, managing authority and location

Among female first-visit family planning (FP) clients whose consultations were observed, the percentages whose consultations included the collection of the indicated client history items and the indicated examinations, by background characteristics, Ethiopia SPA 2021–22

				Facilit	Managing authority		Urban/rural						
Components of consultation	Referral hospital	General hospital	Primary hospital	Health centre	Health post	Specialty/ higher clinic	Medium clinic	Lower clinic	Public	Private	Urban	Rural	National
Client history													
Age	61	32	36	33	79	53	61	52	41	58	46	45	45
Any history of pregnancy	85	68	68	62	72	47	52	62	65	55	58	67	62
Current pregnancy status	42	50	54	66	66	47	61	48	64	57	60	64	62
Breastfeeding status (if ever pregnant) ¹ Desired timing for next child or desire for	43	22	27	23	2	0	39	20	20	33	27	19	23
another child	49	45	39	39	58	47	46	3	42	34	40	41	40
Regularity of menstrual cycle	32	32	33	32	16	12	28	27	29	28	29	28	29
All elements of reproductive history ²	1	3	3	3	0	0	15	0	2	11	8	0	4
Client medical history													
Asked about smoking Asked about symptoms of sexually	6	1	2	4	0	0	0	0	3	0	2	3	2
transmitted infections (STIs)	6	7	2	3	0	0	0	0	2	0	3	0	2
Asked about any chronic illnesses	15	16	8	8	12	0	14	0	9	10	11	7	9
All risk history ³	3	0	0	0	0	0	0	0	0	0	0	0	0
Client examination													
Measure blood pressure ⁴	61	75	63	42	3	100	61	42	38	57	47	38	43
Measure weight ⁵	68	72	61	43	45	100	35	40	46	38	41	48	44
Number of observed first-visit FP clients	7	19	29	303	68	1	99	38	423	141	295	268	563
Number of observed first-visit FP clients with prior pregnancy ⁶	6	15	23	219	57	1	68	26	317	97	214	200	414

¹ The denominator for this indicator is the number of first-visit family planning clients with prior pregnancy. Also see footnote 6.

² The client was asked about age, any history of pregnancy, current pregnancy status, desired timing for next child or desire for another child, breastfeeding status if ever pregnant and regularity of menstrual cycle.

³ The client was asked about smoking, symptoms of STIs and any chronic illness.

⁴ Blood pressure was measured during the consultation or the facility had a system whereby blood pressure is routinely measured for all family planning clients before the consultation.

⁵ Weight measured during consultation, or the facility had a system whereby weight is routinely measured for all family planning clients before the consultation

⁶ Applies only to the indicator "breastfeeding status"

Table 5.8.2 Client history and physical examinations for first-visit female family planning clients, by region

Among female first-visit family planning (FP) clients whose consultations were observed, the percentages whose consultations included the collection of the indicated client history items and the indicated examinations, by background characteristics, Ethiopia SPA 2021-22

						Region						
•					Benishangul							
Components of consultation	Afar	Amhara	Oromia	Somali	Gumuz	SNNP	Sidama	Gambela	Harari	Addis Ababa	Dire Dawa	National
Client history												
Age	52	40	50	42	5	44	39	40	31	41	41	45
Any history of pregnancy	66	40	69	55	73	74	57	37	77	70	47	62
Current pregnancy status	45	47	74	65	44	57	27	47	54	55	60	62
Breastfeeding status (if ever pregnant) ¹ Desired timing for next child or desire for	42	9	26	16	2	22	22	57	25	21	6	23
another child	52	25	48	8	73	39	17	24	31	49	41	40
Regularity of menstrual cycle	27	21	25	3	75	57	31	25	15	33	41	29
All elements of reproductive history ²	6	0	5	0	0	7	5	3	8	5	0	4
Client medical history												
Asked about smoking Asked about symptoms of sexually	10	0	3	0	2	0	0	0	15	0	11	2
transmitted infections (STIs)	13	0	1	0	2	0	1	4	8	12	0	2
Asked about any chronic illnesses	3	14	7	22	0	4	11	3	15	27	5	9
All risk history ³	0	0	0	0	0	0	0	0	8	0	0	0
Client examination												
Measure blood pressure ⁴	49	40	42	95	41	38	44	65	92	47	90	43
Measure weight ⁵	31	45	36	87	32	66	39	51	92	65	84	44
Number of observed first-visit FP clients	15	122	290	4	4	67	15	13	1	29	2	563
Number of observed first-visit FP clients with prior pregnancy ⁶	10	59	243	3	4	59	9	5	1	19	2	414

¹ The denominator for this indicator is the number of first-visit family planning clients with prior pregnancy. Also see footnote 6.

² The client was asked about age, any history of pregnancy, current pregnancy status, desired timing for next child or desire for another child, breastfeeding status if ever pregnant and regularity of menstrual cycle.
³ The client was asked about smoking, symptoms of STIs and any chronic illness.

⁴ Blood pressure was measured during the consultation, or the facility had a system whereby blood pressure is routinely measured for all family planning clients before the consultation.

Weight measured during consultation or the facility had a system whereby weight is routinely measured for all family planning clients before the consultation

⁶ Applies only to the indicator "breastfeeding status"

Table 5.9.1 Components of counselling and discussions during consultations for female first-visit family planning clients, by facility type, managing authority and location

Among female first-visit family planning clients whose consultation was observed, the percentage whose consultation included the indicated components and the indicated discussions related to their partners, to sexually transmitted infections (STIs) and to condoms, by background characteristics, Ethiopia SPA 2021-22

				Facilit	Managing authority		Urban/rural						
Components of consultation	Referral hospital	General hospital	Primary hospital	Health centre	Health post	Specialty/ higher clinic	Medium clinic	Lower clinic	Public	Private	Urban	Rural	National
Discussion related to partner								<u>_</u>				<u></u>	
Partner's attitude toward family planning	10	12	5	7	11	0	0	0	8	0	5	7	6
Partner's status ¹	12	8	2	3	11	0	0	0	5	0	4	3	4
Privacy and confidentiality													
Visual privacy assured	84	82	82	80	53	100	85	67	76	81	83	70	77
Auditory privacy assured	67	68	76	75	60	82	82	62	72	77	76	70	73
Confidentiality assured	25	20	25	17	35	53	7	7	21	8	18	18	18
All three counselling conditions on privacy													
and confidentiality met ²	18	19	23	16	24	53	4	7	18	6	15	14	15
Discussion related to STIs and condoms													
Use of condoms to prevent STIs	2	1	2	1	0	0	0	2	1	1	0	2	1
Use of condoms as dual method ³	0	2	1	0	0	0	0	2	0	0	0	0	0
Any discussion related to STIs ⁴	7	12	8	8	0	0	1	2	7	1	7	4	5
Individual client cards													
Individual client card reviewed during													
consultation	76	78	77	75	35	47	41	7	69	32	61	58	60
Individual client card written on after													
consultation	90	89	91	85	80	47	75	22	85	60	78	79	79
Visual aids and return visit													
Visual aids were used during consultation	28	28	13	14	54	35	13	0	21	9	15	21	18
Return visit discussed	53	64	74	77	96	47	96	95	79	94	83	84	83
Number of observed first-visit FP clients	7	19	29	303	68	1	99	38	423	141	295	268	563

¹ Provider asked client about the number of client's sexual partners, or if client's partner has other sexual partners, or asked about periods of absence of sexual partner.

² Visual and auditory privacy and confidentiality assured during consultation

³ Use of condoms to prevent both pregnancy and sexually transmitted infections (STIs)
⁴ Discussed risk of STIs, using condoms to prevent STIs, or using condoms as dual method or asked client about presence of any symptoms of STI, such as abnormal vaginal discharge

Table 5.9.2 Components of counselling and discussions during consultations for female first-visit family planning clients, by region

Among female first-visit family planning clients whose consultation was observed, the percentage whose consultation included the indicated components and the indicated discussions related to their partners, to sexually transmitted infections (STIs) and to condoms, by background characteristics, Ethiopia SPA 2021–22

						Region						
_					Benishangul							
Components of consultation	Afar	Amhara	Oromia	Somali	Gumuz	SNNP	Sidama	Gambela	Harari	Addis Ababa	Dire Dawa	National
Discussion related to partner												
Partner's attitude toward family planning	9	5	4	3	0	13	3	4	8	16	0	6
Partner's status ¹	1	0	2	0	0	13	1	1	0	21	5	4
Privacy and confidentiality												
Visual privacy assured	72	79	81	85	100	49	79	73	92	89	95	77
Auditory privacy assured	19	75	80	77	98	62	65	53	85	65	83	73
Confidentiality assured	7	39	5	25	5	32	35	1	31	18	65	18
All three counselling conditions on privacy												
and confidentiality met ²	4	39	4	25	5	17	33	1	31	10	60	15
Discussion related to STIs and condoms												
Use of condoms to prevent STIs	4	0	1	0	0	0	0	4	0	0	6	1
Use of condoms as dual method ³	0	0	0	0	0	0	0	4	0	0	0	0
Any discussion related to STIs ⁴	16	1	5	0	2	1	13	22	8	23	18	5
Individual client cards												
Individual client card reviewed during												
consultation	37	76	53	47	27	63	76	26	69	79	46	60
Individual client card written on after												
consultation	57	97	72	92	94	77	89	47	77	87	76	79
Visual aid and return visit												
Visual aids were used during consultation	9	16	21	3	2	18	1	3	31	24	34	18
Return visit discussed	87	89	85	77	24	83	82	70	54	56	60	83
Number of observed first-visit FP clients	15	122	290	4	4	67	15	13	1	29	2	563

¹ Provider asked client about the number of client's sexual partners, or if client's partner has other sexual partners, or asked about periods of absence of sexual partner.

² Visual and auditory privacy and confidentiality assured during consultation

³ Use of condoms to prevent both pregnancy and sexually transmitted infections (STIs)

⁴ Discussed risk of STIs, using condoms to prevent STIs, or using condoms as dual method or asked client about presence of any symptoms of STI, such as abnormal vaginal discharge

Table 5.10.1 Components of counselling and discussions during consultations for all female family planning clients, by facility type, managing authority and location

Among all female family planning (FP) clients whose consultations were observed, the percentages whose consultation included the indicated components and the indicated discussions related to sexually transmitted infections (STIs) and condoms, by background characteristics, Ethiopia SPA 2021-22

		Facility type					Managin	g authority	Urban/rural				
Components of consultation	Referral hospital	General hospital	Primary hospital	Health centre	Health post	Specialty/ higher clinic	Medium clinic	Lower clinic	Public	Private	Urban	Rural	National
Privacy and confidentiality													
Visual privacy assured	80	78	85	81	74	81	89	92	78	90	88	75	80
Auditory privacy assured	73	70	81	75	64	77	79	83	71	81	77	70	73
Confidentiality assured	18	20	34	23	15	48	12	21	20	16	20	19	19
All three counselling conditions on privacy													
and confidentiality met ¹	13	19	32	19	14	48	9	20	18	15	18	17	17
Discussion related to STIs and condoms													
Use of condoms to prevent STIs	1	1	1	1	0	0	0	0	1	0	0	1	0
Use of condoms as dual method ²	0	2	1	0	0	0	0	0	0	0	0	0	0
Any discussion related to STIs ³	6	11	8	6	2	0	2	0	4	1	6	2	4
Concerns, side effects and individual client cards													
Concerns about methods discussed ⁴	67	58	56	49	50	29	44	47	50	46	48	50	49
Side effects discussed ⁵ Individual client card reviewed during	39	46	39	34	36	23	27	16	35	23	33	33	33
consultation	86	76	81	76	61	52	52	16	71	37	61	68	65
Individual client card written on after	00	. •	0.	. 0	٥.	02	02			0.	٥.	00	00
consultation	94	87	92	88	79	65	70	32	85	54	77	81	80
Visual aid and return visit													
Visual aids were used during consultation	19	23	14	16	13	19	9	0	15	5	10	15	13
Return visit discussed	42	64	75	75	75	65	89	90	75	89	81	75	77
Number of observed female FP clients	22	46	92	1,160	808	2	249	189	2,121	447	1,032	1,535	2,568

¹ Visual and auditory privacy and confidentiality assured during consultation

Use of condoms to prevent both pregnancy and sexually transmitted infections (STIs)
 Discussed risks of STIs, using condoms to prevent STIs, or using condoms as dual method

⁴ Provider asked client about concerns with family planning method.

⁵ Method-specific side effect discussed with client, if client was provided or prescribed a method

Table 5.10.2 Components of counselling and discussions during consultations for all female family planning clients, by region

Among all female family planning (FP) clients whose consultations were observed, the percentages whose consultation included the indicated components and the indicated discussions related to sexually transmitted infections (STIs) and condoms, by background characteristics, Ethiopia SPA 2021-22

						Region						
					Benishangul							
Components of consultation	Afar	Amhara	Oromia	Somali	Gumuz	SNNP	Sidama	Gambela	Harari	Addis Ababa	Dire Dawa	National
Privacy and confidentiality												
Visual privacy assured	73	77	82	91	92	72	78	78	90	91	75	80
Auditory privacy assured	25	70	75	82	91	72	72	56	83	66	66	73
Confidentiality assured All three counselling conditions on privacy	7	37	8	36	10	34	56	2	27	22	49	19
and confidentiality met ¹	4	35	7	35	10	27	52	1	27	16	46	17
Discussion related to STIs and condoms												
Use of condoms to prevent STIs	2	0	0	0	0	0	1	2	0	2	2	0
Use of condoms as dual method ²	0	1	0	0	0	0	0	2	0	0	0	0
Any discussion related to STIs ³	9	3	3	6	3	1	5	7	3	22	7	4
Concerns, side effects and individual client cards												
Concerns about methods discussed4	47	48	49	48	14	54	60	33	29	60	44	49
Side effects discussed⁵ Individual client card reviewed during	15	36	32	17	6	33	47	18	15	43	38	33
consultation Individual client card written on after	46	71	61	60	68	74	77	44	61	73	71	65
consultation	65	81	80	80	83	81	82	53	59	85	85	80
Visual aid and return visit												
Visual aids were used during consultation	6	10	13	20	5	18	23	3	13	16	19	13
Return visit discussed	83	79	78	70	44	81	77	75	41	56	55	77
Number of observed female FP clients	30	444	1,442	24	29	308	127	49	3	105	8	2,568

Visual and auditory privacy and confidentiality assured during consultation
 Use of condoms to prevent both pregnancy and sexually transmitted infections (STIs)
 Discussed risks of STIs, using condoms to prevent STIs, or using condoms as dual method
 Provider asked client about concerns with family planning method.
 Method-specific side effect discussed with client, if client was provided, or prescribed a method

Table 5.11.1 Feedback from family planning clients on service problems, by facility type, managing authority and location

Among interviewed family planning (FP) clients, the percentage who considered specific service issues to be major problems for them on the day of the visit, by background characteristics, Ethiopia SPA 2021–22

				Facility type									<u> </u>	
Client service issues	Referral hospital	General hospital	Primary hospital	Health centre	Health post	Specialty/ higher clinic	Medium clinic	Lower clinic	Public	Private	Urban	Rural	National	
Poor behaviour/attitude of provider	2	1	1	2	0	0	0	0	1	0	1	1	1	
Insufficient explanation about method	4	1	2	2	2	0	0	3	2	1	2	2	2	
Long wait to see provider	9	11	9	8	0	0	0	0	5	0	6	3	4	
Not able to discuss problems	1	0	3	2	0	0	0	1	1	1	1	1	1	
FP commodities not available in facility	1	2	2	5	8	0	0	0	6	0	2	6	5	
Facility open limited days	0	3	3	2	0	0	0	0	2	0	2	1	1	
Facility open limited hours	1	3	3	2	3	0	0	0	3	0	3	2	2	
Facility not clean	1	4	2	3	7	0	0	0	5	0	1	6	4	
Services costly	0	0	0	0	2	0	0	4	1	2	1	1	1	
Insufficient visual privacy	2	0	1	2	0	0	0	2	1	1	2	1	1	
Insufficient auditory privacy	2	0	1	3	0	0	0	1	2	0	1	2	1	
Number of interviewed family planning clients	22	46	92	1,160	808	2	249	193	2,121	451	1,033	1,539	2,572	

Table 5.11.2 Feedback from family planning clients on service problems, by region

Among interviewed family planning (FP) clients, the percentage who considered specific service issues to be major problems for them on the day of the visit, by background characteristics, Ethiopia SPA 2021–22

						Region						_
					Benishangul							
Client service issues	Afar	Amhara	Oromia	Somali	Gumuz	SNNP	Sidama	Gambela	Harari	Addis Ababa	Dire Dawa	National
Poor behaviour/attitude of provider	0	1	1	6	0	1	0	1	0	4	2	1
Insufficient explanation about method	1	1	2	6	0	2	2	0	0	6	2	2
Long wait to see provider	0	3	4	1	1	6	6	4	7	15	6	4
Not able to discuss problems	0	1	1	6	0	1	1	2	0	6	3	1
FP commodities not available in facility	0	1	5	33	0	5	6	3	7	3	0	5
Facility open limited days	0	0	1	20	0	3	1	4	3	1	1	1
Facility open limited hours	0	2	1	34	0	3	3	5	3	5	2	2
Facility not clean	3	1	6	9	1	1	0	3	3	1	0	4
Services costly	0	0	2	0	0	0	0	0	0	2	0	1
Insufficient visual privacy	1	2	1	3	0	2	0	2	3	3	0	1
Insufficient auditory privacy	0	1	1	4	0	2	0	4	0	1	0	1
Number of interviewed family planning clients	30	444	1,446	24	29	308	127	49	3	105	8	2,572

Table 5.12 Client knowledge about contraceptive method

Among interviewed family planning clients who received, were prescribed, or were referred for the indicated method, the percentages who knew the correct response to a question pertaining to the method, by background characteristics, Ethiopia SPA 2021–22

Background characteristic Any pill¹ Male condom² Depo Provera injectable (3 monthly)³ Intrauterine contraceptive device device device device (IUCD)⁴ Implant⁵ Periodic abstinence² Facility type Referral hospital 100 - 98 73 95 - General hospital 93 100 96 82 97 0 Primary hospital 94 100 96 22 99 - Health centre 97 76 97 62 98 50 Health post 93 - 100 - 97 - Specialtly/higher clinic 100 - 91 - 82 - Medium clinic 93 0 100 - 100 - Lower clinic 100 - 100 - 100 - Public 95 79 98 63 98 46 Private 95 79 98 63 98 </th <th>Tubal ligation⁷ -</th> <th>Lactational amenor- rhoea⁸</th>	Tubal ligation ⁷ -	Lactational amenor- rhoea ⁸
Referral hospital 100 - 98 73 95 - General hospital 93 100 96 82 97 0 Primary hospital 94 100 96 22 99 - Health centre 97 76 97 62 98 50 Health post 93 - 100 - 97 - Specialty/higher clinic 100 - 91 - 82 - Medium clinic 93 0 100 - 100 - 100 - Lower clinic 100 - 100 - 100 - 100 - Managing authority Public 95 79 98 63 98 46 Private 95 0 100 67 100 - Region Afar 100 - 99 - 97 -<	-	
Referral hospital 100 - 98 73 95 - General hospital 93 100 96 82 97 0 Primary hospital 94 100 96 22 99 - Health centre 97 76 97 62 98 50 Health post 93 - 100 - 97 - Specialty/higher clinic 100 - 91 - 82 - Medium clinic 93 0 100 - 100 - 100 - Lower clinic 100 - 100 - 100 - 100 - Managing authority Public 95 79 98 63 98 46 Private 95 0 100 67 100 - Region Afar 100 - 99 - 97 -<	-	
General hospital 93 100 96 82 97 0 Primary hospital 94 100 96 22 99 - Health centre 97 76 97 62 98 50 Health post 93 - 100 - 97 - Specialty/higher clinic 100 - 91 - 82 - Medium clinic 93 0 100 - 100 - Lower clinic 100 - 100 - 100 - Lower clinic 95 79 98 63 98 46 Private 95 79 98 63 98 46 Private 95 0 100 67 100 - Region Afar 100 - 99 - 97 - Amhara 79 100 97 - 100		_
Primary hospital 94 100 96 22 99 - Health centre 97 76 97 62 98 50 Health post 93 - 100 - 97 - Specialty/higher clinic 100 - 91 - 82 - Medium clinic 93 0 100 - 100 - Lower clinic 100 - 100 - 100 - Wanaging authority Public 95 79 98 63 98 46 Private 95 0 100 67 100 - Region Afar 100 - 99 - 97 - Amhara 79 100 97 - 100 - Oromia 98 - 100 65 98 0 Somali 100 - 98 -		_
Health centre 97 76 97 62 98 50 Health post 93 - 100 - 97 - Specialty/higher clinic 100 - 91 - 82 - Medium clinic 93 0 100 - 100 - Lower clinic 100 - 100 - 100 - Wanaging authority Public 95 79 98 63 98 46 Private 95 0 100 67 100 - Region Afar 100 - 99 - 97 - Amhara 79 100 97 - 100 - Oromia 98 - 100 65 98 0 Somali 100 - 98 - 100 -	100	0
Health post 93 - 100 - 97 - Specialty/higher clinic 100 - 91 - 82 - Medium clinic 93 0 100 - 100 - Lower clinic 100 - 100 - 100 - Managing authority Public 95 79 98 63 98 46 Private 95 0 100 67 100 - Region Afar 100 - 99 - 97 - Amhara 79 100 97 - 100 - Oromia 98 - 100 65 98 0 Somali 100 - 98 - 100 -	-	100
Specialty/higher clinic 100 - 91 - 82 - Medium clinic 93 0 100 - 100 - Lower clinic 100 - 100 - 100 - Managing authority Public 95 79 98 63 98 46 Private 95 0 100 67 100 - Region Afar 100 - 99 - 97 - Amhara 79 100 97 - 100 - Oromia 98 - 100 65 98 0 Somali 100 - 98 - 100 -	-	-
Medium clinic 93 0 100 - 100 - Lower clinic 100 - 100 - 100 - Managing authority Public 95 79 98 63 98 46 Private 95 0 100 67 100 - Region Afar 100 - 99 - 97 - Amhara 79 100 97 - 100 - Oromia 98 - 100 65 98 0 Somali 100 - 98 - 100 -	-	-
Managing authority Public 95 79 98 63 98 46 Private 95 0 100 67 100 - Region Afar 100 - 99 - 97 - Amhara 79 100 97 - 100 - Oromia 98 - 100 65 98 0 Somali 100 - 98 - 100 -	-	-
Public 95 79 98 63 98 46 Private 95 0 100 67 100 - Region Afar 100 - 99 - 97 - Amhara 79 100 97 - 100 - Oromia 98 - 100 65 98 0 Somali 100 - 98 - 100 -	-	-
Public 95 79 98 63 98 46 Private 95 0 100 67 100 - Region Afar 100 - 99 - 97 - Amhara 79 100 97 - 100 - Oromia 98 - 100 65 98 0 Somali 100 - 98 - 100 -		
Region Afar 100 - 99 - 97 - Amhara 79 100 97 - 100 - Oromia 98 - 100 65 98 0 Somali 100 - 98 - 100 -	100	77
Afar 100 - 99 - 97 - Amhara 79 100 97 - 100 - Oromia 98 - 100 65 98 0 Somali 100 - 98 - 100 -	-	-
Afar 100 - 99 - 97 - Amhara 79 100 97 - 100 - Oromia 98 - 100 65 98 0 Somali 100 - 98 - 100 -		
Oromia 98 - 100 65 98 0 Somali 100 - 98 - 100 -	-	-
Somali 100 - 98 - 100 -	-	0
	-	-
D 11 10 100 100 100 100	-	-
Benishangul Gumuz 100 100 99 - 100 -	-	-
SNNP 97 94 98 48 96 -	100	-
Sidama 100 - 99 - 94 -	-	-
Gambela 99 - 99 - 77 -	-	-
Harari 67 - 100 100 -	-	-
Addis Ababa 100 50 97 73 100 50	-	100
Dire Dawa 100 - 93 33 96 -	-	-
Urban/rural		
Urban 97 79 97 42 98 46	100	77
Rural 94 0 100 98 98 -	-	-
National 95 77 99 63 98 46	100	77

Note: The denominator for each method is different and not shown in this table. The questions asked for each of the methods are:

¹ Any pill: How often do you take the pill?

¹ Any pill: How often do you take the pill?

² Male condom: How many times can you use one condom?

³ Progestin or monthly injectable: For how long does the injection provide protection from pregnancy?

⁴ IUCD: What can you do to make sure that your IUCD is in place?

⁵ Implant: For how long will your implant provide protection from pregnancy?

⁶ Periodic abstinence: How do you recognise the days on which you should not have sexual intercourse? Periodic abstinence and standard days method are included.

⁷ Table light from the boar basilized and law your property against

⁷ Tubal ligation: After you have been sterilised, could you ever become pregnant again?

⁸ Lactational amenorrhoea method: Can you keep using this method after your menstrual cycle has returned?

Table 5.13 Supportive management for providers of family planning services

Among interviewed family planning service providers, the percentage who report receiving training related to their work and personal supervision during the specified time periods, by background characteristics, Ethiopia SPA 2021–22

	Percentage	roviders who		
Background characteristic	Training related to family planning during the 24 months before the survey ¹	Personal supervision during the 6 months before the survey ²	Training related to family planning during the 24 months and personal supervision during the 6 months before the survey	Number of interviewed providers of family planning services
Facility type Referral hospital General hospital Primary hospital Health centre Health post Specialty/higher clinic Medium clinic	19 21 19 16 19 43 20	48 59 57 68 76 68 71	9 15 10 12 16 37	54 164 293 1,440 1,659 3 277
Lower clinic Managing authority Public Private	10 18 15	71 70 70	8 14 11	175 3,538 526
Region Afar Amhara Oromia Somali Benishangul Gumuz SNNP Sidama Gambela Harari Addis Ababa Dire Dawa	37 16 18 21 29 14 17 24 39 20	60 68 74 69 74 62 83 56 81 76	21 9 16 16 28 10 14 14 32 15 28	50 749 1,541 166 87 921 194 55 17 258 26
Urban/rural Urban Rural National	17 18 18	69 71 70	12 15 14	1,432 2,632 4,064

¹ Training refers only to in-service training. The training must have involved structured sessions, and does not include individual instruction that a provider might have received during routine supervision.

² Personal supervision refers to any form of technical support or supervision from a facility-based supervisor or from a visiting supervisor. It may include, but is not limited to, review of records and observation of work, with or without any feedback to the health worker.

Table 5.14 Training for family planning service providers

Among interviewed family planning (FP) service providers, the percentages who report receiving in-service training on topics related to family planning during the specified time periods preceding the survey, by background characteristics, Ethiopia SPA 2021–22

				Percer	ntage of providers	of FP services	who report receiving	ng in-service tra	aining on:				Number of
	Counsellir	ng on FP	FP-related cli	nical issues ¹	Insertion/remo	oval of IUCD ²	Insertion/remo	val of Implant	FP for HIV	+ clients	Post-par	tum FP	interviewed providers of
Background characteristic	During the past 24 months	At anytime	During the past 24 months	At anytime	During the past 24 months	At anytime	During the past 24 months	At anytime	During the past 24 months	At anytime	During the past 24 months	At anytime	family planning services
Facility type													
Referral hospital	14	59	16	47	15	58	14	55	13	41	13	47	54
General hospital	18	50	17	44	16	48	18	48	13	34	12	34	164
Primary hospital	17	46	13	38	16	43	16	45	10	30	12	33	293
Health centre	13	39	9	32	12	36	13	38	7	23	8	23	1,440
Health post	16	77	12	49	6	24	13	69	4	19	9	35	1,659
Specialty/higher clinic	31	56	31	56	37	50	43	56	25	50	25	63	3
Medium clinic	17	51	12	37	11	41	16	47	9	26	9	28	277
Lower clinic	6	39	6	36	5	27	4	34	4	25	5	27	175
Managing authority													
Public	15	59	11	41	10	32	13	54	6	22	9	30	3,538
Private	12	45	9	36	8	36	11	42	7	28	8	30	526
Region													
Afar	36	60	26	49	25	39	29	52	13	23	24	39	50
Amhara	13	59	10	45	8	36	11	52	8	36	10	38	749
Oromia	14	63	11	41	9	32	15	60	3	16	7	27	1,541
Somali	18	45	14	30	11	22	15	35	8	16	8	15	166
Benishangul Gumuz	28	54	28	54	11	27	25	51	26	51	25	50	87
SNNP	12	52	10	40	10	28	10	48	7	21	9	32	921
Sidama	16	50	8	32	10	34	13	47	5	15	6	18	194
Gambela	21	44	14	28	14	28	18	39	9	15	10	24	55
Harari	35	67	33	62	18	43	22	52	26	52	27	50	17
Addis Ababa	16	47	8	37	11	40	11	43	7	30	9	28	258
Dire Dawa	27	62	22	55	20	47	23	57	18	44	19	39	26
Urban/rural													
Urban	14	53	11	40	13	45	14	50	9	32	10	32	1,432
Rural	15	59	11	41	8	25	13	54	5	18	8	29	2,632
National	15	57	11	41	10	32	13	53	6	23	9	30	4,064

Note: Training refers only to in-service training. The training must have involved structured sessions and does not include individual instruction that a provider might have received during routine supervision.

¹ Any training on the clinical management of family planning methods, including managing side effects

² IUCD = intrauterine contraceptive device

Table 5.15 Availability of adolescent health services

Among all facilities, excluding health posts, the percentages that offer adolescent health services by background characteristics, Ethiopia SPA 2021-2022

	Facilities with			
Background	adolescent	Availability of	Trained provider	Number of
characteristic	health services	guidelines	for AHS services	facilities
Facility type				
Referral hospital	47	25	19	2
General hospital	26	7	11	7
Primary hospital	23	10	9	15
Health centre	47	30	30	181
Specialty/higher clinic	2	0	0	7
Medium clinic	16	2	4	92
Lower clinic	7	0	0	97
Managing authority				
Public	45	28	28	205
Private	11	1	2	198
Region				
Afar	15	11	14	7
Amhara	40	18	15	95
Oromia	23	15	15	152
Somali	13	0	2	15
Benishangul Gumuz	22	20	20	7
SNNP	29	16	20	68
Sidama	40	15	16	13
Gambela	6	1	2	9
Harari	33	3	10	2
Addis Ababa	26	12	16	33
Dire Dawa	26	10	6	3
Urban/rural				
Urban	27	13	13	212
Rural	29	16	17	191
National	28	15	15	403

Key Findings

- Seventy-five percent (75%) of all facilities reported offering antenatal care (ANC) services, of which 65% provided the tetanus toxoid (TT) vaccine every day that ANC was offered.
- The ANC guidelines or other guidelines relevant to ANC are available in only 52% of facilities that offer ANC services.
- Thirty-six percent (36%) of facilities that offer ANC services can diagnose HIV. About 97% of referral hospitals, 97% of general hospitals, 98% of primary hospitals, and 79% of health centres can test for blood group and RH factor.
- Eighty-nine percent (89%) of facilities that offered ANC services have either iron or folic acid tablets, and 81% offer a combination of the two. Sixty-three percent (63%) of the facilities have TT vaccine, and only 18% of ANC facilities have insecticide-treated bed nets (ITN).
- More than half of the first-visit ANC clients (53%) had the basic laboratory tests (urine protein or glucose, haemoglobin test, blood grouping and syphilis tests) during their current visit.
- In 72% of the facilities, providers give or prescribe iron or folic acid for ANC clients.
- Seventy-seven percent (77%) of ANC clients at health facilities obtain advice on how to respond to warning signs.
- The average amount of time ANC clients spend to obtain service after they reach the facility is 11 minutes.
- The average amount paid for ANC services is 294 ETB.
 This service fee is higher in private facilities (467 Birr) than in government facilities (82 Birr).
- Seventy-nine percent (79%) of the ANC facilities provide any prevention of mother-to-child transmission (PMTCT) service.

6.1 BACKGROUND

Il pregnant women are at risk of developing complications. The aim of antenatal care (ANC) services is to achieve good outcomes for both the mother and the baby and to prevent any complications that may occur in pregnancy, delivery, or the postpartum period. It is important to ensure that all pregnant women have access to preventive interventions, early diagnosis and treatment and emergency care when needed. It is essential that ANC include individual birth plans, education on danger signs, complication readiness, family planning (FP) counselling, prevention of mother-to-child transmission (PMTCT) of HIV and nutrition, as well as skilled and timely intervention to avoid adverse

maternal and neonatal outcomes. This is the basis of focused antenatal care (FANC), in which a minimum of four quality visits is recommended (FHAPCO 2007), although WHO (2016) recommends the eight contact model.

Maternal Health Status and Health Care Utilisation

Complications of pregnancy and childbirth are among the leading causes of morbidity and mortality among Ethiopian women. Recent estimates suggest that there are 412 maternal deaths per 100,000 live births in Ethiopia (EDHS 2016).

The provision of quality ANC in health facilities can be measured by the availability and readiness of different parameters in the facilities that provide the services. These include a qualified and trained provider; instruments and equipment; drugs and commodities; supervision and management support; diagnostic capacity for related disease conditions; the content of services received; and the type of information given to women during their visits. These services raise awareness of the danger signs during pregnancy, delivery and the postnatal period. They also improve the health-seeking behaviour of the client, orient the client to issues in birth preparedness, and provide basic preventive and therapeutic care.

The 2021–22 ESPA obtained information on ANC service availability and readiness from responses of health care providers, observation of the client-provider interaction, and exit interviews with ANC clients who sought routine ANC services during the survey.

Antenatal care services for all women should include at least four focused ANC visits (FHAPCO 2007). Since July 2022, however, the new, revised ANC guideline suggests that pregnant women should have a minimum of eight contacts.

The following key areas are addressed in this chapter.

- Availability of services: Section 6.2, including Table 6.1, examines the availability and frequency of ANC services.
- Service readiness: Section 6.3, including Tables 6.2 to 6.5 and Figure 6.2, addresses the readiness of facilities to provide quality ANC services, including the availability of basic equipment and infection control items, diagnostic capacity and essential medicines.
- Adherence to standards: Section 6.4, including Tables 6.6 to 6.12 and Figures 6.3 to 6.9, examines the content of observed ANC consultations and feedback from ANC clients.
- Basic management and supportive systems: Section 6.5, including Tables 6.13 and 6.14, and Figure 6.10, addresses the extent to which essential management and supportive systems, including in-service training, are in place to support quality services.
- Prevention of mother-to-child transmission (PMTCT) of HIV: Section 6.6, with Tables 6.15 and 6.16, assesses the availability of PMTCT services in facilities that offer ANC services.
- Malaria in pregnancy: Section 6.7, including Tables 6.17 to 6.19, provides information about the availability of preventive, diagnostic. and treatment on malaria services in facilities that offer ANC services.

6.2 AVAILABILITY OF ANTENATAL CARE SERVICES

Antenatal care is designed to promote healthy behaviours and preparedness during pregnancy, childbirth and the postpartum period, and is also important for the early detection and treatment of complications. Information on the availability of ANC and tetanus toxoid (TT) vaccine services in the selected health facilities is provided in **Table 6.1**.

Overall, 75% of all facilities that were assessed offer ANC services, of which 80% provide TT vaccine, although only 65% of the facilities provide TT vaccine every day that ANC is offered. Eighty-seven percent of facilities that offer ANC services do so for five or more days per week. Ninety-one percent of referral hospitals offer ANC services. Among the referral hospitals that offer ANC services, the percentage that provides TT was 79%. Ninety-eight percent of general hospitals offer ANC services, and the percentage that provide TT was 78%.

Almost all assessed primary hospitals (99%), all health centres and 80% of the health posts offer ANC services. The percentage that provide TT tetanus to pregnant women accounted for 95%, 82% and 75% of health centres, health posts and primary hospitals, respectively (**Table 6.1**). TT vaccine provision is minimal in the medium clinics (9%) and almost non-existent in the lower clinics (2%). Most (84%) public facilities and 32% of private facilities provide ANC, and 85% of public facilities and 11% of private facilities provide TT vaccine to pregnant women.

Regional comparisons show that 94% of facilities in Sidama and 83% in Oromia offered ANC services, while only 49% of facilities in Addis Ababa and 45% in Benishangul Gumuz offered ANC services. Among facilities that offer ANC, above 95% in Benishangul Gumuz and Harari provide TT vaccine, while only 39% of facilities provide TT vaccine in Addis Ababa. Eighty percent of rural and 57% of urban facilities provide ANC services, and among those facilities, 82% of rural and 69% of urban facilities provide TT vaccine. Additional information is detailed in **Table 6.1**.

6.3 ANTENATAL CARE SERVICE READINESS

To provide quality care, ANC services need guidelines, appropriately trained providers, and specific supplies and equipment, including those for infection control. ANC services also require the capacity to perform diagnostic tests, and routinely dispense medicines.

Guidelines

The ANC guidelines or other guidelines relevant to ANC were available in 52% of facilities that offer ANC services. The national ANC guidelines or other guidelines relevant to support quality ANC services are more likely to be available in hospitals and health centres than in the lower-level facilities. Regional comparison shows that ANC guidelines are more likely to be available in the facilities of Addis Ababa (87%) and Benishangul Gumuz (78%), versus at the other extreme, lower than 50% of the facilities in Afar, Somali, SNNP, Sidama and Dire Dawa and only 21% of facilities in the Gambela Region (**Table 6.2**).

Trained Staff for ANC

Only 22% of the ANC providers reported receiving structured in-service training relevant to ANC during the 24 months before the survey. Availability of trained staff during the 24 months before the survey was relatively better in hospitals at 52% of referral hospitals, 42% of general hospital and 34% of the primary hospitals. Twenty-three percent of public health facilities and 13% of private health facilities have at least one interviewed staff member who provides ANC services and who reported having received the training. Only 2% of the lower clinics reported receiving training related to ANC during the 24 months before the survey. Regional variation shows that Harari (79%) and Afar (51%) received training related to ANC, while in contrast, Gambela (15%) and SNNP (13%) received training related to ANC (**Table 6.2**).

Equipment and instruments

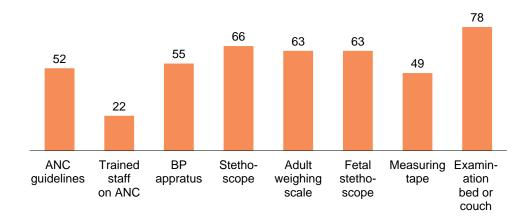
A functioning blood pressure apparatus, stethoscope, foetal stethoscope, adult weighing scale, measuring tape and an examination bed or couch are essential equipment and clinical instruments that should be available at all times in ANC service areas. The 2021–22 ESPA assessed the availability of these six items.

The availability of basic equipment for ANC services ranges from 49% to 78% of the facilities that provide ANC.

Facilities managed by private-for-profit authorities are more likely to have the basic ANC equipment and instruments than the public facilities. Among the regions, facilities in Benishangul Gumuz and Addis Ababa are more likely to have the essential equipment and instruments than others. Urban health facilities are more likely to have the essential equipment and instruments than the rural health facilities (**Table 6.2** and **Figure 6.1**).

Figure 6.1 Availability of items and resources to support quality ANC services among facilities that offer ANC service





6.4 ITEMS FOR INFECTION CONTROL DURING PROVISION OF ANTENATAL CARE

Receiving safe service is one of the client's rights in the health facility and one that addresses the providers' need to provide a service that doesn't endanger client safety. The infection control supplies and equipment assessed in the selected health facilities for the 2021–22 ESPA include soap, running water; alcohol-based antiseptic, latex gloves, sharp containers and waste receptacles (**Table 6.3**).

Table 6.3 shows that a sharps container is the most widely available equipment (95%) in the ANC service delivery areas. Among health facilities that provide ANC service, 37%, 43% and 31% of health facilities have running water, soap, and both soap and water, respectively. Eighty-five percent of the facilities have either soap with running water or alcohol-based hand antiseptic. The facilities in the Addis Ababa Region appear to be the best supplied, while facilities in the SNNP, Sidama and Gambela regions are the least. Almost all infection control items are more likely to be available in urban facilities than in rural facilities, except for the sharp containers (**Table 6.3**).

6.5 LABORATORY DIAGNOSTIC CAPACITY

The 2021–22 ESPA also assessed if the selected health facilities have the capacity to test ANC clients' haemoglobin, urine for protein and urine for glucose; determine the blood group with rhesus (RH) factor; and diagnose syphilis and HIV.

Among facilities that offer ANC services, 100% of referral hospitals have the capacity to conduct all tests except blood groups and the RH factor (97%). Hospitals and specialty/higher clinics are more likely to have the capacity to conduct these tests than lower-level facilities with 98% of primary hospitals, 97% of general hospitals and 79% of the health centres having the capacity to test haemoglobin, blood groups and the RH factor, respectively.

Private health facilities are more likely to have the basic diagnostic tests than public health facilities. Among the regions, only Addis Ababa is more likely to have the laboratory tests among health facilities that offer ANC service. Urban health facilities have much greater capacity to conduct the indicated diagnostic tests compared to the rural health facilities (**Table 6.4**).

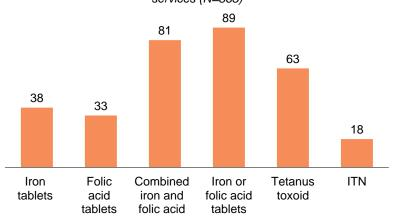
6.6 AVAILABILITY OF MEDICINES, VACCINES AND SUPPLIES FOR ROUTINE ANTENATAL CARE

A facility must be prepared to address the common disease conditions aggravated by and complicating pregnancy outcomes: anaemia, malaria and the prevention of neonatal tetanus.

Table 6.5 and Figure 6.2 show the availability of medicines, vaccines and supplies for routine ANC. Among facilities that offer ANC services, 81% of the facilities have combined iron and folic acid tablets, 89% have iron or folic acid tablets, 63% have TT vaccine, and only 18% of facilities have insecticide-treated bed nets. Public facilities are more likely to have these medicines, vaccines and supplies than the private facilities. Regional comparison shows that among facilities that offer ANC services, the highest is 99% in Benishangul Gumuz and the lowest is 60% in Harari for the combined

Figure 6.2 Availability of medicines and supplies for routine ANC services among facilities that provide ANC services

Availability of medicines and supplies for routine ANC services (N=865)



iron and folic acid tablets, while facilities in SNNP and Gambela are less likely to have iron tablets and folic acid tablets (**Table 6.5**).

6.7 CHARACTERISTICS OF OBSERVED ANTENATAL CARE CLIENTS

To assess if ANC providers adhere to service standards, ESPA interviewers observed ANC consultations using standardised observation tools.

Among ANC clients observed for consultation, 50% were first-visit clients, 50% had their follow-up visits and 30% of them were in their first pregnancy (**Table 6.6**).

Antenatal care is more beneficial in preventing adverse pregnancy outcomes when received early in the pregnancy and continued through delivery. However, only a small percentage (8%) of the clients appeared at the selected ANC facilities in their first trimester of pregnancy compared with the 45% and 46% in their second and third trimesters, respectively. Lower-level facilities are more likely to have the highest percentage at 75%, 66% and 63% in lower clinics, medium clinics and health posts, respectively, for the first visit ANC clients than hospitals and health centres, which were between 41% and 48%.

Among the ANC clients observed for consultation, fewer than 10% of clients were in their first trimester in all regions except in the Addis Ababa and Dire Dawa regions which were higher at 27% and 21%, respectively (**Table 6.6**).

6.8 GENERAL ASSESSMENT AND CLIENT HISTORY FOR OBSERVED FIRST VISIT ANC CLIENTS

6.8.1 General Assessment and Client History for Observed First Visit ANC Clients by Facility Type, Managing Authority and Rural-urban Settings

Table 6.7.1 provides summary information about client history, routine tests and prior pregnancy-related complications screening.

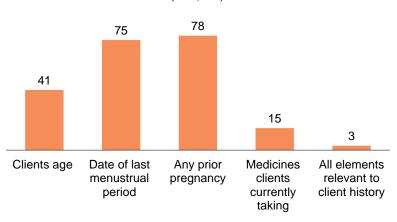
Client History

During a first ANC visit, the provider is expected to elicit a basic medical history in order to assess the client for pre-existing risk conditions.

Among first-visit ANC clients, 75% were asked about their date of last menses, 78% about any prior pregnancy, 41% about their age and only 15% about any medications they were currently taking by providers. Only a small percentage (3%) were asked about all elements relevant to client history (**Table 6.7.1** and **Figure 6.3**).

Figure 6.3 Client history for observed first-visit ANC clients in facilities

Client history for observed first visit ANC clients (N=2,181)



Assessment using Routine Laboratory Tests

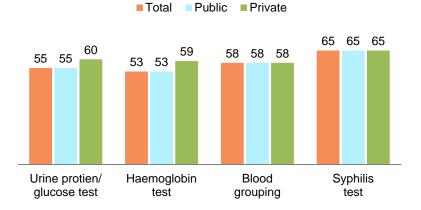
To meet the defined minimum standards, all pregnant women should be screened for syphilis at the first ANC visit within the first trimester and again in late pregnancy. It is also a requirement to determine the blood group, haemoglobin, blood glucose and urine protein or glucose as a baseline and on an ad hoc basis. Laboratory testing capability is necessary for facilities to be able to provide some of these screening and

preventive interventions. A facility that does not have the capacity to provide the service should have a referral system in place to provide ANC clients with access to these laboratory services.

Among the first ANC visit clients, those who had these basic laboratory tests during their current visit ranged from 53% to 65% (**Figure 6.4**). There was a higher proportion in urban locations when compared with rural counterparts. The lower clinics did not provide these tests (**Table 6.7.1**).

Figure 6.4 Routine tests performed for observed first-visit ANC clients in facilities

Routine tests performed for observed first ANC clients (N=2,181)



Prior Pregnancy-related Complications Screening

First-visit ANC clients were observed in all facilities to assess if stillbirth, previous abortion and any aspect of complications during a prior pregnancy were included in the screening. Additional questions were asked about death of infant during the first week after birth, heavy bleeding during labour or postpartum, assisted delivery, multiple pregnancies, prolonged labour, pregnancy induced hypertension and pregnancy related convulsions.

Among the first ANC visitors, 82% were asked about their experience of any complications during a prior pregnancy, while only 16% of clients were asked if they were having or had experienced heavy bleeding during labour or postpartum, and only 12%, 11% and 10% were asked if they had pregnancy-related convulsions, prolonged labour and high fever or infection during prior pregnancy, respectively (**Table 6.7.1**).

6.8.2 General Assessment and Client History for Observed First-visit Antenatal Care Clients by Regional Background

Client History

During a first ANC visit the provider is expected to elicit a basic medical history to assess the client for pre-existing risk conditions.

Table 6.7.2 shows that, among the first ANC visits, only 3% of the clients were asked about all factors relevant to their history. However, in the Sidama and Harari regions, all factors relevant to clients' histories were not asked. About 78% of clients making their first ANC visit were asked if there were any prior pregnancies, but this varied from the lowest at 50% in Gambela to the highest of 95% in Afar.

Among all the first ANC visit clients, 75% were asked about the date of their last menstrual period and 41% were asked about their age, although only 15% were asked about their current medicines.

Routine ANC Test

Among the first ANC visit clients, urine protein/glucose testing was done for 55%, although this varied by region, with the highest in Afar (91%) and the lowest in Sidama (35%). Haemoglobin tests were conducted for 53% of the clients and syphilis testing for 65%; 67% discussed previous abortions, 45% stillbirth, 37% pregnancy-induced hypertension, 31% assisted deliveries and 24% multiple pregnancies, which were the most common complications discussed with ANC clients. Overall, any discussion of complications during prior pregnancy occurred 82% of the time, although this varies from region to region (**Table 6.7.2**).

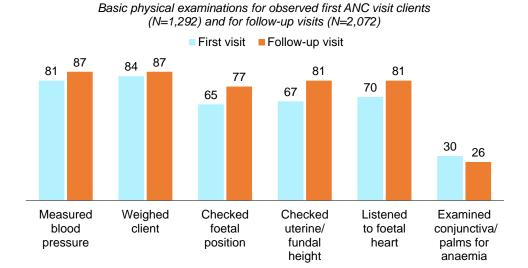
6.9 Basic Physical Examination and Preventive Interventions for Antenatal Care Clients

6.9.1 Basic Physical Examination and Preventive Interventions for Antenatal Care Clients by Facility Type, Managing Authority and Rural-urban Settings

Basic Physical Examination

Among all first ANC visit clients, 81% had their blood pressure measured, and 30% were examined with their conjunctiva/palms for anaemia, 84% of the clients were weighed, 67% were checked for uterine fundal height, and 65% of them were checked for foetal position (see **Figure 6.5**). Among first visit clients, 100% of the clients in the specialty clinics were checked for foetal position.

Figure 6.5 Basic physical examinations for observed first-visit ANC clients in facilities



Preventive Interventions

Among first ANC clients, 85% in medium clinics, 82% in health centres, 64% in general hospitals, 53% in referral hospitals and 52% in the primary hospital and health posts have or were prescribed iron or folic acid tablets during the first ANC visit; 73% from public health facilities, 62% from private health facilities have or have been prescribed iron or folic acid tablets from providers, 73% from the rural health facilities, and 71% from urban health facilities have or have been prescribed iron or folic acid tablets from providers.

Fifty-eight percent of ANC clients in health centres, 35% in referral and general hospitals, and 30% in primary hospital and health posts received an explanation about the purpose of iron or folic acid tablets, and 57% of ANC clients in health centres received an explanation about how to take the tablets. Clients from public health facilities received a better explanation of how to take tablets compared to the private health facilities (47% and 8%, respectively).

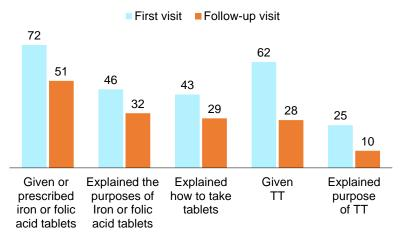
Sixty-seven percent of the first ANC visit clients in health centres and 69% in health posts received TT vaccine during the ANC first visit. Overall, the public health facility providers were more likely to provide, prescribe and explain the purposes of the drugs and vaccine.

Among follow-up visit ANC clients, 100% in specialty/higher clinics, 98% in referral hospitals and 95% in general hospitals had their blood pressure measured by the health care providers, although this was only 33% in health posts. In the specialty clinics, only 7% were checked for foetal position.

From all observed ANC clients, 85% had their weight checked, 84% had their blood pressure measured, only 28% had examinations for conjunctiva/palms for anaemia; and 62% have or have been prescribed iron or folic acid tablets from providers in all health facilities. Among all clients observed for consultation, only 17% received an explanation about the purpose of TT vaccine (**Table 6.8.1** and **Figure 6.6**).

Figure 6.6 Preventive interventions for ANC clients in facilities

Preventive interventions for ANC clients for first visit (N=2,181) and for follow-up visits (N=2,154)



6.9.2 Basic Physical Examination and Preventive Interventions for Antenatal Care by Regional Background

Basic Physical Examination

Table 6.8.2 shows that among first ANC visit clients, the physical examination and preventive interventions varied by region. All ANC clients whose consultation was observed had their blood pressure measured in Benishangul Gumuz and Gambela, while this was 57% in Addis Ababa. Foetal position was checked for all (100%) of clients in Harari, but only 17% for clients in Afar.

Preventive Measures

Among ANC follow-up clients, only 10% received an explanation about the purpose of TT vaccine. Overall, basic physical examination and preventive interventions for ANC varied by region (**Table 6.8.2**).

6.10 Counselling to Promote a Healthy Pregnancy Outcome

6.10.1 Counselling to Promote a Healthy Pregnancy Outcomes by Facility Type, Managing Authority and Rural-urban Settings

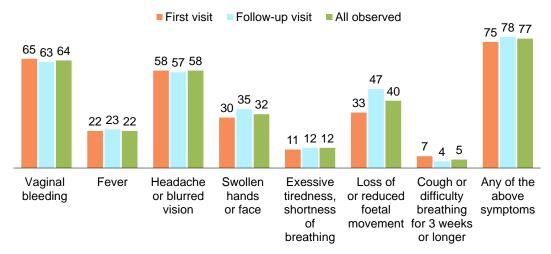
ANC providers are expected to routinely counsel clients to discuss pregnancy risk symptoms such as vaginal bleeding, fever, headache or blurred vision, swollen hands or face, excessive tiredness, shortness of breath and reduced or no foetal movement. Nutritional needs, breastfeeding and postpartum family planning are also required counselling topic areas.

Content of Counselling Related to Risk Symptoms

As shown in **Table 6.9.1**, among ANC clients, any risk symptoms were discussed during their consultation with 75% of first ANC visit clients and 78% of follow-up clients. Vaginal bleeding was discussed with 65% of the first ANC visit consultations and in 63% of the follow-up visit consultations. Overall, cough or difficulty breathing for 3 weeks or longer were minimal in the discussion (7% and 4% for first ANC visit clients and follow-up visit clients, respectively) (**Table 6.9.1** and **Figure 6.7**).

Figure 6.7 Counselling topics on risk symptoms during ANC consultation among observed ANC clients

Counselling topics on risk symptoms during ANC consultation among observed ANC clients for first visit (N=2,181), for follow-up visit (N=2,154), and for all (N=4,335)



6.10.2 Counselling to Promote a Healthy Pregnancy Outcome by Regional Background

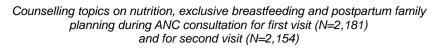
Among ANC visit clients, 90% in Afar and 82% in the Somali regions more often discussed the risk symptoms with providers compared to the other regions. First visit clients in Dire Dawa (30%) were less likely to discuss the risk symptoms compared to the other regions. More clients observed in Afar region (83%) had discussed risk symptoms related to vaginal bleeding with providers compared to those in Dire Dawa (20%) (**Table 6.9.2**).

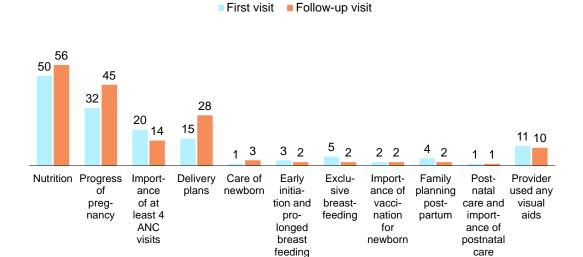
6.11 CONTENT OF ANC COUNSELLING RELATED TO NUTRITION, BREASTFEEDING AND FAMILY PLANNING

6.11.1 Content of ANC Counselling Related to Nutrition, Breastfeeding and Family Planning by Facility Type, Managing Authority and Rural-urban Settings

Nutrition during pregnancy was discussed during consultations with half (50%) of first-visit clients and 56% of follow-up clients in facilities (**Figure 6.8**). Thirty-three percent of the referral hospitals, 42% of the general hospital, 36% of the primary hospital, 56% of the health centre and 52% of health post clients were observed being counselled on nutrition during pregnancy in their first ANC visit. On the other hand, 32% of the referral hospital, 47% of the general hospital, 54% of the primary hospital, 57% of the health centre, and 63% of health post clients were observed being counselled on nutrition during pregnancy in their follow-up ANC visit. Only 16% of pregnant women in the private facilities are counselled about nutrition during pregnancy, while 53% in public facilities are advised about nutrition during their first ANC visit. The private facilities' performance on nutrition counselling increased in the follow-up visits to 59% (**Table 6.10.1**).

Figure 6.8 Counselling topics on nutrition, exclusive breast feeding and postpartum family planning during ANC consultation





The national average of first-visit clients with whom providers discuss the progress of the pregnancy is 32%, with 28% in referral hospitals, 43% in general hospitals, 49% in primary hospitals, 37% in health centres and 9% in health posts. During the follow-up ANC visits, 45% of the clients were counselled about the progress of pregnancy, and the performance of the health posts, referral hospitals, primary hospitals, general hospitals and health centres was 35%, 36%, 39%, 47% and 48%, respectively. Importance of at least 4 ANC visits was discussed with just two of every ten new ANC clients and 14% of the follow-up clients. Only 15% and 28% of the first and follow-up ANC clients were counselled about delivery plans, with none of the facility types performing above 27% during the first visit and 48% during the follow-up visit. (**Table 6.10.1**).

Other important counselling topics, such as care of newborn, early initiation and prolonged breastfeeding, exclusive breastfeeding, the importance of vaccination for the newborn, postpartum family planning and the use of visual aids to assist the counselling process were all negligible for both types of clients and in all types of facilities, with ranges from 1% to 5% for first ANC and 1% to 3% for follow-up ANC visits. Further information on the ANC counselling topics by managing authority are shown in **Table 6.10.1**.

6.11.2 Content of ANC Counselling Related to Nutrition, Breastfeeding and Family Planning by Regional Backgrounds

In relative terms, the proportion of first ANC clients counselled about nutrition during pregnancy was the highest in the Somali Region (65%) and lowest in Benishangul Gumuz (31%) and Addis Ababa (38%). During the follow-up visit, the highest performances were observed in Amhara (65%) and SNNP (61%), while the lowest performances were seen in Benishangul Gumuz (23%) and Addis Ababa (40%). Further detail on other ANC counselling topics is presented in **Table 6.10.2**.

6.12 CONTENT OF HEALTH EDUCATION COVERED AS REPORTED BY INTERVIEWED CLIENTS

6.12.1 Content of Health Education Covered as Reported by Interviewed Clients by Facility Type, Managing Authority and Rural-urban Settings

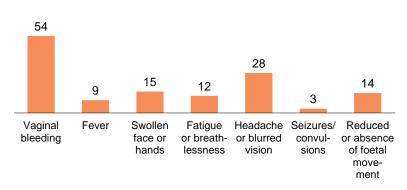
Tables 6.11.1 and **6.11.2** provide information on the percentages of ANC consultations in which the provider specifically counselled the client about the following seven danger symptoms: vaginal bleeding or spotting; fever; swollen hands, face, or body; fatigue or breathlessness; headache or blurred vision; seizure or convulsions; and loss of or reduced foetal movement. Only 51% of the observed ANC consultations included counselling on any of these seven symptoms.

Vaginal bleeding was the most frequently discussed topic, at 54%, while the proportion of women who said the providers discussed other warning topics ranged from 3% for seizures or convulsions to headache or blurred vision (28%) (**Table 6.11.1** and **Figure 6.9**).

The most (73%) commonly advised action for the warning signs was to seek care at a health facility, and this was done in all (100%) specialty/higher clinics, with the lowest figure reported in health posts (59%). Only 16% and 18% of interviewed clients at facilities

Figure 6.9 Pregnancy related warning signs discussed during ANC consultations in health facilities

Pregnancy-related warning signs discussed during ANC consultation in all health facilities (N=4,335)



reported having received counselling on using family planning after childbirth and the importance of exclusive breastfeeding, respectively. Similarly, only 30% and 35% of the clients said they were counselled on the supplies to prepare for delivery and planned place of delivery, respectively.

6.12.2 Content of Health Education Covered as Reported by Interviewed Clients by Regional Background

In Afar, Benishangul Gumuz and Gambela, 83%, 80% and 78% of the clients said the providers discussed vaginal bleeding, respectively. In Amhara, Gambela, Afar and Benishangul Gumuz regions, nearly 80% of clients said the providers advised the clients to seek care from a health facility.

6.13 ANTENATAL CARE CLIENTS' OPINION

During the exit interview, ANC clients were asked if they perceived specific service-related issues as a major or minor problem, or not a problem for them that day. **Tables 6.12.1** and **6.12.2** show that 1% to 12% of ANC clients reported at least one major complaint. The most frequent complaint was the waiting

time at the facility to see the provider (12%). Complaints about waiting time were mentioned most often by clients receiving care at referral hospitals (28%), medium clinics (42%) and private facilities (20%).

The average amount of time spent by the clients to obtain service after they reached the facility varied between 15 and 60 minutes, with the national average at 11 minutes. The longest wait time was reported in referral hospitals (60 minutes) and the shortest in health centres (15 minutes) and rural facilities (9 minutes). The longest wait time was reported in Addis Ababa (33 minutes), while the shortest wait time by region was 2 minutes, which was reported in Afar and Somali regions.

The average amount of money paid in facilities was 294 ETB. The service fee for ANC was higher in private facilities (467 ETB) compared to the public facilities (82 ETB). The highest service fee for ANC was reported in SNNP (597 ETB), Addis Ababa (384 ETB) and Harari (379 ETB). Further details of ANC clients' complaints, waiting time length and ANC service fee by facility type, managing authority, residence and regions are shown in **Table 6.12.1** and **Table 6.12.2**.

6.14 MANAGEMENT AND SUPPORT SYSTEM

Provider Training and Supervision

Providers who have received recent training can be expected to have more up-to-date knowledge about their particular service area. Overall, only 15% of ANC providers received in-service training related to ANC during the 24 months before the survey. Over 40% of ANC care providers in Harari and Afar, 8% in SNNP and 12% in Oromia received in-service training related to ANC during the 24 months before the survey. Seven in ten (70%) ANC care providers received personal supervision during the six months before the study. The highest proportion of ANC care providers receiving personal supervision was reported in specialty/higher clinics (94%) and Dire Dawa (85%). Only 10% of ANC care providers received training related to ANC and personal supervision during the six months before the survey. Further details of ANC training in the previous 24 months and personal supervision in the six months before the survey are shown in **Table 6.13** and **Figure 6.10**.

Figure 6.10 Reported percentage of training and supervisions received by ANC providers by region

Training and supervision for providers by region (N=3,424)

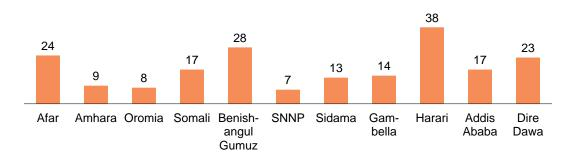


Table 6.14 shows that 7% of providers reported that they had received in-service training on counselling for ANC clients, complications of pregnancy and their management, and ANC screening in the past 24 months before the survey. Among public facilities, providers in the health posts were more likely to receive training on ANC counselling, ANC screening, complications of pregnancy and family planning during the past 24 months. The proportion of care providers who have ever received training at any time on

ANC related topics such as ANC counselling, ANC screening, complications of pregnancy, family planning, sexually transmitted infections, intermittent preventive treatment of malaria in pregnancy, and comprehensive abortion care ranged between 8% for sexually transmitted infections to 56% for family planning (**Table 6.14**).

6.15 Prevention of Mother-to-Child Transmission of HIV (PMTCT)

6.15.1 PMTCT Service Availability

Overall, 79% of the facilities that offer ANC provided any PMTCT-related services, with the most frequent being HIV testing for pregnant women (76%) and family planning counselling for HIV-positive pregnant women (76%), followed by nutritional counselling for HIV+ pregnant women and their infants (74%) and infant and young child feeding counselling (73%). Antiretroviral prophylaxis for HIV-positive pregnant women was the least available (39%) component of the PMTCT service. Only 39% and 42% of the facilities provided prophylaxis for HIV+ pregnant women and infants born to HIV+ women, respectively. Further details on the availability of services for PMTCT by facility type, managing authority and region are available in **Table 6.15**.

6.15.2 PMTCT Service Readiness

The facilities that offered ANC were explored for their readiness to provide PMTCT service in terms of guidelines, trained staff, equipment, diagnostic capacity and medicines.

About 20% and 11% of health facilities had at least one trained ANC providers on PMTCT as well as infant and young child feeding, respectively. The proportion of health facilities with PMTCT and infant and young child feeding guidelines was 42% and 36%, respectively. Afar, Oromia, Somali and Sidama regions were found to be the least-ready regions with the availability of guidelines and staff trained for PMTCT services. Health facilities in Somali, SNNP and areas of Sidama reported the lowest availability of antiretroviral medicines for PMTCT.

Over three-quarters (77%) of the health facilities had visual and auditory privacy in the ANC rooms. Only 31% of the health facilities had the capacity for dried blood spot testing (DBS). For the proportion of health facilities with antiretroviral medicines, 44% had maternal ARVs, 42% had NVP syrup and 32% had AZT syrup. None of the specialty/higher clinics had any antiretroviral medicines (**Table 6.16**).

6.16 MALARIA SERVICES IN FACILITIES OFFERING ANTENATAL CARE SERVICES

Malaria during pregnancy can be fatal or cause poor pregnancy outcomes. Measures must be taken to prevent its occurrence during pregnancy and treat it promptly. The ability to do this depends on the availability of proper medicines, diagnostics and appropriate interventions during ANC visits.

Among health facilities that provide ANC, 14% had staff trained in malaria management and a quarter of the facilities had ITNs. Nearly half of the facilities had ACT (48%) and 12% had quinine for treating malaria. Nine in ten (89%) facilities had iron or folic acid; 54% had RDT or microscopy, 47% had malaria RDT and 16% had malaria microscopy.

Compared to other public health facilities, the proportion of health posts with ITNs was low at 23%. Health posts also had low ACT (39%) and quinine (7%) availability compared to the health centres and hospitals.

The proportion of private facilities with staff trained in malaria management, and having ITNs, ACT and quinine, was low compared to the public facilities. There were wide variations in facility readiness by region (**Table 6.17**).

6.17 MALARIA TRAINING FOR ANTENATAL SERVICE PROVIDERS

The interviews with ANC care providers showed that only 10%, 8% and 8% had training in malaria diagnosis, performing rapid malaria diagnostic tests, and malaria case management and treatment in the 24 months before the study, respectively. Twenty-four percent, 21% and 22% of ANC care providers reported they had ever received training on malaria treatment, performing rapid malaria diagnosis and malaria case management, respectively. The ANC providers in the health posts were more likely to receive training, with 24% trained in malaria diagnosis, 23% in performing rapid malaria tests and 22% in malaria case management. The ANC care providers in private facilities were less likely to have any of the above training than those in the public facilities (**Table 6.19**).

6.18 AVAILABILITY OF POST-ABORTION CARE (PAC) SERVICES

Only 43% of facilities (excluding health posts) offer post-abortion care services, 27% of facilities had guidelines for post-abortion care services, 29% of facilities had trained providers, while 36% of facilities had a register for post-abortion care services. Among medical equipment required for quality post-abortion care services, 39% had speculum, 34% had vacuum aspirator while only 18% of facilities had D&C kid available (**Table 6.20**).

LIST OF TABLES

•	Table 6.1	Availability of antenatal care services
	Table 6.2	Guidelines, trained staff and basic equipment for antenatal care services
	Table 6.3	Items for infection control during provision of antenatal care
	Table 6.4	Diagnostic capacity
	Table 6.5	Availability of medicines for routine antenatal care
	Table 6.6	Characteristics of observed antenatal care clients
•	Table 6.7.1	General assessment and client history for observed first-visit antenatal care clients, by facility type, managing authority and location
•	Table 6.7.2	General assessment and client history for observed first-visit antenatal care clients, by region
•	Table 6.8.1	Basic physical examinations and preventive interventions for antenatal care clients, by facility type, managing authority and location
•	Table 6.8.2	Basic physical examinations and preventive interventions for antenatal care clients, by region
•	Table 6.9.1	Content of antenatal care counselling related to risk symptoms by facility type, managing authority and location
	Table 6.9.2	Content of antenatal care counselling related to risk symptoms, by region
•	Table 6.10.1	Content of antenatal care counselling related to nutrition, breastfeeding and
		family planning, by facility type, managing authority and location
•	Table 6.10.2	Content of antenatal care counselling related to nutrition, breastfeeding and family planning, by region
•	Table 6.11.1	Antenatal care clients' reported health education received and knowledge of pregnancy-related warning signs, by facility type, managing authority and location
٠	Table 6.11.2	Antenatal care clients' reported health education received and knowledge of pregnancy-related warning signs, by region
•	Table 6.12.1	Feedback from antenatal care clients, by facility type, managing authority and location
•	Table 6.12.2	Feedback from antenatal care clients, by region
	Table 6.13	Supportive management for providers of antenatal care services
	Table 6.14	Training for antenatal care service providers
•	Table 6.15	Availability of services for prevention of mother-to-child transmission of HIV in facilities that offer antenatal care services
•	Table 6.16	Guidelines, trained staff, equipment, diagnostic capacity and medicines for prevention of mother-to-child transmission of HIV
ı,	Table 6.17	Malaria services in facilities that offer antenatal care services
•	Table 6.18.1	Malaria prevention interventions for antenatal care clients: insecticide-treated bed nets and intermittent preventive treatment during pregnancy, by facility type, managing authority and location
•	Table 6.18.2	Malaria prevention interventions for antenatal care clients: insecticide-treated bed nets and intermittent preventive treatment during pregnancy, by region
	Table 6.19	Malaria training for antenatal care service providers
•	Table 6.20	Availability of post-abortion care (PAC) services

Table 6.1 Availability of antenatal care services

Among all facilities, the percentage that offer antenatal care (ANC) services and, among facilities that offer ANC services, the percentages that offer the service on the indicated number of days per week, and the percentages that provide tetanus toxoid vaccine to pregnant women, by background characteristics, Ethiopia SPA 2021–22

Background	Percentage of facilities that	Number of	ANC service	facilities that ones are offered over of days per		Percentage of facilities that provide tetanus toxoid vaccine to pregnant	Tetanus toxoid vaccine every day ANC is	Number of facilities that
characteristic	offer ANC	facilities	1–2	3–4	5 or more	women ²	offered	offer ANC
Facility type								
Referral hospital	91	2	0	0	100	79	79	2
General hospital	98	7	1	1	97	78	73	7
Primary hospital	99	15	0	1	99	75	72	15
Health centre	100	181	0	0	100	95	94	181
Heath post	80	755	9	5	82	82	61	604
Specialty/higher clinic	8	7	0	0	100	42	42	1
Medium clinic	39	92	0	0	100	9	8	36
Lower clinic	20	97	0	0	100	2	2	19
Managing authority								
Public	84	960	7	4	86	85	69	802
Private	32	198	0	Ö	99	11	10	63
Region								
Afar	59	19	14	0	86	70	50	11
Amhara	69	250	3	Ö	97	85	74	171
Oromia	83	430	5	5	89	76	60	357
Somali	81	74	Ö	3	93	83	73	60
Benishangul Gumuz	45	23	12	Ö	88	98	98	10
SNNP	70	261	12	5	75	85	65	182
Sidama	94	44	16	3	69	84	67	42
Gambela	55	17	12	0	88	61	50	9
Harari	69	4	3	3	93	95	95	2
Addis Ababa	49	33	0	0	99	39	38	16
Dire Dawa	75	5	0	0	100	86	77	4
Urban/rural								
Urban	57	271	3	0	97	69	65	154
Rural	80	887	7	4	85	82	65	711
National	75	1,158	6	3	87	80	65	865

¹ Some facilities offer ANC services less frequently than one day per week, so the total percentage may be less than 100%. ² Among facilities that offer ANC services, the percentages that provide tetanus toxoid vaccine to pregnant women

Table 6.2 Guidelines, trained staff and basic equipment for antenatal care services

Among facilities that offer antenatal care (ANC) services, the percentage with guidelines, at least one staff member recently trained on ANC service delivery and the indicated equipment observed to be available on the day of the survey, by background characteristics, Ethiopia SPA 2021–22

	Percentage that offer AN	e of facilities IC that have:			Equi	ipment			
Background characteristic	Guidelines on ANC ¹	Staff trained for ANC ²	Blood pressure apparatus ³	Stethoscope	Adult weighing scale	Foetal stethoscope	Measuring tape ⁴	Examination bed or couch	Number of facilities that offer ANC
Facility type									
Referral hospital	62	52	100	97	97	90	55	97	2
General hospital	67	42	96	91	93	93	69	100	7
Primary hospital	68	34	77	75	79	94	54	100	15
Health centre	64	27	87	90	94	87	66	98	181
Heath post	48	21	41	56	51	55	44	69	604
Specialty/higher clinic	42	28	100	100	100	83	83	100	1
Medium clinic	57	16	92	96	91	70	56	100	36
Lower clinic	25	2	100	88	83	63	38	87	19
Managing authority									
Public	52	23	52	64	62	63	49	76	802
Private	50	13	92	91	85	71	50	96	63
Region									
Afar	42	51	78	87	70	56	35	96	11
Amhara	63	26	55	70	69	59	39	73	171
Oromia	51	21	59	63	61	60	63	74	357
Somali	42	34	81	89	79	53	51	77	60
Benishangul Gumuz	78	49	90	100	80	99	36	100	10
SNNP	45	13	30	58	52	70	32	82	182
Sidama	45	22	45	50	59	78	41	92	42
Gambela	21	15	82	86	93	67	40	79	9
Harari	58	79	80	86	97	93	49	97	2
Addis Ababa	87	28	98	94	97	79	65	98	16
Dire Dawa	47	48	94	100	87	88	58	95	4
Urban/rural									
Urban	55	23	74	84	84	73	63	94	154
Rural	51	22	51	63	59	61	46	74	711
National	52	22	55	66	63	63	49	78	865

Note: For intermittent preventive treatment guidelines, see Chapter 11, on malaria.

The guidelines for ANC and staff trained in ANC are the training domain and the blood pressure apparatus indicator is the equipment domain for assessing readiness to provide ANC services within the health facility assessment methodology proposed by WHO and USAID 2012.

National ANC guidelines or other guidelines relevant to antenatal care

Facility has at least one interviewed staff member that provides ANC services who reports receiving in-service training in some aspect of antenatal care

during the 24 months before the survey. The training must have involved structured sessions, and does not include individual instruction that a provider might have received during routine supervision.

³ Functioning digital blood pressure apparatus or else a functioning manual sphygmomanometer and a stethoscope

⁴ For measuring fundal height

Table 6.3 Items for infection control during provision of antenatal care

Among facilities that offer antenatal care (ANC) services, the percentages with indicated items for infection control observed to be available at the service site on the day of the survey, by background characteristics, Ethiopia SPA 2021–22

		Percentag	e of facilities	that offer AN	C that have ite	ms for infec	tion control		
-					Soap and running water or else				Number of
			Soap and	Alcohol-	alcohol-				facilities
Background		Running	running	based hand	based hand	Latex	Sharps	Waste	that offer
characteristic	Soap	water1	water	disinfectant	disinfectant	gloves ²	container	receptacle3	ANC
Facility type									
Referral hospital	76	90	76	93	97	90	100	83	2
General hospital	74	81	72	97	97	84	92	81	7
Primary hospital	60	63	56	93	96	83	82	59	15
Health centre	33	38	30	85	85	86	94	58	181
Heath post	42	32	26	82	83	85	96	36	604
Specialty/higher clinic	58	72	42	100	100	89	89	89	1
Medium clinic	81	81	81	86	99	99	93	86	36
Lower clinic	72	77	68	100	100	98	96	47	19
Managing authority									
Public	40	34	27	83	84	85	96	42	802
Private	79	81	78	91	99	99	91	71	63
Region									
Afar	46	22	12	83	85	92	86	61	11
Amhara	58	45	43	99	99	95	100	44	171
Oromia	44	35	30	84	86	93	94	52	357
Somali	45	48	38	69	72	85	85	58	60
Benishangul Gumuz	46	68	42	73	85	80	100	71	10
SNNP	24	26	16	77	79	70	96	20	182
Sidama	31	36	25	63	63	62	99	25	42
Gambela	26	22	22	81	81	85	87	27	9
Harari	70	70	65	88	88	94	98	58	2
Addis Ababa	91	91	89	89	97	99	88	90	16
Dire Dawa	57	59	48	92	95	93	92	66	4
Urban/rural									
Urban	59	59	51	91	94	93	94	64	154
Rural	39	33	27	82	83	85	95	39	711
National	43	37	31	83	85	86	95	44	865

¹ Piped water, water in bucket with specially fitted tap, or water in pour pitcher

Non-latex equivalent gloves are acceptable.
 Waste receptacle with plastic bin liner

Table 6.4 Diagnostic capacity

Among facilities, excluding health posts, that offer antenatal care (ANC) services, the percentages with the capacity to conduct the indicated tests in the facility, by background characteristics, Ethiopia SPA 2021–22

	F	ercentage of fa	acilities that offer	ANC that have th	e indicated tests		
Background characteristic	Haemoglobin ¹	Urine protein ²	Urine glucose ³	Blood grouping and Rhesus factor ⁴	Syphilis ⁵	HIV ⁶	Number of facilities that offer ANC
Facility type							
Referral hospital	100	100	100	97	100	100	2
General hospital	97	98	99	97	95	99	7
Primary hospital	85	93	91	98	97	99	15
Health centre	30	74	69	79	79	98	181
Specialty/higher clinic	100	100	100	100	100	69	1
Medium clinic	80	82	86	86	83	41	36
Lower clinic	3	4	4	3	3	23	19
Managing authority							
Public	35	76	71	81	81	98	198
Private	59	60	63	62	61	42	63
Region							
Afar	28	31	35	62	41	91	5
Amhara	43	76	76	83	80	87	59
Oromia	34	67	62	74	75	83	103
Somali	55	64	58	66	66	94	13
Benishangul Gumuz	69	90	90	84	90	78	3
SNNP	30	80	77	73	78	95	43
Sidama	35	60	57	67	75	93	11
Gambela	40	45	45	35	39	49	5
Harari	79	100	100	100	100	86	1
Addis Ababa	91	98	97	100	87	56	16
Dire Dawa	94	94	94	91	94	94	2
Urban/rural							
Urban	59	81	79	85	81	80	115
Rural	26	65	62	70	72	89	146
National	41	72	69	76	76	85	261

Note: The haemoglobin and urine protein measures presented in the table are the diagnostics domain for assessing readiness to provide ANC services within the health facility assessment methodology proposed by WHO and USAID 2012.

Capacity to conduct any haemoglobin test in the facility

Dip sticks for urine protein

Dip sticks for urine glucose

⁴ Anti-A, anti-B and anti-D reagents, plus an incubator, Coomb's reagent and glass slides all present

Rapid test for syphilis, Venereal Disease Research Laboratory (VDRL) test, polymerase chain reaction (PCR), or rapid plasma reagent (RPR)
 Facility reported that it had the capacity to conduct HIV testing in the facility, either by rapid diagnostic testing or ELISA and an unexpired HIV rapid diagnostic test kit was observed to be available in the facility on the day of the survey, or dynabeads test with vortex mixer was observed to be available in the facility on the day of the visit, or western blot test was observed to be available in the facility on the day of the visit.

Table 6.5 Availability of medicines for routine antenatal care

Among facilities that offer antenatal care (ANC) services, percentages with essential medicines and tetanus toxoid vaccine for ANC observed to be available on the day of the survey, by background characteristics, Ethiopia SPA 2021–22

	F	Percentage of fa	acilities that offer A	NC that have in	dicated medicine	S	Number of
Background characteristic	Iron tablets	Folic acid tablets	Combined iron and folic acid	Iron or folic acid tablets	Tetanus toxoid vaccine	Insecticide treated bednet ¹	facilities that offer ANC
Facility type							
Referral hospital	48	55	86	90	93	10	2
General hospital	52	69	75	87	86	11	7
Primary hospital	38	63	86	94	80	10	15
Health centre	52	47	91	96	95	23	181
Heath post	36	29	83	91	57	18	604
Specialty/higher clinic	31	31	72	72	42	0	1
Medium clinic	22	18	32	33	18	5	36
Lower clinic	16	19	30	30	2	13	19
Managing authority							
Public	40	34	85	92	66	19	802
Private	22	26	38	39	17	7	63
Region							
Afar	63	39	61	77	59	20	11
Amhara	44	39	79	91	78	32	171
Oromia	39	32	78	84	55	12	357
Somali	66	57	72	87	75	44	60
Benishangul Gumuz	46	51	99	100	100	24	10
SNNP	20	20	95	98	59	12	182
Sidama	47	29	87	94	62	8	42
Gambela	14	13	60	60	61	20	9
Harari	37	42	94	94	81	34	2
Addis Ababa	42	45	72	76	46	2	16
Dire Dawa	29	36	81	85	79	49	4
Urban/rural							
Urban	43	50	69	79	69	10	154
Rural	37	29	84	91	62	20	711
National	38	33	81	89	63	18	865

Note: The medicines and vaccine presented in the table are the medicines and commodities domain for assessing readiness to provide ANC services within the health facility assessment methodology proposed by WHO and USAID 2012.

Medicines for treatment of active malaria and for intermittent preventive treatment of malaria in pregnancy (IPTp) are presented in Table 6.17.

¹ Insecticide treated bed nets (ITNs, LLINs)

Table 6.6 Characteristics of observed antenatal care clients

Among antenatal care (ANC) clients whose consultations were observed, the percentages making a first or a follow-up ANC visit, the percentage for whom this was their first pregnancy, and the percent distribution by estimated gestational status, by background characteristics, Ethiopia SPA 2021–22

		of ANC clients							
	mak	king:	Percentage of		Gestation	onal age		_	
Background characteristic	First ANC visit for this pregnancy	Follow-up visit for this pregnancy	ANC clients for whom this was first pregnancy	First trimester (<13 weeks)	Second trimester (13–26 weeks)	Third trimester (27–45 weeks)	Missing	Total percent	Number of observed ANC clients
Facility type									
Referral hospital	41	59	23	4	29	67	0	100	98
General hospital	45	55	27	9	36	54	2	100	220
Primary hospital	48	52	25	4	40	56	0	100	489
Health centre	48	52	25	7	44	49	1	100	2,735
Heath post	63	37	51	9	62	28	1	100	591
Specialty/higher clinic	17	83	52	0	26	74	0	100	4
Medium clinic	66	34	68	47	28	25	0	100	142
Lower clinic	75	25	30	0	63	37	0	100	57
Managing authority									
Public	50	50	29	7	45	47	1	100	3,918
Private	51	49	39	19	37	44	0	100	417
Region									
Afar	36	64	26	6	45	49	0	100	46
Amhara	44	56	28	9	50	39	2	100	726
Oromia	54	46	32	8	48	43	1	100	1,959
Somali	71	29	16	5	47	48	0	100	203
Benishangul Gumuz	33	67	11	4	54	42	0	100	47
SNNP	46	54	28	2	39	59	0	100	769
Sidama	43	57	28	2	44	52	2	100	186
Gambela	47	53	39	8	52	39	0	100	50
Harari	50	50	25	9	41	50	0	100	16
Addis Ababa	48	52	42	27	26	47	1	100	299
Dire Dawa	48	52	17	21	22	55	1	100	34
Urban/rural									
Urban	48	52	30	9	40	50	1	100	1,880
Rural	52	48	30	7	48	44	1	100	2,455
National	50	50	30	8	45	46	1	100	4,335

Table 6.7.1 General assessment and client history for observed first-visit antenatal care clients, by facility type, managing authority and location

Among all first-visit antenatal care (ANC) clients whose consultations were observed, the percentage for whom the consultation included the collection of the indicated client history items and routine tests and, among first-visit ANC clients with a prior pregnancy, the percentage whose consultation included the indicated client history items related to prior pregnancy, by background characteristics, Ethiopia SPA 2021–22

				Faci	lity type				Managin	g authority	Urba	n/rural	_
	Referral	General	Primary	Health		Specialty/	Medium		· · ·				
Components of consultation	hospital	hospital	hospital	centre	Heath post	Higher clinic	clinic	Lower clinic	Public	Private	Urban	Rural	National
Client history													
Client's age	33	22	41	33	60	0	84	80	37	80	42	40	41
Date of last menstrual period	80	78	84	79	72	73	31	48	77	56	75	76	75
Any prior pregnancy ¹	84	81	89	85	58	100	45	55	80	63	80	77	78
Medicines client currently taking	22	18	16	10	24	0	37	1	13	27	16	14	15
All elements relevant to client history ²	5	5	9	3	0	0	6	1	3	10	6	1	3
Routine tests													
Urine protein or glucose test	71	77	77	64	4	100	72	11	55	60	77	39	55
Haemoglobin test	65	77	79	58	14	27	72	9	53	59	74	39	53
Blood grouping	64	76	75	67	14	27	71	9	58	58	74	48	58
Syphilis test	69	76	81	76	*	100	82	9	65	64	77	56	65
Number of first-visit ANC clients	40	98	234	1,300	371	1	94	43	1,969	212	908	1,273	2,181
Prior pregnancy-related complications													
Stillbirth	47	40	37	46	57	100	33	32	47	26	49	42	45
Death of infant during first week after birth	24	25	16	25	10	0	0	2	23	5	22	22	22
Heavy bleeding during labour or postpartum	14	17	11	17	17	0	0	2	17	4	17	14	16
Assisted delivery	50	46	40	30	15	27	68	6	31	39	37	27	31
Previous abortion	68	63	72	67	68	73	86	28	68	61	70	65	67
Multiple pregnancies	15	18	20	25	20	0	66	6	23	33	23	25	24
Prolonged labour	12	11	5	12	13	0	0	6	11	4	10	11	11
Pregnancy-induced hypertension	29	37	42	39	10	0	85	6	36	51	37	36	37
Pregnancy-related convulsions	7	8	12	12	0	0	52	6	10	28	14	10	12
High fever or infection during prior pregnancy	5	7	11	10	18	0	0	4	10	14	7	13	10
Any aspect of complications during a prior pregnancy	87	81	81	83	88	100	90	34	84	67	83	82	82
Number of first-visit ANC clients with prior pregnancy	31	71	170	968	119	1	29	27	1,307	109	637	779	1,416

^{*} Syphilis test is not conducted in health posts.

¹ This includes any questions that would indicate if the client has had a prior pregnancy.

² Client's age, last menstrual period, medicines, and questions to determine if there has been a prior pregnancy

Table 6.7.2 General assessment and client history for observed first-visit antenatal care clients, by region

Among all first-visit antenatal care (ANC) clients whose consultations were observed, the percentage for whom the consultation included the collection of the indicated client history items and routine tests and, among first-visit ANC clients with a prior pregnancy, the percentage whose consultation included the indicated client history items related to prior pregnancy, by region, Ethiopia SPA 2021–22

						Region						
					Benishangul							
Components of consultation	Afar	Amhara	Oromia	Somali	Gumuz	SNNP	Sidama	Gambela	Harari	Addis Ababa	Dire Dawa	National
Client history												
Client's age	50	30	34	78	44	43	38	57	20	73	50	41
Date of last menstrual period	84	81	79	57	90	83	65	62	64	43	63	75
Any prior pregnancy ¹	95	84	77	80	79	86	78	50	69	61	83	78
Medicines client currently taking	29	10	13	25	7	16	5	8	2	32	28	15
All elements relevant to client history ²	11	2	1	6	2	8	0	7	0	5	14	3
Routine tests												
Urine protein or glucose test	91	84	45	49	100	53	35	43	85	84	58	55
Haemoglobin test	95	76	42	52	94	54	36	55	85	85	58	53
Blood grouping	91	73	51	33	90	70	40	34	85	82	53	58
Syphilis test	95	85	61	42	91	63	45	54	88	82	63	65
Number of first-visit ANC clients	16	320	1,056	144	16	356	79	24	8	145	16	2,181
Prior pregnancy-related complications												
Stillbirth	77	53	42	60	62	37	36	54	26	47	48	45
Death of infant during first week after birth	59	28	21	26	12	13	15	29	0	31	40	22
Heavy bleeding during labour or postpartum	57	16	6	47	22	21	11	38	3	29	31	16
Assisted delivery	48	31	26	46	39	35	17	43	8	54	40	31
Previous abortion	80	70	67	58	71	73	55	38	26	75	42	67
Multiple pregnancies	37	16	22	56	17	23	3	45	0	36	24	24
Prolonged labour	51	12	6	29	4	9	6	37	0	19	17	11
Pregnancy-induced hypertension	38	40	40	20	66	32	21	47	14	54	34	37
Pregnancy-related convulsions	32	18	8	7	12	9	6	37	3	36	20	12
High fever or infection during prior pregnancy	29	10	6	19	3	11	23	29	0	14	13	10
Any aspect of complications during a prior pregnancy	100	77	82	86	77	87	78	60	49	87	71	82
Number of first-visit ANC clients with prior pregnancy	12	228	643	114	14	236	59	15	6	76	14	1,416

¹ This includes any questions that would indicate if the client has had a prior pregnancy.

² Client's age, last menstrual period, medicines and questions to determine if there has been a prior pregnancy

Table 6.8.1 Basic physical examinations and preventive interventions for antenatal care clients, by facility type, managing authority and location

Among antenatal care (ANC) clients whose consultations were observed, the percentages for whom the consultation included the indicated physical examinations and the indicated preventive interventions, according to ANC visit status, by background characteristics, Ethiopia SPA 2021–22

				Facilit	y type				Managin	g authority	Urba	n/rural	
Components of consultation	Referral hospital	General hospital	Primary hospital	Health centre	Heath post	Specialty/ Higher clinic	Medium clinic	Lower clinic	Public	Private	Urban	Rural	National
Compensate of conductation	Поорна	Поорна	Поорна		VISIT ANC		Olli lio	Omno	1 05110	Tilvato	Olban	rtarar	radional
Basic physical examination													
Measured blood pressure	98	93	91	92	39	100	40	100	82	72	87	77	81
Weighed client	94	92	89	86	78	0	44	92	85	71	84	84	84
Checked foetal position (at least 8m pregnant)	75	67	78	63	0	100	84	-	61	93	66	64	65
Checked uterine/fundal height ¹	80	80	83	70	40	27	51	100	66	77	65	68	67
Listened to foetal heart (at least 5m pregnant) ²	82	83	88	67	58	27	87	96	68	95	71	69	70
Examine conjunctiva/palms for anaemia	30	33	23	30	36	100	14	7	31	19	21	36	30
Preventive interventions													
Provider gave or prescribed iron or folic acid tablets Provider explained purpose of iron or folic acid	53	64	52	82	52	73	85	76	73	62	71	73	72
tablets	35	35	30	58	30	27	17	26	49	18	44	48	46
Provider explained how to take tablets	27	27	26	57	27	73	3	11	47	8	36	48	43
Provider gave or prescribed tetanus toxoid vaccine	40	43	40	67	69	73	70	23	65	41	57	66	62
Provider explained purpose of tetanus toxoid vaccine	16	24	16	26	38	27	5	2	27	5	24	25	25
Number of ANC clients	40	98	234	1,300	371	1	94	43	1,969	212	908	1,273	2,181
Number of ANC clients at least 8 months pregnant	11	15	35	69	6	0	2	0	121	17	79	59	137
Number of ANC clients at least 5 months pregnant	29	58	161	711	272	1	19	41	1,185	107	477	815	1,292
				FOLLOW-	-UP VISIT AI	NC CLIENT							
Basic physical examination													
Measured blood pressure	98	95	89	94	33	100	70	100	87	85	91	83	87
Weighed client	96	93	81	89	82	94	70	93	88	77	87	88	87
Checked foetal position (at least 8m pregnant)	78	72	68	80	5	7	54	72	79	56	65	91	77
Checked uterine/fundal height ¹	84	83	67	83	86	89	35	93	84	51	70	89	81
Listened to foetal heart (at least 5m pregnant) ²	83	86	87	83	66	89	39	84	82	77	77	84	81
Examine conjunctiva/palms for anaemia	20	27	18	27	27	0	29	64	26	24	19	32	26
Preventive interventions													
Provider gave or prescribed iron or folic acid tablets Provider explained purpose of iron or folic acid	34	39	43	49	77	17	58	81	51	48	45	56	51
tablets	23	23	18	34	48	69	25	19	34	16	24	39	32
Provider explained how to take tablets	13	17	15	32	40	11	20	26	31	11	20	37	29
Provider gave or prescribed tetanus toxoid vaccine	20	27	22	26	53	0	17	74	29	21	22	34	28
Provider explained purpose of tetanus toxoid vaccine	10	10	6	10	14	16	8	12	10	7	10	10	10
Number of ANC clients	57	122	255	1,435	220	3	48	14	1,949	205	972	1,182	2,154
Number of ANC clients at least 8 months pregnant	33	48	96	477	6	3	9	4	615	60	377	298	675
Number of ANC clients at least 5 months pregnant	56	110	247	1,406	193	3	43	14	1,882	189	933	1,139	2,072

Continued...

Tabl	ما	e s	1	۱—۱	\sim	ntin	hau

				Facilit	ty type				Managin	gauthority	Urbai	n/rural	
Components of consultation	Referral hospital	General hospital	Primary hospital	Health centre	Heath post	Specialty/ Higher clinic	Medium clinic	Lower clinic	Public	Private	Urban	Rural	National
				ALL OBS	ERVED ANC	CLIENTS							
Basic physical examination													
Measured blood pressure	98	94	90	93	37	100	50	100	85	78	89	80	84
Weighed client	95	92	85	88	79	78	53	92	87	74	85	86	85
Checked foetal position (at least 8m pregnant)	77	71	71	78	2	13	58	72	76	64	65	87	75
Checked uterine/fundal height ¹	82	82	75	77	57	78	45	98	75	64	67	78	74
Listened to foetal heart (at least 5m pregnant) ²	83	85	87	78	61	78	54	93	76	83	75	78	77
Examine conjunctiva/palms for anaemia	24	30	21	29	33	17	19	21	29	21	20	34	28
Preventive interventions													
Provider gave or prescribed iron or folic acid tablets Provider explained purpose of iron or folic acid	42	50	47	65	62	27	76	77	62	55	57	65	62
tablets	28	28	24	46	37	62	20	25	42	17	34	44	39
Provider explained how to take tablets	19	21	20	44	32	22	9	14	39	10	28	43	36
Provider gave or prescribed tetanus toxoid vaccine	28	34	31	46	63	13	52	35	47	31	39	51	46
Provider explained purpose of tetanus toxoid vaccine	13	16	11	17	29	17	6	5	19	6	17	18	17
Number of ANC clients	98	220	489	2,735	591	4	142	57	3,918	417	1,880	2,455	4,335
Number of ANC clients at least 8 months pregnant	43	63	131	546	13	3	11	4	736	77	456	357	812
Number of ANC clients at least 5 months pregnant	86	168	407	2,117	465	4	62	55	3,068	296	1,410	1,953	3,364

Note: See Table 6.18 for information on insecticide-treated mosquito bed nets (ITNs).

¹ Either by palpating the client's abdomen or by using an ultrasound device to assess gestational age of foetus, or by using a tape measure to measure the fundal height ² Either with a foetal stethoscope or by using an ultrasound device

Table 6.8.2 Basic physical examinations and preventive interventions for antenatal care clients, by region

Among antenatal care (ANC) clients whose consultations were observed, the percentages for whom the consultation included the indicated physical examinations and the indicated preventive interventions, according to ANC visit status, by region, Ethiopia SPA 2021–22

						Region						
					Benishangul							
Components of consultation	Afar	Amhara	Oromia	Somali	Gumuz	SNNP	Sidama	Gambela	Harari	Addis Ababa	Dire Dawa	National
				FIRST VISIT	T ANC CLIENT							
Basic physical examination												
Measured blood pressure	95	94	84	86	100	69	64	100	93	57	92	81
Weighed client	95	95	87	87	100	70	70	87	87	65	99	84
Checked foetal position (at least 8m pregnant)	17	83	60	18	-	88	94	-	100	62	60	65
Checked uterine/fundal height ¹	60	58	73	45	96	75	60	71	32	46	64	67
Listened to foetal heart (at least 5m pregnant) ²	44	80	67	39	92	85	75	50	52	73	48	70
Examine conjunctiva/palms for anaemia	40	13	41	48	12	14	19	22	43	14	29	30
Preventive interventions												
Provider gave or prescribed iron or folic acid tablets	83	85	67	77	80	68	84	62	77	81	69	72
Provider explained purpose of iron or folic acid tablets	58	61	42	33	57	52	62	37	14	34	68	46
Provider explained how to take tablets	48	48	41	20	73	53	62	37	45	32	67	43
Provider gave or prescribed tetanus toxoid vaccine	74	68	62	64	91	55	56	37	52	75	61	62
Provider explained purpose of tetanus toxoid vaccine	39	31	19	18	35	38	36	16	14	21	61	25
Number of ANC clients	16	320	1,056	144	16	356	79	24	8	145	16	2,181
Number of ANC clients at least 8 months pregnant	1	10	67	11	0	32	3	0	1	10	2	137
Number of ANC clients at least 5 months pregnant	10	130	661	100	11	260	65	13	4	31	7	1,292
			FC	DLLOW-UP V	ISIT ANC CLIEN	Т						
Basic physical examination												
Measured blood pressure	90	99	87	98	100	76	71	94	93	87	93	87
Weighed client	87	95	90	96	100	80	60	96	93	81	95	87
Checked foetal position (at least 8m pregnant)	65	86	77	50	76	81	58	78	80	66	53	77
Checked uterine/fundal height1	67	85	86	43	91	79	76	76	51	62	70	81
Listened to foetal heart (at least 5m pregnant) ²	65	86	84	55	93	83	68	71	57	68	78	81
Examine conjunctiva/palms for anaemia	19	20	35	50	30	17	12	24	39	17	27	26
Preventive interventions												
Provider gave or prescribed iron or folic acid tablets	67	56	45	78	51	53	49	58	59	48	64	51
Provider explained purpose of iron or folic acid tablets	37	39	27	43	39	36	39	22	27	27	63	32
Provider explained how to take tablets	23	32	28	12	38	32	36	35	20	22	55	29
Provider gave or prescribed tetanus toxoid vaccine	58	27	22	60	41	40	28	43	56	12	43	28
Provider explained purpose of tetanus toxoid vaccine	12	14	5	9	19	15	12	24	7	7	30	10
Number of ANC clients	29	405	903	59	31	414	106	26	8	154	18	2,154
Number of ANC clients at least 8 months pregnant	9	128	284	23	5	127	25	8	2	55	8	675
Number of ANC clients at least 5 months pregnant	25	385	862	59	30	412	104	26	8	144	17	2,072

Continued...

Tab	le 6	8 2-	–C∩r	ntinued	1

_						Region						_
					Benishangul							
Components of consultation	Afar	Amhara	Oromia	Somali	Gumuz	SNNP	Sidama	Gambela	Harari	Addis Ababa	Dire Dawa	National
			Al	LL OBSERVE	O ANC CLIEN	ΓS						
Basic physical examination												
Measured blood pressure	92	96	86	89	100	72	68	97	93	73	93	84
Weighed client	90	95	88	90	100	75	64	92	90	73	96	85
Checked foetal position (at least 8m pregnant)	59	86	74	39	76	82	62	78	84	65	54	75
Checked uterine/fundal height ¹	65	73	79	44	93	77	69	73	42	54	67	74
Listened to foetal heart (at least 5m pregnant) ²	59	85	77	45	93	84	71	64	55	69	69	77
Examine conjunctiva/palms for anaemia	26	17	38	49	24	16	15	23	41	16	28	28
Preventive interventions												
Provider gave or prescribed iron or folic acid tablets	73	69	57	77	61	60	64	60	68	64	66	62
Provider explained purpose of iron or folic acid tablets	45	49	35	36	45	43	49	29	21	31	65	39
Provider explained how to take tablets	32	39	35	18	49	42	47	36	33	27	61	36
Provider gave or prescribed tetanus toxoid vaccine	64	45	44	63	58	47	40	40	54	43	52	46
Provider explained purpose of tetanus toxoid vaccine	22	21	12	15	24	26	22	20	10	14	45	17
Number of ANC clients	46	726	1,959	203	47	769	186	50	16	299	34	4,335
Number of ANC clients at least 8 months pregnant	10	138	351	34	5	160	28	8	2	66	10	812
Number of ANC clients at least 5 months pregnant	35	514	1,523	159	41	672	169	39	12	175	24	3,364

Note: See Table 6.18 for information on insecticide-treated mosquito bed nets (ITNs).

¹ Either by palpating the client's abdomen or by using an ultrasound device to assess gestational age of foetus, or by using a tape measure to measure the fundal height

² Either with a foetal stethoscope or by using an ultrasound device

Table 6.9.1 Content of antenatal care counselling related to risk symptoms, by facility type, managing authority and location

Among antenatal care (ANC) clients whose consultations were observed, the percentages whose consultation included mention of counselling, and/or advice to seek emergency care on topics related to indicated risk symptoms, according to ANC visit status, by background characteristics, Ethiopia SPA 2021–22

				Facilit	ty type				Managin	g authority	Urba	n/rural	_
Counselling topics	Referral hospital	General hospital	Primary hospital	Health centre	Heath post	Specialty/ Higher clinic	Medium clinic	Lower clinic	Public	Private	Urban	Rural	National
Countries topics	поорна	поорна	поорна		RST VISIT A		Ollino	Omno	1 dbiio	Tilvato	Olban	rtarar	Hational
Vaginal bleeding	67	63	59	67	81	73	25	30	69	31	56	72	65
Fever	17	18	16	26	16	0	13	18	23	13	23	21	22
Headache or blurred vision	57	59	53	60	69	73	23	23	62	28	55	61	58
Swollen hands or face	30	30	24	32	31	0	11	20	31	14	29	30	30
Excessive tiredness, shortness of breath	11	16	8	12	11	Õ	6	17	12	9	10	12	11
Loss of, excessive or normal foetal movement Cough or difficulty breathing for 3 weeks or	49	44	38	36	23	27	16	6	35	14	32	33	33
longer	3	6	5	7	9	0	0	16	7	4	4	8	7
Any of the above risk symptoms	77	74	73	76	89	100	25	62	79	45	66	82	75
All of the above symptoms	1	2	0	2	2	0	0	0	2	1	1	2	1
Number of ANC clients	40	98	234	1,300	371	1	94	43	1,969	212	908	1,273	2,181
				FOLLO	W-UP VISI	T ANC CLIENT							
Vaginal bleeding	64	62	45	66	69	94	41	56	67	30	57	69	63
Fever	19	24	16	25	21	42	24	0	24	13	20	26	23
Headache or blurred vision	54	59	39	62	52	94	36	7	60	25	54	59	57
Swollen hands or face	31	36	27	38	29	63	13	0	37	18	35	35	35
Excessive tiredness, shortness of breath	13	19	7	14	3	11	2	0	13	5	11	13	12
Loss of, excessive or normal foetal movement Cough or difficulty breathing for 3 weeks or	63	58	55	49	23	79	24	21	47	48	50	45	47
longer	1	10	3	4	0	0	0	0	4	2	4	3	4
Any of the above risk symptoms	82	79	71	79	89	94	44	70	80	61	73	83	78
All of the above symptoms	0	4	1	1	0	0	0	0	1	1	1	1	1
Number of ANC clients	57	122	255	1,435	220	3	48	14	1,949	205	972	1,182	2,154
				ALL O	BSERVED A	ANC CLIENTS							
Vaginal bleeding	65	62	52	66	76	91	30	36	68	31	56	71	64
Fever	18	21	16	25	18	35	17	14	24	13	21	23	22
Headache or blurred vision	55	59	46	61	63	91	27	19	61	27	55	60	58
Swollen hands or face	30	33	26	35	30	52	12	15	34	16	32	33	32
Excessive tiredness, shortness of breath	12	18	8	13	8	9	5	13	12	7	11	12	12
Loss of, excessive or normal foetal movement Cough or difficulty breathing for 3 weeks or	57	52	47	43	23	70	19	10	41	31	41	39	40
longer	2	8	4	5	6	0	0	12	5	3	4	6	5
Any of the above risk symptoms	80	76	72	78	89	95	31	64	79	53	70	82	77
All of the above symptoms	0	3	1	1	1	0	0	0	1	1	1	2	1
Number of ANC clients	98	220	489	2,735	591	4	142	57	3,918	417	1,880	2,455	4,335

Table 6.9.2 Content of antenatal care counselling related to risk symptoms, by region

Among antenatal care (ANC) clients whose consultations were observed, the percentages whose consultation included mention of counselling, and/or advice to seek emergency care on topics related to indicated risk symptoms, according to ANC visit status, by region, Ethiopia SPA 2021–22

						Region						
			•	0 "	Benishangul		61.1				5. 5	
Counselling topics	Afar	Amhara	Oromia	Somali	Gumuz	SNNP	Sidama	Gambela	Harari	Addis Ababa	Dire Dawa	National
				FIRST VIS	SIT ANC CLIE	NT						
Vaginal bleeding	83	69	66	78	67	66	64	64	47	46	20	65
Fever	30	38	13	50	7	26	10	20	5	26	12	22
Headache or blurred vision	55	70	60	58	68	54	52	42	32	45	22	58
Swollen hands or face	22	44	28	22	40	25	30	26	5	30	11	30
Excessive tiredness, shortness of breath	13	18	11	17	5	6	8	11	2	12	15	11
Loss of, excessive or normal foetal movement	58	49	31	17	69	30	26	28	29	34	7	33
Cough or difficulty breathing for 3 weeks or longer	7	9	7	8	3	3	4	3	2	11	1	7
Any of the above risk symptoms	90	78	78	82	76	76	68	67	56	52	30	75
All of the above symptoms	0	4	0	6	0	1	0	2	0	4	1	1
Number of ANC clients	16	320	1,056	144	16	356	79	24	8	145	16	2,181
				FOLLOW-UP	VISIT ANC C	LIENT						
Vaginal bleeding	70	83	61	68	60	53	63	40	50	59	19	63
Fever	37	38	17	34	23	22	19	11	7	24	13	23
Headache or blurred vision	74	76	62	40	51	34	54	33	31	49	21	57
Swollen hands or face	14	57	34	35	28	23	28	18	16	34	8	35
Excessive tiredness, shortness of breath	26	15	12	18	14	7	1	10	2	18	13	12
Loss of, excessive or normal foetal movement	45	68	41	31	30	48	42	36	40	47	22	47
Cough or difficulty breathing for 3 weeks or longer	12	6	3	7	4	1	0	1	2	11	1	4
Any of the above risk symptoms	92	89	79	73	61	73	79	56	64	72	39	78
All of the above symptoms	0	3	0	2	0	0	0	1	0	5	0	1
Number of ANC clients	29	4085	903	59	31	414	106	26	8	154	18	2,154
				ALL OBSER\	/ED ANC CLI	ENTS						
Vaginal bleeding	75	77	64	75	62	59	63	52	48	53	19	64
Fever	34	38	14	46	18	24	16	15	6	25	12	22
Headache or blurred vision	67	74	61	52	57	43	53	37	31	47	22	58
Swollen hands or face	17	51	31	26	32	24	29	22	11	32	9	32
Excessive tiredness, shortness of breath	21	17	11	17	11	7	4	10	2	15	14	12
Loss of, excessive or normal foetal movement	50	59	36	21	43	40	35	33	35	41	14	40
Cough or difficulty breathing for 3 weeks or longer	10	7	5	8	4	2	2	2	2	11	1	5
Any of the above risk symptoms	91	84	78	80	66	74	74	61	60	62	34	77
All of the above symptoms	0	4	0	5	0	1	0	2	0	5	1	1
Number of ANC clients	46	726	1,959	203	47	769	186	50	16	299	34	4,335

Table 6.10.1 Content of antenatal care counselling related to nutrition, breastfeeding and family planning, by facility type, managing authority and location

Among antenatal care (ANC) clients whose consultations were observed, the percentages whose consultation included mention and/or counselling on topics related to nutrition during pregnancy, progress of the pregnancy, delivery plans, exclusive breastfeeding and family planning after birth, according to ANC visit status, by background characteristics, Ethiopia SPA 2021–22

				Faci	lity type				Managin	g authority	Urba	n/rural	_
Counselling topics	Referral hospital	General hospital	Primary hospital	Health centre	Heath post	Specialty/ Higher clinic	Medium clinic	Lower clinic	Public	Private	Urban	Rural	National
3.4					ST VISIT ANC								
Nutrition	33	42	36	56	52	73	10	28	53	16	43	54	50
Progress of pregnancy	28	43	49	37	9	0	13	24	32	34	36	30	32
Importance of at least 4 ANC visits	9	14	14	23	15	Õ	22	24	20	16	22	18	20
Delivery plans	14	12	21	12	27	27	6	2	15	16	12	18	15
Care of newborn ¹	0	2	1	2	1	0	0	0	1	0	12	10	13
	1	1	1	4	14	0	1	0	4	0	1	5	3
Early initiation and prolonged breastfeeding	1	•	•	1		-	•	•	•	2	1	-	ა 5
Exclusive breastfeeding	1	2	1	3	20	0	5	0	6		1	9	
Importance of vaccination for newborn	0	2	1	3	0	0	5	0	2	2	1	3	2
Family planning post-partum	4	2	2	4	7	0	5	0	4	3	2	6	4
Post-natal care and importance of post-natal care	0	0	1	1	0	0	0	0	1	0	0	1	1
Provider used any visual aids	7	4	11	3	45	27	0	0	11	6	5	15	11
Number of ANC clients	40	98	234	1,300	371	1	94	43	1,969	212	908	1,273	2,181
				FOLLO	W-UP VISIT A	NC CLIENT							
Nutrition	32	47	54	57	63	94	55	30	56	59	57	55	56
Progress of pregnancy	36	47	39	48	35	42	39	79	46	37	46	45	45
Importance of at least 4 ANC visits	7	9	8	15	22	16	6	23	15	5	16	13	14
Delivery plans	34	21	19	31	23	48	18	12	29	14	29	27	28
Care of newborn ¹	7	3	3	3	1	0	3	0	3	2	4	2	3
Early initiation and prolonged breastfeeding	7	2	2	2	0	0	2	0	2	1	3	1	2
Exclusive breastfeeding	7	2	2	2	1	0	4	0	2	2	3	2	2
Importance of vaccination for newborn	0	1	1	2	0	0	1	0	2	0	1	2	2
Family planning post-partum	3	2	4	1	0	0	3	0	3	3	3	3	3
Post-natal care and importance of post-natal care	1	0	1	4	0	0	0	0	1	0	1	1	1
Provider used any visual aids	7	5	11	1 8	26	0	2	0	10	9	7	12	10
Number of ANC clients	, 57	122	255		220	-	48	14		205	972		
Number of ANC clients	3/	122	255	1,435		3	40	14	1,949	205	9/2	1,182	2,154
					BSERVED AN								
Nutrition	33	45	45	57	56	91	25	28	54	37	50	55	53
Progress of pregnancy	33	45	44	43	19	35	22	37	39	35	41	37	39
Importance of at least 4 ANC visits	8	11	11	19	18	13	16	24	18	11	19	16	17
Delivery plans	26	17	20	22	25	44	10	5	22	15	21	22	21
Care of newborn ¹	5	3	2	3	1	0	1	0	2	1	3	2	2
Early initiation and prolonged breastfeeding	4	2	1	2	9	0	1	0	3	1	2	3	3
Exclusive breastfeeding	4	2	2	3	13	0	5	0	4	2	2	5	4
Importance of vaccination for newborn	0	2	1	2	0	0	4	0	2	1	1	2	2
Family planning post-partum	3	2	3	4	4	Õ	5	Ö	4	3	2	5	4
Post-natal care and importance of post-natal care	1	0	1	1	Ö	Õ	Ö	Ö	1	Õ	0	1	1
Provider used any visual aids	7	5	11	5	38	5	1	Ö	11	8	6	14	10
Number of ANC clients	98	220	489	2,735	591	4	142	57	3,918	417	1,880	2,455	4,335

¹ Care for the newborn includes any discussion with the ANC client about keeping the newborn warm, general hygiene, or cord care.

Table 6.10.2 Content of antenatal care counselling related to nutrition, breastfeeding and family planning, by region

Among antenatal care (ANC) clients whose consultations were observed, the percentages whose consultation included mention and/or counselling on topics related to nutrition during pregnancy, progress of the pregnancy, delivery plans, exclusive breastfeeding and family planning after birth, according to ANC visit status, by region, Ethiopia SPA 2021–22

_						Region						-
					Benishangul							
Counselling topics	Afar	Amhara	Oromia	Somali	Gumuz	SNNP	Sidama	Gambela	Harari	Addis Ababa	Dire Dawa	Nationa
				FIRST VIS	IT ANC CLIE	NT						
Nutrition	42	58	47	65	31	48	57	57	50	38	43	50
Progress of pregnancy	28	46	30	31	31	35	20	31	11	24	44	32
Importance of at least 4 ANC visits	27	35	10	33	33	27	14	29	11	22	32	20
Delivery plans	18	10	18	15	5	18	10	21	16	7	7	15
Care of newborn ¹	11	3	1	1	5	1	4	0	0	0	4	1
Early initiation and prolonged breastfeeding	5	1	6	0	2	0	4	1	0	1	6	3
Exclusive breastfeeding	1	2	10	0	4	0	0	1	0	2	5	5
Importance of vaccination for newborn	9	1	3	1	3	0	0	1	2	0	1	2
Family planning post-partum	1	2	8	0	0	0	0	0	5	1	11	4
Post-natal care and importance of post-natal care	0	0	2	0	0	0	0	0	0	0	1	1
Provider used any visual aids	5	2	15	5	0	14	9	3	2	2	1	11
Number of ANC clients	16	320	1,056	144	16	356	79	24	8	145	16	2,181
				FOLLOW-UP	VISIT ANC CI	LIENT						
Nutrition	44	65	55	50	23	61	59	54	48	40	44	56
Progress of pregnancy	32	65	42	27	23	42	37	55	25	42	36	45
Importance of at least 4 ANC visits	13	29	3	58	4	18	10	46	25	12	13	14
Delivery plans	32	29	28	30	20	24	23	24	32	33	26	28
Care of newborn ¹	18	4	2	3	13	4	1	1	4	7	4	3
Early initiation and prolonged breastfeeding	9	1	2	1	2	1	1	1	0	6	1	2
Exclusive breastfeeding	19	2	2	1	12	1	3	1	0	5	1	2
Importance of vaccination for newborn	6	2	2	1	3	0	0	1	2	1	0	2
Family planning post-partum	6	2	6	1	0	1	5	1	2	1	1	3
Post-natal care and importance of post-natal care	0	2	0	0	0	1	0	0	0	1	0	1
Provider used any visual aids	3	12	7	4	4	18	8	7	2	7	5	10
Number of ANC clients	29	405	903	59	31	414	106	26	8	154	18	2,154
				ALL OBSERV	ED ANC CLIE	ENTS						
Nutrition	43	62	50	60	26	55	58	56	49	39	43	53
Progress of pregnancy	30	57	35	30	26	39	30	44	18	33	40	39
Importance of at least 4 ANC visits	18	32	7	40	13	22	12	38	18	17	22	17
Delivery plans	27	21	23	20	15	21	17	22	24	20	17	21
Care of newborn ¹	16	3	1	2	10	2	2	0	2	4	4	2
Early initiation and prolonged breastfeeding	8	1	4	0	2	1	2	1	0	4	4	3
Exclusive breastfeeding	13	2	6	1	9	1	2	1	0	3	3	4
Importance of vaccination for newborn	7	2	3	1	3	0	0	1	2	1	1	2
Family planning post-partum	4	2	7	0	0	0	3	0	4	1	6	4
Post-natal care and importance of post-natal care	0	1	1	0	0	1	0	0	0	0	1	1
Provider used any visual aids	3	8	11	4	3	16	9	5	2	5	3	10
Number of ANC clients	46	726	1,959	203	47	769	186	50	16	299	34	4,335

¹ Care for the newborn includes any discussion with the ANC client about keeping the newborn warm, general hygiene, or cord care.

Table 6.11.1 Antenatal care clients' reported health education received and knowledge of pregnancy-related warning signs, by facility type, managing author and location

Among interviewed antenatal care (ANC) clients, the percentages who said that the provider counselled them on pregnancy-related warning signs, the percentages who named specific warning signs, the percentages who reported specific actions that they were told to take if warning signs occurred, and the percentages who discussed other topics, including breastfeeding, planned place of delivery and supplies, and family planning, during this visit or a previous visit, by background characteristics, Ethiopia SPA 2021–22

				Facilit	y type				Managin	g authority	Urba	n/rural	_
Issues discussed during current or previous visit	Referral hospital	General hospital	Primary hospital	Health centre	Heath post	Specialty/ Higher clinic	Medium clinic	Lower clinic	Public	Private	Urban	Rural	National
Client reported provider discussed or counselled on any warning signs	53	58	51	52	37	78	74	37	50	59	55	48	51
Warning signs discussed (named by client) Vaginal bleeding Fever Swollen face or hands Fatigue or breathlessness Headache or blurred vision Seizures/convulsions	70 7 18 12 41 7	63 11 15 14 35	56 7 13 10 23 3	54 9 16 13 31	46 7 9 10 16	100 22 26 26 82 0	77 30 12 21 31 5	45 1 9 0 4 5	54 9 15 12 29	62 12 11 13 20 4	59 12 17 12 33 5	51 7 13 13 25 3	54 9 15 12 28 3
Reduced or absence of foetal movement Actions client told to take if warning signs occurred Seek care at facility Reduce physical activity	16 74 3	17 80 3	15 76 4	15 74 3	59 0	22 100 0	18 75 1	78 0	14 72 2	14 76 4	15 74 3	14 72 2	14 73 2
Change diet No advice given by provider	1 40	1 28	1 33	0 33	0 44	0 22	0 28	0 26	0 34	0 29	1 34	0 34	0 34
Client reported provider discussed Importance of exclusive breastfeeding and counselled to exclusively breastfeed for 6 months Planned place of delivery Supplies to prepare for delivery Using family planning after childbirth	18 28 24 16	21 35 29 16	21 36 29 25	19 38 32 15	14 31 18 16	35 39 65 26	8 18 40 11	14 8 20 3	18 36 30 15	19 28 33 26	20 34 33 16	17 37 28 16	18 35 30 16
Number of interviewed ANC clients	98	220	489	2,735	591	4	142	57	3,918	417	1,880	2,455	4,335

Table 6.11.2 Antenatal care clients' reported health education received and knowledge of pregnancy-related warning signs, by region

Among interviewed antenatal care (ANC) clients, the percentages who said that the provider counselled them on pregnancy-related warning signs, the percentages who named specific warning signs, the percentages who reported specific actions that they were told to take if warning signs occurred, and the percentages who discussed other topics, including breastfeeding, planned place of delivery and supplies, and family planning, during this visit or a previous visit, by region, Ethiopia SPA 2021–22

_						Region						
					Benishangul							
Issues discussed during current or previous visit	Afar	Amhara	Oromia	Somali	Gumuz	SNNP	Sidama	Gambela	Harari	Addis Ababa	Dire Dawa	National
Client reported provider discussed or												
counselled on any warning signs	71	55	45	41	63	54	58	56	34	71	48	51
Warning signs discussed (named by client)												
Vaginal bleeding	83	62	46	48	80	57	64	78	42	72	36	54
Fever	24	13	5	25	9	6	5	5	4	20	21	9
Swollen face or hands	12	17	14	16	37	11	17	20	9	17	6	15
Fatigue or breathlessness	15	8	18	12	12	4	6	4	11	11	18	12
Headache or blurred vision	33	27	27	34	34	26	29	24	35	43	30	28
Seizures/convulsions	18	6	2	2	7	2	6	13	5	5	5	3
Reduced or absence of foetal movement	44	20	9	24	16	19	8	18	25	15	9	14
Actions client told to take if warning signs occurred												
Seek care at facility	81	80	68	64	82	75	77	80	58	81	73	73
Reduce physical activity	4	2	0	3	3	8	0	3	12	2	6	2
Change diet	0	1	0	2	0	1	0	0	3	0	4	0
No advice given by provider	22	27	39	46	31	31	30	35	54	24	27	34
Client reported provider discussed Importance of exclusive breastfeeding and counselled to exclusively breastfeed for 6												
months	20	17	17	17	8	22	20	4	36	23	55	18
Planned place of delivery	31	45	29	26	24	46	40	32	48	31	52	35
Supplies to prepare for delivery	35	34	25	28	26	35	21	26	41	41	47	30
Using family planning after childbirth	16	13	13	7	5	29	16	5	21	16	40	16
Number of interviewed ANC clients	46	726	1,959	203	47	769	186	50	16	299	34	4,335

Table 6.12.1 Feedback from antenatal care clients, by facility type, managing authority and location

Among interviewed antenatal care (ANC) clients, the percentages who considered specific service issues to be major problems for them on the day of the visit, by background characteristics, Ethiopia SPA 2021–22

				Facili	ty type				Managin	g authority	Urba	an/rural	_
Client service issue	Referral hospital	General hospital	Primary hospital	Health centre	Heath post	Specialty/ Higher clinic	Medium clinic	Lower clinic	Public	Private	Urban	Rural	National
Poor behaviour/attitude of provider	2	3	1	2	0	0	0	0	2	0	2	1	2
Insufficient explanation about pregnancy	4	4	4	3	6	0	0	12	4	5	4	3	4
Long wait to see provider	28	17	12	12	3	0	42	5	11	20	16	9	12
Not able to discuss problems	4	3	2	2	9	0	0	12	3	2	2	3	3
Medicines not available in facility	6	8	5	6	11	0	0	0	7	1	5	8	6
Facility open limited days	1	2	2	4	17	5	0	0	6	0	2	7	5
Facility open limited hours	3	4	3	4	18	0	20	0	6	7	4	8	6
Facility not clean	4	4	1	5	17	0	0	0	6	0	3	8	6
Services costly	1	5	1	1	0	0	1	1	1	3	1	1	1
Insufficient visual privacy	4	3	1	2	2	0	0	12	2	2	2	2	2
Insufficient auditory privacy	4	4	1	2	2	0	0	13	2	2	2	2	2
Average time to get service ¹	60	30	30	15	-	41	20	-	11	21	21	9	11
Number of interviewed ANC clients	98	220	489	2,735	591	4	142	57	3,918	417	1,880	2,455	4,335

¹ Median waiting time in minutes to obtain service

Table 6.12.2 Feedback from antenatal care clients, by region

Among interviewed antenatal care (ANC) clients, the percentages who considered specific service issues to be major problems for them on the day of the visit, by background characteristics, Ethiopia SPA 2021–22

						Region						
					Benishangul							="
Client service issue	Afar	Amhara	Oromia	Somali	Gumuz	SNNP	Sidama	Gambela	Harari	Addis Ababa	Dire Dawa	National
Poor behaviour/attitude of provider	0	3	2	3	0	1	0	0	0	3	1	2
Insufficient explanation about pregnancy	5	2	5	5	0	4	0	0	2	3	1	4
Long wait to see provider	2	10	11	2	10	14	6	10	3	33	4	12
Not able to discuss problems	5	1	3	4	0	5	1	0	0	3	1	3
Medicines not available in facility	10	3	6	27	2	6	6	11	13	4	5	6
Facility open limited days	0	0	7	25	0	3	2	11	4	2	1	5
Facility open limited hours	0	1	7	25	0	5	5	8	3	13	5	6
Facility not clean	9	2	8	18	0	2	0	5	4	2	0	6
Services costly	0	0	1	1	0	1	1	0	0	3	1	1
Insufficient visual privacy	0	0	3	5	0	3	0	0	0	1	1	2
Insufficient auditory privacy	0	0	3	7	0	3	1	0	0	1	2	2
Average time to get service ¹	15	21	10	-	10	16	11	-	19	41	20	11
Number of interviewed ANC clients	46	726	1,959	203	47	769	186	50	16	299	34	4,335

¹ Median waiting time in minutes to obtain service

Table 6.13 Supportive management for providers of antenatal care services

Among interviewed antenatal care (ANC) providers, the percentages who received training related to their work and personal supervision during the specified time periods, by background characteristics, Ethiopia SPA 2021–22

	Percentage	of interviewed pr	roviders who	
Background characteristic	Training related to ANC during the 24 months before the survey ¹	Personal supervision during the 6 months before the survey ²	Training related to ANC during the 24 months and personal supervision during the 6 months before the survey	Number of interviewed ANC service providers
Facility type		-	-	
Referral hospital General hospital Primary hospital Health centre Heath post Specialty/higher clinic Medium clinic Lower clinic	14 12 11 12 20 14 12 3	43 55 55 69 77 94 73 83	6 8 7 9 12 14 8 2	57 187 334 1,382 1,322 2 98 39
Managing authority				
Public Private	15 9	70 71	10 6	3,173 250
Region				
Afar Amhara Oromia Somali Benishangul Gumuz SNNP Sidama Gambela Harari Addis Ababa Dire Dawa	40 20 12 26 33 8 15 17 44 20 23	66 66 70 67 68 67 83 60 83 79 85	24 9 8 17 28 7 13 14 38 17 23	32 598 1,344 167 44 759 188 36 19 213 23
Urban	12	67	9	1,163
Rural	16	71	11	2,260
National	15	70	10	3,424

¹ Training refers only to in-service training. The training must have involved structured sessions, and does not include individual instruction that a provider might have received during routine supervision. ² Personal supervision refers to any form of technical support or supervision from a facility-based supervisor or from a visiting supervisor. It may include, but is not limited to, review of records and observation of work, with or without any feedback to the health worker.

Table 6.14 Training for antenatal care service providers

Among interviewed antenatal care (ANC) service providers, the percentages who reported receiving in-service training on topics related to ANC during the specified period before the survey, by background characteristics, Ethiopia SPA 2021–22

				Perce	entage of inte	erviewed provi	ders of ANC	who reported	receiving in-	service trainin	g on:				
	ANC co	unselling	ANC s	creening		cations of nancy	Family	planning ¹		transmitted ctions ²	treatment	nt preventive of malaria in nancy		ehensive care (CAC)	Number of interviewed
Background	During the past 24		During the past 24		During the past 24		During the past 24		During the past 24		During the past 24		During the past 24		ANC service
characteristic	months	At any time	months	At any time	months	At any time	months	At any time	months	At any time	months	At any time	months	At any time	providers
Facility type															
Referral hospital	7	14	8	15	8	13	16	39	6	16	7	13	5	12	57
General hospital	4	17	4	17	4	15	16	40	2	10	4	15	4	12	187
Primary hospital	4	15	4	15	3	14	16	38	1	7	4	14	3	10	334
Health centre	4	13	3	12	3	12	14	37	1	4	6	18	3	8	1,382
Heath post	12	38	12	38	12	34	22	83	4	8	14	42	5	10	1,322
Specialty/higher clinic	7	47	7	47	7	47	46	60	14	60	7	40	14	47	2
Medium clinic	4	15	1	16	4	18	21	58	0	49	7	24	6	17	98
Lower clinic	3	12	3	12	3	12	2	34	0	9	3	19	3	3	39
Managing authority															
Public	7	24	7	23	7	22	18	57	2	6	9	27	4	9	3,173
Private	3	15	2	15	3	16	12	42	1	32	5	19	4	12	250
Region															
Afar	25	32	32	40	22	38	30	38	8	12	21	26	6	10	32
Amhara	8	27	7	26	7	21	19	57	3	7	13	37	5	11	598
Oromia	6	23	7	22	7	23	17	65	2	9	6	24	4	8	1,344
Somali	15	27	16	29	14	25	22	45	2	4	19	34	2	5	167
Benishangul Gumuz	27	50	27	50	27	46	23	47	0	0	32	52	23	34	44
SNNP	4	16	3	17	3	14	15	50	0	4	.4	21	2	8	759
Sidama	7	22	4	22	5	20	16	51	1	4	13	29	3	,	188
Gambela	7	19	6	19	6	20	19	36	1	3	12	25	4	5	36
Harari	26 7	43	25 4	42	25 7	40	34	59	17	34	34 7	49	17	24	19
Addis Ababa Dire Dawa	6	22 31	4 6	24 31	4	24 26	13 28	32 58	3 4	19 24	7 16	16 39	5 2	14 22	213 23
Dire Dawa	О	31	О	31	4	26	28	56	4	24	10	39	2	22	23
Urban/rural															
Urban	4	17	3	17	4	16	14	45	1	12	5	18	3	10	1,163
Rural	8	26	8	26	8	24	19	61	2	6	10	31	4	9	2,260
National	7	23	7	23	7	21	17	56	2	8	9	27	4	9	3,424

Note: Training refers only to in-service training. The training must have involved structured sessions, and does not include individual instruction that a provider might have received during routine supervision.

¹ Includes training in any of the following: general counselling for family planning, insertion and/or removal of intrauterine contraceptive device (IUCD), insertion and/or removal of implants, performing vasectomy, performing tubal ligation, clinical management of family planning methods including managing side effects, family planning for HIV-positive women and post-partum family planning

² Includes training in any of the following: diagnosing and treating sexually transmitted infections (STIs), the syndromic approach to diagnosing and managing STIs, and treatment of drug resistant STIs

Table 6.15 Availability of services for prevention of mother-to-child transmission of HIV in facilities that offer antenatal care services

Among facilities, excluding heath posts, that offer antenatal care (ANC) services, the percentages that offer services for the prevention of mother-to-child transmission (PMTCT) of HIV and, among the facilities that offer PMTCT services, the percentages with specific PMTCT programme components, by background characteristics, Ethiopia SPA 2021–22

				Pero	centage of ANC f	acilities that offer	PMTCT that pro	ovide:		
Background characteristic	Percentage of facilities that offer ANC that provide any PMTCT ¹	Number of facilities offering ANC	HIV testing for pregnant women	HIV testing for infants born to HIV+ women	ARV prophylaxis for HIV+ pregnant women	ARV prophylaxis for infants born to HIV+ women	Infant and young child feeding counselling	Nutritional counselling for HIV+ pregnant women and their infants	Family planning counselling for HIV+ pregnant women	Number of facilities that offer ANC and any PMTCT services
Facility type										
Referral hospital	100	2	100	100	100	97	100	97	100	2
General hospital	96	7	95	92	87	87	97	97	97	7
Primary hospital	96	15	90	77	69	69	87	90	90	14
Health centre	95	181	74	50	36	40	70	71	73	173
Specialty/higher clinic	72	1	58	15	0	0	58	100	58	0
Medium clinic	31	36	86	42	2	1	81	81	87	11
Lower clinic	0	19	-	-	-	-	-	-	-	0
Managing authority										
Public	96	198	75	53	40	43	72	73	75	190
Private	28	63	87	56	29	28	85	87	90	18
Region										
Afar	66	5	66	52	59	59	66	66	66	3
Amhara	81	59	79	68	60	63	81	79	82	47
Oromia	80	103	76	46	26	30	72	72	72	83
Somali	90	13	75	40	15	19	34	52	64	11
Benishangul Gumuz	81	3	85	85	78	78	78	78	85	2
SNNP	86	43	67	44	36	41	67	70	72	37
Sidama	87	11	72	35	14	12	81	82	82	10
Gambela	39	5	95	67	81	81	95	95	95	2
Harari	93	1	100	85	92	92	100	100	100	1
Addis Ababa	55	16	99	98	78	77	99	99	99	9
Dire Dawa	89	2	85	74	70	70	97	97	97	2
Urban/rural										
Urban	73	115	89	75	57	61	88	85	89	83
Rural	85	146	68	39	27	29	64	67	67	124
National	79	261	76	53	39	42	73	74	76	207

ARV = antiretroviral

¹ Facility provides any of the following services for the prevention of transmission of HIV from an HIV-positive pregnant woman to her child: HIV testing and counselling for pregnant women, HIV testing for infants born to HIV-positive women, ARV prophylaxis for HIV-positive pregnant women, ARV prophylaxis for infants born to HIV-positive women, infant and young child feeding counselling for prevention of mother-to-child transmission, nutritional counselling for HIV-positive pregnant women and their infants, family planning counselling for HIV-positive pregnant women, and ART to HIV-positive pregnant women.

Table 6.16 Guidelines, trained staff, equipment, diagnostic capacity, and medicines for prevention of mother-to-child transmission of HIV

Among facilities excluding Health Posts offering antenatal care (ANC) and any services for prevention of mother-to-child transmission (PMTCT) of HIV, the percentages having relevant guidelines, at least one staff member recently trained on PMTCT and infant and young child feeding, visual and auditory privacy for quality PMTCT counselling, HIV diagnostic capacity, and antiretroviral medicines (ARVs), by background characteristics, Ethiopia SPA, 2021–2022

		age having lelines	Percentage trair	e having staff ned in	Percentage having	Percentage testi		Percentage h	aving antiretrov	iral medicines	Number of facilities
Background characteristics	PMTCT ¹	Infant and young child feeding	PMTCT ²	Infant and young child feeding ³	Visual and auditory privacy ⁴	Adult HIV testing capacity ⁵	DBS ⁶	AZT syrup ⁷	NVP syrup ⁸	ARV for maternal prophylaxis ⁹	offering ANC and any PMTCT services
Facility type											
Referral hospital	79	76	45	17	100	100	90	93	100	100	2
General hospital	74	48	41	30	96	100	84	86	88	92	7
Primary hospital	60	52	40	16	88	100	40	54	60	79	14
Health centre	41	36	18	11	74	99	28	30	41	41	173
Specialty/higher clinic	42	0	42	0	100	58	0	0	42	0	0
Medium clinic	20	17	3	2	87	98	19	2	2	2	11
Managing authority											
Public	43	37	20	12	75	99	31	34	44	45	190
Private	40	33	21	5	91	98	25	17	18	30	18
Region											
Afar	19	26	38	21	64	100	35	59	59	66	3
Amhara	62	54	25	14	81	100	44	40	63	61	47
Oromia	31	26	9	6	74	100	23	28	33	35	83
Somali	27	25	26	21	67	93	16	12	14	15	11
Benishangul Gumuz	85	63	46	33	85	94	53	78	78	78	2
SNNP	39	38	27	12	70	100	20	22	33	42	37
Sidama	20	18	15	9	84	97	20	17	22	24	10
Gambella	55	48	39	25	91	100	41	72	76	76	2
Harari	77	62	62	38	100	92	69	62	85	85	1
Addis Ababa	91	71	44	22	99	100	86	76	78	79	9
Dire Dawa	56	29	28	7	97	100	53	51	66	56	2
Urban/rural											
Urban	53	47	23	11	91	100	51	52	60	62	83
Rural	35	30	18	12	67	99	17	19	30	32	124
National	42	36	20	11	77	99	31	32	42	44	207

Note: The indicators presented in the table comprise the staff and training, equipment, diagnostics, and medicines and commodities domains for assessing readiness to provide PMTCT services within the health facility assessment methodology proposed by WHO and USAID (2012).

¹ Guideline for PMTCT: Hand-written guidelines pasted on a wall are acceptable.

² Facility has at least one interviewed provider of ANC and PMTCT services who reported receiving in-service training in some aspect of PMTCT during the 24 months preceding the survey. The training must have involved structured sessions; it does not include individual instruction that a provider might have received during routine supervision.

³ Facility has at least one interviewed provider of ANC and PMTCT services who reported receiving in-service training in some aspect of infant and young child feeding during the 24 months preceding the survey. The training must have involved structured sessions; it does not include individual instruction that a provider might have received during routine supervision.

⁴ A private room or screened-off area is available in the ANC service area that is a sufficient distance from other clients so that a normal conversation could be held without the client being seen or heard by others.

⁵ HIV rapid testing or other HIV testing capacity available in the facility

⁶ Facility reports that they perform HIV testing for infants and have dried blood spot (DBS) filter paper available for collection of blood samples from infants for HIV testing.

⁷ Zidovudine (AZT) syrup for ARV prophylaxis for children born to HIV-positive women

⁸ Nevirapine (NVP) syrup for ARV prophylaxis for children born to HIV-positive women

⁹ Regimen 5A for PMTCT "option B+" (TDF/3TC/EFV) available in facility for ARV prophylaxis for HIV-positive pregnant women

Table 6.17 Malaria services in facilities that offer antenatal care services

Among facilities that offer antenatal care (ANC) services, the percentages with indicated items for the provision of malaria services available on the day of the survey, by background characteristics, Ethiopia SPA 2021–22

	Percentage of to									
	that ha			Medicines			Diagn	ostics		Number of
Background characteristic	Trained staff ¹	ITN ²	ACT ³	Quinine	Iron or folic acid	Malaria RDT ⁴	Malaria microscopy ⁵	RDT or microscopy	Haemoglobin ⁶	facilities offering ANC
Facility type										
Referral hospital	31	34	93	41	90	31	79	83	100	2
General hospital	16	27	72	21	87	40	82	91	97	7
Primary hospital	14	24	78	25	94	43	77	85	85	15
Health centre	15	34	78	31	96	67	50	83	30	181
Heath post	15	23	39	7	91	43	0	43	3	604
Specialty/higher clinic	11	0	0	0	72	61	72	72	100	1
Medium clinic	11	10	22	0	33	32	74	80	80	36
Lower clinic	2	16	22	3	30	10	3	10	3	19
Managing authority										
Public	15	26	49	13	92	48	13	53	11	802
Private	8	12	23	2	39	29	53	60	59	63
Region										
Afar	26	28	73	25	77	64	23	80	13	11
Amhara	19	40	65	15	91	60	20	67	18	171
Oromia	12	18	33	7	84	33	14	39	14	357
Somali	26	58	70	44	87	65	5	66	12	60
Benishangul Gumuz	48	29	100	20	100	95	22	99	20	10
SNNP	6	15	47	8	98	50	14	56	7	182
Sidama	21	8	47	7	94	57	14	60	10	42
Gambela	11	21	63	9	60	84	14	85	22	9
Harari	66	52	75	12	94	31	29	43	27	2
Addis Ababa	14	16	44	9	76	41	76	80	91	16
Dire Dawa	38	59	58	19	85	55	25	62	46	4
Urban/rural										
Urban	13	20	47	17	79	38	49	62	44	154
Rural	15	26	48	11	91	49	9	52	8	711
National	14	25	48	12	89	47	16	54	15	865

Note: See Table 6.1 for information on proportion of all facilities that offer antenatal care services.

¹ At least one interviewed provider of ANC services reports receiving in-service training on malaria in pregnancy during the 24 months before the survey. The training must have involved structured sessions, and does not include individual instruction that a provider might have received during routine supervision.

² Facility reports that it distributes insecticide-treated mosquito bed nets (ITNs) to ANC clients, and it had ITNs in storage in the facility on the day of the survey.

³ Country-recommended artemisinin combination therapy (ACT) drug for treatment of active malaria: Artemeter-lumefrantrine (ALU, coartem)

⁴ Facility had unexpired malaria rapid diagnostic test (RDT) kits available somewhere in the facility.

⁵ Facility had a functioning microscope with glass slides and relevant stains for malaria microscopy available somewhere in the facility.

⁶ Facility has capacity to conduct haemoglobin test with any of the following means: haematology analyser, haemoglobinometer or colorimeter, HemoCue or litmus paper.

Table 6.18.1 Malaria prevention interventions for antenatal care clients: insecticide-treated bed nets and intermittent preventive treatment during pregnancy, by facility type, managing authority and location

Among antenatal care (ANC) clients whose consultations were observed, the percentages whose consultation included discussion on specific preventive interventions related to the use of insecticide-treated mosquito bed nets (ITNs) and intermittent preventive treatment for malaria during pregnancy (IPTp), according to ANC visit status, by background characteristics, Ethiopia SPA 2021–22

				Facili	ity type				Managin	gauthority	Urba	ın/rural	
Components of consultation	Referral hospital	General hospital	Primary hospital	Health centre	Heath post	Specialty/ Higher clinic	Medium clinic	Lower clinic	Public	Private	Urban	Rural	National
					FIRST VIS	IT ANC CLIENT							
Importance of using ITN explained Client given ITN or directed to obtain	3	5	7	7	4	0	0	6	6	2	6	5	6
elsewhere in facility	3	4	3	2	2	0	0	0	3	1	3	2	2
Number of ANC clients	40	98	234	1,300	371	1	94	43	1,969	212	908	1,273	2,181
				F	OLLOW-UP	VISIT ANC CLIE	NT						
Importance of using ITN explained Client given ITN or directed to obtain	2	2	7	5	7	0	0	4	5	6	7	4	5
elsewhere in facility	0	2	1	1	1	0	1	0	1	1	2	1	1
Number of ANC clients	57	122	255	1,435	220	3	48	14	1,949	205	972	1,182	2,154
					ALL OBSER\	/ED ANC CLIEN	TS						
Importance of using ITN explained Client given ITN or directed to obtain	2	3	7	6	5	0	0	6	6	4	6	5	5
elsewhere in facility	1	3	2	2	2	0	0	0	2	1	3	1	2
Number of ANC clients	98	220	489	2,735	591	4	142	57	3,918	417	1,880	2,455	4,335

Table 6.18.2 Malaria prevention interventions for antenatal care clients: insecticide-treated bed nets and intermittent preventive treatment during pregnancy, by region

Among antenatal care (ANC) clients whose consultations were observed, the percentages whose consultation included discussion on specific preventive interventions related to the use of insecticide-treated mosquito bed nets (ITNs) and intermittent preventive treatment for malaria during pregnancy (IPTp), according to ANC visit status, by background characteristics, Ethiopia SPA 2021–22

						Region						
					Benishangul							<u>=</u>
Components of consultation	Afar	Amhara	Oromia	Somali	Gumuz	SNNP	Sidama	Gambela	Harari	Addis Ababa	Dire Dawa	National
				FIRST \	/ISIT ANC CLI	ENT						
Importance of using ITN explained Client given ITN or directed to obtain	5	10	3	7	17	7	12	29	7	0	8	6
elsewhere in facility	0	3	2	5	17	2	1	10	0	0	0	2
Number of ANC clients	16	320	1,056	144	16	356	79	24	8	145	16	2,181
				FOLLOW-U	JP VISIT ANC	CLIENT						
Importance of using ITN explained Client given ITN or directed to obtain	6	11	1	3	8	11	0	13	4	0	8	5
elsewhere in facility	0	3	1	1	11	0	0	8	8	0	5	1
Number of ANC clients	29	405	903	59	31	414	106	26	8	154	18	2,154
				ALL OBSE	RVED ANC C	LIENTS						
Importance of using ITN explained Client given ITN or directed to obtain	5	11	2	6	11	9	5	21	5	0	8	5
elsewhere in facility	0	3	2	4	13	1	1	9	4	0	3	2
Number of ANC clients	46	726	1,959	203	47	769	186	50	16	299	34	4,335

Table 6.19 Malaria training for antenatal care service providers

Among interviewed providers of ANC services, the percentages who report receiving in-service training on topics related to malaria during the specified time periods, by background characteristics, Ethiopia SPA 2021–22

	Percentage of	interviewed pr	oviders of malaria : train		eported they receiv	ed in-service	
	Diagnosing	g malaria	Performing m diagnos		Managir treating r		Number of interviewed
Background characteristic	During the past 24 months	At any time	During the past 24 months	At any time	During the past 24 months	At any time	ANC service providers ¹
Facility type							
Referral hospital	2	4	1	3	1	3	57
General hospital	1	4	0	2	1	4	187
Primary hospital	1	3	1	3	1	4	334
Health centre	4	10	3	9	4	10	1,307
Heath post	27	60	23	56	22	54	798
Specialty/higher clinic	7	26	0	14	0	26	2
Medium clinic	5	29	4	15	5	29	92
Lower clinic	0	32	0	16	0	32	19
Managing authority							
Public	10	24	9	22	9	23	2,574
Private	3	18	2	10	3	18	224
Region							
Afar	22	26	18	20	20	23	32
Amhara	13	32	11	28	13	29	548
Oromia	8	25	8	23	7	24	922
Somali	18	32	13	29	13	29	156
Benishangul Gumuz	10	23	9	23	10	23	44
SNNP	5	18	4	15	4	16	638
Sidama	20	30	17	26	15	22	169
Gambela	11	31	5	19	10	29	35
Harari	22	32	21	30	22	31	18
Addis Ababa	2	6	1	3	2	6	213
Dire Dawa	16	27	15	27	16	26	22
Urban/rural							
Urban	2	9	2	6	2	9	1,091
Rural	14	33	12	30	12	31	1,707
National	10	24	8	21	8	22	2,798

Note: Training refers to in-service training only. The training must have involved structured sessions, and does not include individual instruction that a provider might have received during routine supervision.

¹ Includes only providers of ANC services in facilities that offer both ANC services and malaria diagnosis and/or treatment services

Table 6.20 Availability of post-abortion care (PAC) services

Among all facilities, excluding health posts, the percentages that offer PAC services by background characteristics, Ethiopia SPA 2021-2022

		Availability of			_		Medical e	quipment for PA	C services		Average n	umber of:	
Background characteristic	Facilities with PAC services	trained provider for PAC services	Availability of guidelines	Availability of register for PAC services	The same service area with deliveries	Vacuum aspirator	D&C kit	Speculum	Antiseptics	Sterile gloves	PAC patients per 6 months	PAC procedures recorded	Number of facilities
Facility type													
Referral hospital	94	56	59	84	9	88	72	88	81	94	241	115	2
General hospital	89	51	61	82	35	85	70	88	80	85	115	64	7
Primary hospital	94	45	48	85	38	90	69	91	83	90	74	58	15
Health centre	62	40	43	56	43	52	26	58	53	61	24	13	181
Specialty/higher clinic	4	4	4	4	1	4	4	4	4	4	190	91	7
Medium clinic	33	28	17	20	12	17	7	28	27	33	64	50	92
Lower clinic	8	6	3	3	2	3	0	3	5	8	6	2	97
Managing authority													
Public	63	40	43	57	41	54	29	59	54	62	36	20	205
Private	22	17	11	13	7	12	6	17	18	22	57	46	198
Region													
Afar	55	55	38	40	8	44	15	52	44	55	32	7	7
Amhara	51	38	31	48	33	41	24	46	47	51	26	15	95
Oromia	44	28	29	33	25	37	14	40	36	42	48	34	152
Somali	16	13	14	14	10	16	14	16	16	16	8	4	15
Benishangul Gumuz	26	20	25	25	4	23	17	25	19	23	62	20	7
SNNP	37	16	18	28	23	20	15	31	32	37	36	27	68
Sidama	55	40	34	46	30	49	30	52	45	52	53	48	13
Gambela	20	18	15	15	9	18	12	20	14	20	24	22	9
Harari	40	27	23	33	23	40	20	40	40	40	99	58	2
Addis Ababa	41	32	31	40	17	30	18	34	32	41	49	14	33
Dire Dawa	63	27	26	49	35	54	38	59	50	59	77	11	3
Urban/rural													
Urban	42	29	27	35	21	32	18	39	35	41	60	39	212
Rural	44	28	27	36	29	35	17	38	38	43	19	10	191
National	43	29	27	36	24	34	18	39	37	42	40	25	403

Key Findings

- The majority of the referral hospitals (94%) offered normal delivery service, while only 6% of the facilities, excluding health posts, offered caesarean delivery.
- All referral hospitals that had normal delivery services had a delivery service provider on-site or on-call 24 hours per day with an observed duty schedule.
- Nearly half (48%) of the facilities that offer normal delivery service had guidelines on IMPAC (Integrated Management of Pregnancy and Childbirth), BEmOC (Basic Emergency Obstetric Care), or CEmOC (Comprehensive Emergency Obstetric Care).
- Eighty-one percent of the facilities with delivery service had emergency transportation support.
- A newborn corner was available in 77% of the facilities, a vacuum aspirator in 40%, and a suction apparatus in half of the facilities, while a delivery couch was widely available (94%).
- Assisted vaginal delivery (90%) and provision of oxytocics (94%) were commonly available in the facilities, while only 61% had anticonvulsants.
- Almost all facilities (98%) encouraged breastfeeding within the first hour, delivery to the abdomen (skin-to-skin), and drying and wrapping newborns to keep warm.
- About 65% of the providers in health facilities received personal supervision during the 6 months before the survey; 80% of facilities in Dire Dawa were the most supervised.

7.1 BACKGROUND

hough maternal mortality declined by 38% between 2000 and 2017, a significant number (810) of women die every day from complications related to pregnancy or childbirth globally, and 99% of these deaths occur in underdeveloped nations, where 85% of the world's population resides. A recent WHO study states that 216 mothers die for every 100,000 live births, which is more than three times the target Sustainable Development Goal of 70 per 100,000 live births. There is regional variation in these deaths and each year, 574 mothers die per 100,000 live births in sub-Sahara Africa.

The critical time for both the mother and the newborn is during delivery and the first few hours and days after delivery. According to estimates, 45% of all maternal deaths and about 1 million newborn deaths take place within the first 24 hours of birth, with about 75% occurring within the first week after birth (Federal Ministry of Health).

7.2 DELIVERY AND NEWBORN CARE IN ETHIOPIA

Based on the 2016 EmONC (Emergency Obstetric and Newborn Care) assessment, only 66% of deliveries are attended by a skilled provider, despite the fact that national strategic documents on maternal health indicate that skilled birth attendants are required (EmONC 2016). Given the Ethiopian context, an alternative might be to obtain the necessary services, such as clean deliveries and critical infant care, which could be delivered by health extension workers (HEWs) at health posts or at home by less qualified professionals (Federal Ministry of Health).

Ethiopia's delivery and newborn care services are reviewed in this chapter, which highlights the important elements of labour and newborn care, such as the accessibility of skilled personnel, required job aids and guidelines, supplies and equipment and high-quality services. The four main areas of delivery and newborn care services at the surveyed health care facilities include:

- **Availability of services.** Section 7.2, including **Table 7.1**, examines the availability of maternal health services and the percentage of skilled providers available.
- Service readiness. Section 7.3, including Tables 7.2 to 7.4, addresses the readiness of facilities to provide high quality delivery and newborn care services, including the availability of guidelines, trained staff, equipment, infection control processes and essential medicines.
- Adherence to standards. Section 7.4, including Tables 7.5, 7.6.1 and 7.6.2, addresses the content of delivery and newborn care service practices.
- Basic management and supportive systems. Section 7.5, including Tables 7.7, 7.8 and 7.9, considers the extent to which essential management and supportive systems, including in-service training, are in place to support quality services.

7.3 AVAILABILITY OF DELIVERY AND NEWBORN CARE SERVICES

Table 7.1 provides information on the availability of maternal health services, and specific maternity services (ANC and delivery) among facilities that offer normal delivery services, and the percentage having a skilled provider available on-site or on-call 24 hours a day to conduct deliveries, with or without an observed duty schedule. Almost all facilities that provide delivery services (normal or caesarean) also have ANC service.

7.3.1 Normal Deliveries

Availability of Normal Delivery Services at Tertiary Level of Health Care

Nearly 95% of the referral hospitals offered normal delivery services, 94% offered caesarean delivery services and 100% of referral hospitals that offered normal delivery services have providers of delivery care available on-site or on-call 24 hours per day (**Table 7.1**).

Availability of Normal Delivery Services at Secondary Level of Health Care

Ninety-eight percent of general hospitals offered normal delivery services. Among general hospitals that offered normal delivery services, 93% have providers of delivery care available on-site or on-call 24 hours per day (**Table 7.1**).

Availability of Normal Delivery Services at Primary Health Care Units

Almost all (99%) primary hospitals, 99% of health centres and 54% of all facilities, excluding health posts, offer normal delivery service. Normal delivery service was also available in hospitals and health centres (94% in referral hospitals, 98% in general hospitals, 99% in primary hospitals and health centres), although

in clinics, only 5% of higher clinics, 12% of medium clinics and 1% of lower clinics had availability of normal delivery service (**Table 7.1**).

Nearly all (97%) public facilities offered normal delivery service compared with 10% of private facilities. There is variation among the regions that provide normal delivery service, with ranges from 89% in the Sidama Region to 42% in Benishangul Gumuz (**Table 7.1**).

7.3.2 Caesarean Delivery

Overall, only 6% of facilities, excluding the health posts, provide caesarean delivery service. Almost all delivery services are provided by hospitals, while health centres conducted only 1% of the caesarean deliveries. Sixty-eight percent of rural facilities offered normal delivery service, while only 40% of urban facilities offered normal delivery service and 9% of the urban facilities had caesarean delivery service (**Table 7.1**).

7.3.3 Availability of Skilled Provider for Delivery Service

A skilled attendant, as defined by the World Health Organization (WHO) and other international bodies, is a "health professional—such as a midwife, doctor, clinical officer or nurse—who has been educated and trained to proficiency in the skills needed to manage normal pregnancies, childbirth and the immediate postnatal period, and in the identification, management and referral of complications in women and newborns" (WHO 2004).

The ESPA identified the availability of a skilled delivery care provider on-site or on call 24 hours per day, with an observed duty schedule at 85% in the facilities. Either with or without an observed duty schedule, this percentage rises to 94% in all facilities excluding health posts (**Table 7.1**).

7.3.4 Emergency Obstetric Care

For an assessment of the levels of care provided by a facility, it is helpful to use clearly defined 'signal functions.' These are key medical interventions used to treat the obstetric complications that cause the vast majority of maternal deaths.

Availability of these signal functions significantly reduces maternal deaths and improves birth outcomes. Facilities are considered basic emergency obstetric care (BEmOC) facilities if they provide the first seven functions, which are parenteral antibiotics, oxytocics, anticonvulsants, assisted vaginal delivery, manual removal of placenta, removal of retained products of conception, neonatal resuscitation over a designated 3-month period, and comprehensive emergency obstetric care. The CEmOC facilities provide all nine functions including blood transfusion and caesarean delivery. Lower level facilities such as health posts, medium clinics and lower clinics are not expected to provide comprehensive emergency obstetric services (WHO 2009).

The ESPA assessed the signal functions with an inventory questionnaire. **Table 7.5** presents information on all facilities, excluding health posts, that fulfilled the signal functions at least one time during the 3 months before the survey.

Only one in every ten (10%) facilities that provided normal delivery services were providing blood transfusions, while in rural facilities, this was 3%. The proportion of facilities that provide caesarean delivery is 11%, which was even lower in rural facilities at 3%. Public facilities are more likely to provide signal functions for emergency obstetric care compared with private facilities, except for blood transfusions (31% in private facilities and only 7% in public facilities), and caesarean deliveries (33% in private facilities and only 9% in public facilities). The proportion of facilities that provide manual removal of the placenta is equal to manual vacuum aspiration (MVA) assisted removal of the products of conception. (See **Table 7.5** and **Figure 7.1**.)

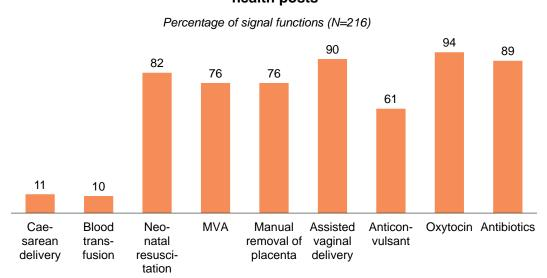


Figure 7.1 Availability of signal functions in facilities, excluding health posts

7.3.5 Newborn Care

In Ethiopia, the period after birth is often marked by cultural practices, some of which hinder the health and survival of the newborn. Delaying the immediate initiation of breastfeeding, bathing newborns immediately, providing food other than breast milk soon after birth, and applying butter or other substances to the umbilical stamp are some of the household and community practices that lead to newborn morbidity and mortality (FMoH 2013)

The ESPA assessed routine postpartum and newborn practices that support newborn care. Providers were asked if newborns and mothers who delivered in their facilities underwent several routine practices. The findings are shown in **Table 7.6.1** and **Table 7.6.2**.

Providing skin-to-skin with an adult, drying and wrapping the newborn baby, initiating breastfeeding within the first hours, and weighing the newborn immediately upon delivery, as well as routine complete (head-to-toe) examination of newborns before discharge, have become almost universal practices in health facilities. However, giving a full bath shortly after birth was reported at 18%, with no variation in the urban and rural locations.

In the past, the use of catheter suction to stimulate respiration in newborns who are in some distress was a common practice in many health facilities. However, evidence has shown that this should not be a routine practice because of potential injury to the newborn and risk of mother-to-child transmission of HIV. Among all facilities that offer delivery services, 49% report routinely using catheter suction with newborns. This practice is most common in general hospitals (73%) and 46% in the rural health facilities. Seventy percent of all facilities reported suctioning the newborn with suction bulb.

Since low birth weight is a risk factor for infant death, weighing the newborn provides information that is essential to postnatal care. Ninety-seven percent of the facilities routinely weighed newborns. Administration of vitamin K supplementation to newborns was reported at 78%. Hospitals are more likely to administer vitamin K than the other facility types. Eighty-eight percent of all facilities reported applying tetracycline eye ointment to both eyes of the newborn as routine component of newborn practice. Among the managing authorities, private facilities with normal delivery services are the least likely to apply tetracycline eye ointment.

Seventy-three (73%) of facilities routinely provide newborns with oral polio vaccine (OPV) prior to discharge. Thirty-nine percent of facilities routinely provide BCG (bacillus Calmette-Guerin) prior to discharge in all facilities (**Table 7.6.1**).

Although most newborn care practices have become universal in health facilities, regional variations still exist. For example, kangaroo mother care practice (in which the baby is carried by the mothers for skin to skin contact) is highest in Benishangul Gumuz at 95% and lowest in Addis Ababa at 56%, while the national average is 68%. Giving a full bath shortly after birth is highest in the Somali Region (60%), followed by Gambela (35%), with the national average at 18%. Giving the newborn pre-lacteal liquids is practiced in Gambela Region (78%), followed by the Harari Region (75%), with the national average at 46% (**Table 7.6.2**).

7.4 DELIVERY AND NEWBORN CARE SERVICE READINESS

Quality delivery and newborn care requires guidelines, appropriately trained providers, and certain supplies and equipment, including those for infection control. Among all facilities that offered normal delivery services, the elements that support quality deliveries include guidelines, partographs, equipment, emergency transport and staff trained in IMPAC, BEmOC, or CEmOC. Training and guidelines of skilled delivery care in IMPAC, BEmOC, or CEmOC are not expected in health posts and lower clinics.

7.4.1 Guidelines, Trained Staff and Equipment

Among all facilities that offered normal delivery, guidelines on IMPAC, BEmOC, or CEmOC are available in 48%. The majority (50%) of public facilities had these guidelines compared with 18% of private facilities, with the lowest proportion available in the Sidama (31%) and SNNP (40%) regions. Only one in 10 of the providers were trained on IMPAC, BEmOC, or CEmOC nationally. A greater proportion of providers in general hospitals (63%) were trained compared with the other facility types. The highest proportions of trained providers were reported in Harari (58%) and 57% in Benishangul Gumuz regions, while the lowest was in the Sidama Region at 3%.

Eighty-six percent of the facilities that offered normal delivery had partographs available at the service site. Partographs were available in all referral hospitals and specialty/higher clinics.

Equipment that supports delivery services was also assessed (see **Table 7.2**). Among all basic equipment for routine delivery services, a delivery couch is universally available (94%) followed by gloves (88%), although a vacuum aspirator (40%) and suction apparatus (50%) are less widely available.

7.4.2 Emergency Transport

Overall, most (81%) facilities that offer delivery service have emergency transportation support. At least 4 in every five facilities managed by the Government have transport for delivery emergencies compared with two in every three private facilities. Among the facilities in the regions, Addis Ababa, Harari and Dire Dawa (100%) had the highest emergency transport support, compared to facilities in the Afar Region at 49% (**Table 7.2**).

7.4.3 Medicines for Delivery and Newborn Care

To manage delivery complications, facilities need special medications and supplies. **Table 7.3.1** presents the essential medicines for delivery services as well as for newborn care in facilities.

Essential Medicines for Delivery Services

As shown in **Table 7.3.1**, six types of essential medicines were assessed in facilities that offer normal delivery services. Among these essential drugs, the total availability of intravenous fluids with infusion set was the highest (91%) and the lowest was injectable diazepam at 42%. (See **Table 7.3.1**). The regional variation on the availability of essential medicines for delivery is seen in **Table 7.3.2**.

Essential Medicines for Newborns

Antibiotic eye ointment was the most common newborn drug available (85%), followed by amoxicillin suspension (74%). The regional variation in essential medicines and commodities for delivery and newborn is presented in **Table 7.3.2**.

Priority Medicines for Mothers

The availability of ten priority medicines ranges from 90% for sodium chloride injectable solution to the least likely available medicine, Cefixime capsules or tablets, at 15%. At least 93% of the referral hospitals have sodium chloride solution (**Table 7.3.1**).

7.4.4 Infection Prevention

Infection control is vital to improve the overall quality of delivery services, and it requires certain supplies. **Table 7.4** provides information on the availability of individual items for infection control during the provision of delivery care in all facilities. The items include soap, running water, alcohol-based hand antiseptics, latex gloves, sharps containers and waste receptacles. A sharps container was most widely available (96%). A majority of facilities providing delivery services had soap and running water or else alcohol based hand disinfectant (90%), alcohol based hand disinfectant (88%), latex gloves (88%).

A higher proportion of the private facilities had the highest number of items for infection control compared with the public facilities. A higher proportion of the urban facilities had the most items for infection prevention compared with health facilities in rural areas, except for sharps containers (96% in urban facilities and 97% in rural facilities). Among the regions, running water was less available in Gambela (23%) and Afar (42%), while at 90% in Addis Ababa (see **Table 7.4**).

7.5 BASIC MANAGEMENT AND SUPPORTIVE SYSTEM

The survey assessed delivery and newborn service providers for information about in-service trainings and supervision.

Training and Supervision

Only one in ten of the providers interviewed received training related to delivery and newborn care, while only 7% of the providers received training on delivery and/or newborn care during the 24 months and personal supervision during the 6 months before the survey.

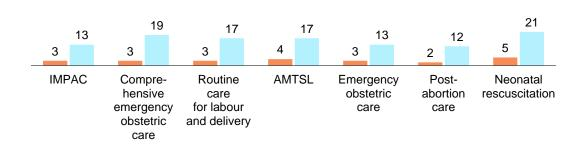
Overall, 65% of providers in all the facilities received personal supervision during the 6 months before the survey. Personal supervisory support for delivery and newborn care ranges from 80% in the Dire Dawa Region to 57% in Gambela (**Table 7.7**).

Among the delivery related training specific topics, the integrated management of pregnancy and child birth (IMPAC), emergency obstetric care, routine care for labour and delivery, active third stage of labour,

emergency obstetric care or lifesaving skills, post-abortion care and neonatal resuscitation in all facilities were assessed. The percentage ranges from 5% of neonatal resuscitation to the least likely training types of IMPAC, BEMOC, or CEMOC and post abortion care (3% each) provided during the 24 months before the survey (**Table 7.8** and **Figure 7.2**).

Figure 7.2 Topics of training received by providers of normal delivery service among facilities excluding health posts

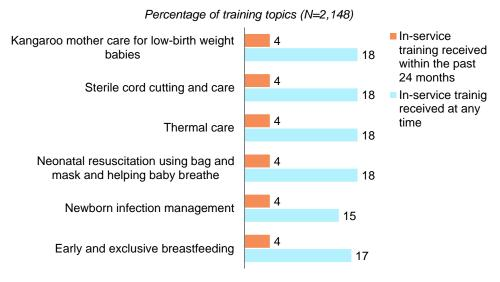




The immediate newborn care training specific topics of early and exclusive breastfeeding, newborn infection management, neonatal resuscitation using bag, mask and HBB (Helping Baby Breathe), thermal care, sterile cord cutting and care and KMC (kangaroo mother care) for low birth weight babies in all facilities were assessed. Only 5% of interviewed health care providers received all type immediate newborn care training within the past 24 months (**Table 7.9**).

Among the training topics related to immediate newborn care provided at any time prior to the survey, only 15 % of interviewed providers received training on newborn infection management in all facilities (**Figure 7.3**).

Figure 7.3 Training topics on immediate new-born care received by delivery service providers in facilities excluding health posts



LIST OF TABLES

•	Table 7.1	Availability of maternal health services
•	Table 7.2	Guidelines, trained staff and equipment for delivery services
•	Table 7.3.1	Medicines and commodities for delivery and newborn care, by facility type,
		managing authority and location
•	Table 7.3.2	Medicines and commodities for delivery and newborn care, by region
•	Table 7.4	Items for infection control during provision of delivery care
•	Table 7.5	Signal functions for emergency obstetric care
•	Table 7.6.1	Newborn care practices, by facility type, managing authority and location
•	Table 7.6.2	Newborn care practices, by region
•	Table 7.7	Supportive management for providers of delivery care
•	Table 7.8	Training for providers of normal delivery services: delivery care
•	Table 7.9	Training for providers of normal delivery services: immediate newborn care
•	Table 7.10	Availability of maternity waiting home services

Table 7.1 Availability of maternal health services

Among all facilities, excluding health posts, the percentages that offer specific maternity services and the full range of maternity services and, among facilities that offer normal delivery services, the percentages with a skilled provider available on-site or on-call 24 hours a day to conduct deliveries, with or without an observed duty schedule, by background characteristics, Ethiopia SPA 2021–22

		Percent	age of facilities tl	hat offer:				f facilities that elivery services have:	
Background characteristic	Antenatal care (ANC)	Normal delivery service	Caesarean delivery	ANC and normal delivery service	ANC, normal delivery and caesarean delivery	Number of facilities	Provider of delivery care available on- site or on-call 24 hours/day, with observed duty schedule	Provider of delivery care available on- site or on-call 24 hours/day, with or without observed duty schedule	Number of facilities that offer normal delivery services
Facility type									
Referral hospital	91	94	94	91	91	2	100	100	2
General hospital	98	98	95	98	95	7	93	99	7
Primary hospital	99	99	88	98	87	15	94	100	15
Health centre	100	99	1	99	1	181	88	98	180
Specialty/higher clinic	8	5	2	5	2	7	50	50	0
Medium clinic	39	12	0	7	0	92	15	15	11
Lower clinic	20	1	0	1	0	97	54	100	1
Managing authority									
Public	97	96	8	96	8	205	89	98	197
Private	32	10	3	7	3	198	44	49	19
Region									
Afar	74	59	9	59	9	7	83	89	4
Amhara	62	50	5	50	5	95	94	95	48
Oromia	68	56	4	54	4	152	88	95	85
Somali	87	80	4	80	4	15	71	96	12
Benishangul Gumuz	42	42	6	42	6	7	72	95	3
SNNP	63	59	8	59	8	68	84	98	40
Sidama	89	78	14	78	14	13	66	90	10
Gambela	56	25	2	25	2	9	65	100	2
Harari	47	40	13	40	13	2	100	100	1
Addis Ababa	49	31	8	25	7	33	70	74	10
Dire Dawa	59	53	11	53	11	3	66	77	2
Urban/rural									
Urban	54	40	9	38	9	212	82	89	85
Rural	77	68	2	68	2	191	87	97	131
National	65	54	6	52	6	403	85	94	216

Note: The unweighted number of facilities that offer normal delivery services for specialty/higher clinics is 2. Thus, when this number is weighted, it becomes zero, as shown in this table.

Table 7.2 Guidelines, trained staff and equipment for delivery services

Among facilities that offer normal delivery services, the percentages with guidelines, at least one staff member recently trained in delivery care, and basic equipment for routine delivery available in the facility on the day of the survey, by background characteristics

	that offer no	e of facilities ormal delivery that have:							Equipment							Number of
Background characteristic	Guidelines on IMPAC ¹	Staff trained in IMPAC ²	Emergency transport ³	Examination light ⁴	Delivery pack ⁵	Suction apparatus (mucus extractor)	Manual vacuum extractor	Vacuum aspirator or D&C kit ⁶	Neonatal bag and mask	Partograph ⁷	Foetal stethoscope	Newborn corner equipment	Delivery couches	Neonatal resuscitation kit	Gloves ⁸	facilities that offer normal delivery services
Facility type																
Referral hospital	60	20	100	93	97	93	90	73	97	100	90	93	100	93	87	2
General hospital	63	20	100	93	100	92	92	79	99	95	81	91	100	92	87	7
Primary hospital	49	33	97	86	100	87	93	63	96	94	83	90	98	84	84	15
Health centre	49	8	81	61	99	44	66	38	88	89	77	78	94	70	88	180
Specialty/higher clinic	0	0	50	50	100	100	50	50	100	100	100	100	100	100	100	0
Medium clinic	2	1	52	99	83	64	15	16	34	24	84	34	85	54	100	11
Lower clinic	46	46	0	8	8	46	46	46	46	46	54	46	92	46	100	1
Managing authority																
Public	50	10	82	63	99	48	69	41	89	90	77	79	95	72	87	197
Private	18	17	68	94	87	74	42	30	60	49	85	58	91	67	99	19
Region																
Afar	44	26	49	39	100	66	72	37	77	49	57	60	100	72	83	4
Amhara	57	3	84	79	100	54	77	46	89	100	91	89	95	79	92	48
Oromia	45	8	83	63	100	51	70	39	91	84	59	74	94	74	86	85
Somali	54	20	72	51	86	48	54	36	47	79	89	44	79	36	97	12
Benishangul Gumuz	95	67	71	58	88	84	64	58	100	83	83	95	100	100	100	3
SNNP	40	11	75	54	100	36	51	31	86	83	93	75	95	63	88	40
Sidama	31	14	81	68	94	34	56	45	88	76	94	97	99	73	67	10
Gambela	58	19	64	57	85	47	74	57	76	96	93	44	100	39	97	2
Harari	58	58	100	83	100	83	100	42	100	92	100	50	100	75	92	1
Addis Ababa	51	23	100	98	82	84	70	43	82	81	92	76	100	73	95	10
Dire Dawa	46	12	100	89	100	79	81	68	92	92	63	79	92	87	90	2
Urban/rural																
Urban	50	12	83	75	96	63	70	41	87	83	83	76	94	74	95	85
Rural	46	9	80	60	99	42	64	39	86	88	75	77	94	70	84	131
National	48	10	81	66	98	50	67	40	87	86	78	77	94	71	88	216

Note: The unweighted number of facilities that offer normal delivery services for specialty/higher clinics is 2. Thus, when this number is weighted, it becomes zero, as shown in this table.

The indicators presented in this table are the staff and training and equipment domains for assessing readiness to provide delivery care within the health facility assessment methodology proposed by WHO and USAID 2012.

¹ IMPAC (Integrated Management of Pregnancy and Childbirth) guidelines, BEmOC (Basic Emergency Obstetric Care) guidelines or CEmOC (Comprehensive Emergency Obstetric Care) guidelines

² Facility has at least one interviewed staff member providing the service who reports receiving in-service training in IMPAC or CEmOC during the 24 months before the survey. The training must have involved structured sessions and does not include individual instruction that a provider might have received during routine supervision.

³ Facility had a functioning ambulance or other vehicle for emergency transport stationed at the facility and had fuel available on the day of the survey, or facility has access to an ambulance or other vehicle for emergency transport that is stationed at another facility or that operates from another facility.

⁴ A functioning flashlight is acceptable.

⁵ Either the facility has a sterile delivery pack available at the delivery site or else all the following individual equipment must be present: cord clamp, episiotomy scissors, scissors (or blade) to cut cord, and suture material with needle and needle holder.

⁶ Facility had a functioning vacuum aspirator or else a dilatation and curettage (D&C) kit available.

⁷ A blank partograph at the service site.

⁸ Disposable latex gloves or equivalent available at the service site.

Table 7.3.1 Medicines and commodities for delivery and newborn care, by facility type, managing authority and location

Among facilities that offer normal delivery services, the percentages with essential medicines and commodities for delivery care, essential medicines for newborns and priority medicines for mothers observed to be available on the day of the survey, by background characteristics

				Facility type				Managing	gauthority	Urbai	n/rural	
Medicines	Referral	General	Primary	Health centre	Specialty/	Medium clinic	Lower elinio	Public	Private	Urban	Rural	Mational
Medicines	hospital	hospital	hospital	nealth centre	nigher clinic	Medium clinic	Lower clinic	Public	Private	Urban	Rurai	National
Essential medicines for delivery ¹												
Injectable uterotonic (oxytocin)2	93	99	96	94	100	36	46	95	58	85	96	91
Injectable antibiotic ³	83	92	69	67	100	38	46	68	46	69	65	66
Injectable magnesium sulphate ²	93	95	78	79	50	3	46	81	24	73	77	76
Injectable diazepam	63	72	55	42	100	3	46	44	21	44	41	42
Skin disinfectant	80	81	86	83	50	57	54	83	68	78	84	81
Intravenous fluids with infusion set ⁴	93	94	83	91	100	92	46	92	80	91	90	91
Essential medicines for newborns												
Antibiotic eye ointment for newborn ¹	93	97	92	87	100	26	92	88	54	83	86	85
4% chlorhexidine ¹	70	58	63	77	50	19	46	77	30	62	79	72
Injectable gentamicin ²	57	67	77	62	50	2	0	63	31	63	58	60
Ceftriaxone powder for injection	77	89	91	71	50	1	92	73	40	73	68	70
Amoxicillin suspension	90	80	83	77	50	2	46	77	37	72	75	74
Priority medicines for mothers ⁵												
Sodium chloride injectable solution	93	93	94	93	50	41	46	93	63	87	92	90
Injectable Calcium gluconate	83	61	69	34	0	0	0	37	24	40	33	36
Ampicillin powder for injection	63	57	58	39	0	1	0	42	9	37	41	39
Injectable metronidazole	87	82	84	42	50	2	0	45	34	43	45	44
Misoprostol capsules or tablets	60	59	71	44	50	1	0	46	24	48	42	44
Azithromycin capsules or tablets or oral liquid	97	88	82	54	50	1	0	56	35	65	47	54
Cefixime capsules or tablets	30	52	21	14	50	1	0	15	18	23	11	15
Benzathine benzyl penicillin powder for injection	37	38	42	47	0	1	0	47	6	41	46	44
Injectable betamethasone/ dexamethasone	60	77	81	50	50	0	0	52	35	58	45	50
Nifedipine capsules or tablets	77	92	90	73	50	0	0	74	35	74	69	71
Number of facilities that offer normal delivery services	2	7	15	180	0	11	1	197	19	85	131	216

Note: The unweighted number of facilities that offer normal delivery services for specialty/higher clinics is 2. Thus, when this number is weighted, it becomes zero, as shown in this table.

The essential medicines and antibiotic eye ointment for children presented in this table are the medicines domain for assessing readiness to provide basic obstetric care within the health facility assessment methodology proposed by WHO and USAID 2012.

¹ All essential medicines for delivery, antibiotic eye ointment and 4% chlorhexidine were assessed and must be available at the service delivery site.

² Injectable uterotonic (oxytocin), injectable magnesium sulphate and injectable gentamicin are also classified as priority medicines for mothers.

³ Injectable penicillin, injectable gentamycin, injectable ampicillin or injectable ceftriaxone

⁴ Normal saline solution, lactated Ringer's solution or 5% dextrose solution

⁵ The priority medicines for mothers are defined by WHO; the list is published at http://www.who.int/medicines/publications/A4prioritymedicines.pdf.

Table 7.3.2 Medicines and commodities for delivery and newborn care, by region

Among facilities that offer normal delivery services, the percentages with essential medicines and commodities for delivery care, essential medicines for newborns and priority medicines for mothers observed to be available on the day of the survey, by background characteristics, Ethiopia SPA 2021–22

					Region						
				Benishangul							
Afar	Amhara	Oromia	Somali	Gumuz	SNNP	Sidama	Gambela	Harari	Addis Ababa	Dire Dawa	National
89	94	93	90	90	88	90	80	100	81	100	91
77	87	66	69	90	45	53	68	67	51	67	66
37	94	76	86	84	59	67	72	67	64	85	76
19	61	39	50	69	28	27	48	50	37	39	42
72	92	84	68	61	77	67	80	42	71	83	81
83	92	95	79	95	85	85	80	83	86	100	91
89	95	86	83	95	75	68	92	92	78	92	85
59	82	69	71	95	71	79	76	67	51	76	72
40	67	56	50	55	66	66	65	67	47	68	60
77	82	68	51	93	66	65	87	75	62	73	70
77	76	79	72	45	70	56	69	75	62	70	74
83	90	92	79	95	90	95	76	92	91	77	90
17	52	25	69	57	34	18	14	33	47	24	36
42	39	38	50	30	41	43	21	17	41	26	39
36	56	33	46	78	49	50	43	75	49	37	44
53	54	37	31	71	43	52	44	58	49	49	44
69	71	55	47	60	37	33	23	58	66	46	54
2	21	15	24		3		7	33	24	19	15
53	41	51	47	39	34	35	26	50	41	43	44
											50
87	81	70	43	55	78	52	36	83	61	65	71
4	48	85	12	3	40	10	2	1	10	2	216
	89 77 37 19 72 83 89 59 40 77 77 83 17 42 36 53 69 2	89 94 77 87 37 94 19 61 72 92 83 92 89 95 59 82 40 67 77 76 83 90 17 52 42 39 36 56 53 54 69 71 2 21 53 41 60 53 87 81	89 94 93 77 87 66 37 94 76 19 61 39 72 92 84 83 92 95 89 95 86 59 82 69 40 67 56 77 76 79 83 90 92 17 52 25 42 39 38 36 56 33 53 54 37 69 71 55 2 21 15 53 41 51 60 53 53 87 81 70	89 94 93 90 77 87 66 69 37 94 76 86 19 61 39 50 72 92 84 68 83 92 95 79 89 95 86 83 59 82 69 71 40 67 56 50 77 82 68 51 77 76 79 72 83 90 92 79 17 52 25 69 42 39 38 50 36 56 33 46 53 54 37 31 69 71 55 47 2 21 15 24 53 41 51 47 60 53 53 48 87 81 70 43	Afar Amhara Oromia Somali Gumuz 89 94 93 90 90 77 87 66 69 90 37 94 76 86 84 19 61 39 50 69 72 92 84 68 61 83 92 95 79 95 89 95 86 83 95 59 82 69 71 95 40 67 56 50 55 77 82 68 51 93 77 76 79 72 45 83 90 92 79 95 17 52 25 69 57 42 39 38 50 30 36 56 33 46 78 53 54 37 31 71	Afar Amhara Oromia Somali Benishangul Gumuz SNNP 89 94 93 90 90 88 77 87 66 69 90 45 37 94 76 86 84 59 19 61 39 50 69 28 72 92 84 68 61 77 83 92 95 79 95 85 89 95 86 83 95 75 59 82 69 71 95 71 40 67 56 50 55 66 77 82 68 51 93 66 77 76 79 72 45 70 83 90 92 79 95 90 17 52 25 69 57 34 42 39 38 <td>Afar Amhara Oromia Somali Benishangul Gumuz SNNP Sidama 89 94 93 90 90 88 90 77 87 66 69 90 45 53 37 94 76 86 84 59 67 19 61 39 50 69 28 27 72 92 84 68 61 77 67 83 92 95 79 95 85 85 89 95 86 83 95 75 68 59 82 69 71 95 71 79 40 67 56 50 55 66 66 77 82 68 51 93 66 65 77 76 79 72 45 70 56 83 90 92 79</td> <td>Afar Amhara Oromia Somali Benishangul Gumuz SNNP Sidama Gambela 89 94 93 90 90 88 90 80 77 87 66 69 90 45 53 68 37 94 76 86 84 59 67 72 19 61 39 50 69 28 27 48 72 92 84 68 61 77 67 80 83 92 95 79 95 85 85 80 89 95 86 83 95 75 68 92 59 82 69 71 95 71 79 76 40 67 56 50 55 66 66 65 87 77 82 68 51 93 66 65 87</td> <td>Afar Amhara Oromia Somali Benishangul Gumuz SNNP Sidama Gambela Harari 89 94 93 90 90 88 90 80 100 77 87 66 69 90 45 53 68 67 37 94 76 86 84 59 67 72 67 19 61 39 50 69 28 27 48 50 72 92 84 68 61 77 67 80 42 83 92 95 79 95 85 85 80 83 89 95 86 83 95 75 68 92 92 59 82 69 71 95 71 79 76 67 40 67 56 50 55 66 66 65 67</td> <td>Afar Amhara Oromia Somali Benishangul Gumuz SNNP Sidama Gambela Harari Addis Ababa 89 94 93 90 90 88 90 80 100 81 77 87 66 69 90 45 53 68 67 51 37 94 76 86 84 59 67 72 67 64 19 61 39 50 69 28 27 48 50 37 72 92 84 68 61 77 67 80 42 71 83 92 95 79 95 85 85 80 83 86 89 95 86 83 95 75 68 92 92 78 59 82 69 71 95 71 79 76 67 51 <t< td=""><td>Afar Amhara Oromia Somali Benishangul Gumuz SNNP Sidama Gambela Harari Addis Ababa Dire Dawa 89 94 93 90 90 88 90 80 100 81 100 77 87 66 69 90 45 53 68 67 51 67 37 94 76 86 84 59 67 72 67 64 85 19 61 39 50 69 28 27 48 50 37 39 72 92 84 68 61 77 67 80 42 71 83 83 92 95 79 95 85 85 80 83 86 100 89 95 86 83 95 75 68 92 92 78 92 59 82 69</td></t<></td>	Afar Amhara Oromia Somali Benishangul Gumuz SNNP Sidama 89 94 93 90 90 88 90 77 87 66 69 90 45 53 37 94 76 86 84 59 67 19 61 39 50 69 28 27 72 92 84 68 61 77 67 83 92 95 79 95 85 85 89 95 86 83 95 75 68 59 82 69 71 95 71 79 40 67 56 50 55 66 66 77 82 68 51 93 66 65 77 76 79 72 45 70 56 83 90 92 79	Afar Amhara Oromia Somali Benishangul Gumuz SNNP Sidama Gambela 89 94 93 90 90 88 90 80 77 87 66 69 90 45 53 68 37 94 76 86 84 59 67 72 19 61 39 50 69 28 27 48 72 92 84 68 61 77 67 80 83 92 95 79 95 85 85 80 89 95 86 83 95 75 68 92 59 82 69 71 95 71 79 76 40 67 56 50 55 66 66 65 87 77 82 68 51 93 66 65 87	Afar Amhara Oromia Somali Benishangul Gumuz SNNP Sidama Gambela Harari 89 94 93 90 90 88 90 80 100 77 87 66 69 90 45 53 68 67 37 94 76 86 84 59 67 72 67 19 61 39 50 69 28 27 48 50 72 92 84 68 61 77 67 80 42 83 92 95 79 95 85 85 80 83 89 95 86 83 95 75 68 92 92 59 82 69 71 95 71 79 76 67 40 67 56 50 55 66 66 65 67	Afar Amhara Oromia Somali Benishangul Gumuz SNNP Sidama Gambela Harari Addis Ababa 89 94 93 90 90 88 90 80 100 81 77 87 66 69 90 45 53 68 67 51 37 94 76 86 84 59 67 72 67 64 19 61 39 50 69 28 27 48 50 37 72 92 84 68 61 77 67 80 42 71 83 92 95 79 95 85 85 80 83 86 89 95 86 83 95 75 68 92 92 78 59 82 69 71 95 71 79 76 67 51 <t< td=""><td>Afar Amhara Oromia Somali Benishangul Gumuz SNNP Sidama Gambela Harari Addis Ababa Dire Dawa 89 94 93 90 90 88 90 80 100 81 100 77 87 66 69 90 45 53 68 67 51 67 37 94 76 86 84 59 67 72 67 64 85 19 61 39 50 69 28 27 48 50 37 39 72 92 84 68 61 77 67 80 42 71 83 83 92 95 79 95 85 85 80 83 86 100 89 95 86 83 95 75 68 92 92 78 92 59 82 69</td></t<>	Afar Amhara Oromia Somali Benishangul Gumuz SNNP Sidama Gambela Harari Addis Ababa Dire Dawa 89 94 93 90 90 88 90 80 100 81 100 77 87 66 69 90 45 53 68 67 51 67 37 94 76 86 84 59 67 72 67 64 85 19 61 39 50 69 28 27 48 50 37 39 72 92 84 68 61 77 67 80 42 71 83 83 92 95 79 95 85 85 80 83 86 100 89 95 86 83 95 75 68 92 92 78 92 59 82 69

Note: The essential medicines and antibiotic eye ointment for children presented in this table are the medicines domain for assessing readiness to provide basic obstetric care within the health facility assessment methodology proposed by WHO and USAID 2012.

¹ All essential medicines for delivery, antibiotic eye ointment and 4% chlorhexidine were assessed and must be available at the service delivery site.

² Injectable uterotonic (oxytocin), injectable magnesium sulphate and injectable gentamicin are also classified as priority medicines for mothers.

³ Injectable penicillin, injectable gentamycin, injectable ampicillin or injectable ceftriaxone

⁴ Normal saline solution, lactated Ringer's solution or 5% dextrose solution.

⁵ The priority medicines for mothers are defined by WHO; the list is published at http://www.who.int/medicines/publications/A4prioritymedicines.pdf.

Table 7.4 Items for infection control during provision of delivery care

Among facilities that offer normal delivery services, the percentages with indicated items for infection control observed to be available at the service site on the day of the survey, by background characteristics, Ethiopia SPA 2021–22

		Percentag	e of facilities that	offer normal deliver	y services that ha	ave items for infed	tion control		
_					Soap and				
					running water or				Number of
Dankaranad			0	Alb-l-b	else alcohol-			10/4-	facilities that
Background characteristic	Soap	Running water ¹	Soap and running water	Alcohol-based hand disinfectant	based hand disinfectant	Latex gloves ²	Sharps container	Waste receptacle ³	offer normal delivery services
Facility		. 3	. 3			J		,	, , , , , , , , , , , , , , , , , , , ,
Facility type Referral hospital	93	100	93	97	100	87	97	93	2
General hospital	93 87	93	93 87	97 97	98	87	97 95	93 87	7
Primary hospital	79	84	76	96	97	84	96 96	86	15
Health centre	79 53	54	76 46	96 87	89	88	96 97	64	180
Specialty/higher clinic	50	100	50	100	100	100	100	100	0
Medium clinic	47	64	47	100	100	100	82	77	11
Lower clinic	100	54	54	100	100	100	92	46	11
	100	34	34	100	100	100	32	40	•
Managing authority									
Public	55	56	48	87	89	87	97	66	197
Private	67	77	65	100	100	99	88	82	19
Region									
Afar	50	42	27	83	89	83	89	93	4
Amhara	67	62	61	97	97	92	99	76	48
Oromia	55	58	49	90	94	86	99	65	85
Somali	61	60	57	83	83	97	97	79	12
Benishangul Gumuz	65	82	57	75	80	100	100	68	3
SNNP	40	46	33	79	79	88	90	50	40
Sidama	43	58	43	78	79	67	97	66	10
Gambela	47	23	21	87	87	97	100	51	2
Harari	83	83	75	92	92	92	100	75	1
Addis Ababa	72	90	65	95	98	95	82	89	10
Dire Dawa	79	82	75	93	93	90	82	79	2
Urban/rural									
Urban	62	69	57	92	92	95	96	76	85
Rural	52	51	45	86	89	84	97	61	131
National	56	58	50	88	90	88	96	67	216

Note: The unweighted number of facilities that offer normal delivery services for specialty/higher clinics is 2. Thus, when this number is weighted, it becomes zero, as shown in this table.

¹ Piped water, water in bucket with specially fitted tap, or water in pour pitcher

² Non-latex equivalent gloves are acceptable.

³ Waste receptacle with plastic bin liner

Table 7.5 Signal functions for emergency obstetric care

Among facilities excluding health posts, that offer normal delivery services, percentages reporting that they performed the signal functions for emergency obstetric care at least once during the 3 months before the survey, by background characteristics, Ethiopia SPA 2021–22

	Percentage of f	acilities that ap	oplied parenteral:		Pe	rcentage of facil	ities that carried o	out:		
Background characteristic	Antibiotics	Oxytocic	Anticonvulsant	Assisted vaginal delivery	Manual removal of placenta	Removal of retained products of conception (MVA)	Neonatal resuscitation	Blood transfusion	Caesarean delivery	Number of facilities offering normal delivery services
Facility type				-					-	
Referral hospital	97	100	97	100	97	90	97	97	97	2
General hospital	97	97	92	94	82	86	94	92	97	7
Primary hospital	100	100	96	98	94	94	99	75	88	15
Health centre	90	97	61	93	78	78	85	1	1	180
Specialty/higher clinic	100	100	50	100	100	50	100	50	50	0
Medium clinic	55	27	1	26	3	17	10	0	0	11
Lower clinic	0	46	0	92	46	0	0	0	0	1
Managing authority										
Public	90	97	64	94	80	79	86	7	9	197
Private	69	56	33	55	36	43	41	31	33	19
Region										
Afar	49	66	37	66	60	37	77	15	15	4
Amhara	88	97	77	94	89	87	87	9	10	48
Oromia	92	95	56	92	72	77	83	7	7	85
Somali	83	92	83	93	82	62	83	5	6	12
Benishangul Gumuz	78	84	50	82	55	41	68	13	15	3
SNNP	86	95	51	88	74	77	79	12	14	40
Sidama	88	94	52	85	76	65	83	14	18	10
Gambela	85	80	68	100	100	55	57	3	8	2
Harari	83	92	75	75	58	58	83	25	33	1
Addis Ababa	99	82	61	80	58	68	75	20	24	10
Dire Dawa	84	92	69	74	49	55	73	20	20	2
Urban/rural										
Urban	88	89	74	86	74	79	81	20	22	85
Rural	89	97	53	93	77	74	83	3	3	131
National	89	94	61	90	76	76	82	10	11	216

Note: The unweighted number of facilities that offered normal delivery services for specialty/higher clinics is 2. Thus, when this number is weighted, it becomes zero, as shown in this table. MVA = manual vacuum aspiration

Table 7.6.1 Newborn care practices, by facility type, managing authority and location

Among facilities that offer normal delivery services, the percentages reporting the indicated practice is a routine component of newborn care, by background characteristics, Ethiopia SPA 2021–22

				Facility type)			Managing authority		Urban/rural			
Newborn care practices	Referral hospital	General hospital	Primary hospital	Health centre	Specialty/ higher clinic	Medium clinic	Lower clinic	Public	Private	Urban	Rural	National	
Delivery to the abdomen (skin-to-skin)	93	97	98	100	100	81	100	99	88	96	100	98	
Drying and wrapping newborns to keep warm	97	99	100	99	100	82	100	99	90	96	100	98	
Kangaroo mother care	70	86	86	69	100	24	46	70	47	72	65	68	
Initiation of breastfeeding within the first hour Routine complete (head-to-toe) examination	97	98	100	99	100	82	100	99	89	97	100	98	
of newborns before discharge	87	97	98	98	100	81	100	98	89	96	98	97	
Suctioning the newborn with catheter	63	73	60	48	50	24	46	50	38	53	46	49	
Suctioning the newborn with suction bulb Weighing the newborn immediately upon	80	81	85	71	100	24	46	72	50	68	70	70	
delivery	100	99	99	98	100	82	54	98	88	94	99	97	
Administration of vitamin K to newborn Applying tetracycline eye ointment to both	100	98	95	79	50	30	92	80	58	79	78	78	
eyes	97	97	96	91	100	26	92	91	55	87	89	88	
Giving full bath shortly after birth ¹ Giving the newborn oral polio vaccine prior to	10	18	12	19	0	14	0	19	11	18	18	18	
discharge	50	58	58	79	0	1	46	79	11	64	79	73	
Giving the newborn BCG prior to discharge	37	43	37	42	0	0	0	42	7	31	44	39	
Giving the newborn pre-lacteal liquids	47	52	43	48	50	12	8	49	20	46	47	46	
Number of facilities that offer normal delivery services	2	7	15	180	0	11	1	197	19	85	131	216	

Note: The unweighted number of facilities that offer normal delivery services for specialty/higher clinics is 2. Thus, when this number is weighted, it becomes zero, as shown in this table.

1 Immersing newborn in water within minutes/hours after birth

Table 7.6.2 Newborn care practices, by region

Among facilities that offer normal delivery services, the percentages reporting the indicated practice is a routine component of newborn care, by background characteristics, Ethiopia SPA 2021–22

	Region											
_					Benishangul							
Newborn care practices	Afar	Amhara	Oromia	Somali	Gumuz	SNNP	Sidama	Gambela	Harari	Addis Ababa	Dire Dawa	National
Delivery to the abdomen (skin-to-skin)	100	100	100	92	100	100	99	100	100	80	81	98
Drying and wrapping newborns to keep warm	100	100	100	82	100	100	100	100	100	82	92	98
Kangaroo mother care	64	79	65	72	95	59	75	65	83	56	70	68
Initiation of breastfeeding within the first hour	100	100	100	89	100	100	100	100	100	82	92	98
Routine complete (head-to-toe) examination of												
newborns before discharge	100	97	100	86	100	100	97	100	100	79	81	97
Suctioning the newborn with catheter	83	68	38	57	82	41	34	60	33	56	79	49
Suctioning the newborn with suction bulb	94	74	56	71	93	85	74	80	83	71	92	70
Weighing the newborn immediately upon delivery	100	100	100	85	100	95	99	80	100	80	92	97
Administration of vitamin K to newborn	81	92	72	89	95	69	84	100	100	69	81	78
Applying tetracycline eye ointment to both eyes	89	100	86	82	90	85	68	92	100	81	92	88
Giving full bath shortly after birth ¹	11	16	19	60	10	12	4	35	17	8	7	18
Giving the newborn oral polio vaccine prior to												
discharge	86	82	68	82	95	76	55	85	58	51	60	73
Giving the newborn BCG prior to discharge	71	40	24	75	25	55	45	80	25	29	51	39
Giving the newborn pre-lacteal liquids	54	64	35	63	10	42	44	78	75	48	72	46
Number of facilities that offer normal delivery												
services	4	48	85	12	3	40	10	2	1	10	2	216

¹ Immersing newborn in water within minutes/hours after birth

Table 7.7 Supportive management for providers of delivery care

Among interviewed providers of normal delivery or newborn care services, the percentages who report receiving training related to their work and personal supervision during the specified time periods, by background characteristics, Ethiopia SPA 2021–22

	Percentage	Percentage of interviewed providers who received								
Background	Training related to delivery and/or newborn care during the 24 months before the	Individual supervision during the 6 months before	Training related to delivery and/or newborn care during the 24 months and personal supervision during the 6 months before	Number of interviewed providers of normal delivery or newborn						
characteristic	survey ¹	the survey ²	the survey	care services						
Facility type Referral hospital General hospital Primary hospital Health centre Specialty/higher clinic Medium clinic Lower clinic	22 14 14 8 34 1 50	41 53 56 69 66 55	12 9 9 6 34 1 25	55 192 402 1,471 1 25 3						
Managing authority Public Private	10 12	64 66	6 9	1,981 167						
Region Afar Amhara Oromia Somali Benishangul Gumuz SNNP Sidama Gambela Harari Addis Ababa Dire Dawa	21 7 6 20 46 7 10 25 26 21	68 67 62 62 66 62 71 57 77 74	14 3 3 16 36 5 8 9 21 18 6	23 424 723 80 36 499 99 23 11 210 21						
Urban/rural Urban Rural	12 7	64 65	8 5	1,102 1,047						
National	10	65	7	2,148						

¹ Training here refers only to in-service training. The training must have involved structured sessions and does not include individual instruction that a provider might have received during routine supervision.

² Individual supervision refers to any form of technical support or supervision from a facility-based supervisor or from a visiting supervisor. It may include, but is not limited to, review of records and observation of work, with or without any feedback to the health worker.

Table 7.8 Training for providers of normal delivery services: delivery care

Among interviewed providers of normal delivery or newborn care services, the percentages who report receiving in-service training on specific topics related to delivery and newborn care during the 24 months before the survey, by background characteristics, Ethiopia SPA 2021–22

	Percentage of interviewed providers of normal delivery or newborn care services who report receiving in-service training in:														Number of
Background characteristic	IMP	IMPAC		Comprehensive Emergency Obstetric Care (CEmOC/ BEmOC)		Routine care for labour and delivery		Active management of third stage of labour (AMTSL)		Emergency obstetric care/ lifesaving skills		tion care	Neonatal resuscitation		interviewed providers of normal delivery or
	During the past 24 months	At any time	During the past 24 months	At any time	During the past 24 months	At any time	During the past 24 months	At any time	During the past 24 months	At any time	During the past 24 months	At any time	During the past 24 months	At any time	newborn care services
Facility type															
Referral hospital	2	11	4	14	5	13	5	14	5	10	4	10	19	40	55
General hospital	3	14	4	21	4	18	4	19	4	15	4	14	9	33	192
Primary hospital	6	15	4	22	4	19	6	20	3	17	3	15	6	26	402
Health centre	3	13	2	18	3	16	3	17	2	12	2	11	4	17	1,471
Specialty/higher clinic	0	66	0	66	0	66	0	66	0	32	34	66	34	66	1
Medium clinic	0	2	1	3	1	3	1	3	1	3	1	2	1	13	25
Lower clinic	50	50	50	50	50	50	50	50	50	50	50	50	25	25	3
Managing authority															
Public	3	13	3	19	3	17	3	17	3	13	3	11	5	20	1,981
Private	6	16	3	17	3	17	7	18	3	16	3	16	6	31	167
Region															
Afar	14	24	14	30	14	30	14	30	11	22	6	14	13	21	23
Amhara	2	13	1	17	1	16	1	16	1	14	1	13	5	22	424
Oromia	1	11	2	21	1	16	2	17	1	12	2	11	3	18	723
Somali	7	12	7	15	10	17	8	17	4	7	7	13	11	19	80
Benishangul Gumuz	30	42	31	43	31	44	31	43	31	41	30	40	21	33	36
SNNP	3	11	1	14	2	14	4	14	2	11	1	10	2	14	499
Sidama	5	11	3	13	5	12	5	12	5	12	3	9	7	20	99
Gambela	3	16	5	26	5	21	8	25	5	22	7	18	18	38	23
Harari	15	35	13	32	19	35	17	37	16	37	14	32	9	33	11
Addis Ababa	6	22	4	20	5	20	4	22	6	15	3	11	14	41	210
Dire Dawa	1	16	4	25	4	23	4	21	4	19	3	17	7	42	21
Urban/rural															
Urban	3	15	2	19	3	18	4	19	3	15	2	13	7	27	1,102
Rural	3	11	3	18	3	15	4	16	2	11	3	11	3	14	1,102
							4								
National	3	13	3	19	3	17	4	17	3	13	3	12	5	21	2,148

Note: Training here refers only to in-service training. The training must have involved structured sessions and does not include individual instruction that a provider might have received during routine supervision.

IMPAC = Integrated Management of Pregnancy and Childbirth

Table 7.9 Training for providers of normal delivery services: immediate newborn care

Among interviewed providers of normal delivery or newborn care services, percentages who report receiving in-service training on topics related to delivery and newborn care during the 24 months before the survey, by background characteristics, Ethiopia SPA 2021–22

	Percentage of interviewed providers of normal delivery or newborn care services who report receiving in-service training in:												
	Early and exclusive breastfeeding		Newborn infection management		Neonatal resuscitation using bag and mask and Helping Baby Breathe (HBB)		Thermal care		Sterile cord cutting and care		Kangaroo mother care for low birth weight babies		Number of interviewed providers of normal delivery or
Background characteristic	During the past 24 months	At any time	During the past 24 months	At any time	During the past 24 months	At any time	During the past 24 months	At any time	During the past 24 months	At any time	During the past 24 months	At any time	newborn care services
Facility type													
Referral hospital General hospital Primary hospital Health centre	16 7 6 3	34 26 23 14	12 7 5 3	27 22 19 12	16 8 6 3	35 28 23 15	16 8 6 3	35 27 23 15	15 7 6 3	30 27 23 15	16 6 6 3	33 25 23 16	55 192 402 1,471
Specialty/higher clinic Medium clinic Lower clinic	34 1 25	66 12 25	34 1 25	66 12 25	34 1 25	66 2 25	34 1 25	66 13 25	34 1 25	66 13 25	34 1 25	66 13 25	1 25 3
Managing authority Public Private	4 6	17 29	4 5	14 22	4 5	18 27	4 6	17 29	4 5	17 28	4 5	18 27	1,981 167
Region Afar Amhara Oromia Somali Benishangul Gumuz SNNP Sidama Gambela Harari Addis Ababa Dire Dawa	13 4 2 10 21 2 7 18 9 10 6	21 18 15 18 32 12 19 37 32 29 40	10 3 2 9 18 2 7 18 9 8 3	19 16 13 17 27 10 18 32 31 22 29	11 4 2 11 21 1 7 18 9 11 3	20 20 15 18 30 12 18 34 32 36 32	13 3 2 11 19 2 7 18 9 10 5	21 19 15 20 30 12 18 38 32 30 38	10 3 2 9 19 1 7 18 9 10 5	19 18 15 18 30 12 19 34 32 32 40	13 3 2 10 22 1 7 18 9 11 2	22 20 15 18 33 12 19 35 32 33 31	23 424 723 80 36 499 99 23 11 210 21
Urban/rural Urban Rural National	6 3 4	23 12 17	5 3 4	19 10 15	6 3 4	24 12 18	6 3 4	23 13 18	6 2 4	23 12 18	5 3 4	24 13 18	1,102 1,047 2,148

Note: Training here refers only to in-service training. The training must have involved structured sessions and does not include individual instruction that a provider might have received during routine supervision.

Table 7.10 Availability of maternity waiting home (MWH) services

Among all facilities, excluding health posts, the percentages that offer maternity waiting home services by background characteristics, Ethiopia SPA 2021-2022

	F	acilities with:						Source of finance for MWH						
Background characteristic	A MWH room	A room within the facility	A free- standing structure	Availability of latrine at MWH	Utilisation of latrine with others	Availability of bathroom	Shared bathroom with others	The government	Faith-based organisation	NGO other than faith- based organisation	Individuals (self- motivated)	Community	Customers	Number of facilities
Facility type														
Referral hospital	22	22	0	22	16	19	6	22	0	0	3	0	0	2
General hospital	23	20	3	22	9	21	7	12	2	3	5	2	2	7
Primary hospital	22	20	2	18	10	14	6	20	1	3	1	5	0	15
Health centre	57	49	7	33	26	20	9	36	1	2	2	31	1	181
Specialty/higher clinic	2	2	0	2	2	2	2	0	2	0	0	0	0	7
Medium clinic	0	0	0	0	0	0	0	0	0	0	0	0	0	92
Lower clinic	0	0	0	0	0	0	0	0	0	0	0	0	0	97
Managing authority														
Public	53	46	7	31	24	20	9	34	1	2	2	28	1	205
Region														
Afar	22	18	4	12	8	9	4	19	1	1	1	8	0	7
Amhara	35	33	2	27	24	14	6	19	0	2	1	20	0	95
Oromia	25	22	3	12	9	9	5	14	0	0	0	16	0	152
Somali	4	4	0	4	3	1	0	4	0	3	0	1	0	15
Benishangul Gumuz	15	13	2	7	7	4	0	11	0	2	2	13	0	7
SNNP	35	28	7	20	12	13	5	30	1	0	1	14	3	68
Sidama	47	40	7	22	12	10	7	39	1	5	3	23	0	13
Gambela	4	1	3	2	0	2	0	2	0	3	0	1	0	9
Harari	10	10	0	10	10	10	3	10	0	3	0	3	0	2
Addis Ababa	8	8	0	6	3	4	1	6	0	0	1	1	1	33
Dire Dawa	15	11	4	9	4	7	2	7	0	3	5	0	0	3
Urban/rural														
Urban	14	12	2	9	5	7	2	12	0	0	1	4	1	212
Rural	41	36	5	24	20	14	8	23	1	2	1	26	0	191
National	27	24	4	16	12	10	5	17	0	1	1	14	1	403

Note: A room within the facility: The facility has a separate room in the maternity unit, used as a maternity home.

A free-standing structure: The facility has a separate building/room(s) in the compound used as a maternity waiting home.

There are no maternity waiting home services provided by private managing authorities.

Key Findings

- Sixty-five percent of health facilities in Ethiopia, excluding health posts, had an HIV testing system.
- Forty percent of health facilities had at least one provider who received training in HIV testing and counselling during the 24 months before the survey.
- Guidelines for palliative care were more available in private facilities (18%) than in public facilities (3%).
- There was considerable regional variation in offering systemic intravenous treatment for specific fungal infections, from the lowest (46%) in Oromia to the highest (100%) in Somalia.
- The availability of renal or liver function tests also varied greatly across the regions, with ranges from 9% of facilities in Gambela to 67% in Harari.

8.1 BACKGROUND

8.1.1 HIV/AIDS in Ethiopia

ince the detection of the first two reported AIDS (acquired immunodeficiency syndrome) cases in 1986 in Ethiopia, the epidemic has spread rapidly throughout the country. The epidemic, which started in the mid-1980s, expanded rapidly and reached a plateau in the mid-1990s. In major urban settings, the epidemic is declining, while it is stabilising in rural areas (CSA [Ethiopia] and ICF International 2012). The EDHS 2011 showed that adult HIV prevalence in Ethiopia has remained low. HIV prevalence among adults age 15–49 in the 2011 EDHS slightly increased to 1.5% from 1.4% in the 2005 EDHS (CSA [Ethiopia] 2005; CSA [Ethiopia] and ICF International 2012). Among women age 15–49, HIV prevalence is 1.9%, and among men age 15–59, the HIV prevalence is 1.0%. For women, HIV prevalence increases with age to a peak of 3.7% at age 30–34. For men, HIV prevalence increases from 0.0% at age 15–19 to 3.0% at age 35-39 and thereafter declines. In the EDHS 2011, HIV prevalence was higher in urban areas (4.2%) compared with rural areas (0.6%) (CSA 2011). The 2021 Ethiopian Public Health Institute projected HIV prevalence for adults age 15+ to be 0.8% and 0.77% for 2021 and 2022, respectively (EPHI 2022).

8.1.2 Definition of HIV/AIDS Indicators

The Ethiopia Service Provision Availability (ESPA) 2021–22 assessed the following HIV/AIDS-related services:

HIV Testing System: The ESPA 2021–22 defines a facility as having an HIV testing system if clients are offered an HIV test conducted in the facility or an affiliated laboratory, or if the facility has a system for referring clients to an external testing site and receives test results back from that site for follow-up with clients after testing. A facility that simply refers clients elsewhere, and expects the other location to counsel and follow-up on test results is not defined as having an HIV testing system or offering HIV counselling and testing. HIV counselling and testing (HCT) is the key entry point to prevention, care,

treatment and support services, where individuals learn if they are infected and are assisted in understanding the implications of their HIV status and making informed choices for the future.

- **HIV Care and Support Services (CSS):** CSS include any services that are directed toward improving the life of an HIV-positive person.
- **Antiretroviral therapy (ART):** This involves providing antiretroviral (ARV) medicines to treat HIV-positive persons and AIDS patients.
- Post Exposure Prophylaxis Service (PEP): A facility has PEP service when staff in the facility has access to HIV post-exposure prophylaxis or provides prophylactic ARV drugs to those who have been exposed to HIV.
- Sexually Transmitted Infection (STI): A facility is defined as offering STI services if it offers any activities related to the prevention of sexually transmitted infections, including diagnosis or prescription of treatment for STIs, or both.

Prevention of mother-to-child transmission (PMTCT): A facility is defined as offering PMTCT services if it offers any activities related to the prevention of mother-to-child transmission of HIV in pregnant or recently delivered women. The four components of PMTCT include HIV testing for pregnant women, counselling on infant feeding practices (including counselling about exclusive breastfeeding), family planning (FP) counselling and/or referral, and provision of prophylactic ARV drugs to HIV-positive women and their newborn babies if a woman is not on ART. PMTCT plus (ART+) refers to the provision of care and treatment, including ART as appropriate, to all HIV-positive women and HIV-infected members of their families.

This chapter presents information on HIV services within Ethiopian health facilities, excluding health posts. The availability of different services integrated with HIV testing and counselling, trained staff and guidelines were assessed. The section also discusses the availability of diagnostic and laboratory facilities, as well as commodities.

These indicators represent the following broad categories:

- Capacity to provide basic services for HIV/AIDS
- Availability of HIV/AIDS care and support
- Capacity to provide HIV-service integrated with other services
- Capacity to provide advanced services for HIV/AIDS

The ESPA 2021–22 measured components of each indicator in health facilities in Ethiopia, excluding health posts.

8.2 AVAILABILITY OF HIV TESTING AND COUNSELLING SERVICE

8.2.1 Testing and Counselling

This involves the presence of an HIV testing system in the facility or in an external testing site from which the test result will be returned. In the health facilities with an HIV testing system, this includes at least HIV rapid diagnostic kits, ELISA testing, or KHB/STATPAK/UNIGOLD testing capacity observed in the facility.

HIV counselling and testing (HCT) is a key strategic entry point to prevention, treatment, and CSS. It is critically important for individuals and couples to learn about their HIV status and to make informed decisions about their future.

Testing and counselling may be provided in almost any setting where a client or provider determines that the service is necessary. Testing and counselling services may also be provided in a special testing and counselling unit.

Table 8.1 presents information on the availability of HIV testing systems, capacity at the facility and the availability of support systems for quality HIV counselling services, such as a trained provider and HIV testing and counselling guidelines, along with visual and auditory privacy at the counselling and testing sites.

8.2.2 Testing Systems

Among all facilities, excluding health posts, 65% had an HIV testing system in the facility or used an external testing site or an affiliated laboratory. Among those facilities with an HIV testing system, 40% had at least one trained HIV testing provider who received training within the 24 months before the survey (**Table 8.1**).

Among all facilities reporting an HIV testing system, 56% had HIV testing and counselling guidelines and 72% had client registers in the facility. The ESPA 2021–22 revealed a wide range in the number of trained HIV testing service providers from the lowest (23%) in Sidama to the highest (70%) in Dire Dawa (**Table 8.1**).

All referral hospitals, and 98% of general hospitals, primary hospitals and health centres reported conducting HIV testing in the facility or in an external testing site with an agreement that the external site return test results to the facility. Among referral hospitals with an HIV testing system, 88% had HIV testing and counselling guidelines, and 78% had trained HIV testing service providers. Among general hospitals with HIV testing and counselling services, 74% had at least one trained HIV testing service provider. Among all facilities, excluding health posts, 100% had HIV rapid diagnostic test kits, ELISA testing, or KHB/Statpak/Unigold testing capacity (**Table 8.1**).

8.2.3 Access to HIV Post Exposure Prophylaxis (PEP) and System for Visual and Auditory Privacy

Most accidental HIV exposure occurs through mucocutaneous and percutaneous routes. Short-term antiretroviral therapy (PEP) is necessary because of the potential of HIV infection among health care professionals through needle sticks or contact with contaminated bodily fluids. PEP minimises the risk of HIV infection after potential occupational or sexual exposure. According to the WHO PEP guideline, PEP should be made available in the health sector as a component of a comprehensive universal precautions package that lowers staff exposure to infectious dangers in the workplace (WHO 2014). According to national guidelines, the service must be accessible to anyone who may be at risk from accidental exposure (such as sexual assault victims and victims of auto accidents), in addition to health care professionals. Since it is usually unknown which patients may be HIV-positive, PEP should be available at all facilities that do not provide formal HIV/AIDS-related services.

The ESPA 2021–22 evaluated the facilities' availability of PEP for HIV that staff members may access. Among facilities with an HIV testing system, 40% had PEP for HIV that can be accessed by staff members who worked there and 94% had visual and auditory privacy at testing sites (**Table 8.1**).

8.2.4 HIV Testing Integration in Facilities with Specific Services

The Ministry of Health (MoH) of Ethiopia explicitly supports the integration of HIV and reproductive health service delivery, and particularly FP, ANC, PMTCT, delivery, STIs and tuberculosis (TB). Integration is needed to support women's and men's "reproductive health needs to push the HIV epidemic back with the goal of achieving the three 90 strategies to make an HIV-free generation by 2030" (Jamieson

and Kellerman 2016) and to meet HSTP-II by 2025 (MoH 2020). Beyond the beneficial impact of integration on the fight against HIV, there are gains to be won with improved coverage of FP services.

The ESPA 2021–22 reviews the integration of HIV-related services with other specific service deliveries that have important synergies with HIV services in Ethiopia.

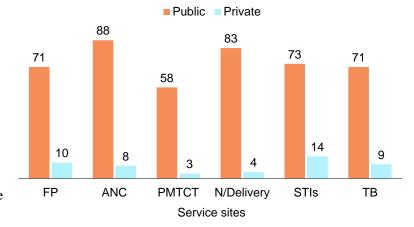
The variation of availability of HIV rapid diagnosis testing (RDT) with FP, antenatal care (ANC), PMTCT, normal delivery, STIs and TB is shown in **Figure 8.1**.

Family Planning

Among all health facilities, excluding health posts, 90% of health facilities offered FP and among them, 41% had an HIV RDT in FP service sites. Only 10% of private facilities had an HIV RDT in a FP service site compared with 71% of public facilities (**Table 8.1.1**).

Figure 8.1 HIV testing integration with other services

Among all facilities excluding health posts (N=403), the percentage with HIV testing integrated within specific services, ESPA 2021–22



Notes: FP = family planning, ANC = antenatal care, PMTCT = prevention of mother-to-child transmission, N/Delivery= normal delivery, STIs= sexually transmitted infections, TB=tuberculosis

Antenatal Care

Among all health facilities excluding health posts, 65% offered ANC and among them, 49% had an HIV RDT (**Table 8.1.1**).

PMTCT

Among all facilities, excluding health posts, 41% of all facilities reported that they had PMTCT services and 31% of them had an HIV RDT. The PMTCT service was lower in clinics (less than 1%) and highest in referral hospitals (78%). In public facilities 58% offered PMTCT services compared with 3% in private facilities (**Table 8.1.1**).

Normal Delivery

Among all health facilities, excluding health posts, 54% offered normal delivery and among them, 44% of facilities had HIV RDT. The majority of the health centres (85%) had integrated HIV testing service with delivery service in health centres compared with other facilities. A higher proportion (68%) of rural facilities offered normal delivery compared with 40% of urban facilities (**Table 8.1.1**).

Sexually Transmitted Infections

Among all health facilities, excluding health posts, 91% of health facilities offered STI service and among them, 44% had HIV RDT available in the service site. The service was offered in referral hospitals, primary hospitals, general hospitals and health centres (**Table 8.1.1**).

Tuberculosis

Among all health facilities, excluding health posts, TB service was offered in six of ten health facilities. Among them, 41% of the facilities had an HIV RDT integrated with the TB service. Only 4% and 15% of the lower clinics and medium clinics, respectively, provided an integrated TB service with HIV RDT service. More public facilities offered TB service (95%) compared with private facilities (**Table 8.1.1**).

8.3 ITEMS FOR INFECTION CONTROL DURING PROVISION OF HIV TESTING SERVICES

The availability of infection prevention items is very important in the delivery of the quality HIV testing service. The ESPA 2021–22 assessed all health facilities, excluding health posts, for the availability of items in the HIV testing service site and laboratory. **Table 8.2** presents the availability of items for infection prevention at service sites. **Table 8.2.1** shows availability in the laboratory and **Table 8.2.2** the availability of items at the service site. Running water is defined as availability of piped water, water in bucket and water in pitcher at the service site on the day of the survey.

Among all health facilities, excluding health posts, with an HIV testing system, the percentage of facilities with items for infection control in their testing service sites was four in ten (43%) with 33% of the facilities having soap, running water, and both soap and running water for infection control within the service site on the date of the survey. Availability of both soap and running water was much lower in public health facilities (25%) than in the private health facilities (61%). Urban health facilities (45%) had a better supply of soap and running water compared with the rural health facilities (24%) (**Table 8.2**).

Among all health facilities, excluding health posts, 70% of facilities had alcohol-based hand disinfectant in their service site at the time of the survey, and 74% had soap and running water or alcohol-based hand disinfectant in the HIV testing service site (**Table 8.2**).

Among all health facilities with HIV testing capacity, nearly 70%, 82% and 55% of health facilities had latex gloves, sharps container and a waste receptacle with plastic bin liner, respectively. Fewer specialty/higher clinics (29%) had waste receptacles compared with other facility types (**Table 8.2**).

8.4 ITEMS FOR INFECTION CONTROL DURING PROVISION OF HIV TESTING SERVICES IN THE LABORATORY

Of all facilities with HIV testing capacity that had items available for infection control in their laboratory on the day of the survey, 68%, 76% and 63% had soap, running water, and both soap and running water in their laboratory (**Table 8.2.1**).

Among all health facilities with HIV testing capacity, 92%, 93% and 90% had alcohol-based hand disinfectant, soap and running water or alcohol-based hand antisepsis and latex gloves in their HIV testing laboratory on the day of the survey, respectively (**Table 8.2.1**).

Latex gloves were widely available across all health facility types in HIV testing laboratories. Ninety-seven percent and 74% of facilities with HIV testing capacity had a sharps container and waste receptacles in their HIV testing laboratory, respectively (**Table 8.2.1**).

8.5 ITEMS FOR INFECTION CONTROL DURING INFECTION PREVENTION OF HIV TESTING SERVICE AT SERVICE SITE

Among all facilities, excluding health posts, with HIV testing capacity, 43%, 46% and 37% had soap, running water, and both soap and running water in service site. Among all health facilities with HIV testing capacity, seven in ten health facilities had alcohol-based hand disinfectant in their service site on the day of the survey. Among all health facilities with HIV testing capacity, 73% of health facilities had latex gloves at their HIV testing service sites, 82% had a sharps container and 57% of health facilities had waste receptacles in their service site during the day of the survey. Availability of running water in public facilities was lower (38%) than in the private facilities (75%). There was considerable regional variation in the availability of soap and running water from the lowest (8%) in Gambela to the highest (68%) in Addis Ababa (**Table 8.2.2**).

8.6 SUPPORTIVE MANAGEMENT FOR PROVIDERS OF HIV TESTING SERVICE

Providers who had received training in HIV testing and counselling in the 24 months before the survey are expected to be more knowledgeable about current trends in their particular service area. Personnel supervision may also help sustain health worker capacity, since it reveals individual health worker's strengths and areas of weakness that can be improved through supportive supervision.

In the ESPA 2021–22, HIV testing service providers were interviewed about the training and supervision they received related to their work within the specified period. Among all interviewed HIV service providers, 11%, 62% and 7% of HIV testing service providers reported that they received training, personal supervision and a combination of training and personal supervision in the 6 months before the survey, respectively. The percentage of providers who received training related to HIV testing and counselling during the 24 months before the survey by facility types ranged from 2% in the lower clinics to 17% in the referral and general hospitals (**Table 8.3**).

8.7 GUIDELINES, TRAINED STAFF AND ITEMS FOR HIV/AIDS CARE AND SUPPORT SERVICES

CSS includes any services that are directed toward improving the life of HIV-positive persons. A facility is defined as providing HIV/AIDS CSS if the providers who work in that facility provide treatment for any opportunistic infections or for symptoms related to HIV/AIDS (such as treatment for topical fungal infections, cryptococcal meningitis, or Kaposi sarcoma), if they provide (or prescribe) palliative care for patients (such as symptom or pain management, or nursing care for the terminally ill or severely debilitated patients), or if they provide nutritional rehabilitation services, including the prescription or provision of fortified protein supplements, micronutrient supplements such as vitamins or iron, or care for paediatric HIV/AIDS patients. This includes preventive treatment for TB, which is isoniazid with pyridoxine, and primary treatment for opportunistic infections such as cotrimoxazole preventive treatment (CPT).

One of the important HIV/AIDS care and support strategies is the immediate treatment of opportunistic infections among HIV/AIDS clients. The ESPA 2021–22 examined the availability of several services that offered CSS for HIV/AIDS patients (**Table 8.4** and **Table 8.4.1**).

8.7.1 Service Availability

All health facilities, excluding health posts, with the indicated items that support the provision of quality HIV/AIDS CSS are depicted in **Table 8.4**.

Among all health facilities, excluding health posts, 24% of facilities and 97% of referral hospitals offered HIV/AIDS CSS. Only 2% of specialty/ higher clinics and lower clinics provided CSS. A higher proportion of public facilities (37%) offered HIV/AIDS CSS compared with the 10% of private facilities. Thirty-two percent of urban facilities offered HIV/AIDS CSS service, compared with 15% of rural facilities (**Table 8.4**).

8.7.2 Guidelines and Trained Staff

Facilities were assessed for availability of specific service guidelines. Among the facilities that offered HIV/AIDS CSS, seven of ten facilities had guidelines for the clinical management of HIV/AIDS. The majority (84%) of both referral and general hospitals had the guidelines during the time of survey. Less than 1% of lower clinics had the guidelines at the time of the survey. Among managing authorities, 27% of private facilities had guidelines for the clinical management of HIV/AIDS, and only 6% of facilities, excluding health posts, had guidelines for palliative care. Guidelines for palliative care were more available in private facilities (18%) than in the public facilities (3%) (**Table 8.4**).

Training is an important component of quality HIV/AIDS service. Health workers should update their knowledge through different trainings. The ESPA 2021–22 assessed if health facilities had at least one health provider of HIV CSS who received training on HIV/AIDS CSS during the 24 months before the survey. The training refers only to in-service training that involved structured sessions, and does not include individual instructions that a provider might have received during routine supervision.

Among all facilities, excluding health posts, with HIV/AIDS CSS, 23% had at least one trained staff who received in service training on HIV/AIDS CSS. There was considerable regional variation of trained staff from the lowest (7%) in Somalia to the highest (56%) in Benishangul Gumuz (BG).

Screening and testing HIV-positive clients for TB is a basic component of the evaluation of patients for opportunistic infections, Thus, recording or registering HIV positive clients who have been screened and tested for TB should be available in the service site. In all health facilities, excluding health posts, more than seven in ten facilities had a system for screening and testing HIV positive clients for TB. A system for screening HIV-positive clients for TB was more available in public facilities (86%) than in the private facilities (28%) (**Table 8.4**).

8.7.3 Availability of Medicines

Facilities were also assessed for the availability of medicines that manage opportunistic infections and conditions. Among all facilities, excluding health posts, with HIV/AIDS CSS, 93% had IV solutions with an infusion set. Thirty-one percent of facilities, excluding health posts, had fluconazole/IV treatment for fungal infections, which was less available in rural facilities (12%) than in urban facilities (39%). Seventy-four percent of all health facilities, excluding health posts, had cotrimoxazole tablets, which were less available in medium clinics (16%) and specialty/higher clinics (0%). Seventy-eight percent of facilities, excluding health posts, that offer HIV/AIDS CSS had first line treatment for TB. Among the different health facility types, first line drugs for TB were available in fewer than 1% in the specialty/higher and lower clinics. A lower proportion of private health facilities (31%) had first line TB drugs than the public facilities (91%). The availability of first-line treatment for TB drugs varied by regions from the lowest (56%) in Oromia to 99% in Amhara and 100% in Harari (**Table 8.4**).

Ninety-seven percent of public health facilities that offered HIV/AIDS CSS had male condoms that directly support the service. With pain management, 90% of health facilities, excluding health posts, had pain management medicines. The availability of pain management medicines varied from 69% in Gambela to 100% in Benishangul Gumuz (**Table 8.4**).

8.7.4 HIV Care and Support Services Offered

Cotrimoxazole preventive therapy (CPT) is now an integral component of the HIV/AIDS care and support package in Ethiopia. Generally accepted standards for implementing cotrimoxazole prophylaxis programs include:

- Availability of protocols and guidelines for cotrimoxazole prophylaxis
- Availability of medicines (cotrimoxazole) in the health facilities
- Capacity in training for health workers involved in CPT programs

Among all facilities, excluding health posts, that offered HIV/AIDS CSS for HIV clients, 97% reported providing treatment for opportunistic disease, 60% offered systemic intravenous treatment for specific fungal infections, while 100% of lower clinics, 90% of referral hospitals and 87% of general hospitals offered the treatment. There was considerable regional variation in offering systemic intravenous treatment for specific fungal infections from the lowest (46%) in Oromia to the highest (100%) in Somalia (**Table 8.4.1**).

Among all facilities, excluding health posts, that offered HIV CSS for HIV clients, 43% offered treatment for Kaposi sarcoma. More private facilities (60%) provided the service than the public facilities (38%); 94% of lower clinics offered treatment of Kaposi Sarcoma, while only 32% of health centres offered the service. At the national level, 74% of facilities, excluding health posts, provided palliative care service (**Table 8.4.1**).

Among all facilities, excluding health posts, that offered specific HIV/AIDS CSS, eight of ten health facilities offered nutritional rehabilitation services; 100% of specialty/higher clinics, but only 6% of the lower clinics provided such services (**Table 8.4.1**).

Fortified protein supplementation was offered in seven of ten health facilities. Fewer than 1% of specialty/higher clinics and lower clinics offered fortified protein supplementation. Among all health facilities, excluding health posts, that offered specific CSS, 84% offered paediatric HIV client care. There was considerable regional variation in offering paediatric HIV client care with ranges from 42% in Dire Dawa (DD) to 100% in Afar and South Nation and Nationalities People (SNNP) (**Table 8.4.1**).

Among all health facilities, excluding health posts, that offered HIV CSS, more than eight in ten provided primary preventive treatment for opportunistic infections such as cotrimoxazole preventive treatment (CPT). Eighty-five percent of health facilities that offered HIV CSS offered preventive treatment for TB; and 83% of health facilities provided micronutrient supplementation. Ninety-nine percent offered FP counselling or service, and nearly 90% provided condoms to prevent further transmission of HIV/AIDS (Table 8.4.1).

8.8 GUIDELINES, TRAINED STAFF AND ITEMS FOR ANTIRETROVIRAL THERAPY (ART) SERVICES

Individuals in an advanced stage of HIV/AIDS are usually seriously ill and require advanced treatment and follow-up. Facilities must be fully capable of providing the advanced CSS needed for monitoring and treating all HIV/AIDS clients. As HIV/AIDS services expand, however, it is expected that many of these services will become available in the lower-level facilities as well. Current programs are focused on increasing trained staff, developing protocols and guidelines, ensuring the adequacy of laboratory and medical equipment, and implementing record keeping for HIV/AIDS services.

The activities and services assessed for advanced CSS include:

- ART service availability
- Guideline and trained staff
- Laboratory diagnostic capacity
- Availability of ART and medications for treating opportunistic infections
- Service availability for opportunistic infection such as STIs

8.8.1 ART Service Availability

ART drugs inhibit the replication of HIV and can significantly prolong and improve the quality of life for those who are HIV-positive. The national ART program guidelines call for the prescription and provision of ART by trained health personnel, who should regularly monitor the condition of these clients to ensure that an effective ARV regime is being implemented and that the side effects are properly managed.

Elements identified as important for providing good quality ART services include:

- Staff trained in the provision of relevant services
- Protocols and guidelines for relevant CSSs
- A consistent supply of ARVs and good storage practices to maintain their quality and security
- A system for making client appointments for routine follow-up services

- An individual client record to assure continuity of care for the client
- Good record keeping systems to track ART compliance

A total of 18% of all health facilities, excluding health posts, offered ART for HIV/AIDS patients or provided ART medical treatment follow-up services that included providing community-based service. Ninety-seven percent of referral hospitals offered ART services. Fewer than 1% of specialty/higher clinics and lower clinics offered such services. A greater proportion of public facilities (34%) offered ART services than the private facilities at 2%. Thirty percent or less of regions offered ART services, with ranges from 9% in Somalia to 30% in Harari (**Table 8.5**).

The ESPA 2021–22 also assessed facilities for the availability of antiretroviral viral prophylaxis (ART) service guidelines. The ART guidelines were available in nine of ten facilities; and 22% of health facilities with ART service had at least one provider who received in-service training in some aspect of ART during the 24 months before the survey (**Table 8.5**).

8.8.2 Laboratory Diagnostic Capacity for Monitoring ARV Clients

Of all health facilities, excluding health posts, 34% that offered ART service had the laboratory capacity with a functional haematology analyser or a functional haematological counter complete with the necessary reagents available in the facility at the time of the survey for complete blood count (CBC). A lower proportion of public health facilities (31%) than the private health facilities (95%) had CBC laboratory service. The ESPA 2021–22 showed regional variation in CBC capacity, which ranged from the lowest (25%) in Oromia to the highest (87%) in Dire Dawa region (**Table 8.5**).

Among all health facilities, excluding health posts, that offered ART service, 11% had the diagnostic capacity for CD4 cell count. Only 3% of the facilities that offered ART service had a capacity for assessing RNA viral load. Twenty-four percent of all health facilities had renal or liver function tests, although the availability of the renal or liver function tests varied greatly across the regions from 9% in Gambela to 67% in Harari (**Table 8.5**).

The ESPA 2021–22 assessed the availability of first line adult ART regimens for ARV prophylaxis with treatment as a single dose, double or triple dose, or fixed combination. Among all health facilities, excluding health posts, that offered ART service, 96% had the first-line adult ART regimen. The drug was available in all facility types except in specialty/higher clinics and lower clinics (**Table 8.5**).

8.9 GUIDELINES, TRAINED STAFF AND ITEMS FOR SEXUALLY TRANSMITTED INFECTIONS (STI) SERVICES

Research has demonstrated that STIs are a co-factor for HIV transmission. Available information suggests that STIs, particularly of the ulcerative type, increase the risk of contracting HIV/AIDS. Thus, screening, diagnosis, treatment, and management of STIs play an important role in the reduction of HIV transmission, and must be provided to all at-risk clients.

Generally accepted standards for quality STI services include:

- Provision of appropriate treatment before the client leaves the facility
- Availability of diagnostic and treatment guidelines in all STI service sites
- Laboratory diagnosis to confirm the presence or absence of an STI

Laboratory service is a very important service that should be offered to confirm the presence of STIs. In ESPA 2021–22, facilities that offered STI service were asked about their capacity for offering a rapid diagnostic test for syphilis. **Table 8.6** presents the service availability, STI guidelines, trained staff, syphilis rapid diagnostic test capacity and availability of medicine and commodities for STIs management.

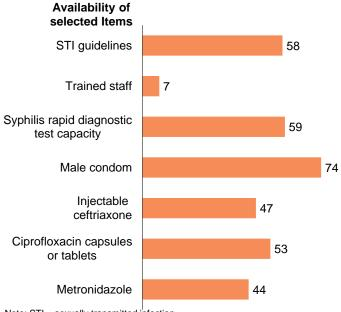
8.9.1 **Items for Sexually Transmitted Infection Services**

Among health facilities, excluding health posts, 91% offered STI service. STI guidelines were available in 58% of the facilities, 59% of them had syphilis rapid diagnostic testing capacity with an unexpired syphilis testing kit available in the facility on the day of the survey. The available STI services varied by facility type ranging from the lowest (58%) in specialty/higher clinics to the highest (100%) in the referral and primary hospitals. Nearly six of ten of health facilities, excluding health posts, had STI guidelines for diagnosis and treatment services (**Table 8.6** and **Figure 8.2**).

A higher proportion of trained staff on STIs was available in public facilities (9%) compared with the private facilities (3%). A higher

Figure 8.2 Guidelines, trained staff and items for sexually transmitted infection services

Among all facilities, excluding health posts (N=368), the percentages offering services for sexually transmitted infections (STIs) and have:



Note: STI = sexually transmitted infection

proportion of trained staff were available in urban (9%) compared with the rural facilities (4%) (**Table** 8.6).

Among all facilities, excluding health posts, that offered STI services, the majority of referral (97%) and general and primary facilities (93% each) had syphilis rapid diagnostic test capacity, while only 5% of lower clinics had the capability to test syphilis in the facility with the required unexpired rapid test kit available in the facility at the time of the survey (**Table 8.6**).

Medicines and Commodities for STIs

Medicines for treating common STIs were also not widely available. In general, at national level 4, 53% and 47% of the facilities, excluding health posts, which offered STI service had metronidazole, Ciprofloxacin capsules/or tablets, and injectable ceftriaxone, respectively. A lower proportion of private facilities (13%) had metronidazole compared with public facilities (69%) (**Table 8.6**).

The availability of medicines varied by facility types. Availability of metronidazole ranged from 6% in the lower clinics to 94% in referral hospitals. Similarly, the availability of ciprofloxacin capsules/or tablets ranged from 11% in specialty/higher clinics to 89% in the general hospitals. Only 20% of private facilities had ciprofloxacin capsules/or tablets compared with 81% of the public facilities; and 73% of public facilities had injectable ceftriaxone compared with 16% of private facilities (**Table 8.6**).

8.10 ITEMS FOR SEXUALLY TRANSMITTED INFECTION DIAGNOSIS AND PARTNER **NOTIFICATION**

Facilities that offered service for STIs were assessed for the diagnostic method that could be syndromic, etiologic, or both. As indicated in **Table 8.6.1**, six of ten facilities diagnose STIs with the syndromic approach and 2% used the etiologic approach to diagnose STIs. About 35% of health facilities, excluding health posts, offered both syndromic and etiologic diagnosis of STI (Table 8.6.1).

Ninety-seven percent of providers in health facilities, excluding health posts, provided information about the prescribed treatment of STIs at the facility. The distribution of prescribing treatment for STIs across facility type ranged from 87% in the lower clinics to 100% in all types of hospitals. There was no observable variation among managing authorities, regions, or location (urban-rural) (**Table 8.6.1**).

Seventy-three percent of STI clients were either referred for HIV testing and counselling or HIV testing and counselling that was offered at the facility. Among all facilities, excluding health posts, 56% of STI providers provided HIV testing and 56% of facilities had an HIV RDT test available at their facility (**Table 8.6.1**).

The partner notification system was assessed among all facilities that offered STI service. Partner notification is considered to be active when the facilities contact the partner or passive when the facility asks the client to inform their partner or bring their partner to the facility. The ESPA found that 53% of health facilities, excluding health posts, that offered STI service used active partner notification and 38% used passive notification for STIs (**Table 8.6.1**).

LIST OF TABLES

•	Table 8.1	Availability of HIV testing and counselling services
•	Table 8.1.1	HIV testing integration in facilities
•	Table 8.2	Items for infection control during provision of HIV testing services
•	Table 8.2.1	Items for infection control during provision of HIV testing services in the
		laboratory
•	Table 8.2.2	Items for infection control during provision of HIV testing services at service site
•	Table 8.3	Supportive management for providers of HIV testing services
•	Table 8.4	Guidelines, trained staff and items for HIV/AIDS care and support services
	Table 8.4.1	HIV care and support services offered
•	Table 8.5	Guidelines, trained staff and items for antiretroviral therapy services
	Table 8.6	Guidelines, trained staff and items for sexually transmitted infection services
	Table 8.6.1	Items for sexually transmitted infection services

Table 8.1 Availability of HIV testing and counselling services

Among all facilities excluding health posts, the percentages that report having an HIV testing system and, among facilities with an HIV testing system, the percentages that have HIV testing capacity at the facility and other items to support the provision of quality HIV testing and counselling services, by background characteristics, Ethiopia SPA 2021–22

	Percentage of all				Number of					
	facilities with HIV			HIV testing and		Visual and				facilities having HIV
Background characteristic	testing system ¹	Number of facilities	HIV testing capacity ²	counselling guidelines	Trained provider ³	auditory privacy ⁴	Client record ⁵	Condoms ⁶	Access to HIV PEP ⁷	testing system
Facility type										
Referral hospital	100	2	100	88	78	94	88	88	91	2
General hospital	98	7	100	81	74	98	81	65	88	7
Primary hospital	98	15	100	70	61	99	85	52	76	15
Health centre	98	181	100	57	41	96	72	70	40	178
Specialty/higher clinic	21	7	100	71	15	100	71	71	74	2
Medium clinic	46	92	100	48	33	88	62	46	28	43
Lower clinic	17	97	100	28	1	91	87	96	15	16
Managing authority										
Public	98	205	100	60	42	96	74	70	44	200
Private	32	198	100	43	31	89	68	57	29	63
Region										
Afar	84	7	100	50	39	99	63	57	38	6
Amhara	67	95	100	69	37	98	95	75	48	64
Oromia	59	152	100	54	41	91	50	73	38	90
Somali	92	15	100	59	32	91	69	23	33	14
Benishangul Gumuz	33	7	100	100	64	100	97	73	68	2
SNNP	75	68	100	41	33	94	89	67	28	51
Sidama	88	13	100	42	23	91	57	43	39	11
Gambela	36	9	100	38	47	98	55	65	44	3
Harari	47	2	93	57	64	100	57	57	71	1
Addis Ababa	56	33	100	66	66	99	78	60	59	18
Dire Dawa	91	3	100	62	70	100	66	66	33	3
Urban/rural										
Urban	56	212	100	62	43	97	70	67	52	119
Rural	75	191	100	50	37	92	74	67	30	143
National	65	403	100	56	40	94	72	67	40	262

Note: The guidelines and trained staff indicators presented in this table correspond to the staff and training domain for assessing readiness to provide HIV testing and testing services within the health facility assessment methodology proposed by WHO and USAID (2012). Similarly, the visual and auditory privacy items comprise the equipment domain, the HIV testing capacity comprises the diagnostic domain, and condoms comprise the medicines and commodities domain for assessing readiness to provide HIV testing and counselling services within the WHO-USAID framework.

¹ Facility reports conducting HIV testing in the facility or else in an external testing site and having an agreement with that external site that test results will be returned to the facility.

² Facility reports conducting HIV testing in the facility and had HIV rapid diagnostic test kits or ELISA testing capacity or dynabeads testing capacity or western blot testing capacity observed in the facility.

³ Facility had at least one interviewed staff member providing HIV testing services who reported receiving in-service training in some aspect of HIV/AIDS testing

and counselling during the 24 months before the survey. The training must have involved structured sessions; it does not include individual instruction that a provider might have received during routine supervision.

4 Private room or screened-off space available in HIV testing and counselling area that is a sufficient distance from sites where providers and/or other clients.

may be so that a normal conversation could not be overheard, and the client could not be observed by others

⁵ Individual client chart/record or card maintained in the facility for those who receive services refers to any system where individual information about the client is recorded, so that a record of all care and services provided is available in one document.
⁶ Condoms available at the HIV testing and counselling site on the day of the survey
⁷ Staff working in the facility have access to HIV post-exposure prophylaxis (PEP).

Table 8.1.1 HIV testing integration in facilities

Among all facilities excluding health posts, the percentage with HIV rapid diagnosis testing integrated within specific services, by background characteristics, Ethiopia SPA 2021–22

				Percentage of	facilities that of	fer specific serv	ices and within	those services	have HIV RDT				
	Family	planning	Al	NC	PM	TCT	Normal	delivery	S	TIs	Т	В	
Background characteristic	Service is offered	HIV RDT available in service	Number of facilities										
Facility type													
Referral hospital	94	72	91	88	91	78	94	75	100	81	94	84	2
General hospital	90	70	98	79	91	74	98	76	99	75	98	77	7
Primary hospital	96	61	99	76	86	59	99	71	100	71	94	69	15
Health centre	99	72	100	90	73	58	99	85	99	73	96	73	181
Specialty/higher clinic	38	4	8	5	5	2	5	2	58	6	21	16	7
Medium clinic	84	13	39	14	11	3	12	6	95	20	50	15	92
Lower clinic	81	7	20	0	0	0	1	0	75	6	4	1	97
Managing authority													
Public	98	71	97	88	72	58	96	83	99	73	95	72	205
Private	82	10	32	8	8	3	10	4	84	14	28	9	198
Region													
Afar	93	53	74	51	32	29	59	42	90	63	60	49	7
Amhara	91	42	62	50	41	35	50	48	85	49	64	45	95
Oromia	94	38	68	51	43	33	56	47	98	38	61	39	152
Somali	91	58	87	75	60	31	80	48	100	65	63	49	15
Benishangul Gumuz	82	28	42	33	29	27	42	30	89	28	28	25	7
SNNP	87	48	63	49	39	24	59	42	86	47	62	40	68
Sidama	87	56	89	71	65	40	78	64	100	54	91	61	13
Gambela	97	32	56	28	21	16	25	19	71	30	34	33	9
Harari	57 77	37	47	40	43	33	40	33	83	30	70	33	2
Addis Ababa Dire Dawa	77	27	49	26	27	19	31	24 43	91	35	62	35	33 3
Dire Dawa	69	56	59	39	51	39	53	43	100	73	76	55	3
Urban/rural													
Urban	85	34	54	38	36	27	40	33	92	39	57	37	212
Rural	95	49	77	61	46	35	68	56	91	49	68	46	191
National	90	41	65	49	41	31	54	44	91	44	62	41	403

Table 8.2 Items for infection control during provision of HIV testing services

Among facilities, excluding health posts, and having HIV testing capacity, the percentages with indicated items for infection control observed to be available at the service site/lab on the day of the survey, by background characteristics, Ethiopia SPA 2021–22

		Pero	entage of facilitie	s with HIV testing sy	stem that have ite	ems for infection of	ontrol		
Background characteristic	Soap	Running water ¹	Soap and running water	Alcohol-based hand disinfectant	Soap and running water or else alcohol- based hand disinfectant	Latex gloves ²	Sharps container	Waste receptacle ³	Number of facilities with HIV testing capacity
Facility type									
Referral hospital	72	75	72	94	94	91	88	78	2
General hospital	61	70	60	85	88	78	82	63	7
Primary hospital	58	61	54	89	90	81	89	68	15
Health centre	29	31	20	68	70	66	80	54	178
Specialty/higher clinic	88	78	78	88	88	88	88	29	2
Medium clinic	54	62	53	69	75	81	78	54	43
Lower clinic	98	86	85	98	98	99	99	52	16
Managing authority									
Public	32	35	25	71	73	68	82	56	200
Private	65	68	61	77	80	85	82	51	63
Region									
Afar	49	44	32	84	84	75	83	62	6
Amhara	52	53	46	88	88	83	88	63	64
Oromia	33	34	25	67	72	67	83	55	90
Somali	48	42	39	66	66	77	74	61	14
Benishangul Gumuz	41	57	28	64	64	100	97	81	2
SNNP	32	40	24	65	67	60	72	37	51
Sidama	29	32	28	56	56	51	80	39	11
Gambela	8	10	8	85	85	80	87	18	3
Harari	38	23	23	77	77	77	77	23	1
Addis Ababa	60	69	57	70	72	86	87	76	18
Dire Dawa	60	70	55	84	84	90	80	75	3
Urban/rural									
Urban	50	51	45	80	82	82	87	62	119
Rural	32	36	24	66	68	63	77	48	143
National	40	43	33	72	74	72	82	55	262

Note: Service sites include family planning, antenatal care, PMTCT of HIV Infections, delivery and newborn care, sexual transmitted infections, tuberculosis, or HIV testing.

1 Piped water, water in bucket with specially fitted tap, or water in pour pitcher

2 Non-latex equivalent gloves are acceptable.

3 Waste receptacle with plastic bin liner

Table 8.2.1 Items for infection control during provision of HIV testing services in the laboratory

Among facilities, excluding health posts and having HIV testing capacity, the percentages with indicated items for infection control observed to be available in the laboratory on the day of the survey, by background characteristics, Ethiopia SPA 2021–22

		Perce	entage of facilities	s with HIV testing sy	stem that have it	ems for infection of	control		
					Soap and				
					running water or				
					else alcohol-				Number of
Background			Soap and	Alcohol-based	based hand			Waste	facilities with HIV
characteristic	Soap	Running water ¹	running water	hand disinfectant	disinfectant	Latex gloves ²	Sharps container	receptacle3	testing capacity
Facility type									
Referral hospital	97	100	97	100	100	90	97	93	2
General hospital	94	97	93	98	100	95	97	89	7
Primary hospital	90	93	87	98	99	92	99	88	12
Health centre	62	71	57	91	92	88	98	72	136
Specialty/higher clinic	100	100	100	100	100	100	85	85	0
Medium clinic	75	82	69	94	94	95	93	78	32
Lower clinic	90	90	90	90	90	100	100	67	1
Managing authority									
Public	66	73	60	92	93	89	98	73	153
Private	78	84	73	95	95	95	94	79	36
Region									
Afar	60	60	50	99	99	95	89	80	4
Amhara	71	73	65	97	97	93	100	84	43
Oromia	66	79	64	92	93	90	97	77	70
Somali	52	45	35	86	86	96	96	66	6
Benishangul Gumuz	51	79	51	61	61	100	97	87	2
SNNP	70	70	62	90	95	85	97	56	38
Sidama	59	69	55	93	93	78	100	57	9
Gambela	62	55	51	96	96	96	86	36	2
Harari	100	90	90	100	100	100	90	80	1
Addis Ababa	72	98	70	84	86	97	86	100	13
Dire Dawa	94	100	94	100	100	100	100	95	2
Urban/rural									
Urban	79	90	76	95	96	94	97	82	89
Rural	58	63	51	90	92	86	97	67	100
National	68	76	63	92	93	90	97	74	189

Table 8.2.2 Items for infection control during provision of HIV testing services at service site

Among facilities, excluding health posts and having HIV testing capacity, the percentages with indicated items for infection control observed to be available at the service site on the day of the survey, by background characteristics, Ethiopia SPA 2021–22

	Percentage of facilities with HIV testing system that have items for infection control Soap and												
_					Soap and								
					running water or								
					else alcohol-				Number of				
Background			Soap and	Alcohol-based	based hand			Waste	facilities with HIV				
characteristic	Soap	Running water ¹	running water	hand disinfectant	disinfectant	Latex gloves ²	Sharps container	receptacle3	testing capacity				
Facility type													
Referral hospital	75	75	75	94	97	97	91	81	2				
General hospital	63	71	63	87	87	77	83	67	7				
Primary hospital	59	63	56	91	91	82	90	71	15				
Health centre	33	35	25	70	71	68	82	56	178				
Specialty/higher clinic	88	78	78	88	88	88	88	29	2				
Medium clinic	60	70	59	62	74	81	73	55	35				
Lower clinic	98	86	85	99	99	99	99	52	16				
Managing authority													
Public	35	38	28	72	74	69	83	58	197				
Private	72	75	68	74	81	86	80	54	56				
Region													
Afar	61	57	44	85	89	79	87	72	6				
Amhara	57	58	51	87	87	86	87	66	60				
Oromia	33	35	27	68	73	68	84	55	86				
Somali	50	54	48	66	66	78	75	67	14				
Benishangul Gumuz	71	71	51	80	87	100	100	87	2				
SNNP	36	42	24	67	67	60	74	39	51				
Sidama	29	32	28	55	55	52	78	44	11				
Gambela	8	13	8	85	85	83	90	18	3				
Harari	38	31	31	77	77	77	77	31	1				
Addis Ababa	70	70	68	70	82	87	87	76	18				
Dire Dawa	64	69	59	84	84	90	79	74	3				
Urban/rural													
Urban	53	53	48	80	85	84	87	64	113				
Rural	36	40	28	66	68	64	79	51	141				
National	43	46	37	73	75	73	82	57	254				

Note: Service sites include family planning, antenatal care, PMTCT of HIV infections, delivery and newborn care, sexual transmitted infections, tuberculosis, or HIV testing.

Table 8.3 Supportive management for providers of HIV testing services

Among HIV testing service providers, the percentages who report receiving training related to their work and personal supervision during the specified time periods, by background characteristics, Ethiopia SPA 2021–22

	Percentage of interviewed providers who received:												
Background characteristic	Training related to HIV testing and counselling during the 24 months before the survey ¹	Personal supervision during the 6 months before the survey ²	Training related to HIV testing and counselling during the 24 months and personal supervision during the 6 months before the survey	Number of interviewed providers of HIV testing services									
Facility type													
Referral hospital General hospital Primary hospital Health centre Specialty/higher clinic Medium clinic Lower clinic	17 17 8 10 5 11	52 60 56 64 87 68 73	11 12 5 7 5 5	165 454 908 3,331 9 311									
Managing outhority													
Managing authority Public Private	10 12	61 68	7 8	4,613 596									
Region Afar Amhara Oromia Somali Benishangul Gumuz SNNP Sidama Gambela Harari Addis Ababa Dire Dawa	14 10 10 8 17 9 7 12 25 19 22	57 63 58 60 64 58 67 57 75 78 81	8 6 6 14 5 6 7 21 14 20	82 1,137 1,582 178 65 1,186 258 58 26 588 50									
Urban	13	66	9	2,838									
Rural	8	58	5	2,371									
National	11	62	7	5,209									

¹ Training refers only to in-service training. The training must have involved structured sessions; it does not include individual instruction that a provider might have received during routine supervision.

² Personal supervision refers to any form of technical support or supervision from a facility-based supervisor or from a visiting supervisor. It may include, but is not limited to, review of records and observation of work, with or without any feedback to the health worker.

Table 8.4 Guidelines, trained staff and items for HIV/AIDS care and support services

Among all facilities, excluding health posts, the percentages offering HIV/AIDS care and support services and, among facilities offering HIV care and support services, the percentages having indicated items that support the provision of quality HIV/AIDS care and support services, by background characteristics, Ethiopia SPA 2021–22

	Percentage of facilities		Percentage of facilities offering HIV/AIDS care and support services that have:			Medicines						Number of facilities	
Background characteristic	offering HIV/AIDS care and support services ¹	Number of facilities	Guidelines for the clinical management of HIV/AIDS	Guidelines for palliative care	Trained staff ²	System for screening and testing HIV+ clients for TB ³	IV solution with infusion set	Fluconazole/ IV treatment for fungal infections	Cotrimoxazole tablets	First-line treatment for TB ⁴	Pain management	Male condoms	offering HIV/AIDS care and support
	Services	lacilities	OITIIV/AIDO	pamative care	Trained Stair	CHETICS TOT TD	illiusion set	IIIIections	tablets	10	management	Male Condoms	361 11063
Facility type Referral hospital General hospital	97 93	2 7	84 84	0 3	52 56	94 86	94 94	52 57	81 84	90 92	100 98	100 92	2 7
Primary hospital	76	15	77	4	47	91	96	54	73	93	98	94	11
Health centre	34	18 <u>1</u>	82	3	19	85	97	25	84	89	96	96	62
Specialty/higher clinic	2	7	50	0	0	50	0	50	0	0	50	50	0
Medium clinic Lower clinic	13 2	92 97	3 0	29 0	0 0	4 0	69 100	14 94	16 94	11 0	49 100	29 0	12 2
	2	97	U	U	U	U	100	94	94	U	100	U	2
Managing authority Public	37	205	00	2	24	0.0	06	20	0.4	01	06	97	76
Private	10	198	82 27	3 18	24 18	86 28	96 80	29 38	84 35	91 31	96 68	97 41	20
	10	190	21	10	10	20	80	30	33	31	00	41	20
Region Afar	28	7	73	0	49	58	88	42	88	88	88	100	2
Amhara	29	95	82	5	15	93	100	26	90	99	96	90	27
Oromia	22	152	54	5	18	55 55	90	22	64	56	88	79	33
Somali	23	15	47	9	7	63	75	63	60	79	89	77	3
Benishangul Gumuz	15	7	85	Ö	56	56	100	41	65	85	100	85	1
SNNP	21	68	90	1	31	86	92	49	70	92	92	99	14
Sidama	21	13	76	2	24	83	98	11	98	81	98	65	3
Gambela	18	9	44	12	35	75	65	29	81	77	69	94	2
Harari	30	2	78	0	44	100	100	78	78	100	100	89	1
Addis Ababa	28	33	73	23	45	73	97	33	65	73	79	76	9
Dire Dawa	38	3	63	0	33	79	89	38	78	61	89	93	1
Urban/rural													
Urban	32	212	66	8	26	70	91	38	70	70	88	82	67
Rural	15	191	80	1	17	83	97	13	84	97	95	92	29
National	24	403	70	6	23	74	93	31	74	78	90	85	96

Note: The indicators presented in this table correspond to the staff and training, diagnostics and medicines and commodities domains for assessing readiness to provide HIV care and support services within the health facility assessment methodology proposed by WHO and USAID 2012.

¹ Facility reports that providers in the facility prescribe or provide any of the following:

- Treatment for any opportunistic infections or for symptoms related to HIV/AIDS, including treatment for topical fungal infections;
- Systematic intravenous treatment for specific fungal infections such as cryptococcal meningitis;
- Treatment for Kaposi's sarcoma;
- Palliative care, such as symptom or pain management or nursing care, for the terminally ill or severely debilitated patients;
- Nutritional rehabilitation services, including client education and provision of nutritional or micronutrient supplementation;
- · Fortified protein supplementation;
- Care for paediatric HIV/AIDS patients;
- Preventive treatment for tuberculosis (TB) such as isoniazid with pyridoxine;
- Micronutrient supplementation, such as vitamins or iron;
- Primary preventive treatment for opportunistic infections, such as cotrimoxazole preventive treatment;
- · General family planning counselling and/or services for HIV-positive clients;
- Condoms.

³ Record or register indicating HIV-positive clients who have been screened and tested for TB

² Facility had at least one interviewed provider of HIV care and support services who reported receiving training on aspects of HIV/AIDS care and support services during the 24 months before the survey. Training refers only to in-service training. The training must have involved structured sessions: it does not include individual instruction that a provider might have received during routine supervision.

⁴ Four-drug fixed-dose combination (4FDC) is available, or else isoniazid, pyrazinamide, rifampicin and ethambutol are all available, or a combination of these medicines, to provide first-line treatment.

Table 8.4.1 HIV care and support services offered

Among facilities, excluding health posts, offering care and support services for HIV clients, the percentage offering specific services, by background characteristics, Ethiopia SPA 2021–22

	Percentage of facilities offering specific HIV care and support services (CSS)												Number of
Background characteristic	Opportunistic diseases treatment ¹	Systemic IV treatment for fungal diseases	Treatment for Kaposi's sarcoma	Palliative care	Nutritional rehabilitation	Fortified protein supplementa- tion	Paediatric HIV client care	Preventive treatment for TB	Opportunistic diseases prevention	Micronutrient supplementa- tion	FP counselling or services	Condoms for preventing further transmission of HIV	facilities offering HIV/AIDS care and support services
Facility type Referral hospital General hospital Primary hospital Health centre Specialty/higher clinic Medium clinic	94 98 99 95 100 100	90 87 68 54 50 59	71 73 52 32 50 60	94 94 92 66 50 86	81 85 76 89 100 73	71 64 68 84 0 41	90 90 97 87 50 68	97 93 98 89 50 59	100 99 98 93 0 68	84 82 70 83 100 94	100 97 98 99 0	100 90 95 94 50 56	2 7 11 62 0 12
Lower clinic Managing authority Public Private	96 100	100 59 62	94 38 60	100 71 88	6 89 60	84 33	89 68	91 65	94 94 79	94 83 83	100 99 96	94 95 67	76 20
Region Afar Amhara Oromia Somali Benishangul Gumuz SNNP Sidama Gambela Harari Addis Ababa Dire Dawa	100 100 95 100 100 92 100 100 100 97	64 78 46 100 85 50 48 85 78 50 79	54 43 38 84 85 35 43 73 67 40 58	88 86 64 86 56 71 72 83 89 79 61	76 95 75 100 100 82 72 94 100 80 45	88 88 73 89 100 75 63 60 56 33 9	100 95 70 70 85 100 96 96 89 83 42	100 86 75 75 100 99 87 81 100 96 84	100 86 95 77 100 100 98 87 100 78 84	100 95 76 88 88 74 80 69 89 87 65	100 100 100 93 100 100 100 81 89 95	88 95 85 86 100 99 89 81 100 75 84	2 27 33 3 1 14 3 2 1 9
Urban/rural Urban Rural National	97 97 97	63 53 60	49 27 43	80 62 74	84 81 83	67 87 73	82 89 84	86 84 85	93 86 91	86 76 83	98 100 99	90 89 89	67 29 96

¹ Opportunistic disease: An infection by a microorganism that normally does not cause disease but becomes pathogenic when the body's immune system is impaired and unable to fight off infection.

Table 8.5 Guidelines, trained staff and items for antiretroviral therapy services

Among all facilities, excluding health posts, the percentages offering antiretroviral therapy (ART) services and, among facilities offering ART services, the percentages with indicated items to support the provision of quality ART services, by background characteristics, Ethiopia SPA 2021–22

	Percentage - of facilities		Percentage offering AR that h	T services	Labo	oratory diagn	ostic capacity	for:		Treatment	Number of
Background characteristic		Number of facilities	ART guidelines	Trained staff ²	Complete blood count ³	CD4 cell count	RNA viral load	Renal or liver function test	First-line adult ART regimen available ⁴	follow-up services for person on ART ⁵	facilities
Facility type Referral hospital General hospital Primary hospital Health centre Specialty/higher clinic Medium clinic	97 91 61 31 0	2 7 15 181 7 92	100 97 90 89	58 54 35 15	94 95 71 19	77 45 29 2	26 12 8 1	100 89 47 10	100 97 96 96	97 94 91 89	2 7 9 56 0
Lower clinic Managing authority Public Private	0 34 2	97 205 198	89 98	21 42	31 95	11 10	3 7	21 88	97 90	90 90	0 70 4
Region Afar Amhara Oromia Somali	25 22 15 9	7 95 152 15	100 99 77 70	25 25 10 18	28 28 26 70	28 7 9 31	0 2 2 4	28 18 15 35	100 93 99 100	100 98 77 96	2 21 23 1
Benishangul Gumuz SNNP Sidama Gambela Harari Addis Ababa Dire Dawa	19 18 19 16 30 22 28	7 68 13 9 2 33	100 91 85 100 100 99	66 11 29 40 56 52 48	32 26 57 42 56 71 87	0 10 19 29 44 14	4 5 5 18 11 4	20 31 26 9 67 55	100 92 95 96 100 100	77 99 98 93 100 93 74	1 13 2 1 1 7
Urban/rural Urban Rural National	24 12 18	212 191 403	87 95 90	24 17 22	39 23 34	14 5 11	3 3 3	32 7 24	97 96 96	94 83 90	50 24 74

Note: The indicators presented in this table correspond to the staff and training, diagnostics and medicines and commodities domains for assessing readiness to provide ART services within the health facility assessment methodology proposed by WHO and USAID 2012.

¹ Providers in the facility prescribe ART for HIV/AIDS patients or provide treatment follow-up services for persons on ART, including providing community-based

services.

² Facility had at least one interviewed provider of ART services who reported receiving in-service training in some aspects of ART during the 24 months before the

survey. The training must have involved structured sessions; it does not include individual instruction that a provider might have received during routine supervision. ³ Facility had a functioning haematology analyser or functioning haematological counter with the necessary reagents available in the facility.

⁴ Facility had the three country-specific first-line antiretroviral medicines for adult treatment available in the facility.
⁵ Providers in this facility provide treatment follow-up services for persons on ART, including providing community-based (mentoring) services.

Table 8.6 Guidelines, trained staff and items for sexually transmitted infection services

Among all facilities, excluding health posts, the percentages offering services for sexually transmitted infections (STIs) and, among facilities offering STI services, the percentages with indicated items to support the provision of quality STI services, by background characteristics, Ethiopia SPA 2021–22

	Percentage of			ge of facilities of ervices that hav			Medicines and	commodities		Number of
Background characteristic	facilities offering STI services ¹	Number of facilities	STI guidelines	Trained staff ²	Syphilis rapid diagnostic test capacity ³	Male condoms	Metronidazole	Ciprofloxacin capsules or tablets	Injectable ceftriaxone	facilities offering STI services
Facility type										
Referral hospital	100	2	66	31	97	97	94	81	75	2
General hospital	99	7	75	26	93	89	89	89	89	7
Primary hospital	100	15	52	10	93	90	90	88	91	15
Health centre	99	181	67	9	74	94	67	80	71	179
Specialty/higher clinic	58	7	12	4	43	35	8	11	11	4
Medium clinic	95	92	64	5	65	41	17	23	21	88
Lower clinic	75	97	32	0	5	59	6	13	8	73
Managing authority										
Public	99	205	66	9	75	94	69	81	73	202
Private	84	198	48	3	39	49	13	20	16	166
Region										
Afar	90	7	58	13	42	85	58	51	66	6
Amhara	85	95	78	8	59	86	52	60	55	80
Oromia	98	152	52	3	57	68	36	51	43	148
Somali	100	15	62	11	41	62	66	64	54	15
Benishangul Gumuz	89	7	52	2	49	49	42	28	44	6
SNNP	86	68	44	7	64	88	47	56	49	59
Sidama	100	13	50	6	75	68	51	56	55	13
Gambela	71	9	29	8	27	89	46	44	49	6
Harari	83	2	48	44	64	64	48	56	44	1
Addis Ababa	91	33	68	13	71	50	35	38	36	30
Dire Dawa	100	3	74	16	78	74	47	56	52	3
Urban/rural										
Urban	92	212	60	9	62	63	37	44	42	195
Rural	91	191	56	4	56	86	52	64	53	174
National	91	403	58	7	59	74	44	53	47	368

Note: The indicators presented in this table comprise the staff and training, diagnostics and medicines and commodities domains for assessing readiness to provide STI services within the health facility assessment methodology proposed by WHO and USAID 2012.

Providers in the facility diagnose STIs or prescribe treatment for STIs or both.
 At least one interviewed provider of STI services reported receiving in-service training on STI diagnosis and treatment during the 24 months before the survey. The training must have involved structured sessions; it does not include individual instruction that a provider might have received during routine supervision.
 Facility had unexpired syphilis rapid test kit available in the facility.

Table 8.6.1 Items for sexually transmitted infection services

Among all facilities, excluding health posts, the percentages offering services for sexually transmitted infections (STIs) and, among facilities offering STI services, the percentages with indicated items to support the provision of quality STI services, by background characteristics, Ethiopia SPA 2021–22

Background	Percentage of facilities offering STI	Number of	Diagnos	es of STI are	e made¹:	_ Diagnoses	STI clients ever referred for HIV testing and counselling or HTC offered at	providers	HIV RDT available at		etification for TI ³ :	Number of facilities offering STI
characteristic	services ¹	facilities	Syndromic	Etiologic	Both	for STI ²	facility	testing	this facility	Active	Passive	services
Facility type Referral hospital General hospital Primary hospital Health centre Specialty/higher clinic Medium clinic Lower clinic	100 99 100 99 58 95 75	2 7 15 181 7 92 97	34 40 39 57 67 52 93	6 4 0 2 1 2 0	59 55 60 40 30 46 2	100 100 100 99 98 98	94 98 96 91 35 63 35	91 76 75 85 14 27	81 75 71 75 10 21 8	75 61 55 55 72 60 38	19 30 41 40 20 32 40	2 7 15 179 4 88 73
Managing authority Public Private	99 84	205 198	57 67	2	39 29	99 93	90 52	83 22	74 16	56 50	39 36	202 166
Region Afar Amhara Oromia Somali Benishangul Gumuz SNNP Sidama Gambela Harari Addis Ababa Dire Dawa	90 85 98 100 89 86 100 71 83 91	7 95 152 15 7 68 13 9 2 33 3	83 68 67 61 50 61 30 38 64 37 46	0 2 0 0 3 3 3 9 0 0	13 29 32 33 39 34 57 39 36 62 51	100 96 96 97 100 95 100 95 100 95	89 77 65 81 83 83 88 75 80 64	74 64 49 67 37 65 64 48 39 73	70 58 38 65 32 55 54 43 36 38 73	46 83 23 76 80 73 40 70 72 73 55	27 11 68 8 0 21 52 15 20 19 8	6 80 148 15 6 59 13 6 1 30 3
Urban/rural Urban Rural National	92 91 91	212 191 403	60 63 62	1 2 1	36 33 35	96 97 97	68 78 73	46 67 56	42 54 48	53 54 53	37 39 38	195 174 368

¹ Provides information about how diagnoses of STIs are made in the facility, whether it is syndromic, etiologic or both/

² Give information on the providers prescribe treatment for STI at this facility
³ Provide information on the notification was ever active (where the facility makes contact with the partner) or it was only passive (where the facility asks the client to inform or bring their partner)

Key Findings

- Among all health facilities, excluding health posts, nearly eight in ten facilities offer services for the diagnosis or management of diabetes, cardiovascular diseases, and chronic respiratory diseases.
- Among all facilities that provide non-communicable disease (NCD) services, nine in ten health facilities offer services for diabetes, cardiovascular diseases, and chronic respiratory diseases.
- Of all health facilities that offer NCD services, 42%, 36%, 31%, 30%, 29%, and 12% of health facilities offer only diagnostic services for diabetes, cardiovascular diseases, chronic kidney diseases, chronic respiratory diseases, cancer, and mental health conditions, respectively.
- The availability of guidelines for the provision of NCD services is unsatisfactory in Ethiopia. Only half of the facilities had guidelines for the diagnosis and management of diabetes, cardiovascular diseases, chronic respiratory diseases, and chronic kidney diseases, while only four in ten facilities had guidelines for the diagnosis and management of cancer.
- The availability of trained staff for the provision of NCD services is low in Ethiopia: 15% for diabetes, 16% for cardiovascular diseases,17% for chronic respiratory diseases, 18% for chronic kidney diseases, 22% for cancer, and 22% for mental, neurological, and substance use disorders.
- Basic equipment, such as a blood pressure apparatus, stethoscope, glucometer, or weighing scale, is available in most facilities that offer services for cardiovascular diseases and diabetes.
- Only 26% of all health facilities in Ethiopia, excluding health posts, offer mental health services.

9.1 BACKGROUND

on-communicable diseases (NCD) are chronic conditions that do not result from an acute infectious process, although infectious diseases can be a contributing cause. NCDs cause death, dysfunction, or impairment in the quality of life and usually develop over a relatively long period without initially causing symptoms. However, after disease manifestations develop, there may be a period of protracted impaired health. These conditions include cancers, cardiovascular disease, diabetes, chronic kidney disease, mental health disorders and chronic respiratory disease (MoH 2016).

WHO Global Health estimates for Ethiopia showed that NCDs accounted for more than 43% of all deaths in 2019. Cardiovascular disease (CVD) is the greatest burden, which accounts for 16% of all-cause mortality, while cancer, diabetes, chronic respiratory disease and other non-communicable diseases account for 8%, 3% and 14% of mortality, respectively (2). In Ethiopia, according to an NCD case study

conducted by WHO, an Ethiopian person between ages of 30 and 70 has an 18% chance of dying from any of the four major NCDs (WHO 2022a).

Prevention and control of NCDs includes population wide-scale interventions that reduce exposure to risk factors, individualised approaches to modifying the risk factors of at-risk individuals, and treatment of NCDs. Interventions that address NCDs are aligned with the global target of a 25% relative reduction in the risk of premature death from NCDs by 2025 and the SDG target of reducing premature death from NCDs by one-third by 2030 (WHO 2022a). The WHO has set a voluntary global target of an 80% availability of the affordable basic technologies and essential medicines, including generics, required to treat major non-communicable diseases in both public and private facilities. In Ethiopia, the service availability indicated that only 36%, 49%, 53% and 9% of health facilities, excluding health posts, offered diagnosis and treatment for diabetes, cardiovascular diseases, chronic respiratory diseases and cervical cancer, respectively. The overall readiness score for these services is very low, with ranges from 18% for chronic respiratory disease diagnosis/management to 51% for cervical cancer diagnosis (FMOH and EPHI 2018).

The non-communicable disease component of the ESPA 2021–22 used the Facility Inventory Questionnaires to gather information on:

- Availability of non-communicable disease services
- Capacity to provide quality services for non-communicable disease

This chapter describes the above two areas related to the provision of non-communicable disease services at health facilities (excluding health posts) in Ethiopia. Since health posts are not expected to perform these services (diabetes, cardiovascular diseases, chronic respiratory diseases, chronic renal diseases, cancer and mental illnesses), findings in this chapter do not include health posts.

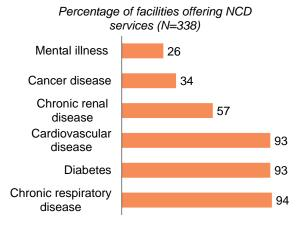
9.2 AVAILABILITY OF SERVICES FOR NON-COMMUNICABLE DISEASES

9.2.1 General Service Availability for Non-communicable Diseases

Services were considered available when the providers in the facility made diagnoses, prescribed treatments, or managed patients with specific NCDs. **Table 9.1a** provides information on the availability of NCDs services by background characteristics of the facilities that offered NCD services in Ethiopia.

Overall, excluding health posts, about 8 of 10 health facilities diagnose, prescribe treatment, or manage patients with diabetes, cardiovascular disease and chronic respiratory disease. Twenty-six percent if facilities provide services for mental illness, while 57% provide services for chronic kidney diseases (**Figure 9.1**). Almost all hospitals offer diabetes services and eight in ten health centres offer these services. Eighty-three percent of public health facilities and 73% of private facilities provide diabetes services. Diabetes service availability varies by region, with ranges from 48% in the Benishangul Gumuz Region to 92% in Addis Ababa. Eighty-four percent of facilities in urban areas and 71% in rural areas provide diabetes services (**Table 9.1a**).

Figure 9.1 Availability of services for non-communicable diseases, excluding health posts



Of the health facilities that provide cardiovascular services, eight in ten facilities in urban areas and three-fourth of the facilities in rural areas provide cardiovascular services. Nearly all hospitals, including health centres, provide cardiovascular services (>90%), although lower clinics offer the lowest percentage of

cardiovascular services (47%). Cardiovascular services are provided in nine in ten health facilities in Dire Dawa but only 37% in the Gambela Region. Nine in ten public facilities offer cardiovascular services compared to private healthcare facilities, where two-thirds of the private healthcare facilities offer cardiovascular diseases (CVD) services (**Table 9.1a**).

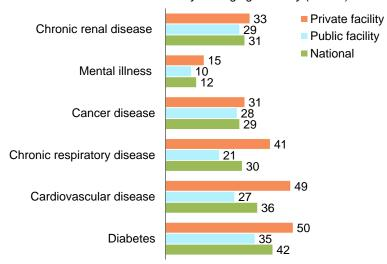
Chronic respiratory disease (CRD) services provided by all facilities ranged from 48% at the lower level clinics to 98% at the general and primary hospitals. Nearly nine to ten public facilities and seven to ten private facilities provide chronic respiratory disease services. Among the regions, the lowest availability of CRD services is in the Benishangul Gumuz Region (43%) and the highest (91%) is in Dire Dawa (**Table 9.1a**).

9.2.2 Diagnostic Service Availability for Non-communicable Diseases

Of all health facilities that offer NCD services, 30%, 36%, 42%, 12%, 31% and 29% of health facilities offer only diagnostic services for chronic respiratory diseases (CRD), cardiovascular diseases (CVDs), diabetes, mental health conditions, chronic kidney diseases and cancer diagnostic services, respectively (**Table 9.1b** and **Figure 9.2**).

Figure 9.2 Percentages of facilities that offer only diagnostic services for non-communicable diseases, by public versus private managing authority

Percentages offering only diagnostic services for noncommunicable diseases by managing authority (N=338)



9.3 READINESS TO PROVIDE QUALITY NCD SERVICES

9.3.1 Readiness to Provide Quality Diabetes Services

Service Availability for Diabetes

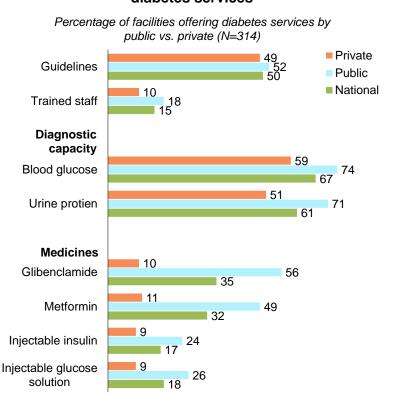
Overall, 93% of health facilities offered diagnosis, prescribed treatment, or managed patients with diabetes. The lowest service provision was in the health centre, which accounted for 87%. Almost all publicly owned facilities and only 87% of the privately owned facilities provide services for diabetes (**Table 9.1**).

Availability of Guidelines, Trained Staff and Equipment for Diabetes Services

Guidelines: Among all facilities that provide diabetes services, 50% had guidelines for diabetes diagnosis and management (Figure **9.3**). The availability of guidelines for diabetes diagnosis and treatment varies by facility type, from 19% of specialist/high-level clinics to 70% of referral hospitals. There is only a slight difference in the availability of guidelines between public health facilities (52%) and the private health facilities (49%). The availability of guidelines varies by regions with 24% in Gambela to 62% in Addis Ababa. Slightly more than half of the facilities in urban areas (56%) and 42% in rural areas have guidelines for the diagnosis and treatment of diabetes (Table **9.1**).

Trained staff: Among all facilities that provide diabetes services, only 15% of facilities had trained staff,

Figure 9.3 Items to support quality provision of diabetes services



which was defined as at least one interviewed provider of diabetes services who reported receiving in service training in diabetes service during the 24 months before the survey (**Figure 9.3**). The availability of trained staff also varies by facility type, with the highest in general hospitals (54%) and nearly zero in the lower clinics. More public health facilities (18%) have staff trained in diabetes than the private health facilities (10%). There are regional differences in the availability of trained staff for the diagnosis and treatment of diabetes (5% in Oromia to 48% in the Harari Region) (**Table 9.1**).

Equipment: Of all health facilities that offered diabetes services, 67% had blood glucose monitors, eight in ten facilities had adult weight scales and 55% had a height board or stadiometer. The availability of blood glucose monitors varies by facility type with the highest in referral and general hospitals (100%) and the lowest in the lower clinics (one in ten). The availability of blood glucose monitors is higher in public health facilities (74%) than in the private health facilities (59%). In regions, the highest availability is in Addis Ababa (92%) and the lowest in the Gambela Region (39%).

The availability of adult weight scales varies by facility type, with the highest in specialty (higher) clinics (100%) and lowest in health centres (72%); by facility ownership, the highest is in private health facilities (93%) and lower in public health facilities (73%). Among regions, the highest availability was in Benishangul Gumuz (100%) and the lowest availability was in Dire Dawa (73%). The availability of height board varies by facility type, with the highest in referral hospitals (77%) and lowest in the lower clinics (37%). More public health facilities have height boards (57%) than in private health facilities (51%). Among regions, the highest availability is in Dire Dawa (76%) and the lowest availability in the Oromia (48%) and Benishangul Gumuz regions (48%) (**Table 9.1**).

9.3.2 Diagnostic Capacity and Essential Medicines for Diabetes

Diagnostic Capacity

Diabetes diagnostic capacities, such as the availabilities of a blood glucose test, vary by facility type, with the highest in referral and general hospitals (100%) and the lowest in lower clinics (one in ten). The availabilities of diagnostic blood glucose are higher in public health facilities (74%) than in the private health facilities (59%). The availabilities of blood glucose testing ranged from 10% in lower clinics to 100% in referral hospitals; urine protein test capabilities range from 9% in lower clinics to 100% in the referral hospitals; and urine glucose test capabilities from 9% in the lower clinic to 98% in the general hospitals (**Table 9.2**).

Diagnostic capabilities of diabetes also vary by region, with ranges from 39% in Gambela to 92% in Addis Ababa; urine protein testing ranged from 37% in Somali to 91% in Harari; while urine glucose testing ranged from 38% in Somali to 91% in the Harari Region (**Table 9.2**).

Essential Medicines

Table 9.2 shows the overall availability of diabetic drugs in health facilities that offer services for diabetes. Among all facilities that offer diabetes services, only 35%, 32%, 18% and 17% of facilities have glibenclamide, metformin, injectable dextrose solution and injectable insulin, respectively, on the day of survey (**Figure 9.3**). Availability of diabetes medications varies by facility type, and is higher in hospitals compared to other facility types. Metformin availability ranged from 2% in the lower clinics to 86% in the primary and general hospitals, and only 47% in health centres. Metformin availability is higher in public health facilities (49%) than in the private health facilities (11%). There are also regional differences in the availability of metformin with the highest in Harari (57%) and the lowest availability ranged from 2% in lower clinics to 90% in referral hospitals. Glibenclamide availability is higher in public health facilities (56%) than in the private health facilities (10%). There are also regional differences in the availability of glibenclamide, with the highest in Harari (57%) and the lowest in Gambela (15%).

The availability of injectable dextrose solutions ranged from 3% in the specialty/higher clinics to 47% in the referral hospitals. Availability of injectable insulin is highest at the referral hospital level (90%) and lowest at lower clinic levels (2%). Availability of injectable insulin is higher in public health facilities (24%) than in private health facilities (9%). There are also regional differences in the availability of injectable insulin with the highest in Harari (43%) and the lowest in Oromia (11%). **Table 9.2** provides details on diagnostic capacity, availability of essential medicines and additional information by facility type, managing authority and region.

9.3.3 Readiness to Provide Quality Services for Cardiovascular Diseases

Service Availability for Cardiovascular Diseases

Nationally, 93% of health facilities, excluding health posts, offer cardiovascular disease (CVD) services. All hospitals offer these services. Among regions, the lowest availability was found in Gambela (56%) and the highest in Benishangul Gumuz and Dire Dawa at 100% each (**Table 9.3**).

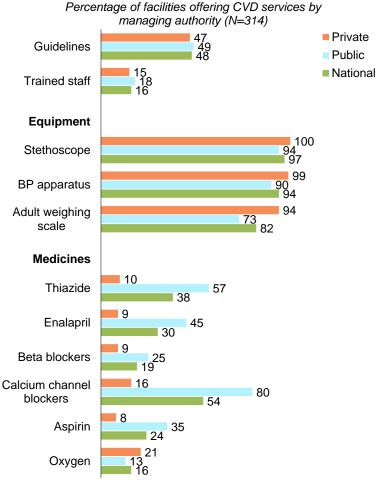
Guidelines, Trained Staff and Equipment for Cardiovascular Diseases

Guidelines: Among facilities that offer service for cardiovascular diseases, 48% had guidelines for cardiovascular disease diagnosis and treatment at the time of the survey (Figure 9.4). Among facility types, the availability of guidelines ranged from 22% at lower clinics to 66% at the general hospitals. There was no difference in the availability of guidelines for the diagnosis and management of cardiovascular disease between the public facilities (49%) and the private facilities (47%) (Table 9.3).

There are regional differences in the availability of guidelines, with the highest in Addis Ababa (79%) and the lowest (26%) in the Somali Region. The guideline availability also differs between urban and rural areas. Fifty-two percent of urban facilities and 43% of rural facilities had guidelines for the diagnosis and treatment of cardiovascular diseases (**Table 9.3**).

Trained staff: Among all facilities that offer services for cardiovascular diseases, only 16%

Figure 9.4 Items that support quality provision of services for cardiovascular diseases (CVDs) by managing authority



had trained staff, defined as at least one interviewed provider of cardiovascular diseases services who reported receiving in service training in CVD service during the 24 months before the survey (**Figure 9.4**). General hospitals had the highest percentage of trained staff (51%), while in lower clinic, the availability of trained staff was almost zero (**Table 9.3**). There were regional differences in the availability of trained staff for cardiovascular diseases diagnosis and management (8% in Gambela to 44% in the Dire Dawa Region) (**Table 9.3**).

Equipment: Most health facilities that offer services for cardiovascular diseases had equipment that supports and enhances such services. Nearly all health facilities (97%) had a stethoscope, 94% had a blood pressure apparatus and 82% had an adult scale (**Figure 9.4**). The availability of a blood pressure (BP) apparatus is highest at medium and higher clinics (100%) and lowest at the primary hospitals (88%). A higher percentage of private health facilities have a BP apparatus (99%) than the public health facilities (90%). There were regional differences in the availability of BP apparatus, with the highest in Harari (100%) and the lowest in the SNNP and Sidama regions (85% each).

Availability of Essential Medicines and Commodities for Cardiovascular Diseases

Essential medicines: Among all facilities that offer services for cardiovascular diseases, 30%, 38%, 54% and 19% had ACE inhibitors (enalapril), thiazide diuretics, calcium channel blockers

(amiodipine/nefidipine) and beta blockers (atenolol), respectively (**Figure 9.4**). Only 16% of facilities had oxygen (in cylinder or concentrators or an oxygen distribution system).

Hospitals had greater availability of cardiovascular drugs than other facility types, with the availability of calcium channel blockers ranging from 3% in lower clinics to 97% in general hospitals. The availability of calcium channel blockers varied among regions from 34% in Addis Ababa to 67% in SNNP, was significantly higher in the public settings (80%) than in the private setting (16%), and higher in rural facilities (65%) than in urban facilities (44%) (**Table 9.4**).

There was improved availability of thiazide diuretics in hospitals than in other facilities with ranges from 81% to 87%, higher in public health facilities (57%) than private health facilities (10%), and variable among regions from 17% in the Sidama Region to 58 % in Afar Region (17%) (**Table 9.4**).

General hospitals have the greatest availability of ACE inhibitors (82%). The availability of ACE inhibitors is higher in public health facilities (45%) than in private health facilities (9%), and higher in Dire Dawa (46%) and the lowest in Sidama (22%). As expected, the highest availability of beta blockers was in referral and general hospitals (81% each), while the lowest availability was in the lower clinics at zero (**Table 9.4**).

The availability of aspirin is highest at the general hospital level (89%), and lowest at lower clinics (almost zero), and higher in public health facilities (35%) than in the private health facilities (8%). There are also regional differences in the availability of aspirin with the highest in Harari (41%) and the lowest in Sidama (12%). The availability of oxygen was highest at the referral hospital level (64%) and lowest in lower clinics (1%). Private health facilities have higher availability of oxygen (21%) than the private health facilities (13%). There are also regional differences in the availability of oxygen with the highest in Dire Dawa (57%) and the lowest in Gambela (2%) (**Table 9.4**).

9.3.4 Readiness to Provide Quality Chronic Respiratory Diseases Services

Service Availability for Chronic Respiratory Diseases

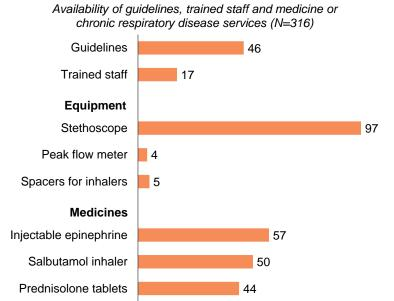
Nationwide, excluding health posts, eight in ten facilities provide diagnosis, prescribe treatment and manage patients with chronic respiratory disease. Chronic respiratory disease services (CRDs) provided by all facilities ranged from 48% at the lower level clinics to 98% at general and primary hospitals. Nearly nine in ten public facilities and seven to ten private facilities provide CRDs. Among the regions, the lowest availability of CRDs was in the Benishangul Gumuz Region (43%) and the highest (93%) in Sidama (**Table 9.5**).

Guidelines, Trained Staff and Equipment for Chronic Respiratory Diseases

Guidelines: Overall, the availability of chronic respiratory disease guidelines is 46% for all facilities that offer chronic respiratory disease services (Figure **9.5**). This varies in facility type with the lowest (21%) in the specialty/higher clinics and the highest (65%) in referral hospitals. There were significant differences across regions, which ranged from 21% in the Somali Region to 72% in Addis Ababa. There was also variation in urban vs. rural areas, with 51% of urban facilities and 40% of rural facilities having guidelines for the diagnosis and treatment of chronic respiratory disease. There is only a small difference between the public and private health facilities (**Table 9.5**).

Trained staff: Among all facilities that offer services for chronic respiratory diseases, only 17% of

Figure 9.5 Items to support quality provision of services for chronic respiratory diseases



16

10

40

had trained staff (at least one interviewed provider of chronic respiratory diseases services reported inservice training during the 24 months before the survey) on chronic respiratory diseases (**Figure 9.5**). General hospitals (44%) had the highest percentage of trained staff, while higher (specialty) clinics had the lowest (4%) of trained staff. Public health facilities have a higher proportion of staff trained on CRDs (22%) than the private health facilities (10%). There are variations among regions with the lowest (10%) in Oromia and the highest (41%) in the Somali Region (**Table 9.5**).

Hydrocortisone tablets

Beclomethasone inhaler

Oxygen

Equipment: Among all facilities that offer services for chronic respiratory diseases, almost all (97%) facilities have a stethoscope, but only 4% had a peak flow meter and 5% had spacers for inhalers. The availability of equipment varied by the type of facility; the highest availability of a peak flow meter (32%) was found in the referral hospitals and the lowest (only 1%) in the lower clinics (Table 9.5). The availability of a peak flow meter was higher in the private health facilities (6%) than in the public health facilities (3%). There is also regional variation in the availability of peak flow meters, with the highest availability in Addis Ababa (12%) and the lowest availability in Gambela (almost zero). The availability of spacers for inhalers is highest in specialty (higher) clinics (54%) and lowest in the lower clinics (1%). The availability of spacers for inhalers was higher in private health facilities (7%) than public health facilities (3%). There is also regional variation in the availability of spacers for inhalers with the highest in Addis Ababa (21%) and the lowest in the Gambela and Afar regions (almost zero).

Availability of Essential Medicines and Commodities for Chronic Respiratory Diseases

Essential medicines: Among all health facilities that offer chronic respiratory diseases diagnosis and management services, five in ten facilities had salbutamol inhalers or tablets, one in ten facilities had a beclomethasone inhaler, 44% had prednisolone tablets, four in ten facilities had hydrocortisone injections and 57% of facilities had injectable epinephrine (**Figure 9.5**). However, although oxygen (in cylinder or concentrator or an oxygen distribution system) is essential for the treatment of patients with chronic

respiratory diseases, oxygen is only available in 16% of the facilities that offer chronic respiratory diseases diagnosis and management services (**Table 9.6**).

The availability of essential medicines and commodities for chronic respiratory diseases varies among facility types, with better availability in hospitals than in the health centres and clinics. The availability of tracer drugs (beclomethasone inhaler) is highest in referral hospitals (74%), and lowest in lower clinics (almost zero). The availability of a salbutamol inhaler is highest in primary hospitals (96%) than in the lower clinics (3%). Availability of medicines is greater in the public health facilities than in the private health facilities. For example, public health facilities have more (13%) beclomethasone inhalers than private health facilities (6%), and more salbutamol inhalers or tablets (74%) than private health facilities (17%).

There was variation among regions on the availabilities of essential CRD medicines, with the availability of the tracer drugs highest in Somali Region (20%) and lowest in Oromia (5%). Availability of other medicines such as salbutamol inhaler or tablets ranged from 34% in Sidama to 70% in the Afar Region; prednisolone tablets ranged from 29% in Addis Ababa to 62% in the Benishangul Gumuz Region; and injectable epinephrine ranged from 37% in Dire Dawa to 70% in SNNP. The urban-rural distribution showed great variation, with improved availability of medicines in rural areas vs. urban areas, except for the beclomethasone inhaler and oxygen (**Table 9.6**).

9.3.5 Readiness to Provide Services for Cancer

Service Availability for Cancer

Overall, 28% of facilities offer services for cancer. The services vary by the type of health facilities, with ranges from the lowest (12%) in lower clinics to the highest 85% in general hospitals. The availabilities of cancer services also varied across regions from the lowest (5%) in Benishangul Gumuz to the highest (69%) in the Dire Dawa Region. Forty percent of facilities in urban areas and 27% in rural areas offer diagnosis, prescribe treatment, or manage patients with cancer (**Table 9.7**).

Guidelines, Trained Staff and Equipment for Cancer

Guidelines: Overall, the availability of guidelines for cancer service is low. Only 39% of facilities have guidelines for the diagnosis and management of cancer services. The availabilities of the guidelines vary by the type of health facilities, regions, managing authorities, regions and urban-rural locations. The highest availability of guidelines is at general hospitals (54%) and the lowest availability at the lower clinics (20%). Forty-three percent of public health facilities have guidelines versus 34% of the private health facilities. Fifty-three percent of health facilities in Addis Ababa had guidelines, while the availability is almost zero in the Gambela Region. Forty-two percent of facilities in urban areas and one-third of facilities in rural areas had guidelines for the management of patients with cancer (**Table 9.7**).

Trained staff: Nationally, 22% of facilities had trained staff for the diagnosis and management of cancer. There are differences in the availability of trained staff for cancer diagnosis and management, with 26% of public and 16% of private facilities having staff trained for the diagnosis and management of cancer. There are also differences in the availability of trained staff by type of health facilities with ranges from zero in the specialty and lower clinics to 44% in the referral hospitals. There are also regional differences with 41% of health facilities in SNNP having trained staff, while this was close to zero in the Harari, Gambela and Benishangul regions. Twenty-five percent of urban facilities and 16% of rural facilities have trained staff who manage patients with cancer (**Table 9.7**).

Equipment: Nationally, only 2% of facilities that offer cancer services have a CT scan. There is an ultrasound system available in only three in ten facilities. Almost all hospitals have an ultrasound system. Half of the private facilities have an ultrasound machine, while only 17% of public facilities have this

machine. The availability of ultrasound machines varies among regions, from 8% in Gambela to 66% in the Afar Region (**Table 9.7**).

9.3.6 Readiness to Provide Services for Mental Illness

Service Availability for Mental Illness

Overall, 22% of facilities offer services for the diagnosis and management of mental illness. The availability of services varies by facility type, managing authority, regions and urban-rural location. The availability of services ranged from 3% in lower clinics to the highest (91%) in referral hospitals. Public facilities had better availability of services (nearly three in ten) compared to the private facilities (14%). Among regions, the service availability ranged from 3% in the Benishangul Gumuz and Gambela regions to 35% in Addis Ababa. Nearly one-third of facilities in urban areas and two in ten facilities in rural areas provide services for mental illness (**Table 9.8**).

Guidelines and Trained Staff for Mental Illness

The quality of health services depends in part on the availability of guidelines and staff with current training. **Table 9.8** reports the extent to which these items were available in facilities that offer mental illness services.

Guidelines: Nationally, the availability of guidelines related to services for the diagnosis and management of mental illness is 48%. The highest availability of services for mental illness is in referral hospitals (69%), while it is almost zero in the lower and specialty/higher clinics. Among regions, the availability of guidelines ranges from the lowest (30%) in Sidama to the highest (100%) in the Afar Region. Public facilities (58%) have more guidelines than the private health facilities (27%) (**Table 9.8**).

Trained staff: Nationally, the availability of trained staff among health facilities that offer mental illness services is 22%. Among facilities, the highest availability is in referral hospitals (69%), and the lowest (almost zero) is in the lower and specialty/higher clinics. The availability of trained staff on the diagnosis and management of mental illness ranges from the lowest (10%) in Oromia to the highest (100%) in the Afar Region. Public facilities have more trained staff (29%) than the private health facilities (8%). Facilities in urban areas had more trained staff (25%) than facilities in rural areas (only 17%) (**Table 9.8**).

9.3.7 Readiness to Provide Quality Chronic Renal Diseases Service

Availability of Services for Chronic Kidney Diseases

Among health facilities, excluding health posts, 57% provide services for chronic kidney diseases (CKDs). Of those health facilities that provide CKDs services, 63% are from urban areas, while 49% are from rural areas. Referral hospitals provide the higher proportion of CKDs services (97%), while lower clinics provide a lower percentage of CKDs services (20%). Among regions, Dire Dawa provides the most CKDs services (82%), while the least CKD services are available in the Benishangul Gumuz Region (12%). Public health facilities are more likely to provide CKDs services (90%) than the private health facilities (66%) (**Table 9.9**).

Guidelines, Trained Staff and Renal Function Test for Chronic Renal (Kidney) Diseases

Guidelines: Among all facilities that offer services for chronic renal diseases, 44% had guidelines for the diagnosis and management of chronic renal diseases. There is variation by facility type with ranges from 30% in the specialty/higher clinics to 61% in the referral hospitals. Public hospitals have a higher proportion of guidelines on CKD (50%) than the private facilities (37%). Among regions, the lowest availability of guidelines for diagnosis and management of CKDs is in the Afar Region (13%) and the highest is in the Benishangul Region (69%) (**Table 9.9**).

Trained Staff: Only 12% of facilities that offer chronic renal diseases services have trained staff (at least one interviewed provider of chronic renal diseases in the facility who reported having received in-service training in some aspect of chronic renal diseases during the 24 months before the survey). The availability of trained staff varies by health facility types, regions, facility ownerships, regions and urban-rural areas. The trained staff was highly concentrated in hospitals (32%) and public health facilities (17%). Among regions, the range was 1% in the Oromia Region to 37% in the Benishangul Gumuz Region (**Table 9.9**).

Renal function tests: Only three in ten facilities offer renal function tests. Almost all hospitals provide renal function tests, with ranges from 62% in primary hospitals to 97% in the referral hospitals. Half of private facilities offer renal function tests, while only 17% public facilities provide such renal tests. The availability of renal function test varies among regions, with ranges from 18% in Gambela to 75% in the Addis Ababa Region (**Table 9.9**).

LIST OF TABLES

- Table 9.1a Service availability for non-communicable diseases
- Table 9.1b Service availability for non-communicable diseases
- Table 9.1c Service availability for non-communicable diseases
- Table 9.1 Guidelines, trained staff and equipment for diabetes services
- Table 9.2 Diagnostic capacity and essential medicines for diabetes
- Table 9.3 Guidelines, trained staff and equipment for cardiovascular diseases
- Table 9.4 Availability of essential medicines and commodities for cardiovascular diseases
- Table 9.5 Guidelines, trained staff and equipment for chronic respiratory diseases
- Table 9.6 Availability of essential medicines and commodities for chronic respiratory diseases
- Table 9.7 Guidelines and trained staff for cancer diseases
- Table 9.8 Guidelines and trained staff for mental, neurological and substance use disorders
- Table 9.9 Guidelines and trained staff for chronic renal diseases

Table 9.1a Service availability for non-communicable diseases

Among all facilities, excluding health posts, the percentages that offer services for non-communicable diseases, by background characteristics, Ethiopia SPA 2021–22

	Percentage of facilities that offer services for NCD:						
Background characteristic	Percentage of facilities that offer services for diabetes ¹	Percentage of facilities that offer services for cardiovascular diseases ²	Percentage of facilities that offer services for chronic respiratory diseases ³	Percentage of facilities that offer services for cancer diseases ⁴	Percentage of facilities that offer services for mental illness ⁵	Percentage of facilities that offer services for chronic renal diseases ⁶	Number of facilities excluding health posts
Facility type							
Referral hospital	94	97	97	84	91	97	2
General hospital	98	98	98	85	84	96	7
Primary hospital	98	98	98	62	78	85	15
Health centre	82	90	88	28	24	49	181
Specialty/higher clinic	96	76	85	48	12	96	7
Medium clinic	89	82	87	34	22	60	92
Lower clinic	53	47	48	12	3	20	97
Managing authority							
Public	83	90	88	31	29	53	205
Private	73	66	69	26	14	43	198
Region							
Afar	79	80	76	13	4	52	7
Amhara	83	77	82	33	18	58	95
Oromia	83	87	82	22	20	42	152
Somali	85	81	81	31	20	69	15
Benishangul Gumuz	48	53	43	5	3	12	7
SNNP	55	60	64	26	29	33	68
Sidama	84	86	93	41	27	59	13
Gambela	54	37	51	9	3	21	9
Harari	77	73	70	23	27	40	2
Addis Ababa	92	88	90	54	35	74	33
Dire Dawa	91	91	91	69	31	82	3
Rural/urban							
Urban	84	81	82	34	25	55	212
Rural	71	75	75	22	18	40	191
National	78	78	79	28	22	48	403

<sup>Providers in the facility diagnose, prescribe treatment, or manage patients with diabetes.
Providers in the facility diagnose, prescribe treatment, or manage patients with cardiovascular diseases.
Providers in the facility diagnose, prescribe treatment, or manage patients with respiratory disease.
Providers in the facility diagnose, prescribe treatment, or manage patients with cancer.
Providers in the facility diagnose, prescribe treatment, or manage patients with mental illness.
Providers in the facility diagnose, prescribe treatment, or manage patients with renal disease.</sup>

Table 9.1b Service availability for non-communicable diseases

Among all facilities, excluding health posts, which provide non-communicable disease (NCD) services, the percentages that offer only diagnostic services for non-communicable diseases, by background characteristics, Ethiopia SPA 2021–22

Percentage of facilities that offer only diagnostic services for NCD:						
Percentage of facilities that offer only diagnostic services for diabetes	Percentage of facilities that offer only diagnostic services for cardiovascular diseases	Percentage of facilities that offer only diagnostic services for chronic respiratory diseases	Percentage of facilities that offer only diagnostic services for cancer diseases	Percentage of facilities that offer only diagnostic services for mental illness	Percentage of facilities that offer only diagnostic services for chronic renal diseases	Number of facilities
3 11 5 37 3 37 83	3 8 7 28 36 37 75	3 9 6 21 34 31 64	26 45 50 26 48 34 20	13 11 8 10 13 22 5	13 13 24 29 16 41 28	2 7 15 170 7 83 54
35 50	27 49	21 41	28 31	10 15	29 33	191 147
10 51 44 22 59 33 46 46 8 34	17 39 40 26 52 30 37 31 13 31	8 36 28 27 28 27 43 30 4 29	12 38 22 13 0 31 37 14 21 50	1 12 13 0 0 16 17 2 4 14	29 46 23 24 21 23 37 15 17 41	6 79 136 13 4 48 13 6 1 30 3
38 45	36 37	31 28	33 24	15 8	33 28	182 156 338
	facilities that offer only diagnostic services for diabetes 3 111 5 37 3 37 83 37 83 35 50 10 51 44 22 59 33 46 46 8 8 34 19 38	Percentage of facilities that offer only diagnostic services for diabetes 3	Percentage of facilities that offer only diagnostic services for diabetes	Percentage of facilities that offer only diagnostic services for diabetes	Percentage of facilities that offer only diagnostic services for diseases Percentage of facilities that offer only diagnostic services for diseases Percentage of facilities that offer only diagnostic services for diseases Percentage of facilities that offer only diagnostic services for diseases Percentage of facilities that offer only diagnostic services for cardiovascular diseases Percentage of facilities that offer only diagnostic services for cardiovascular diseases Percentage of facilities that offer only diagnostic services for mental illness	Percentage of facilities that offer only diagnostic services for diseases

Table 9.1c Service availability for non-communicable diseases

Among all facilities, excluding health posts, which provide non-communicable disease (NCD) services, the percentages that offer only treatment services for non-communicable diseases, by background characteristics, Ethiopia SPA 2021–22

	Percentage of facilities that offer only treatment services for NCD:						
Background characteristic	Percentage of facilities that offer only treatment services for diabetes	Percentage of facilities that offer only treatment services for cardiovascular diseases	Percentage of facilities that offer only treatment services for chronic respiratory diseases	Percentage of facilities that offer only treatment services for cancer diseases	Percentage of facilities that offer only treatment services for mental illness	Percentage of facilities that offer only treatment services for chronic renal diseases	Number of facilities
Facility type							
Referral hospital	0	0	0	0	0	0	2
General hospital	0	0	0	2	0	0	7
Primary hospital	2	1	1	1	0	1	15
Health centre	1	1	1	0	1	1	170
Specialty/higher clinic	0	0	0	0	0	33	7
Medium clinic	0	0	1	0	0	2	83
Lower clinic	1	3	5	0	0	3	54
Managing authority							
Public	1	1	1	0	1	1	191
Private	1	1	2	0	0	4	147
Region							
Afar	8	4	10	4	0	9	6
Amhara	1	2	0	0	0	4	79
Oromia	0	1	1	0	0	2	136
Somali	0	3	0	4	0	0	13
Benishangul Gumuz	0	4	4	0	0	0	4
SNNP	0	0	4	0	2	0	48
Sidama	0	0	0	0	0	0	13
Gambela	5	0	5	0	0	2	6
Harari	0	0	0	0	0	0	1
Addis Ababa	3	1	3	0	1	7	30
Dire Dawa	0	0	0	0	0	0	3
Rural/urban							
Urban	1	1	2	0	1	3	182
Rural	1	1	2	0	0	2	156
National	1	1	2	0	0	2	338

Table 9.1 Guidelines, trained staff and equipment for diabetes services

Among all facilities, excluding health posts, which provide non-communicable disease (NCD) services, the percentages that offer services for diabetes and, among facilities that offer services for diabetes, the percentages having guidelines, at least one staff member recently trained on diabetes, and the indicated equipment observed to be available either at the service site or the facility on the day of the survey, by background characteristics, Ethiopia SPA 2021–22

			offer services f	of facilities that or diabetes that ve:		Equipment		
Background characteristic	Percentage of facilities that offer services for diabetes ¹	Number of facilities	Guidelines for the diagnosis and management of diabetes	Trained staff ²	Glucometer	Adult weighing scale	Height board or stadiometer	Number of facilities that offer services for diabetes
Facility type Referral hospital General hospital Primary hospital Health centre Specialty/higher clinic Medium clinic Lower clinic Managing authority Public	97 100 100 87 100 100 95	2 7 15 170 7 83 54	70 69 50 52 19 58 34	47 54 29 16 3 15 0	100 98 95 79 45 91 10	90 78 83 72 100 95 89	77 62 73 58 47 56 37	2 7 15 149 7 83 52
Private Region Afar	98 96	147 6	49 39	10 25	60 69	93 90	51 60	144 5
Amhara Oromia Somali Benishangul Gumuz SNNP	100 93 97 92 79	79 136 13 4 48	61 50 33 49 35	20 5 18 31 10	74 67 68 74 67	87 74 94 100 82	54 48 53 78 57	79 126 12 3 37
Sidama Gambela Harari Addis Ababa Dire Dawa	86 82 96 100 100	13 6 1 30 3	41 24 39 62 57	17 16 48 34 44	72 39 78 95 85	72 74 91 99 73	63 48 61 73 76	11 5 1 30 3
Rural/urban Urban Rural National	98 87 93	182 156 338	56 42 50	17 12 15	79 61 72	84 80 82	58 49 55	178 136 314

Note: The indicators in this table are the staff, training, and equipment domains for assessing readiness to provide services for diabetes within the health facility assessment methodology proposed by WHO and USAID 2012.

1 Providers in the facility diagnose, prescribe treatment, or manage patients with diabetes.

² At least one interviewed provider of diabetes services reported receiving in-service training in diabetes services during the 24 months before the survey. The training must have involved structured sessions, and does not include individual instructions that a provider might have received during routine supervision.

Table 9.2 Diagnostic capacity and essential medicines for diabetes

Among facilities that offer services for diabetes, the percentages that indicated diagnostic capacity and essential medicines observed at the service site on the day of the survey, by background characteristics, Ethiopia SPA 2021–22

		Diagnostic capacit	y		Medic	ines		Number of
Background characteristic	Blood glucose ¹	Urine protein ²	Urine glucose ³	Metformin	Glibenclamide	Injectable insulin	Injectable glucose solution	facilities that offered services for diabetes
Facility type								
Referral hospital	100	100	97	83	90	90	47	2
General hospital	100	98	98	86	87	89	43	7
Primary hospital	94	89	88	86	89	74	29	15
Health centre	71	69	67	47	54	17	24	149
Specialty/higher clinic	45	67	67	3	4	3	3	7
Medium clinic	90	74	74	11	8	11	12	83
Lower clinic	10	9	9	2	2	2	5	52
Managing authority								
Public	74	71	70	49	56	24	26	169
Private	59	51	51	11	10	9	9	144
Region								
Afar	64	49	53	43	45	19	40	5
Amhara	71	59	59	33	36	18	21	79
Oromia	60	57	56	28	37	11	9	126
Somali	65	37	38	56	27	27	23	12
Benishangul Gumuz	66	79	79	17	28	27	51	3
SNNP	68	72	69	38	36	21	22	37
Sidama	66	64	63	23	26	18	33	11
Gambela	39	52	52	17	15	10	29	5
Harari	78	91	91	57	57	43	13	1
Addis Ababa	92	86	85	29	30	29	28	30
Dire Dawa	79	81	81	48	44	40	22	3
Rural/urban								
Urban	77	69	68	32	29	21	19	178
Rural	54	53	52	32	42	12	18	136
National	67	62	61	32	35	17	18	314

Note: The indicators presented in this table are the diagnostics, medicines and commodities domains for assessing readiness to provide services for diabetes within the health facility assessment methodology proposed by WHO and USAID 2012.

¹ Facility had a functioning glucometer and unexpired glucose test strips in the facility on the day of the survey.

² Facility had unexpired urine dipsticks for testing for urine protein available in the facility on the day of the survey.

³ Facility had unexpired urine dipsticks for testing for urine glucose available in the facility on the day of the survey.

Table 9.3 Guidelines, trained staff and equipment for cardiovascular diseases

Among all facilities, excluding health posts, which provide non-communicable disease (NCD) services, the percentages that offer services for cardiovascular diseases and, among facilities that offer services for cardiovascular diseases, the percentages with guidelines, at least one staff member recently trained on cardiovascular diseases, and the indicated equipment observed to be available at the service site on the day of the survey, by background characteristics, Ethiopia SPA 2021–22

	Percentage of		Percentage of fa services for condiseases to	ardiovascular		Equipment		Number of
Background characteristic	facilities that offer services for cardio- vascular diseases ¹	Number of facilities	Guidelines for diagnosis and management of cardiovascular diseases	Trained staff ²	Stethoscope	Blood pressure apparatus ³	Adult scale	facilities that offer services for cardio- vascular diseases
Facility type Referral hospital General hospital Primary hospital Health centre Specialty/higher clinic Medium clinic Lower clinic	100 99 100 96 78 92 84	2 7 15 170 7 83 54	61 66 47 49 23 62 22	45 51 26 17 4 20	97 96 98 94 100 100	97 95 88 90 100 100	87 78 82 72 100 95 93	2 7 15 163 5 76 46
Managing authority Public Private	96 89	191 147	49 47	18 15	94 100	90 99	73 94	184 130
Region Afar Amhara Oromia Somali Benishangul Gumuz SNNP Sidama Gambela Harari Addis Ababa Dire Dawa	96 93 97 92 100 86 88 56 92 96	6 79 136 13 4 48 13 6 1 30 3	40 59 42 26 55 35 42 35 36 79 55	28 17 9 23 32 13 34 8 32 35	100 100 97 96 98 90 84 100 100 99	96 98 94 93 96 85 85 96 100 97	92 86 75 95 100 79 73 63 86 99	5 73 132 12 4 41 11 3 1 29
Rural/urban Urban Rural National	94 92 93	182 156 338	52 43 48	21 11 16	96 98 97	94 93 94	84 78 82	171 143 314

Note: The indicators presented in this table are the staff, training, and equipment domains for assessing readiness to provide services for cardiovascular diseases within the health facility assessment methodology proposed by WHO and USAID 2012.

¹ Providers in the facility diagnose, prescribe treatment, or manage patients with cardiovascular diseases.

² At least one interviewed provider of cardiovascular diseases services reported receiving in-service training in cardiovascular diseases during the 24 months before the survey. The training must have involved structured sessions, and does not include individual instruction that a provider might have received during routine supervision.
³ Functioning digital BP machine or manual sphygmomanometer with stethoscope

Table 9.4 Availability of essential medicines and commodities for cardiovascular diseases

Among facilities that offer services for cardiovascular diseases, the percentages with essential medicines and commodities observed at the service site on the day of the survey, by background characteristics, Ethiopia SPA 2021–22

			e of facilities that at have the indic					Number of
Background characteristic	ACE inhibitors (enalapril)	Thiazide	Beta blockers (atenolol)	Calcium channel blockers (Amlodipine/ nifedipine)	Aspirin	Simvastatin/	Oxygen ¹	facilities that offer services for cardio- vascular diseases
·	(Chalaphii)	THICEIGC	(aterioloi)	micaipine)	7.брин	atorvastatiri	Охуден	discuses
Facility type Referral hospital General hospital Primary hospital Health centre Specialty/higher clinic Medium clinic Lower clinic	81 82 79 43 4 6	81 82 87 56 3 8	81 81 74 21 4 8 0	90 97 94 81 4 17 3	87 89 80 30 4 8	55 52 44 7 4 10	68 41 50 10 55 26 1	2 7 15 163 5 76 46
Managing authority Public Private	45 9	57 10	25 9	80 16	35 8	10 10	13 21	184 130
Region Afar Amhara Oromia Somali Benishangul Gumuz SNNP Sidama Gambela Harari Addis Ababa Dire Dawa	27 44 26 25 31 24 22 40 36 26 46	58 45 41 30 33 26 17 20 45 30 37	28 23 14 46 16 13 16 9 55 20	66 60 50 64 46 67 52 47 50 34	30 38 15 32 32 23 12 17 41 27 37	8 10 8 10 0 12 8 2 9 19	27 15 9 14 43 7 24 2 18 50 57	5 73 132 12 4 41 11 3 1 29 3
Rural/urban Urban Rural National	26 35 30	31 45 38	21 16 19	44 65 54	28 19 24	15 4 10	25 6 16	171 143 314

Note: The indicators presented in this table are the medicines and commodities domain for assessing readiness to provide services for cardiovascular diseases within the health facility assessment methodology proposed by WHO and USAID 2012.

¹ In cylinders or concentrators or an oxygen distribution system

Table 9.5 Guidelines, trained staff and equipment for chronic respiratory diseases

Among all facilities, excluding health posts, which provide non-communicable disease (NCD) services, the percentages that offer services for chronic respiratory diseases and, among the facilities that offer services for chronic respiratory diseases, the percentages with guidelines, at least one staff member recently trained on chronic respiratory diseases, and the indicated equipment observed to be available at the service site on the day of the survey, by background characteristics, Ethiopia SPA 2021–22

			Percentage of offer service respiratory dise			Equipment		
Background characteristic	Percentage of facilities that offer services for chronic respiratory diseases ¹	Number of facilities	Guidelines for diagnosis and management of chronic respiratory diseases	Trained staff ²	Stethoscope	Peak flow meter	Spacers for inhalers	Number of facilities that offer services for chronic respiratory diseases
Facility type Referral hospital General hospital Primary hospital Health centre Specialty/higher clinic	100 100 99 94 88	2 7 15 170 7	65 62 46 48 21	35 44 26 22 4	97 95 98 95 100	32 20 12 2	29 19 8 2 54	2 7 15 159 6
Medium clinic Lower clinic	97 86	83 54	56 25	11 6	100 100	8 1	6 1	80 47
Managing authority Public Private	94 93	191 147	47 45	22 10	95 100	3 6	3 7	180 136
Region Afar Amhara Oromia Somali Benishangul Gumuz SNNP Sidama Gambela Harari Addis Ababa Dire Dawa	92 98 92 92 82 92 95 77 88 97	6 79 136 13 4 48 13 6 1 30 3	30 54 43 21 55 34 42 25 43 72 57	14 21 10 41 32 15 28 20 24 24	100 100 97 96 98 93 85 99 100 99	1 3 4 5 11 7 0 10 12 2	0 3 4 5 5 1 9 0 14 21 8	5 77 125 12 3 44 12 4 1 30 3
Rural/urban Urban Rural	95 91	182 156	51 40	17 17	96 99	6 2	8 2	173 143
National	94	338	46	17	97	4	5	316

Note: The indicators presented in this table are the staff, training and equipment domains for assessing readiness to provide services for chronic respiratory diseases within the health facility assessment methodology proposed by WHO and USAID 2012.

Providers in the facility diagnose, prescribe treatment, or manage patients with chronic respiratory diseases.

At least one interviewed provider of service for chronic respiratory diseases reported receiving in-service training in chronic respiratory diseases during the 24 months before the survey. The training must have involved structured sessions and does not include individual instruction that a provider might have received during routine supervision.

Table 9.6 Availability of essential medicines and commodities for chronic respiratory diseases

Among facilities that offer services for chronic respiratory diseases, the percentages having the indicated essential medicines and commodities observed at the service site on the day of the survey, by background characteristics, Ethiopia SPA 2021–22

Percentage of facilities that offer services for chronic respiratory diseases that have the indicated medications and commodities							
Background characteristic	Salbutamol inhaler or tablets	Beclomethasone inhaler	Prednisolone tablets	Hydrocortisone injection	Injectable epinephrine	Oxygen ¹	_ chronic respiratory diseases
Facility type							
Referral hospital	90	74	87	71	94	68	2
General hospital	92	60	95	77	85	40	7
Primary hospital	96	57	93	77	89	50	15
Health centre	72	8	66	55	79	10	159
Specialty/higher clinic	5	2	4	4	3	59	6
Medium clinic	23	4	14	20	28	24	80
Lower clinic	3	0	1	5	27	1	47
Managing authority							
Public	74	13	68	57	80	13	180
Private	17	6	12	17	28	21	136
Region							
Afar	70	9	42	38	64	29	5
Amhara	57	13	55	39	60	16	77
Oromia	49	5	37	43	58	10	125
Somali	58	20	53	47	45	14	12
Benishangul Gumuz	50	11	62	30	46	52	3
SNNP	46	16	51	33	70	7	44
Sidama	34	8	45	29	43	20	12
Gambela	40	13	30	20	52	6	4
Harari	62	14	57	38	52	19	1
Addis Ababa	39	6	29	42	42	47	30
Dire Dawa	50	12	50	41	37	57	3
Rural/urban							
Urban	42	12	34	39	47	24	173
Rural	58	7	56	40	70	7	143
National	50	10	44	40	57	16	316

Note: The indicators presented in this table are the medicines and commodities domain for assessing readiness to provide services for chronic respiratory diseases within the health facility assessment methodology proposed by WHO and USAID 2012.

¹ In cylinders or concentrators or an oxygen distribution system

Table 9.7 Guidelines and trained staff for cancer diseases

Among all facilities, excluding health posts, which provide non-communicable disease (NCD) services, the percentages that offer services for cancer diseases and, among the facilities that offer services for cancer diseases, the percentages with guidelines, at least one staff member recently trained on cancer diseases, and the indicated equipment observed to be available in the facility on the day of the survey, by background characteristics, Ethiopia SPA 2021–22

			offer service	of facilities that es for cancer that have:	Equi	pment	
Background characteristic	Percentage of facilities that offer services for cancer diseases ¹	Number of facilities	Guidelines for diagnosis and management of cancer diseases	Trained staff ²	CT scan	Ultrasound system/ machine	Number of facilities that offer services for cancer diseases
Facility type Referral hospital General hospital Primary hospital Health centre Specialty/higher clinic Medium clinic Lower clinic	87 86 63 30 50 38 21	2 7 15 170 7 83 54	52 54 37 42 29 38 20	44 37 18 25 0 23	33 17 2 0 2 0	85 96 86 3 34 57 0	2 6 9 50 3 31 12
Managing authority Public Private	33 35	191 147	43 34	26 16	1 2	17 48	63 51
Region Afar Amhara Oromia Somali Benishangul Gumuz SNNP Sidama Gambela Harari Addis Ababa Dire Dawa	16 40 24 36 9 37 42 14 29 58 75	6 79 136 13 4 48 13 6 1 30 3	13 44 30 14 19 39 40 0 14 53 46	13 12 17 15 0 41 23 0 0 30 28	0 1 1 1 0 1 3 0 0 4	66 15 35 18 38 33 41 8 71 48 62	1 31 33 5 0 17 5 1 0
Rural/urban Urban Rural National	40 27 34	182 156 338	42 33 39	25 16 22	3 0 2	47 5 31	72 42 114

Note: The indicators presented in this table are the staff, training and equipment domains for assessing readiness to provide services for cancer diseases within the health facility assessment methodology proposed by WHO and USAID 2012.

¹ Providers in the facility diagnose, prescribe treatment, or manage patients with cancer diseases.

² The respondent reported that he/she or someone else in the facility had received in-service training in cancer diseases during the 24 months before the survey. The training must have involved structured sessions, and does not include individual instruction that a provider might have received during routine supervision.

Table 9.8 Guidelines and trained staff for mental, neurological and substance use disorders

Among all facilities, excluding health posts, which provide non-communicable disease (NCD) services, the percentages that offer services for mental, neurological and substance use disorders and, among the facilities that offer services for mental, neurological and substance use disorders, the percentages with guidelines, at least one staff member recently trained on mental, neurological and substance use disorders, by background characteristics, Ethiopia SPA 2021–22

		· · · · · · · · · · · · · · · · · · ·			
			Percentage of fa	cilities that offer	
			services for menta		
			that h		
	D		Guidelines for		Number of
	Percentage of				
	facilities that offer		diagnosis and		facilities that offer
	services for		management of		services for
	mental,		mental,		mental,
	neurological and		neurological and		neurological and
Background	substance use	Number of	substance use		substance use
characteristic	disorders ¹	facilities	disorders	Trained staff ²	disorders
Facility type					
	0.4	2	60	60	2
Referral hospital	94	2	69	69	2
General hospital	85	7	59	49	6
Primary hospital	79	15	42	25	12
Health centre	26	170	59	23	44
Specialty/higher clinic	13	7	0	0	1
Medium clinic	25	83	32	10	20
Lower clinic	5	54	0	0	3
Managing authority					
Public	31	191	58	29	60
Private	19	147	27	8	28
	10			Ü	20
Region					
Afar	4	6	100	100	0
Amhara	22	79	71	26	17
Oromia	23	136	33	10	31
Somali	23	13	54	24	3
Benishangul Gumuz	7	4	75	50	0
SNNP	41	48	55	21	20
Sidama	28	13	30	15	4
Gambela	5	6	40	20	0
Harari	33	1	63	75	0
Addis Ababa	38	30	44	45	11
Dire Dawa	34	3	58	52	1
		_			
Rural/urban					
Urban	30	182	52	25	54
Rural	22	156	42	17	34
National	26	338	48	22	88

Note: The indicators presented in this table are the staff, training and equipment domains for assessing readiness to provide services for mental illness within the health facility assessment methodology proposed by WHO and USAID 2012.

¹ Providers in the facility diagnose, prescribe treatment, or manage patients with mental, neurological and substance use disorders.

² The respondent reported that he/she or someone else in the facility had received in-service training in mental, neurological and

substance use disorders during the 24 months before the survey. The training must have involved structured sessions and does not include individual instruction that a provider might have received during routine supervision.

Table 9.9 Guidelines and trained staff for chronic renal diseases

Among all facilities, excluding health posts, which provide non-communicable disease (NCD)services, the percentages that offer services for chronic renal diseases and, among the facilities that offer services for chronic renal diseases, the percentages with guidelines, at least one staff member recently trained on chronic renal diseases, and the indicated equipment observed to be available in the facility on the day of the survey, by background characteristics, Ethiopia SPA 2021–22

			Percentage of facilities that offer services for mental illness services that have:		Equipment	
Background characteristic	Percentage of facilities that offer services for chronic renal diseases ¹	Number of facilities	Guidelines for diagnosis and management for chronic renal diseases		Blood chemistry analyser or renal function test	Number of facilities that offer services for chronic renal diseases
Facility type Referral hospital General hospital Primary hospital Health centre Specialty/higher clinic Medium clinic Lower clinic	100 98 86 52 99 67 35	2 7 15 170 7 83 54	94 97 55 54 60 52 37	65 52 22 20 2 15	97 90 62 10 67 57	2 7 13 89 7 56
Managing authority Public Private	56 58	191 147	55 53	23 12	17 51	108 85
Region Afar Amhara Oromia Somali Benishangul Gumuz SNNP Sidama Gambela Harari Addis Ababa Dire Dawa	62 70 46 78 22 48 61 31 50 80 90	6 79 136 13 4 48 13 6 1 30 3	24 64 29 42 100 52 46 38 42 104 81	3 22 2 41 37 24 22 23 33 33 33 22	28 21 23 33 63 34 34 36 67 75	3 55 63 10 1 23 8 2 1 24 3
Rural/urban Urban Rural	63 49	182 156	59 46	21 14	49 8	115 77
National	57	338	54	18	32	193

Note: The indicators presented in this table are the staff, training and equipment domains for assessing readiness to provide services for chronic renal diseases within the health facility assessment methodology proposed by WHO and USAID 2012.

1 Providers in the facility diagnose, prescribe treatment, or manage patients with chronic renal diseases.

² The respondent reported that he/she or someone else in the facility had received in-service training in chronic renal diseases during the 24 months before the survey. The training must have involved structured sessions, and does not include individual instruction that a provider might have received during routine supervision.

Key Findings

- More than three-fifths of facilities in Ethiopia, excluding health posts, offer any TB diagnostic, treatment, or followup services.
- Approximately three in four facilities, excluding health posts, have the capacity to stain sputum for TB diagnosis.
- Of all facilities that offer any TB services, treatment, or diagnosis, guidelines are available in two of three facilities, while four in ten facilities have at least one provider who received in-service training on TB services during the 24 months before the survey.
- Among facilities that offer any TB diagnostic, treatment, or follow-up services, almost nine in ten facilities have a system for diagnosing HIV in TB clients.

10.1 BACKGROUND

uberculosis (TB) is a communicable disease that is a major cause of poor health and one of the leading causes of death worldwide. Ethiopia is one of the 30 high burden countries (HBCs) for TB and TB/HIV in the world (Global tuberculosis report 2022). According to the 2022 Global Tuberculosis Report, the estimated TB, TB/HIV, multi-drug resistant/Rifampicin resistant tuberculosis (MDR/RR-TB) incidence in Ethiopia in 2021 was 119 cases, 6.2 cases and 1.5 cases per 100,000 of the population, respectively (Global tuberculosis report 2022). The Global Tuberculosis Report 2022 revealed that there is improvement in MDR/RR prevalence in Ethiopia, when compared with the 2017–19 Anti-Tuberculosis Drug Resistance Survey, which reported 1.08% resistance among newly diagnosed TB patients, 7.35% among previously diagnosed TB patients, and 1.71% of the overall prevalence of RR-TB (Anti-Tuberculosis Drug Resistance Survey in Ethiopia, 2017–19).

Efforts and resources in Ethiopia must address the remaining challenges and sustain achievements. To build upon the achievements of directly observed therapy for the treatment of TB and to address the remaining challenges, the End TB strategy was launched by WHO in 2015 to help achieve the Sustainable Development Goals (SDGs) or the End TB goal in 2035 (The End TB strategy 2015 to 2035). Ethiopia also adopted this strategy to achieve the national TB and TB/HIV targets (Tuberculosis Leprosy National Strategic Plan 2017– 2020 for Ethiopia).

This chapter provides an overview of services for TB in Ethiopian health facilities. The chapter highlights key aspects of TB-related client services, including the availability of diagnostic capacity, trained staff and medicines. The chapter includes:

- Availability of services: Section 10.2 examines the availability of TB services including diagnosis and management.
- **Service readiness:** Section 10.3 addresses the readiness of facilities to provide high quality TB services that include the availability of medicines and diagnostic capacity.

10.2 AVAILABILITY OF TUBERCULOSIS DIAGNOSIS AND MANAGEMENT SERVICES

10.2.1 Availability of Tuberculosis Diagnosis Services

Slightly more than three of five (64%) facilities, excluding health posts, in Ethiopia offer any TB diagnosis, treatment, or follow-up services, while 63% have any TB diagnostic services that use different methods such as clinical symptoms, sputum smear, x-ray, both sputum smear and x-ray, or molecular testing for the diagnosis of TB (**Table 10.1**).

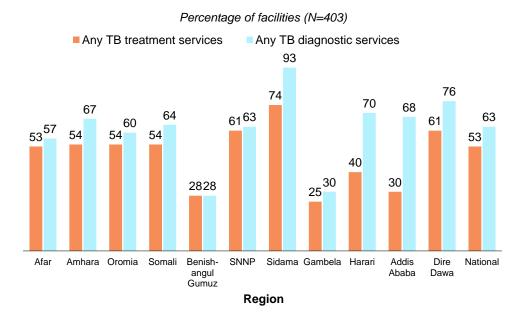
Percentage of facilities (N=403) ■TB treatment services TB diagnostic services 100 99 94 95 94 92 63 58 53 21 18 4 0 Speciality/ Medium National Referral General Primary Health Lower hospital hospital hospital centre higher clinic Clinic clinic Health facility type

Figure 10.1 Availability of any TB treatment service and of any TB diagnostic service by facility type

The availability of TB diagnostic services varied considerably by types of facilities with the highest in referral hospitals (100%) and lowest in the specialty/higher clinics (21%) (**Figure 10.1**). Facilities make a diagnosis of TB by using the following methods: sputum smear only, x-ray only, both sputum and x-ray, based on clinical symptoms only, or by molecular tests.

The TB diagnostic services varied across regions from 28% in the Benishangul Gumuz Region to 93% in the Sidama Region (**Figure 10.2**).

Figure 10.2 Availability of any TB treatment service and of any TB diagnostic service by region



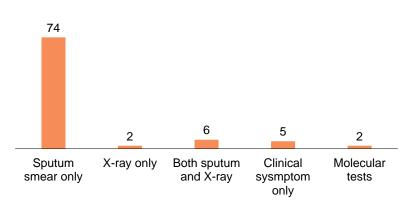
Among all health posts, 27% were offering any TB diagnostic and any treatment and/or treatment follow-up services; and 24% of health posts reported that they screen and refer their clients to other health facility for TB diagnosis. There was a disparity among regions on providing any TB diagnostic, treatment, or follow- up services by health posts with reported unavailability of such services in health posts in the Afar and Gambela regions, while 52% of health posts in Sidama region offered such services. Among all health posts that offered any TB services, only 11% had at least one provider were received in-service training on TB treatment during last 24 months prior to the survey (**Table 10.1b**).

Common Diagnostic Methods Used by Providers for PTB

Approximately three in four (74%) facilities, excluding health posts, have the capacity to stain sputum for the diagnosis of TB. Only 2% of lower clinics report having the capacity to stain sputum for TB diagnosis. According to providers, there is a disparity in sputum staining capacity among all health facilities with 83% of health centres performing staining, while only 22% of specialty/higher clinics able to perform staining (Figure 10.3). At the national level, only 2% of facilities were used for molecular tests that included Gene-Xpert, as claimed by providers with the most use at referral hospitals (25%) and the least use at the health centres (1%).

Figure 10.3 Common methods used for diagnosis of pulmonary TB among facilities, excluding health posts, Ethiopia SPA 2021–22

Percentage of facilities (N=403)



10.2.2 Availability of Tuberculosis Management Services

Tuberculosis Treatment and Availability of Medicines

Facilities report using one of the following treatment approaches: directly observing for two months and follow-up for 4 months, directly observing for six months, or treating clients while in the facility as an inpatient. TB treatment or follow-up service is available in half (53%) of all facilities, excluding health posts, with 95% and 14% availability in health centres and specialty/higher clinics, respectively (**Figure 10.2**). Government health facilities are more likely to offer treatment or follow-up service (93%) than the private facilities (11%). At the regional level, facilities in the Sidama (74%) and Dire Dawa (61%) regions are more likely to offer treatment and follow-up services than facilities in the Addis Ababa and Gambela regions (30% and 25%, respectively) (**Table 10.1**).

10.3 Readiness to Provide Quality Tuberculosis Services

10.3.1 Availability of Guidelines and Trained Staff for TB Services

Among facilities, excluding health posts, that offer any TB services, 68% have comprehensive guidelines for the diagnosis and treatment of TB. Government health facilities are more likely to have pulmonary tuberculosis (PTB) and multi-drug resistance (MDR) –TB treatment guidelines than private facilities. Availability of comprehensive guidelines for the diagnosis and treatment of TB varied across regions from 17% in Gambela to 60% in the Benishangul Gumuz Region. Among facilities that offered any TB services, four of every ten (43%) facilities report having at least one provider who received in-service training on TB during the 24 months before the survey. These in-service trainings included TB diagnosis, treatment, or management of HIV/TB co-infection, MDR-TB treatment, identification of the need for referral and TB infection control at health facility (**Table 10.1**).

10.3.2 Diagnostic Capability and Availability of Medicines for Treatment of Tuberculosis

Among facilities, excluding health posts, that offer TB diagnosis, treatment, or follow- up services, 74% have diagnostic capacity with TB smear microscopy, while only 7% of the facilities had actual TB diagnostic capacity with molecular tests such as GeneXpert (**Table 10.2**).

Among all health facilities, excluding health posts, that provide TB diagnosis, treatment, or follow-up services, 70% have all first-line TB medicines with the highest availability in primary hospitals (90%), and lack of availability in the lower clinics. The Ethiopia SPA 2021–22 only assessed the availability of first-line TB drugs in the survey. The availability of first-line TB medicine differs across regions with the highest in Benishangul Gumuz (100%) and lowest in Addis Ababa (31%) (**Table 10.2**). The most likely reason for the lower rate of availability of TB medicine in Addis Ababa could be inclusion of large share of private health facilities in ESPA 2021–22 surveyed from Addis Ababa city administration, but it is known fact that only lesser proportion of private health facilities are engaged to provide TB services with different capacities. Rural facilities (84%) had better availability of first-line TB treatment medicines than the urban facilities (56%).

Among hospitals that offer drug resistant tuberculosis treatment services, 83% of referral hospitals, 60% of general hospitals, and 80% of primary hospitals had levofloxacin, which is second-line treatment for TB. There was stock out of levofloxacin in the Afar, Somali, Benishangul Gumuz, Harari and Dire Dawa regions, while 100% availability of levofloxacin was observed in the Addis Ababa, Gambela and Sidama regions on the date of the facility survey (**Table 10.2a**).

Among all health facilities, excluding health posts, that provide TB diagnosis services, the availability of internal and external sputum smear quality control systems was 12% and 14%, respectively, while 39% have both internal and external quality control systems (**Table 10.2b**). Variation was observed in the

availability of both internal and external sputum smear quality control systems across regions with the lowest in Somali (6%) and highest in the Harari Region (52%); 45% of the public and 19% of the private health facilities were performing both internal and external sputum smear quality control activities (**Table 10.2b**).

Tuberculosis and HIV/AIDS Services

The availability of TB/HIV collaborative services was also assessed. Among facilities that offered any TB diagnostic, treatment, or follow-up services, 88% and 74% of the facilities had HIV diagnostic capacity and were diagnosing HIV among TB clients, respectively (**Table 10.2**).

LIST OF TABLES

•	Table 10.1	Availability of services, guidelines and trained staff for tuberculosis services
•	Table 10.1a	The most common method used for diagnosing pulmonary TB
•	Table 10.1b	Availability of services, guidelines and trained staff for tuberculosis services at
		health posts
•	Table 10.2	Diagnostic capacity and availability of medicines for tuberculosis treatment
•	Table 10.2a	Availability of medicines for second-line tuberculosis treatment
•	Table 10.2b	Availability of quality control system for tuberculosis diagnosis

Table 10.1 Availability of services, guidelines and trained staff for tuberculosis services

Among all facilities, excluding health posts, the percentages that offer any tuberculosis (TB) diagnostic services, any treatment, or follow-up services, and among facilities that offer any TB services, the percentages having TB guidelines and at least one staff member recently trained in TB services, by background characteristics, Ethiopia SPA 2021-22

		Percentage of fa any TB service	es that have		Number of			
-	Percenta Any TB	Any TB	Any TB diagnostic, treatment, or		guidelir	nes for: Diagnosis and		facilities that offer any TB diagnostic, treatment, or
Background characteristic	diagnostic services ¹	follow-up services ²	follow-up services	Number of facilities	Diagnosis and treatment of TB	treatment of MDR-TB	Trained staff ³	follow-up services
Facility type	400		400	_				
Referral hospital	100	91	100	2	72	69	59	2
General hospital	99	94	99	7	81	71	63	7
Primary hospital	97	92	98	15	64	44	58	15
Health centre	94	95	97	181	74	46	47	176
Specialty/higher clinic	21	14	21	7	23	8	19	2
Medium clinic	58	18	58	92	53	33	26	54
Lower clinic	4	0	4	97	12	3	5	4
Managing authority								
Public	93	93	96	205	74	47	47	196
Private	32	11	32	198	48	32	31	63
Region								
Afar	57	53	64	7	39	27	59	4
Amhara	67	54	67	95	73	49	38	63
Oromia	60	54	62	152	81	54	48	94
Somali	64	54	70	15	54	36	45	10
Benishangul Gumuz	28	28	28	7	92	60	65	2
SNNP	63	61	65	68	49	22	39	44
Sidama	93	74	94	13	47	26	33	12
Gambela	30	25	34	9	51	17	52	3
Harari	70	40	70	2	57	48	48	1
Addis Ababa	68	30	68	33	59	37	37	23
Dire Dawa	76	61	76	3	76	37	78	3
Rural/urban								
Urban	59	43	61	212	68	41	35	128
Rural	67	64	69	191	67	45	50	131
National	63	53	64	403	68	43	43	259

Note: The guidelines and trained staff indicators presented in this table are the staff and training domains for assessing readiness to provide TB services within the health facility assessment methodology proposed by WHO and USAID 2012. MDR-TB = multi-drug resistance tuberculosis

- Directly observe for 2 months and follow up for 4 months;
- · Directly observe for 6 months;
- Follow-up clients only after the first 2 months of direct observation elsewhere;
- Diagnose and treat clients while in the facility as inpatients, and then discharge elsewhere for follow-up;

¹ Facility reports that providers in the facility make a diagnosis of TB by using any of the following methods: sputum smear only, X-ray only, either sputum or X-ray, both sputum and X-ray, based on clinical symptoms only, sputum culture or molecular tests; or else the facility reports that they refer clients outside the facility for TB diagnosis, and a register was observed indicating clients who had been referred for TB diagnosis.

Facility reports that they follow one of the following TB treatment regimens or approaches:

Provide clients with the full treatment with no routine direct observation phase;
 Provide clients with the full treatment with no routine direct observation phase;
 Diagnose, prescribe, or provide medicines with no follow-up.
 At least one interviewed provider of any one of the following TB services reported receiving in-service training relevant to the particular TB service during the 24 months before the survey: TB diagnosis and treatment; management of HIV and TB co-infection; MDR-TB treatment, identification of need for referral; or TB infection control. The training must have involved structured sessions, and does not include individual instruction that a provider might have received during routine supervision

Table 10.1a The most common method used for diagnosing pulmonary TB

Among facilities, excluding health posts, that offered any TB services, the percentages of the most common methods used by providers of the facilities for diagnosing pulmonary TB, by background characteristics, Ethiopia SPA 2021–22

Background characteristic	Sputum smear only	X-ray only	Both sputum and x-ray	Clinical symptoms only	Molecular tests	Number of facilities that offer any TB diagnostic, treatment or follow-up services
	oniou. only	0,	and A ray	5,р.с		00111000
Facility type Referral hospital General hospital Primary hospital Health centre Specialty/higher clinic Medium clinic Lower clinic	22 27 52 83 22 65	3 3 2 0 0 9	41 47 25 1 74 11	0 0 0 5 4 1 89	25 12 8 1 0 0	2 7 15 176 2 54
	2	U	U	09	U	4
Managing authority Public Private	79 58	0 8	4 15	5 6	2	196 63
Region						
Afar Amhara Oromia Somali Benishangul Gumuz SNNP Sidama Gambela Harari Addis Ababa Dire Dawa	64 78 80 29 100 76 72 78 38 58	0 2 2 1 0 0 0 0 0 0 0	7 6 3 5 0 6 11 4 19 21	0 5 4 44 0 0 9 0 14 2 5	1 1 1 0 0 4 0 3 24 0 5	4 63 94 10 2 44 12 3 1 23 3
Rural/urban						
Urban Rural	69 79	4 0	12 1	2 8	2 1	128 131
National	74	2	6	5	2	259

Table 10.1b Availability of services, guidelines and trained staff for tuberculosis services at health posts

Among all health posts, the percentages that offer any tuberculosis (TB) diagnostic services or any treatment or follow-up services and, among facilities that offer any TB services, the percentages with TB guidelines and at least one staff member recently trained in TB services, by background characteristics, Ethiopia SPA 2021-22

						Percentage of health posts		
						that offer any		
						TB services		
	Doro	antaga of all b	nalth pasts that s	ffor:		with guidelines for:		Number of
	Perc	entage of all no	ealth posts that o			101:	-	health posts
Background characteristic	Screening and referral for TB diagnosis ¹	Any TB diagnostic services ²	Any TB treatment or follow-up services ³	Any TB diagnostic, treatment, or follow-up services	Number of facilities	TB infection control	Trained staff ⁴	that offer any TB diagnostic, treatment, or follow-up services
Facility type								
Health post	24	26	8	27	755	10	11	205
Managing authority								
Public	24	26	8	27	755	10	11	205
Region								
Afar	0	0	0	0	12	-	-	0
Amhara	9	12	6	15	155	20	0	23
Oromia	26	26	9	26	278	11	11	74
Somali	17	27	3	27	59	50	13	16
Benishangul Gumuz	20	20	0	20	16	0	0	3
SNNP	35	35	9	37	193	0	12	72
Sidama	34	45	24	52	32	0	20	16
Gambela	0	0	0	0	8	-	-	0
Harari	24	24	19	38	2	25	50	1
Dire Dawa	24	29	14	33	2	14	14	1
Rural/urban								
Urban	15	22	11	22	60	36	15	13
Rural	24	26	8	28	696	8	11	192
National	24	26	8	27	755	10	11	205

the facility for TB diagnosis, and a register was observed indicating clients who had been referred for TB diagnosis.

- Directly observe for 2 months and follow-up for 4 months;

- Directly observe for 6 months;
 Follow-up clients only after the first 2 months of direct observation elsewhere;
 Diagnose and treat clients while in the facility as inpatients, and then discharge elsewhere for follow-up;
- Provide clients with the full treatment with no routine direct observation phase;
- · Diagnose, prescribe, or provide medicines with no follow-up.

Note: The guidelines and trained staff indicators presented in this table are the staff and training domains for assessing readiness to provide TB services within the health facility assessment methodology proposed by WHO and USAID 2012.

¹ Facility reports that it refers clients outside the facility for TB diagnosis, and there is documentation on the day of the survey visit to support the contention.

² Facility reports that providers in the facility make a diagnosis of TB by using any of the following methods: sputum smear only, X-ray only, either sputum or X-ray, both sputum and X-ray, based on clinical symptoms only, sputum culture or molecular tests; or else the facility reports that they refer clients outside

³ Facility reports that they follow one of the following TB treatment regimens or approaches:

⁴ At least one interviewed provider of any one of the following TB services reported receiving in-service training relevant to the particular TB service during the 24 months before the survey: TB diagnosis and treatment; management of HIV and TB co-infection; MDR-TB treatment, identification of need for referral; or TB infection control. The training must have involved structured sessions, and does not include individual instruction that a provider might have received during routine supervision.

Table 10.2 Diagnostic capacity and availability of medicines for tuberculosis treatment

Among facilities, excluding health posts, that offer any tuberculosis (TB) diagnostic, treatment, or follow-up services, the percentages that have TB and HIV diagnostic capacity and medicines for TB treatment available in the facility on the day of the survey, by background characteristics, Ethiopia SPA 2021-22

		acilities that have th diagnostic capacity TB rapid diagnostic test	ne following TB	Percentage of fa	System for diagnosing HIV	Percentage of facilities that have the following medicines for treating TB	Number of facilities that offer any TB diagnostic, treatment, or
Background characteristic	TB smear microscopy ¹	(such as GeneExpert)	TB X-ray	HIV diagnostic capacity ²	among TB clients ³	treatment for TB ⁴	follow-up services
Facility type							
Referral hospital	81	63	38	100	94	88	2
General hospital	92	47	51	99	94	93	7
Primary hospital	81	29	29	99	90	91	15
Health centre	62	5	0	98	89	94	176
Specialty/higher clinic	34	0	74	78	16	8	2
Medium clinic	78	0	16	55	24	13	54
Lower clinic	5	5	0	18	15	3	4
Managing authority							
Public	63	9	3	98	90	94	196
Private	75	1	19	56	26	17	63
Region							
Afar	56	3	1	100	46	87	4
Amhara	74	7	8	84	79	73	63
Oromia	68	9	5	89	75	81	94
Somali	29	10	4	92	58	71	10
Benishangul Gumuz	73	25	0	100	84	100	2
SNNP	65	5	7	100	86	91	44
Sidama	59	8	9	91	80	78	12
Gambela	40	4	4	100	73	59	3
Harari	71	10	14	62	62	57	1
Addis Ababa	63	3	18	65	46	31	23
Dire Dawa	50	12	28	93	81	66	3
Rural/urban							
Urban	76	9	13	80	64	62	128
Rural	56	6	1	95	84	89	131
National	66	7	7	88	74	75	259

Note: The indicators presented in this table are the diagnostics, medicines and commodities domains for assessing readiness to provide services for TB within the health facility assessment methodology proposed by WHO and USAID 2012.

¹ Functioning microscope slides and all stains for Ziehl-Neelsen test (carbol-fuchsin, acid alcohol (3% concentration) and methyl blue) were available in

the facility on the day of the survey visit.

² Solid or liquid culture medium, such as MGIT 960

³ HIV rapid diagnostic test kits available, ELISA with reader, incubator and specific assay, dynabeads with vortex mixer or western blot

⁴ Four-drug fixed-dose combination (4FDC) available, or else isoniazid, rifampicin adult tabs available, or isoniazid, rifampicin (RH) available to provide first-line treatment

Table 10.2a Availability of medicines for second-line tuberculosis treatment

Among hospitals that offer drug resistant tuberculosis treatment services, the percentages that have medicines for drug resistant TB treatment in the facility on the day of the survey, by background characteristics, Ethiopia SPA 2021–22

Background characteristic	Levofloxacin (Second-line treatment for TB) ¹	Number of facilities that offer any drug resistant TB treatment services
Hospital type (TIC) ²		
Referral hospital	83	1
General hospital	60	2
Primary hospital	80	0
Region		
Afar	0	0
Amhara	92	1
Oromia	62	1
Somali	0	0
Benishangul Gumuz	0	0
SNNP	78	1
Sidama	100	0
Gambela	100	0
Harari	0	0
Addis Ababa	100	0
Dire Dawa	0	0
Rural/urban		
Urban	67	3
Rural	67	0
National	67	3

¹ Levofloxacin is a second-line TB treatment medicine for the current ESPA 2021–

<sup>22.

&</sup>lt;sup>2</sup> TIC stands for TB Treatment Initiating Centre for Drug Resistant TB in Ethiopia. There are 55 public hospitals distributed across regions in the country.

Table 10.2b Availability of quality control system for tuberculosis diagnostic

Among all facilities that offer any tuberculosis (TB) diagnostic, treatment, or follow-up services, the percentages that have internal, external or both quality control systems of sputum smear, by background characteristics, Ethiopia SPA 2021–22

	Percentage of	Number of facilities that offer		
	Availability of	Availability of	Availability of	any TB
	quality control	quality control	quality control	diagnostic,
Background		system of sputum		treatment, or
characteristic	smear: IQ	smear: EQ	smear: Both	follow-up services
Facility type				
Referral hospital	13	6	78	2
General hospital	19	12	62	7
Primary hospital	14	6	69	15
Health centre	9	16	42	176
Specialty/higher clinic	15	12	66	2
Medium clinic	18	8	17	54
Lower clinic	2	0	5	4
Managing authority				
Public	10	15	45	196
Private	18	8	19	63
Region				
Afar	3	10	51	4
Amhara	17	8	45	63
Oromia	11	18	38	94
Somali	25	0	6	10
Benishangul Gumuz	6	19	35	2
SNNP	5	22	42	44
Sidama	11	3	43	12
Gambela	10	8	25	3
Harari	0	10	52	1
Addis Ababa	9	5	27	23
Dire Dawa	2	24	51	3
Rural/urban				
Urban	13	9	43	128
Rural	10	18	34	131
National	12	14	39	259

Key Findings

- Seventy percent of surveyed health facilities reported that they provided malaria diagnosis or treatment, which is almost universal in all types of hospitals.
- Seventy-five percent of health facilities that reported malaria diagnostic or treatment services had either RDT or microscopic malaria diagnostic capacity. This capacity is expected to be universal at hospital levels, although it was observed in only 84% of referral hospitals.
- Sixty percent of health facilities that reported malaria diagnostic or treatment services had malaria-related guidelines/job aids, while the proportion of health facilities with at least one clinical provider of malaria services trained on malaria diagnosis or treatment in the two years before the survey was only 35%.
- Sixty-one percent of the facilities had ACT anti-malaria medication, but only 15% had injectable artesunate, which are the first-line anti-malarial drugs for uncomplicated and complicated *P. falciparum* malaria treatment in Ethiopia.
- Fifty-four percent of health facilities that offer curative care for sick children had either RDT or microscopy diagnostic capacity, compared with 75% of health facilities that reported malaria diagnostic or treatment services with either RDT or microscopy diagnostic capacity.
- There was availability of non-expired, first-line antimalarial drugs in 84% of health facilities that offer curative care for sick children.
- Among the sick children whose consultations were observed, 3% were diagnosed with malaria, 4% with fever, and 7% with malaria or fever; of those, ACT was prescribed or provided for 67%, 2%, and 29% of sick children diagnosed with malaria, fever, and malaria or fever, respectively.

11.1 BACKGROUND

alaria remains one of the significant public health challenges in Ethiopia. According to the National Malaria Strategic Plan (NMSP), 75% of the land mass is malarious, and the proportion of the population at risk of malaria is about 60%, with 54 woredas as having high transmission, chiefly at altitudes below 2,000 meters. Most malaria cases are due to *P. falciparum* (70%) and *P. vivax* (30%), with *P. ovale* being reported rarely.

Given the burden, attempts have been made to prevent and control the disease in a coordinated manner since 1959. Malaria control initiatives have been on track. Between 2015 and 2019, malaria deaths dropped from 3.6 to 0.3 per 100,000 among at-risk populations. Malaria cases have dropped from 5.2 million in 2015 to 1.6 million in 2019/20 (HSTP II). Motivated by these gains, the Ministry of Health, with its partners, launched a subnational elimination program in 239 districts in 2017 and scaled up to 565

districts in 2021. The current national malaria elimination strategy (NSP 2021–2025) aims to reduce malaria cases and deaths by 50% from the baseline of 2020 and to eliminate malaria from 565 woredas. The country envisions nationwide malaria elimination by 2030.

Malaria vector control, diagnosis and treatment are among the major malaria elimination strategies. Campaign-based distribution of insecticide-treated nets (ITNs) and targeted in-door residual spray (IRS) are vital strategies for malaria prevention, control and elimination in Ethiopia. Prompt and accurate clinical diagnosis is made for all suspected malaria cases by using microscopy or rapid diagnostic tests (RDTs). Microscopy is performed in health centres and hospitals, while RDTs are performed at health posts.

One of the artemisinin-based combination therapies (ACTs), artemether lumefantrine (AL), is the first-line drug of choice for the treatment of uncomplicated *P. falciparum* malaria, as well as mixed infections due to both *P. falciparum* and *P. vivax*. Quinine is used as the first-line treatment for pregnant women during their first trimester (Standard treatment guideline for general hospitals in Ethiopia 2020) and as an alternative parenteral treatment when parenteral artesunate and artemether are not available for severe malaria (MoH 2022). Chloroquine is used for the treatment of *P. vivax*. A radical cure with primaquine is also recommended for patients with *P. vivax*. Dihydroartemisinin piperaquine (DP) is used as the second-line treatment. At a health post, children younger than age six with severe malaria are given rectal artesunate as a pre-referral treatment (MoH 2022).

The national malaria guidelines, Malaria Laboratory Diagnosis and Clinical Case Management Quality Assurance Manual for Malaria Elimination in Ethiopia, and the manual for the laboratory diagnosis of malaria are among the malaria guidelines prepared by the MoH. The national algorithms of the Integrated Management of Neonatal and Childhood Illness (IMNCI), the Integrated Community Case Management (iCCM) and the Ethiopian Primary Health Care Guidelines (EPHCG) can also be employed for the management of sick individuals who present with fever.

This chapter explores the key issues in providing quality malaria prevention, diagnosis and treatment services in Ethiopia; service availability and readiness at health facilities that provide malaria diagnosis and treatment; and facilities that offer curative care services for sick children.

11.2 AVAILABILITY OF MALARIA SERVICES

Availability of malaria diagnosis or treatment services was assessed based on self-reporting by the health facilities (**Table 11.1**)

Seventy-percent of facilities reported offering malaria diagnosis or treatment services. The findings revealed that malaria services are universally available in specialty/higher clinics and in almost all types of hospitals. A relatively low proportion (62%) of health posts reported malaria diagnosis and treatment services, fewer public health facilities (69%) compared with private health facilities (74%), fewer rural health facilities (67%) compared with urban health facilities (79%), and fewer health facilities in Oromia (58%) and SNNPR (61%) among the regions that need due attention.

11.3 READINESS TO PROVIDE QUALITY MALARIA SERVICES

11.3.1 Malaria Treatment and/or Diagnosis Guidelines and Training for Providers

The availability of guidelines for the diagnosis or treatment of malaria was assessed based on either a malaria-specific national guideline or as part of another standard guideline. The training status of malaria health service providers was assessed based on any in-service training, training updates, or refresher training (**Table 11.1**).

Among all facilities that reported providing malaria diagnosis or treatment services, 60% had guidelines for the diagnosis or treatment of malaria. A relatively low proportion of health facilities (44%) in the

Gambela Region had guidelines despite being one of the regions in Ethiopia with the highest populations at risk for malaria.

Among facilities reported to offer malaria diagnosis or treatment services, 35% had at least one clinical provider of malaria services who reported receiving training in malaria diagnosis or treatment during the 24 months before the survey. Only 12%, 28%, 30% and 32% of health facilities in the Addis Ababa, SNNPR, Oromia and Gambela regions, respectively, had at least one trained clinical provider for malaria services.

11.3.2 Malaria Diagnostic Capacity

Overall, 75% of health facilities had the capacity for diagnosis of malaria with either RDT or microscopic tests. Although this capacity is expected to be universal at hospital levels, only 84% of referral hospitals had the capacity, which was less than other hospital types and health centres. Seventy-eight percent of public health facilities had malaria diagnostic capacity using either RDT or microscopic diagnosis, while only 62% of private health facilities had that malaria diagnostic capacity (**Table 11.1**).

11.3.3 Malaria Medicines and Commodities

Appropriate medicines to treat fever and malaria should be available at all facilities that provide malaria services. **Table 11.2** provides information on the availability of first line anti-malarial approaches, which are paracetamol for the treatment of treating fever and ITN for vector control.

Among all facilities that provide malarial diagnosis or treatment services, 61% had ACT anti-malarial medicine, which was 78% and 81% for the general and primary hospitals, respectively. Despite being the regions with the highest population at risk for malaria, only 54% of health facilities in the Gambela and Dire Dawa regions had first-line ACT anti-malarial medicine.

Only 15% and 4% of health facilities that provide malaria diagnosis or treatment services had injectable artesunate and injectable quinine, respectively, while 39% of health facilities had chloroquine tablets or syrup.

Nationally, 19% of health facilities and 20% health posts had ITN or vouchers for ITNs in the facility for distribution to clients.

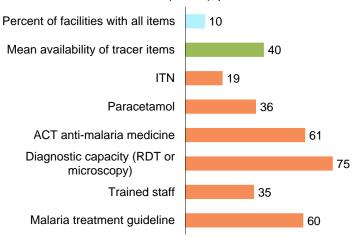
11.3.4 Malaria Service Readiness Index

The malaria service readiness index was measured by the availability of six tracer items: malaria treatment guidelines, trained staff, RDT or microscopy diagnostic capacity, ACT anti-malaria medicine, paracetamol and ITN. The full readiness index is the percentage of facilities with all items and mean availability of the tracer items (**Figure 11.1**).

Only 10% of the health facilities reported offer malaria diagnosis or treatment services that had all tracer items. On average, only 40% (2.4 items) of all the tracer items were available in each health facility.

Figure 11.1 Percentage of facilities that have tracer items for malaria services

Among facilities offering malaria diagnosis and/or treatment services (N=806), percent that have:



Diagnostic capacity was the most available tracer item.

11.4 MALARIA SERVICES IN FACILITIES THAT OFFER CURATIVE CARE SERVICES FOR SICK CHILDREN

Since under-5 children are the group most vulnerable to malaria, it is important for health services that serve sick children to be able to diagnose and treat malaria. The availability, readiness and service practices for facilities that offer curative services for sick children are discussed below.

11.4.1 Malaria Diagnostic Capacity for Curative Services for Sick Children

The survey assessed the availability of the malaria diagnostic capacity or readiness on various variables among facilities that offer curative care for sick children (**Table 11.3**).

Among health facilities that offer curative care services for sick children, 12% had malaria diagnostic capacity¹ on the day of the survey; 11% of referral hospitals had less diagnostic capacity than the other types of hospitals, health centres and specialty/higher clinics.

Forty-eight percent and 54% of health facilities that reported offering curative care services for sick children had unexpired malaria RDT kit availability and either RDT or microscopy, respectively. This percentage is lower than the malaria RDT kit (66%) and either RDT or microscopy (75%) among health facilities which reported malaria diagnostic or treatment services (**Table 11.1**). In contrast, 47% of health posts that reported offering curative care services for sick children had the malaria RDT kit, which is lower than health posts (74%) (**Table 11.1**).

11.4.2 Malaria Treatment Guidelines, Medicines and Trained Personnel for Curative Services for Sick Children

The survey assessed the readiness of health facilities that reported offering curative services for sick children in terms of guidelines, medicines and trained personnel (**Table 11.4**). Among facilities that offer curative care for sick children, 44% had malaria treatment guidelines. Only 21% of the health facilities in

¹ Facility had unexpired malaria RDT kits or a functioning microscope with relevant stains and glass slides, staff member recently trained in either RDT or microscopy, and malaria RDT protocol available in the facility.

the Gambela Region that reported offering curative care services for sick children had at least one trained personnel on malaria diagnosis or treatment in the 24 months before the survey. This region has the highest malaria at-risk population.

Forty-one percent of health posts that offer curative services for sick children had treatment guidelines, which is less than most other types of public health facilities. Only 32% of health posts that offer curative care services for sick children had malaria RDT protocols, which is less than health centres, as well as the primary and general hospitals.

Among facilities that offer curative care for sick children, 84% had first line anti-malarial medicines, which are universally available in the health centres and all types of hospitals.

There was regional variation in the availability of first line antimalarial medicines among facilities that offer curative services for sick children. Only 74% percent of health facilities that offer curative services for sick children in Gambela Region had first line anti-malarial medicines, which is the lowest among all regions in Ethiopia.

Only 24% of these facilities reported having personnel who received training in malaria diagnosis or treatment in the 24 months before the survey, which is less when compared to 35% of health facilities that offered malaria diagnosis and/or treatment services (**Table 11.1**).

The availability of first line anti-malarial medicines in health facilities that reported offering curative services for sick children (84%) is better than the availability in health facilities that reported malaria diagnostic or treatment services (61%). However, the availability of treatment guidelines and trained personnel in health facilities that reported offering curative services for sick children is lower than the availability in health facilities that reported having malaria diagnostic or treatment services.

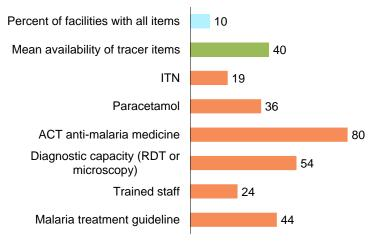
11.4.3 Malaria Service Readiness Index for Facilities Offering Curative Care for Sick Children

The malaria service readiness index was measured for facilities that offer curative care for sick children based on the availability of six tracer items: malaria diagnostic capacity (RDT or microscopy), a staff member recently trained in malaria diagnosis or treatment; malaria treatment guidelines; first-line medicine, ITN and paracetamol (Figure 11.2).

Only 10% of the health facilities reported to offer curative services for sick children had all tracer items for malaria diagnosis or treatment services. On average, only 40% (2.4 items) of all the tracer items

Figure 11.2 Percentage of facilities that have tracer items for malaria services

Among facilities offering curative care for sick children (N=1,043), percent that have:



were available in each health facility. At 80%, ACT anti-malaria medicine was among the most available of the tracer items.

11.4.4 Malaria Diagnosis and Treatment Service Practices in Children

The SPA survey included the observation of client-provider interactions during sick child consultations and examinations using observation/clinical assessment tools to assess the extent to which health providers adhere to established standards of care, which are a measure of service quality (**Table 11.5**).

Among the sick children whose consultations were observed, 3% were diagnosed with malaria, 4% with fever, and 7% with malaria or fever, while ACT was prescribed or provided for 67%, 2% and 29% of sick children diagnosed for malaria, fever, and malaria or fever, respectively.

Eighty-seven percent of health posts prescribed or provided ACT for sick children diagnosed with malaria, whereas only 48% of referral hospitals prescribed or provided ACT for sick children diagnosed for malaria. Private health facilities were better at prescribing or providing ACT than the public facilities; and in Somali Region, only 44% the facilities prescribed or provided ACT for sick children diagnosed with malaria.

LIST OF TABLES

•	Table 11.1	Availability of malaria services and availability of guidelines, trained staff and
		diagnostic capacity in facilities offering malaria services
•	Table 11.2	Availability of malaria medicines and commodities in facilities that offer malaria services
•	Table 11.3	Malaria diagnostic capacity in facilities that offer curative care for sick children
•	Table 11.4	Malaria treatment in facilities that offer curative care for sick children
•	Table 11.5	Treatment of malaria in children

Table 11.1 Availability of malaria services and availability of guidelines, trained staff and diagnostic capacity in facilities that offer malaria services

Among all facilities, the percentages that offer malaria diagnosis and/or treatment services and, among facilities that offer malaria diagnosis and/or treatment services, the percentages that have guidelines, trained staff and diagnostic capacity to support the provision of quality service for malaria, by background characteristics, Ethiopia SPA 2021–22

	Percentage of all		Guidelines	Trained staff		Diagnostics		Number of
Background characteristic	facilities that offer malaria diagnosis and/or treatment services ¹	Number of facilities	Guidelines for diagnosis and/or treatment of malaria	Staff trained in malaria diagnosis and/or treatment ²			Any malaria diagnostics ⁵	facilities that offer malaria diagnosis and/or treatment services
Facility type								
Referral hospital	100	2	69	34	34	78	84	2
General hospital	99	7	70	43	41	83	91	7
Primary hospital	100	15	56	33	43	77	86	15
Health centre	94	181	68	50	71	54	88	170
Health post	62	755	62	36	74	0	74	466
Specialty/higher clinic	100	7	17	34	20	52	53	7
Medium clinic	91	92	59	16	42	60	77	85
Lower clinic	56	97	28	10	37	4	37	54
Managing authority								
Public	69	960	64	40	72	16	78	659
Private	74	198	46	16	39	41	62	147
Region								
Afar	94	19	58	59	64	22	80	18
Amhara	83	250	71	42	66	19	74	208
Oromia	58	430	52	30	56	24	67	248
Somali	81	74	56	49	71	6	72	60
Benishangul Gumuz	94	23	82	52	83	14	87	21
SNNP	61	261	64	28	78	20	86	159
Sidama	83	44	53	42	66	20	72	37
Gambela	95	17	44	32	78	8	78	16
Harari	77	4	58	61	39	32	52	3
Addis Ababa	96	33	62	12	62	53	85	32
Dire Dawa	95	5	51	60	57	33	71	5
Urban/rural								
Urban	79	271	61	28	46	48	70	214
Rural	67	887	60	38	73	11	77	592
National	70	1,158	60	35	66	21	75	806

Note: The indicators presented in this table are the staff training, and diagnostic domains for assessing readiness to provide services for malaria within the health facility

assessment methodology proposed by WHO and USAID 2012.

This is based on facilities self-reporting that they offer malaria diagnosis or treatment services. Facilities that offer curative care for sick children where providers of sick child services were found on the day of the survey to be making the diagnosis of malaria or offering treatment for malaria were counted as offering malaria diagnosis and/or treatment services.

² Facility has at least one interviewed provider of malaria services who reports receiving in-service training on malaria diagnosis and/or treatment during the 24 months before the survey. The training must have involved structured sessions and does not include individual instruction that a provider might have received during routine supervision.

³ Facility had unexpired malaria rapid diagnostic test kit available somewhere in the facility.

⁴ Facility had a functioning microscope with glass slides and relevant stains for malaria microscopy available somewhere in the facility.
⁵ Facility had either malaria RDT capacity or malaria microscopy capacity.

Table 11.2 Availability of malaria medicines and commodities in facilities that offer malaria services

Among facilities that offer malaria diagnosis and/or treatment services, the percentages that have malaria medicines, paracetamol and insecticide-treated bed nets (ITN) available in the facility on the day of the survey, by background characteristics, Ethiopia SPA 2021–22

	Antimalarial medicines									Other medicines and commodities	
Background characteristic	First-line ACT anti- malarial medicine	Oral artesunate mono- therapy	Injectable artesunate	Rectal artesunate	Oral quinine	Injectable quinine	Chloro- quine ¹	Other anti- malarial medicine	Paraceta- mol tablet	ITN ²	malaria diagnosis and/or treatment services
Facility type Referral hospital General hospital Primary hospital Health centre Health post Specialty/higher clinic Medium clinic	91 78 81 88 63 3	88 71 78 83 56 2 11	72 56 72 49 4	34 24 26 32 8	34 18 24 30 9	16 12 9 11 2	81 65 70 78 32 2 8	38 30 39 31 10 2	66 80 65 64 27 6	28 22 19 24 20 0 9	2 7 15 170 466 7 85
Lower clinic Managing authority Public Private	24 70 18	23 64 17	4 18 5	4 15 2	4 15 2	3 5 1	16 45 12	3 16 3	40 37 31	10 21 8	54 659 147
Region Afar Amhara Oromia Somali Benishangul Gumuz SNNP	84 63 53 72 73 71	73 56 49 71 73 62	16 21 11 22 15	18 17 7 20 24 14	20 15 9 37 10	3 4 2 19 1 5	48 49 30 41 27 46	13 17 6 19 45 16	48 39 30 69 57 28	31 23 14 40 19	18 208 248 60 21 159
Sidama Gambela Harari Addis Ababa Dire Dawa	52 54 62 23 54	51 47 60 23 50	9 15 17 12 20	5 11 7 0 6	8 5 7 5 19	0 1 4 0 5	39 22 38 15 45	21 14 9 3 7	19 55 52 24 57	4 11 34 10 35	37 16 3 32 5
Urban/rural Urban Rural National	45 66 61	37 62 55	21 13 15	10 13 12	12 13 13	4 4 4	36 40 39	16 13 14	36 36 36	14 20 19	214 592 806

Note: The indicators for first-line anti-malaria medicines, paracetamol and ITNs presented in this table correspond to the medicines and commodities domains for assessing readiness to provide services for malaria within the health facility assessment methodology proposed by WHO and USAID 2012.

ACT = artemisinin combination therapy

1 Facility had non-expired chloroquine tablets or syrup for treatment of malaria.

2 Facility had ITNs or vouchers for ITNs available in the facility for distribution to clients.

Table 11.3 Malaria diagnostic capacity in facilities that offer curative care for sick children

Among facilities that offer curative care for sick children, the percentages having malaria diagnostics capacity on the day of the survey, by background characteristics, Ethiopia SPA 2021–22

	Malaria diagnostics Personnel trained in:				l in:	Percentage of offer curative children ar	Number of facilities that offer curative		
Background			Either RDT or			Either RDT or	Malaria RDT	Diagnostic	care for sick
characteristic	Malaria RDT1	Microscopy ²	microscopy	RDT ³	Microscopy ⁴	microscopy	protocol ⁵	capacity ⁶	children
Facility type									
Referral hospital	29	82	86	11	14	14	21	11	2
General hospital	40	82	91	19	24	26	34	22	7
Primary hospital	43	77	85	12	17	17	36	14	15
Health centre	67	51	83	30	32	34	49	26	179
Health post	47	0	47	25	25	26	32	11	665
Specialty/higher clinic	25	51	52	16	43	43	4	43	5
Medium clinic	40	65	78	7	8	8	26	4	71
Lower clinic	21	1	21	1	2	3	8	1	90
Managing authority									
Public	51	12	55	25	26	28	35	14	862
Private	30	32	48	4	6	7	17	4	173
Region									
Afar	64	21	79	48	48	49	29	26	18
Amhara	52	18	61	30	31	32	44	18	208
Oromia	36	15	43	14	15	15	20	7	381
Somali	59	5	60	36	36	39	46	16	67
Benishangul Gumuz	79	14	83	45	41	45	68	45	22
SNNP	49	12	54	19	22	24	35	12	249
Sidama	55	16	59	30	32	32	22	13	44
Gambela	79	8	79	17	16	21	44	10	15
Harari	36	28	46	53	53	53	37	13	3
Addis Ababa	65	71	95	9	12	12	48	10	21
Dire Dawa	58	30	70	39	35	39	40	16	4
Urban/rural									
Urban	36	39	55	17	18	18	24	8	243
Rural	51	8	54	24	25	26	35	14	792
National	48	15	54	22	23	24	32	12	1,034

Note: See Chapter 4 (Table 4.1) for information on the proportion of all facilities that offer curative care for sick children.

¹ Facility had unexpired malaria rapid diagnostic test (RDT) kit available somewhere in the facility.

² Facility had a functioning microscope with glass slides and relevant stains for malaria microscopy available somewhere in the facility.

³ Facility had at least one interviewed provider of child curative care services who reports receiving in-service training on malaria RDT during the 24 months before the survey. The training must have involved structured sessions, and does not include individual instruction that a provider might have received during routine supervision.

4 Facility had at least one interviewed provider of child curative care services who reports receiving in-service training on malaria microscopy during the 24 months

before the survey. The training must have involved structured sessions, and does not include individual instruction that a provider might have received during routine

Facility had unexpired malaria RDT kits or a functioning microscope with relevant stains and glass slides, staff member recently trained in either RDT or microscopy, and malaria RDT protocol available in the facility.

Table 11.4 Malaria treatment in facilities that offer curative care for sick children

Among facilities that offer curative care for sick children, the percentages that indicated items for the provision of malaria services available on the day of the survey, and malaria service readiness index, by background characteristics, Ethiopia SPA 2021-22

		of facilities that sick children th	Malaria	Number of facilities that	
Background characteristic	Malaria treatment guidelines	First line treatment medicine ¹	Trained personnel ²	service readiness index ³	offer curative care for sick children
Facility type					
Referral hospital	71	100	14	11	2
General hospital	71	100	26	15	7
Primary hospital	56	100	17	10	15
Health centre	64	100	35	21	179
Health post	41	89	26	8	665
Specialty/higher clinic	21	7	43	0	5
Medium clinic	59	49	8	0	71
Lower clinic	15	42	3	1	90
Managing authority					
Public	46	92	28	11	862
Private	35	46	7	1	173
Region					
Afar	57	88	49	20	18
Amhara	60	83	33	15	208
Oromia	34	83	15	5	381
Somali	49	95	39	12	67
Benishangul Gumuz	78	77	45	45	22
SNNP	40	84	24	5	249
Sidama	44	88	32	9	44
Gambela	45	74	21	8	15
Harari	50	83	53	8	3
Addis Ababa	76	84	12	6	21
Dire Dawa	50	76	39	12	4
Urban/rural					
Urban	51	72	18	6	243
Rural	42	88	26	10	792
National	44	84	24	9	1,034

¹ Artemisinin combination therapy or chloroquine tablets or chloroquine syrup
² At least one interviewed provider of child curative care services reports receiving in-service training in malaria diagnosis or treatment during the 24 months before the survey. The training must have involved structured sessions, and does not include individual instruction that a provider might have received during routine

³ Facilities having malaria diagnostic capacity (unexpired malaria rapid diagnostic test (RDT) kits or a functioning microscope with relevant stains and glass slides, staff member recently trained in either RDT or microscopy, and malaria RDT protocol available in facility), malaria treatment guidelines, first-line medicine, as well as personnel recently trained in malaria diagnosis and/or treatment available

Table 11.5 Treatment of malaria in children

Among sick children whose consultations were observed, the percentages diagnosed as having malaria, fever, or both and, among sick children who were diagnosed as having malaria, fever, or both, the percentages for whom artemisinin combination therapy (ACT) was either prescribed or provided, by background characteristics, Ethiopia SPA 2021–22

Background		observed si e diagnosed		Total number of observed sick	Percentage of sick children diagnosed as having malaria for whom ACT was prescribed	Number of sick children diagnosed as having	Percentage of sick children diagnosed as having fever for whom ACT was prescribed	Number of sick children diagnosed as having	Percentage of sick children diagnosed as having malaria or fever for whom ACT was prescribed	Number of sick children diagnosed as having malaria ¹ or
characteristic	Malaria ¹	Fever	or fever	children	or provided	malaria ¹	or provided	fever	or provided	fever
Facility type Referral hospital General hospital Primary hospital Health centre Health post Specialty/higher clinic Medium clinic Lower clinic	2 1 5 3 3 0 2 6	2 4 2 4 8 0 4	4 5 6 7 10 0 6	59 112 208 2,100 385 49 447 382	48 76 69 57 87 - 43 93	1 1 10 59 10 0 9	0 4 13 3 0 - 0	1 4 4 80 29 0 17	20 19 52 25 22 - 15 56	2 5 13 137 40 0 26 40
Managing authority Public Private	3 4	4 4	7 7	2,810 932	62 79	81 34	2 0	117 34	26 40	195 68
Region Afar Amhara Oromia Somali Benishangul Gumuz SNNP Sidama Gambela Harari Addis Ababa Dire Dawa	12 1 1 4 3 8 2 36 0 0	6 8 2 7 6 3 1 2 1 9 2	18 9 2 10 8 11 3 38 1 9 6	80 762 1,575 189 98 578 89 78 18 244 29	98 0 59 44 81 66 92 87	9 7 11 8 3 46 2 2 28 0 0	0 0 0 0 0 14 26 0 0	5 58 27 12 6 20 1 2 0 21	64 0 17 17 26 48 75 82 0 0	14 65 38 20 8 63 2 30 0 21 2
Urban/rural Urban Rural National	2 4 3	5 3 4	7 7 7	1,771 1,971 3,742	45 77 67	35 79 115	3 1 2	84 68 151	14 42 29	117 147 263

¹ Diagnosis of malaria based on information provided by the health worker. The diagnosis may be based on rapid diagnostic test, microscopy, or clinical judgment. Diagnosis was not verified by the interviewing team.

Key Findings

- Among all facilities, excluding health posts, 48% and 46% of facilities offer services for soil-transmitted helminths and trachoma, respectively.
- The availability of mebendazole, praziquantel, and azithromycin is relatively higher than other medicines, 61%, 39%, and 37%, respectively, and is better in hospitals and public facilities than in other facilities.
- Four in ten and 35% of the facilities had guidelines for the diagnosis and treatment of soil-transmitted helminths and trachoma, respectively.
- The availability of trained staff for the diagnosis and treatment of all neglected tropical diseases (NTDs) is very low. Only 13% and 22% of facilities had trained staff for the diagnosis and treatment of soil-transmitted helminths and trachoma, respectively.

12.1 BACKGROUND

eglected tropical diseases (NTDs) are a group of diseases that occur in tropical and sub-tropical climate conditions and are intimately linked to poverty. These diseases thrive in areas where access to adequate sanitation, clean water and health care is limited, and residents live near animals and infective disease vectors, such as remote and rural areas, informal settlements, or conflict zones. NTDs affect some of the world's poorest, most marginalised communities, predominantly in Africa, Asia and the Americas (WHO 2020b).

In the early 2000s, the World Health Organization (WHO) included seventeen NTDs in its portfolio of communicable diseases caused by bacteria, helminths, protozoa, or viruses. These included Buruli ulcer, Chagas disease, dengue, dracunculiasis (Guineaworm disease), echinococcosis, foodborne trematodiasis, human African trypanosomiasis (sleeping sickness), leishmaniasis, leprosy, lymphatic filariasis (elephantiasis), onchocerciasis (river blindness), rabies, schistosomiasis (snail fever), soil-transmitted helminthiasis (intestinal worms), taeniasis/cysticercosis (pork tapeworm), blinding trachoma and yaws (WHO 2019a and WHO 2020a). Since 2016, this list was expanded to include three additional groups of diseases, for a total of 20 NTDs or groups of NTDs. The new NTDs include mycetoma, chromoblastomycosis and other deep mycoses, scabies, other ectoparasites, and snakebite envenoming (WHO 2019a and WHO 2020a).

12.2 NEGLECTED TROPICAL DISEASES IN ETHIOPIA

Ethiopia has the highest burden of trachoma in the world, with 798 woredas (districts) endemic for trachoma, 342,800 residents with *Trachomatous trichiasis*, and 72 million at risk of trachoma. Over 25 million residents are at risk of onchocerciasis in 239 woredas. Parts of five regions (Amhara, Oromia, SNNP, Gambela and Benishangul-Gumuz) are known to be endemic for onchocerciasis. The intestinal form of schistosomiasis (caused by *Schistosoma mansoni*) is widely distributed throughout the country, while the urogenital form (caused by *S. haematobium*) is restricted primarily to the Rift Valley Region. Reinfection is common because of the parasite's transmission dynamics and human behaviour.

Schistosomiasis infections are distributed widely throughout the country with 96.7 million living in soil-transmitted helminth-endemic areas, which includes 12.9 million pre-school children, while lymphatic filariasis is endemic in 88 woredas. Geographic coverage with mass drug administration (MDA) reached 100% in 2016.

Up to 1.5 million individuals are affected by podoconiosis and about 35 million individuals are at risk in 345 woredas. The national prevalence of podoconiosis is 4%, with the highest prevalence in the SNNP Region (8%), followed by the Oromia (4%) and Amhara (4%) regions. Guinea worm disease (GWD or dracunculiasis) has low level transmission, but has continued in Gogand and Abobo, two woredas in the Gambela Region (Deribe et al. 2015 and 2017; MOH 2021).

During the Health Sector Transformation Period I, there was regular MDA to all residents at risk of morbidity and/or infection, as well as intensified disease management within the primary health care system. This led to remarkable progress toward the control and elimination of targeted NTDs. Guinea worm transmission was interrupted in 10 woredas. Intensified implementation of the trachoma control programme enabled 610,000 cases to be controlled. Coverage with preventive therapeutic treatment for trachoma reached 85%. Preventive chemotherapy coverage for onchocerciasis, soil-transmitted helminths, schistosomiasis and lymphatic filariasis reached 100%, 95%, 85% and 94%, respectively (Health Sector Transformation Plan II 2020/21-2024/25).

This chapter explores the provision of NTD services at health facilities in Ethiopia:

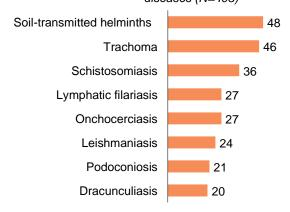
- **Availability of services:** Section 12.3 examines the availability of NTD services.
- **Service readiness:** Section 12.4 addresses the availability of medicines, guidelines and trained staff to provide high quality client services.

12.3 AVAILABILITY OF SERVICES FOR NEGLECTED TROPICAL DISEASES

Table 12.1 shows the availability of specific services for NTDs by facility type, managing authority, regions and urban-rural location. Services were considered available when the provider in the facility diagnoses, prescribes treatment, or manages patients with certain neglected tropical diseases (NTDs). Among facilities, excluding health posts, 48% offer services for soiltransmitted helminths and 46% for trachoma. The lowest service offered by the facilities is for dracunculiasis, which accounted for 11% of the cases (**Figure 12.1**).

Figure 12.1 Availability of services for neglected tropical diseases, excluding health posts

Percentage of facilities that offer services for seglected tropical diseases (N=403)



The availability of services for all NTDs is better in hospitals than in other facilities, with ranges from 78% to 81% for soil-transmitted helminths, and 78% to 84% for trachoma. Overall, public health facilities provide NTDs services that range from 29% for dracunculiasis to 66% for soil-transmitted helminths and trachoma. The percentage of private facilities that provide NTDs services ranges from 10% for podoconiosis to 28% for soil-transmitted helminthiasis. (**Table 12.1**). Among regions, the lowest NTD service availability for soil-transmitted helminths and trachoma was in the Benishangul Gumuz Region (7%), while the highest service availability was found in the Sidama Region at 69% and 59%, respectively (**Table 12.1**).

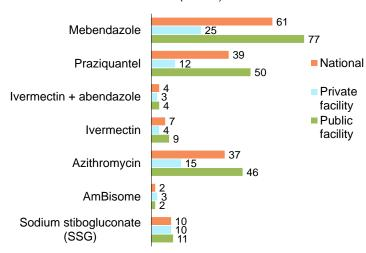
12.4 READINESS TO PROVIDE QUALITY NTDs Services

12.4.1 Availability of Medicines

Table 12.2 shows the availability of selected medicines for NTDs among all facilities, excluding health posts, by background characteristics. The availabilities of medicines for NTDs ranged from the lowest (2%) for amBisome to the highest at 61% for mebendazole. The three most commonly available medicines are mebendazole, praziquantel and azithromycin, at 61%, 39% and 37%, respectively (**Figure 12.2**). Based on the type of facilities, mebendazole availability ranged from the lowest (22%) in lower clinics to 89% in the primary hospitals. These medicines are more available in public facilities

Figure 12.2 Availability of medicines for neglected tropical diseases, excluding health posts

Percentage of facilities that have medicines for neglected tropical diseases (N=211)



than in private facilities. The availabilities of NTDs medicines varied across regions, and depended on the endemicity of the selected NTDs (**Table 12.1**).

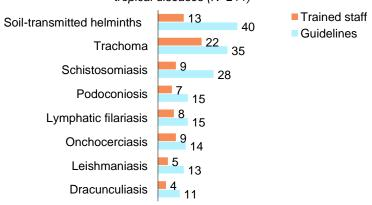
12.4.2 Guidelines and Trained Staff

Guideline for Neglected Tropical Diseases

Overall, among all facilities, excluding health posts, that offer services for NTDs diagnosis and treatment, the availability of guidelines to provide services for NTDs ranged from 11% for dracunculiasis to 40% for soiltransmitted helminths (Figure **12.3**). The availabilities of guidelines for NTDs vary by type of facilities, managing authorities, region and urban-rural location. Public facilities have greater availability of guidelines for the diagnosis and/or treatment of soiltransmitted helminths and

Figure 12.3 Availability of guidelines and trained staff for neglected tropical diseases, excluding health posts

Percentage of facilities having guideline and trained staff for neglected tropical diseases (N=211)



trachoma, 44% and 42%, respectively than private facilities, 33% and 19%, respectively. The availability of guidelines for the diagnosis and/or treatment for soil-transmitted diseases ranged from 6% in the specialty/higher clinics to 53% in general hospitals. Among regions, the lowest guideline availability for soil-transmitted disease diagnosis and treatment was found in the Gambela Region (20%) and the highest found in the Benishangul Gumuz Region (71%). For trachoma diagnosis and/or treatment, the lowest numbers of facilities with guidelines was found in Harari (17%) and the highest in the Benishangul Gumuz Region (100%). Forty-four percent of facilities in urban areas and 37% in the rural areas have guidelines

for the diagnosis and/or management of soil-transmitted helminths, one-third of facilities in urban areas, and 37% of facilities in rural areas have guidelines for the diagnosis and management of trachoma. For schistosomiasis, three in ten facilities of urban areas and one-fourth of facilities in rural areas have the guidelines for the diagnosis and management of this disease (**Table 12.3**).

Trained Staff for Neglected Tropical Diseases

On the day of the survey, only 13% and 22% of facilities had trained staff available for the diagnosis and treatment of soil-transmitted helminths and trachoma, respectively (**Figure 12.3**). In general, the availability of trained staff for the diagnosis and/or management of NTDs vary across facility type, managing authority, region and urban-rural locations. Fewer providers in the rural areas receive training on the diagnosis and/or management of soil-transmitted helminths, trachoma and schistosomiasis than those in the urban areas, 16.33% and 11%, respectively (**Table 12.3**).

LIST OF TABLES

- Table 12.1 Service availability for neglected tropical diseases
 Table 12.2 Availability of neglected tropical disease medicines in facilities that offer neglected tropical disease services
 Table 12.3 Availability of neglected tropical disease guidelines and trained staff in facility
- Table 12.3 Availability of neglected tropical disease guidelines and trained staff in facilities that offer neglected tropical disease services

Table 12.1 Service availability for neglected tropical diseases

Among all facilities, excluding health posts, the percentages that offer services for neglected tropical diseases, by background characteristics, Ethiopia SPA 2021–22

			Percentage of facil	ities that offer serv	ices for neglecte	ed tropical diseases	:		
Background		Lymphatic		Soil-transmitted					Number of
characteristic	Onchocerciasis ¹	filariasis ²	Schistosomiasis ³	helminths ⁴	Trachoma ⁵	Dracunculiasis ⁶	Podoconiosis ⁷	Leishmaniasis ⁸	facilities
Facility type									
Referral hospital	59	72	84	81	84	56	66	63	2
General hospital	59	66	73	78	78	56	55	67	7
Primary hospital	44	43	53	79	78	35	34	43	15
Health centre	38	40	52	68	67	28	32	33	181
Specialty/higher									
clinic	13	13	3	3	2	2	2	2	7
Medium clinic	23	19	35	44	39	14	14	19	92
Lower clinic	4	4	5	9	10	5	4	5	97
Managing									
authority									
Public	39	41	51	66	66	29	32	34	205
Private	14	12	21	28	26	11	10	13	198
Region									
Afar	10	10	28	31	25	14	9	3	7
Amhara	21	25	47	53	51	21	18	25	95
Oromia	32	30	36	49	48	20	24	26	152
Somali	41	41	55	51	50	32	27	39	15
Benishangul									
Gumuz	7	5	5	7	7	5	3	4	7
SNNP	24	25	24	43	48	18	25	18	68
Sidama	32	31	47	69	59	19	22	33	13
Gambela	39	31	33	43	41	23	15	24	9
Harari	20	13	40	50	37	10	10	13	2
Addis Ababa	15	17	25	38	30	13	13	15	33
Dire Dawa	50	50	55	59	57	48	48	48	3
Urban/rural									
Urban	28	27	37	47	43	20	18	25	212
Rural	26	27	36	48	50	19	24	22	191
National	27	27	36	48	46	20	21	24	403

Providers in the facility diagnose, prescribe treatment, or manage patients with onchocerciasis.
 Providers in the facility diagnose, prescribe treatment, or manage patients with lymphatic filariasis.
 Providers in the facility diagnose, prescribe treatment, or manage patients with schistosomiasis.
 Providers in the facility diagnose, prescribe treatment, or manage patients with soil-transmitted helminths.

⁵ Providers in the facility diagnose, prescribe treatment, or manage patients with trachoma.

⁶ Providers in the facility diagnose, prescribe treatment, or manage patients with dracunculiasis.

⁷ Providers in the facility diagnose, prescribe treatment, or manage patients with podoconiosis.

⁸ Providers in the facility diagnose, prescribe treatment, or manage patients with leishmaniasis.

Table 12.2 Availability of neglected tropical disease medicines in facilities that offer neglected tropical disease services

Among all facilities, excluding health posts, and offering neglected tropical disease (NTD) diagnosis and treatment services, the percentage that have NTD medicines available in the facility on the day of the survey, by background characteristics, Ethiopia SPA 2021–22

		Percentage of	facilities that offer N	NTD diagnosis ar	nd/or treatment ser	vices that have:		Number of facilities that offer NTD
Background characteristic	Sodium stibogluconate (SSG)	AmBisome	Azithromycin	Ivermectin	Ivermectin + albendazole	Praziquantel	Mebendazole	diagnosis and/or treatment services
Facility type								
Referral hospital	21	14	82	11	11	68	79	2
General hospital	13	6	84	7	5	61	79	6
Primary hospital	28	5	76	5	2	51	89	12
Health centre	10	2	43	9	4	48	75	135
Specialty/higher clinic	0	0	6	0	0	0	11	1
Medium clinic	5	0	5	1	1	10	19	45
Lower clinic	17	16	16	18	16	16	22	10
Managing authority								
Public	11	2	46	9	4	50	77	149
Private	10	3	15	4	3	12	25	63
Region								
Afar	6	3	65	3	0	41	65	2
Amhara	13	0	49	10	3	47	69	52
Oromia	4	2	35	7	4	41	55	79
Somali	48	17	36	23	16	42	76	8
Benishangul Gumuz	29	29	71	29	29	41	71	1
SNNP	15	3	33	6	3	28	70	37
Sidama	6	0	22	0	0	20	62	10
Gambela	11	0	16	11	5	22	44	4
Harari	6	6	28	11	11	33	28	1
Addis Ababa	4	2	29	0	1	40	43	15
Dire Dawa	9	0	40	3	3	33	67	2
Urban/rural								
Urban	15	4	36	6	4	32	54	109
Rural	5	1	38	8	4	46	69	102
National	10	2	37	7	4	39	61	211

Table 12.3 Availability of neglected tropical disease guidelines and trained staff in facilities that offer neglected tropical disease services

Among all facilities, excluding health posts, that offer neglected tropical disease (NTD) diagnosis and treatment services, the percentage that have NTD guidelines and trained staff available in the facility on the day of the survey, by background characteristics, Ethiopia SPA 2021–22

	Perce	ntage of facili	ties that offe	er NTD diagno	osis and/or tre	eatment that	have guidelir	nes on:	Percei	ntage of facilit	ties that offe	r NTD diagno	sis and/or tre	atment that	have staff tra	ined in:	Number of facilities that offer NTD
Background characteristic	Oncho- cerciasis	Lymphatic filariasis	Schisto- somiasis	Soil- transmitted helminths	Trachoma	Dracun- culiasis	Podoco- niosis	Leish- maniasis	Oncho- cerciasis	Lymphatic filariasis	Schisto- somiasis	Soil- transmitted helminths	Trachoma	Dracun- culiasis	Podo- coniosis	Leish- maniasis	diagnosis and/or treatment services
Facility type																	
Referral hospital	18	29	39	46	64	21	21	39	7	11	4	4	46	7	11	18	2
General hospital	32	33	48	53	52	32	32	39	11	11	14	16	25	7	9	14	6
Primary hospital	21	18	32	41	37	13	14	21	6	5	8	12	16	6	4	7	12
Health centre	15	17	28	43	41	11	16	12	11	11	12	18	30	5	9	6	135
Specialty/higher clinic	0	0	6	6	6	0	0	0	0	0	0	0	0	Ö	Ö	Ö	1
Medium clinic	11	8	24	36	21	7	10	12	4	1	1	2	5	0	0	4	45
Lower clinic	2	2	16	16	2	3	0	2	2	3	15	0	2	1	0	0	10
Managing authority																	
Public	16	18	29	44	42	12	17	14	11	11	11	18	30	5	9	6	149
Private	10	8	24	33	19	7	9	11	3	1	4	2	5	1	0	3	63
Region																	
Afar	0	3	41	54	51	14	0	0	3	0	3	3	27	3	0	0	2
Amhara	17	19	53	59	52	21	21	25	7	5	24	15	39	5	7	8	52
Oromia	9	13	14	29	22	2	13	7	5	7	0	5	9	0	2	3	79
Somali	29	14	33	45	31	9	8	13	25	17	16	30	10	4	3	8	8
Benishangul Gumuz	100	71	71	71	100	71	41	59	100	71	71	71	100	71	29	59	1
SNNP	20	18	18	35	40	12	17	10	21	16	8	26	40	8	20	9	37
Sidama	4	4	22	42	35	1	1	13	0	0	4	19	15	0	0	1	10
Gambela	20	7	12	20	24	18	2	9	15	10	14	18	15	19	2	8	4
Harari	17	6	22	39	17	0	0	6	11	0	6	6	11	0	0	0	1
Addis Ababa	13	10	36	54	37	16	12	15	2	6	5	7	4	5	1	2	15
Dire Dawa	25	28	34	34	28	31	25	25	0	0	0	0	0	6	0	0	2
Urban/rural																	
Urban	16	15	30	44	33	13	13	17	5	6	7	10	12	4	4	8	109
Rural	12	15	25	37	37	8	16	9	13	10	11	16	33	4	10	3	102
National	14	15	28	40	35	11	15	13	9	8	9	13	22	4	7	5	211

Key Findings

- The diagnostic accuracy of pulmonary tuberculosis (PTB) was 88%.
- The diagnostic accuracy of service providers based on the average of four disease conditions (malaria, PTB, postpartum haemorrhage [PPH], and birth asphyxia) was 70%.

13.1 ESPA APPROACH TO ASSESSING PROVIDERS' CLINICAL KNOWLEDGE

health provider interview that solicited information from health service providers on their qualifications (training, experience and continuing education), supervision received, and perceptions of the service delivery environment was used to assess the quality of health service delivery in selected health facilities in Ethiopia.

The health conditions that were selected by their relevance to the overall disease burden in Ethiopia included malaria, NCDs, tuberculosis (TB), HIV and sexually transmitted infections (STI), as well as maternal and child health. The assessment evaluated the management of these conditions by health care providers. The clinical knowledge questionnaire was adjusted according to the national guidelines and standards. The four case simulations in the clinical knowledge assessment were pulmonary TB (PTB), malaria (with and without anaemia), post-partum haemorrhage (PPH) and birth asphyxia.

The enumerators read the scenarios and asked the providers follow-up questions about their inquiries into additional history, physical examinations conducted, laboratory investigations ordered, and the treatment and management of the patient in each scenario. The questions were organised with a multiple response format. The enumerator circled the responses without showing the lists of possible responses to the providers. When a respondent provided a response that was not in the list, the enumerator recorded those responses in the "other" category. During data cleaning, additional codes were assigned to those responses. The responses that were similar to the existing choices were recoded and then added to the most relevant response in the list.

The clinical knowledge interview collected adequate information to roughly estimate the providers' diagnostic accuracy and adherence to clinical guidelines or standards for the selected diseases conditions in all types of hospitals, health centres and clinics. For each health condition, diagnostic accuracy was measured by assigning a score of one if the correct diagnosis was cited. In some cases, respondents offered multiple differential diagnoses. In this case, the diagnosis was marked correct if it was mentioned in the response, irrespective of the other alternative diagnoses that were cited.

Assessment of adherence to clinical guidelines was based on the required minimum knowledge. The assessment considered only the most critical items that need to be undertaken.

13.2 HEALTH PROVIDER CLINICAL KNOWLEDGE

13.2.1 Diagnostic Accuracy

Of the total 8,564 eligible respondents, 8,424 (98%) participated in the clinical knowledge assessment in the health workers questionnaire. The number of providers interviewed for diagnostic accuracy of specific

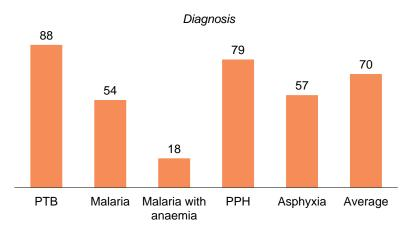
diseases was 5,595 (**Table 13.1**) with 8% general practitioners or medical specialists, 19% health officers or integrated emergency surgical officers (IESO) and 31% BSc nurses or midwives; the majority (41%) were diploma nurses or midwives.

The results were disaggregated by facility type, managing authority of the facility, region, location of the facility (urban or rural) type and health provider category.

Figure 13.1 shows the diagnostic accuracy for pulmonary tuberculosis (PTB), malaria, postpartum haemorrhage (PPH) and birth asphyxia. The diagnostic accuracy for PTB was (88%), PPH (79%), birth asphyxia (57%) and malaria (54%). The overall diagnostic accuracy of the four disease conditions was an average 70%.

The interviewees' background characteristics provided additional information about the performance of the providers (**Table 13.1**).

Figure 13.1 Diagnostic accuracy of interviewed health care providers on specified disease conditions among facilities



There was no marked variation in the average diagnostic accuracy of the four diseases by managing authority, region, facility type, provider category and location (urban vs. rural).

13.2.2 Adherence to Clinical Guidelines

The clinicians' adherence to clinical guidelines for clients' history taking, physical examinations, laboratory investigations and treatment of the specified disease conditions is the basis for the assessment of process quality.

Adherence to TB Clinical Guideline

When a provider considers the following clinical conditions for a given scenario, it is considered that the guideline for TB has been followed.

- **TB** history taking (Hx): Duration of cough; type of cough (productive or dry); presence of blood in the sputum; pattern of sweats (night); weight loss; and medication or treatment history.
- **TB physical examination (PE):** Temperature taken, respiratory rate recorded; chest examination (auscultation or other) completed.
- **TB** investigations or laboratory tests (Ix): Sputum for acid-fast bacilli (AFB) (taken spot); HIV test.
- **TB treatment and management (Mx):** Combination therapy: 4 drugs for 2 months and 2 drugs for 6 months; refer to another provider or facility.
- **TB health education (HE):** Adherence to treatment; cough hygiene; and diet.

Overall, the adherence of providers to clinical guidelines for client history taking, physical examination and investigation of the PTB case was 45%, 61% and 52%, respectively. There was no major variation in adherence by facility type, region and providers' category.

Adherence to clinical guidelines for the management of PTB, and patient and health education was 35% and 41%, respectively (**Table 13.2**).

Adherence to Malaria Guidelines

When a provider considered the following clinical conditions for the given scenario, it was considered that the guideline of malaria was followed.

- Malaria history taking (Hx): Duration of fever; presence of fever and pattern; history of convulsions; history of vomiting; loss of appetite and changes in eating habits; malaria risk identification: address and bed net use.
- Malaria physical examination (PE): Temperature taken; responsiveness or general condition; check for neck stiffness.
- Malaria with anaemia or malaria laboratory investigations (Ix): Microscopy or blood film for malaria parasite (BF); rapid diagnostic test; and haemoglobin.
- Malaria with anaemia or malaria alone treatment or management (Mx): Artemether/lumefantrine (AL) 6 dose regimen, 2 tablets per dose (coartem); adequate fluid and nutrition; chloroquine; and micronutrient supplement.
- Malaria with anaemia or malaria health education (HE): Prompt return if symptoms worsen.

Overall, the adherence of providers to clinical guidelines for client history taking, physical examination and investigation for malaria or malaria with anaemia was 36%, 42% and 28% respectively. There was no major variation in history taking, physical examination and investigation with this disease condition by facility type, region and providers' category (**Table 13.2**).

Adherence to Post-partum Haemorrhage (PPH) Clinical Standards

When a provider considers the following clinical conditions for the given PPH scenario, it is considered that the standards of PPH have been followed.

- **PPH history taking (Hx):** Amount of bleeding, placenta delivery.
- **PPH physical examination (PE):** Take pulse rate, blood pressure, inspect laceration/tears of genital tract (cervical, vaginal, or vulvo-perineal tears); bimanual abdominal examination.
- PPH investigations or laboratory tests (Ix): Blood grouping and cross-matching; haemoglobin level.
- **PPH treatment and management (Mx):** Secure intravenous line, do bimanual uterine massage and express any clots, put oxytocin drip 20 units in 50 ml dextrose or normal saline to run at 20 drops per minute for about 2 hours, refer to other provider or facility.

Overall, the adherence of providers to clinical guidelines for client history taking, physical examination and investigation for PPH was 47%, 43% and 57% respectively. There was no major variation in history taking and physical examination of PPH by facility type, region and providers' category. The Benishangul Gumuz (82%) and Addis Ababa (63%) regions were more likely to investigate PPH than the SNNP (49%) and Sidama (45%) regions.

In general, adherence to treatment or management of PPH based on the standards was 42%. There was no major variation in management of PPH by facility type, although general practitioner or medical specialists (72%) were more likely to conduct laboratory investigations than the diploma nurses or midwives (47%) (**Table 13.2**).

Adherence to Birth Asphyxia Clinical Standards

When a provider considers the following clinical conditions for the given scenario, it was considered that the standard of birth asphyxia was followed.

- **Physical examination (PE):** Check heart rate (per minute), observe respiratory effort; muscle tone, test reflex irritability (nasal catheter), assess neonate's colour, score neonate with APGAR scale.
- Treatment and management (Mx): Clear air way using sucker, keep the baby warm, initiate resuscitation with bag and mask.

Provider adherence to clinical guidelines for physical examination of birth asphyxia was 36%. Adherence to management of birth asphyxia was 61%. There was no major variation in physical examination, and treatment or management of birth asphyxia by facility type (**Table 13.2**).

LIST OF TABLES

- Table 13.1 Diagnostic accuracy
- Table 13.2 Adherence to clinical guidelines

Table 13.1 Diagnostic accuracy

Diagnostic accuracy by background characteristics, Ethiopia SPA 2021–22

	Percentaç			s responding case scenario		e diagnosis		ge of 4 itions:	
Background characteristic	ТВ	Malaria with anaemia	Malaria	Malaria with anaemia or malaria	Post- partum haemorr- hage (PPH)	Asphyxia	TB, malaria with anaemia, PPH and asphyxia	TB, malaria with anaemia or malaria, PPH and asphyxia	Number of health workers
Facility type									
Referral hospital	90	13	42	52	84	65	63	73	159
General hospital	87	18	48	62	84	61	62	73	480
Primary hospital	89	19	52	66	85	62	64	75 74	910
Health centre	89 97	18 13	57 32	70 45	79 78	58 67	61 64	74 72	3,198 36
Specialty/higher clinic Medium clinic	97 85	17	32 50	45 64	76 71	46	55	72 67	508
Lower clinic	85	19	57	73	70	39	53	67	304
Managing authority	03	13	31	75	70	33	33	07	304
Public	89	18	55	68	80	59	62	74	4,495
Private	86	18	50	64	75	48	57	68	1,100
	00	10	00	01	70	10	O,	00	1,100
Region Afar	85	7	73	78	68	48	52	70	79
Amhara	90	21	65	76 74	77	66	64	77	1,242
Oromia	88	24	41	63	84	60	64	74	1,688
Somali	87	21	55	70	88	47	61	73	198
Benishangul Gumuz	96	18	98	98	97	69	70	90	94
SNNP	88	11	63	73	74	44	55	70	1,164
Sidama	94	10	58	67	62	53	55	69	266
Gambela	85	20	68	87	63	56	56	73	75
Harari	83	21	41	63	74	54	58	68	30
Addis Ababa	83	15	43	51	85	59	60	70	702
Dire Dawa	89	13	39	52	86	60	62	72	55
Urban/rural									
Urban	86	17	53	65	80	58	60	72	3,179
Rural	91	20	56	71	78	56	61	74	2,415
Provider category General practitioner/medical									
specialist	95	32	51	75	95	85	77	87	439
Health officer/IESO	91	25	53	72	90	66	68	80	1,044
BSc nurse/midwife	87	18	50	63	82	62	62	73	1,723
Diploma nurse/midwife	87	13	59	68	70	45	54	67	2,309
Health extension workers level 3 and 4/other clinical staff	83	14	50	62	59	40	49	61	79
National	88	18	54	68	79	57	61	73	5,595

TB = tuberculosis IESO = integrated emergency surgical officers

Table 13.2 Adherence to clinical guidelines

Adherence to clinical guidelines (client history taking) by background characteristics, Ethiopia SPA 2021–22

			Tuberculosi	s			Mala	ria with ana	aemia			PI	PH		Birth as	sphyxia	Number
Background characteristic	Hx ¹	PE ²	lx³	Mx ⁴	HE ⁵	Hx ⁶	PE ⁷	lx ⁸	Mx ⁹	HE ¹⁰	Hx ¹¹	PE ¹²	lx ¹³	Mx ¹⁴	PE ¹⁵	Mx ¹⁶	of health workers
Facility type																	
Referral hospital	42	67	50	33	40	35	36	33	21	50	54	47	62	40	39	64	159
General hospital	45	63	52	35	42	35	36	40	24	45	52	47	67	42	38	63	480
Primary hospital	45	65	51	34	41	35	38	40	28	54	51	48	65	44	39	67	910
Health centre	45	59	53	35	41	34	35	43	29	53	47	41	55	43	35	62	3,198
Specialty/higher clinic	50	72	47	48	43	27	37	54	25	58	63	35	72	34	43	67	36
Medium clinic	47	64	49	38	43	35	36	42	26	47	41	42	53	35	35	53	508
Lower clinic	45	59	46	36	33	34	38	41	31	43	35	38	41	35	31	47	304
Managing authority																	
Public	45	60	53	35	41	35	36	42	28	52	48	43	58	44	36	62	4,495
Private	45	64	49	37	40	34	36	41	27	46	43	43	54	35	36	57	1,100
Region																	
Afar	47	59	55	35	37	35	39	43	28	54	49	39	55	43	30	56	79
Amhara	51	69	51	35	42	38	38	44	30	55	52	41	57	42	38	65	1,242
Oromia	45	61	53	39	42	36	35	44	27	52	44	47	61	42	35	64	1,688
Somali	39	54	50	47	34	32	38	47	28	66	46	43	58	50	37	62	198
Benishangul Gumuz	74	75	51	20	49	66	52	47	47	78	81	49	82	57	76	90	94
SNNP	40	51	52	32	36	30	35	36	30	49	43	40	49	42	32	58	1,164
Sidama	43	59	52	28	50	29	31	35	31	39	46	43	45	40	23	46	266
Gambela	45	65	56	33	47	34	38	42	41	50	44	43	53	42	28	57	75
Harari	34	58	43	13	31	27	32	31	8	29	37	34	50	26	25	47	30
Addis Ababa	44	63	49	33	40	33	35	41	22	42	48	41	63	40	40	58	702
Dire Dawa	48	67	53	43	46	42	48	38	24	58	54	53	60	51	39	69	55
Urban/rural																	
Urban	46	63	50	35	40	35	36	42	27	50	48	43	60	40	38	61	3,179
Rural	44	58	54	35	41	34	36	42	29	53	46	43	54	44	33	62	2,415

Continued...

Table 13.2—Continued

		٦	Γuberculosi	s			Mala	ria with ana	emia			PF	PH		Birth as	sphyxia	Number
Background characteristic	Hx ¹	PE ²	lx ³	Mx ⁴	HE⁵	Hx ⁶	PE ⁷	lx ⁸	Mx ⁹	HE ¹⁰	Hx ¹¹	PE ¹²	lx ¹³	Mx ¹⁴	PE ¹⁵	Mx ¹⁶	of health workers
Provider category																	
General practitioner/medical specialist	58	81	60	42	47	47	49	48	35	64	64	60	78	52	55	76	439
Health officer/IESO	53	69	56	38	43	39	40	49	32	58	46	49	64	45	38	63	1,044
BSc nurse/midwife	44	62	50	34	40	35	35	41	26	49	50	44	62	43	37	64	1,723
Diploma nurse/midwife Health extension workers level 3 and	41	54	50	33	39	31	33	37	26	47	43	37	47	39	31	57	2,309
4/other clinical staff	31	41	46	28	34	24	29	35	24	34	32	35	35	32	22	42	79
National	45	61	52	35	41	35	36	42	28	51	47	43	57	42	36	61	5,595

PPH = post-partum haemorrhage

IESO = integrated emergency surgical officers

Hx = history taking; PE = physical examination; Ix = Investigations/tests; Mx = management/treatment; HE = health education

- ¹ TB-History taking (Hx): Duration of cough; type of cough (productive, dry); presence of blood in sputum; pattern of sweats (night); weight loss; medication/treatment history
- ² TB-Physical Examination (PE): Take temperature; take respiratory rate; chest examination (auscultation or other)
- ³ TB-Investigations/Tests (Ix): Sputum for AFB (taken spot); HIV test
- ⁴ TB-Treatment/Management (Mx): Combination therapy: 4 drugs for 2 months and 2 drugs for 6 months; refer to another provider or facility
- ⁵ TB-Health Education: Adherence to treatment; isolation
- 6 Malaria with anaemia/Malaria-History Taking (Hx): Duration of fever; presence of fever and pattern; history of convulsions; history of vomiting; loss of appetite/changes in eating habits; travel history
- ⁷ Malaria with anaemia/Malaria-Physical Examination (PE): Take temperature; responsiveness/general condition; check for neck stiffness
- ⁸ Malaria with anaemia/Malaria-Investigations/Tests (lx): Microscopy/blood slide for malaria parasite (BF); rapid diagnostic test; haemoglobin
- 9 Malaria with anaemia/Malaria-Treatment/Management (Mx): Artemether/lumefantrine (AL) 6 dose regimen, 2 tablets per dose (coartem); adequate fluid and nutrition; chloroquine
- ¹⁰ Malaria with anaemia/Malaria-Health Education (HE): Prompt return if symptoms worsen
- ¹¹ PPH-History Taking (Hx): Amount of bleeding; placenta delivery
- 12 PPH-Physical Examination (PE): Take pulse rate; blood pressure; laceration/tears of genital tract (cervical/vaginal/vulvo-perineal tears; abdominal cramp or pain
- ¹³ PPH-Investigations/Tests (IX): Blood grouping and cross matching; haemoglobin level
- 14 PPH-Treatment/Management (Mx): Put in intravenous line; do bimanual uterine massage and express any clots; put in an oxytocin drip 20 units in 50 ml dextrose or normal saline to run at 20 drops per minute for about 2 hours; refer to other provider or facility
- 15 Birth asphyxia-Physical Examination (PE): Check heart rate (per minute); observe respiration effort; muscle tone; test reflex irritability (nasal catheter); look at neonate's colour; score neonate with APGAR scale
- 16 Birth asphyxia-Treatment/Management (Mx): Clear air way using sucker; keep the baby warm; initiate resuscitation with bag and mask

REFERENCES

Central Statistical Agency (CSA) [Ethiopia] and ICF. 2017. *Ethiopia Demographic and Health Survey 2016*. Addis Ababa, Ethiopia, and Rockville, Maryland, USA: CSA and ICF.

Central Statistical Agency (CSA) [Ethiopia], and ICF International. 2012. *Ethiopia Demographic and Health Survey 2011*. Addis Ababa, Ethiopia, and Calverton, Maryland, USA: CSA and ICF International. https://dhsprogram.com/pubs/pdf/fr255/fr255.pdf.

Central Statistical Agency (CSA) [Ethiopia], and ORC Macro. 2006. *Ethiopia Demographic and Health Survey 2005*. Addis Ababa, Ethiopia, and Calverton, Maryland, USA: CSA and ORC Macro. https://dhsprogram.com/pubs/pdf/FR179/FR179%5B23June2011%5D.pdf.

Deribe Kabede, Jorge Cano, Emanuele Giorgi, David M. Pigott, Nick Golding, Rachel L. Pullan, Abdisalan M. Noor, et al. 2017. "Estimating the Number of Cases of Podoconiosis in Ethiopia Using Geostatistical Methods." *Wellcome Open Research* 2017 (2): 78. https://doi.org/10.12688/wellcomeopenres.12483.2.

Deribe, Kabede, Jorge Cano, Melanie J. Newport, Nick Golding, Rachel L. Pullan, Hevan Sime, et al. 2015. "Mapping and Modelling the Geographical Distribution and Environmental Limits of Podoconiosis in Ethiopia." *PLoS Neglected Tropical Diseases* 9 (7): e0003946 https://doi.org/10.1371/journal.pntd.0003946.

Ethiopian Public Health Institute (EPHI) [Ethiopia] and ICF. 2019. *Ethiopia Mini Demographic and Health Survey 2019: Key Indicators*. Rockville, Maryland, USA: EPHI and ICF.

Ethiopian Public Health Institute (EPHI). 2022. *HIV Related Estimates and Projections in Ethiopia for the Year 2021–22*. Addis Ababa: EPHI. https://ephi.gov.et/wp-content/uploads/2022/09/9-HIV_Estimates_and_projection_for_the_year_2021_and_2022.pdf.

Federal Democratic Republic of Ethiopia (FDRE) 2021. *National Nutrition and Food Policy*. Addis Ababa: FDRE.

Federal Ministry of Health (FMoH) and Ethiopian Public Health Institute (EPHI). 2018. *Service Availability and Readiness Assessment (SARA)*. Addis Ababa: FMOH and EPHI. https://www.ephi.gov.et/images/pictures/download_2011/Ethiopia-Service-Availability-and-Rediness-Assessment-SARA-report-2018.pdf.

Federal Ministry of Health (FMoH). 2007. *The HSDP Harmonization Manual (HHM), First Edition* 2007. Federal Ministry of Health, Ethiopia.

Federal Ministry of Health (FMoH). 2022. *National Strategy for Newborn and Child Health and Development*. Addis Ababa: FMoH.

Jamieson, David, and Scott E. Kellerman. 2016. "The 90 90 90 Strategy to End the HIV Pandemic by 2030: Can the Supply Chain Handle It?" *Journal of the International AIDS Society* 19(1):1–4. https://doi.org/10.7448/IAS.19.1.20917.

Ministry of Health, Ethiopia (MoH). 2016. *Guidelines on Clinical and Programmatic Management of Major Non-Communicable Diseases (NCDs)*. Addis Ababa, Ethiopia: MoH. https://www.moh.gov.et/site/initiatives-4-col/Prevention_And_Control_Of_Non_communicable_Diseases.

Ministry of Health, Ethiopia (MoH). 2020. *National Health Sector Strategic Plan for Early Childhood Development in Ethiopia 2020/21–2024/25*. Addis Ababa, Ethiopia: MoH. http://repository.iifphc.org/handle/123456789/1019.

Ministry of Health, Ethiopia (MoH). 2020. *Standard Treatment Guideline for General Hospitals in Ethiopia*, 4th edition. Addis Ababa, Ethiopia: MoH. http://repository.iifphc.org/handle/123456789/1470.

Ministry of Health, Ethiopia (MoH). 2021a. *The Third National Neglected Tropical Diseases Strategic Plan 2021-2025*. Addis Ababa, Ethiopia: MoH.

https://espen.afro.who.int/system/files/content/resources/Third%20NTD%20national%20Strategic%20Plan%20201-2025.pdf.

Ministry of Health, Ethiopia (MoH). 2021b. *Health Sector Transformation Plan II 2020/21-2024/25*. Addis Ababa, Ethiopia: MOH. http://repository.iifphc.org/bitstream/handle/123456789/1414/HSTP-II.pdf?sequence=1&isAllowed=y.

Ministry of Health, Ethiopia (MoH). 2021c. Family Planning Service Integration National Implementation Guideline. Addis Ababa:

Ministry of Health, Ethiopia (MoH). 2022. *National Malaria Guidelines*, *Ethiopia*. Addis Ababa, Ethiopia: MoH. http://www.moh.gov.et/documents/26765/28899/National%2BMalaria%2BGuidelines/.

World Health Organization (WHO) 2019b. *Patient Safety—Global Action on Patient Safety. Report by the Director-General*. Geneva: World Health Organization; 2019 https://apps.who.int/gb/ebwha/pdf_files/WHA72/A72_26-en.pdf).

World Health Organization (WHO). 2010. *Child Health Epidemiology Reference Group, 2010*. Geneva, World Health Organization.

World Health Organization (WHO). 2014 revised. *Integrated Management of Childhood Illness: IMNCI Chart Booklet*, 1997. Geneva, Switzerland: WHO. https://cdn.who.int/media/docs/default-source/mca-documents/child/imci-integrated-management-of-childhood-illness/imci-in-service-training/imci-chart-booklet.pdf?sfvrsn=f63af425_1.

World Health Organization (WHO). 2014. Guidelines on Post-exposure Prophylaxis for {HIV} and the Use of Co-trimoxazole Prophylaxis for HIV-related Infections among Adults, Adolescents and Children: Recommendations for a Public Health Approach. December 2014. Supplement to the 2013 WHO 2013 Consolidated Guidelines on the Use of Antiretroviral Drugs for Treating and Preventing HIV Infection. Geneva, Switzerland: WHO. https://apps.who.int/iris/handle/10665/145719.

World Health Organization (WHO). 2019a. *Neglected Tropical Diseases*. Geneva, Switzerland: WHO. https://www.who.int/health-topics/neglected-tropical-diseases#tab=tab_1.

World Health Organization (WHO). 2020a. Working to Overcome the Global Impact of Neglected Tropical Diseases: First WHO Report on Neglected Tropical Diseases. Geneva, Switzerland: WHO. https://apps.who.int/iris/handle/10665/44440.

World Health Organization (WHO). 2020b. Infectious Diseases of Poverty. Geneva, Switzerland: WHO.

World Health Organization (WHO). 2022a. *Non-communicable Diseases—Key Facts*. Geneva, Switzerland: WHO. https://www.who.int/news-room/fact-sheets/detail/noncommunicable-diseases.

World Health Organization (WHO). 2022b. *Deaths from Non-communicable Diseases on the Rise in Africa*. Geneva, Switzerland: WHO. https://www.afro.who.int/news/deaths-noncommunicable-diseases-rise-africa.



ETHIOPIAN PUBLIC HEALTH INSTITUTE (EPHI)

Dr. Theodros Getachew, Principal Investigator Mr. Fikreselassie Getachew, National Survey Coordinator

MANAGEMENT AND STEERING COMMITTEE

Dr. Getachew Tollera, EPHI Mr. Naod Wondrad, MOH Mrs. Biruk Abate, MOH

TECHNICAL WORKING COMMITTEE

Ethiopian Public Health Institute

Dr. Theodros Getachew Fikreselassie Getachew Tigist Shumet Ashenif Tadele Girum Taye Gebeyaw Molla Tefera Tadele Dr. Atkure Defar Dr. Hiwot Achamyeleh

Prof. Mirkuzie Woldie Prof. Wakgari Deressa Gadissa Lemecha Lemma Gutema Mengistu Bogale Meskerem Abebaw

Dr. Helina Worku

Dr. Yunis Mussema

Ministry of Health Mesoud Mohammed Shegaw Mulu Ftalew Gebreyesus Alemayehu Bogale

> Assaye Yayeh Solomon Abay

Sufyan Abdulber Yalemzewdi Ayalew Yeneneh Getachew Yihenew Yirdaw Yitbarek Tefera

Sinu Kurian USAID Abiy Shewarega

Semunegus Meherete Dr. Zewditu Kebede Dr. Samuel Girma Gebeyehu Abelti

ICF

Hamdy Moussa

Alemtsehay Beru

WHO

Eleni Seyoum

UNICEF

Agazi Ameha

JSI

Bantalem Yeshanew

Derebe Tadesse

Dr Abebaw Gebeyehu

CDC

Dr Dereje Woldehana

ICAP

Dr Jemal Aliy

Italian Cooperation

Tibebe Akalu

TRAINING AND IMPLEMENTATION

Trainers

Fikreselassie Getachew Ashenif Tadele Girum Taye Gebeyaw Molla Tefera Taddele Dr. Hiwot Achamyeleh Dr. Getachew Kebaw Feyissa Lemessa Masresha Assefa Lolemo Kelbiso Dr. Meseret Ekubay Fentaw Tadese

Fikadu Nigussie Worku Dechassa Yared Gashawbeza Fanna Adugna Geressu K/Micheal Mengistu Yilma

CENTRAL COORDINATORS, DATA PROCESSING TEAM, AND LOGISTICS

Central Coordinators

Fanna Adugna

Dr. Getachew Kebaw

Data Managers

Dr. Meseret Ekubaye

Mengistu Yilma

IT Officers

Kidist Alemayhu

Habtamu Keta

Office Data Entry Clerk

Natnael Tariku

Yosef Derege

Logistic Coordinators Martha Zeweldemariam

FIELD STAFF

Field Coordinators

Fentaw Tadesse Yared Gashawbeza Feyesa Lemessa

Worku Dechasa Geresu K/Micheal Lolomo Kelbiso Fikadu Nigussie

Field Supervisors and Data Collectors

Supervisors

Addis Alehegn Alem Mekuriya Ali Mohammed Amanueal Jirata Andualem Tamene Andualem Tamiru Assemamaw Emagn Belay Ayalew Belete Fuyera Berhanu Wendemagegn Cheru Kore

Demessew Bogale Derebe Alemu Desalegn Ababaw Desalign Welde Fekede W/ Kidan Fekremariam Kassahun Filimona Wallegn Getachew Muche Gezu Girma Girume Yihun Hailemariam Mekonen

Mekonen Bati Meseret Robi Mesfin Girma Milikyas Dugasa Misganwe Adino Natan Estifanoes Raffaele Josphe Tigist Asmamaw Yezihalem Tamir Zelalem Abdisa

Data Collectors

Abebe Muche Abebe Diriba Abeba Abebe Abebe Ako Abebe Fenta Abebe Sahele Abedu Ibirhaim Aboma Diriba Aboneh Solomon Alene Tayachew Alitaye Tekola Amanueal Kerebero Aweke Abreham Bekele Biru Berket Teshome Biniyam Minuye Bizuavehu Atinafu Chalachew Teshome Dawit Lema Deriba Kumera Daneal Molla Diro Tolpsa Elfensh Zergaw **Endalekachew Deres** Erimhyas Gudie Ermias Temsgen Essayas Tigabu Estifanose Worku

Eyob Hailu

Fetewi Deseta

Firew G/Selase

Gedamnesh Welde

Gedefaw Derse

Genene Tilahun Getachew Embiale Girma Emeru Habtamu Esekdar Haimanot Genetu Haymanot Jenberu Henok Demese Jemal Kemal Kasahen Girma Kassahun Girma Kelemu Fente Kennisa Tegngu Kefeyalew Taye Legesse Hirpo Lema Feyesa Lemelem Maru Manave Tamere Maseresha Desalegn Mekashe Getenet Mersha Asefaw Minase Ayeza Misganaw Mandefero Misganaw Temesegen Moges Necho Mohamed Yenus Mohammed Tefera Mulatu Birhanu Mulatu Gossa Muluken Tsegaye Musa Jemale Rehima Jemal Samueal Gedamu

Samueal Nebiyu Samuel Ayalew Seid Mohamed Seid Mohmmed Girmiso Selamawit Mandefero Semegnaw Gechew Senia Getnet Senbeto Tamiru Shegaw Germew Shemesu Yasin Shewit W/Gebereai Sisay Dagnew Solomon Samuel Solomon Adisse Solomon Zenebe Tadesse Semie Tenaw Bave Tesfaye Asefa Tigiest Mitku Tilahun Mekonnen Tilahun Worku Tofik Awel Tollera Dula Tolosa Gubu Tsegay Amsalu Usman Mohamed Wakena Gurmesa Yigremu Asmare Yishewase Beyene Yokabed Ababa Zeleke Mengist Zewdu Chere

REPORT WRITING

Samueal Misganaw

Chapter 1. Overview of the Health System in Ethiopia

Tsedeke Mathewos

Fikreselassie Getachew

Chapter 2. Methodology

Girum Taye

Chapter 3. Facility-level Infrastructure, Resources, Management and Support, Service Availability, Ouality Assurance System, and Health Information System

Gadissa Lemecha Yohannes Kenne Tesfaye Bikes Getahun Ketema Muluneh Leta Tagesu Mariamawet Teshome

Chapter 4. Child Health and Immunisation Services

Dr. Amare Tariku Woldemariam
Dr. Abdulhalic Workicho
Dr. Yared Tadesse Cherinet
Agazi Ameha Ambaye

Chapter 5. Family Planning Services

Lemma Gutema Tewabe Manaye Abreham Kassahun

Chapter 6. Antenatal Care Services

Yonatan Mamo Lijalem Bereket Yakob Yota Dr. Atkure Defar Meseret Feleke Negash Etenesh G/Yohannes

Chapter 7. Delivery and Newborn Care

Gebeyaw Molla Dr. Tadesse Guadu Dr. Zewditu Abddisa Denu

Chapter 8. HIV/AIDS and Sexually Transmitted Infections

Tefera Taddelle Tezera Tadele Mumina Fantahun

Chapter 9. Non-communicable Diseases

Ashenif Tadele Tekalegn Moges Dr. Mussie Gebremicheal

Chapter 10. Tuberculosis

Dr. Abraham Alemayehu

Chapter 11. Malaria

Dr. Kedir Seid Ahmed Mamo Dereje Alemu

Chapter 12. Neglected Tropical Diseases

Ashenif Tadele Tekalegn Moges Dr. Mussie Gebremicheal

Chapter 13. Health Provider Clinical Knowledge

Fikreselassie Getachew

Review Overall

Dr. Theodros Getachew Hamdy Moussa Fikreselassie Getachew

ICF

Joan Wardell Hamdy Moussa Bradley Janocha Gulnara Semenov Sarah Balian Natalie Shattuck Alemtsehay Beru Sara Riese Diane Stoy Rajendra Lal Dangol Shireen Assaf Sam-Omar Hall Mamadou Diallo Peter Redvers-Lee Sidney Moore Claudia Marchena Chris Gramer Greg Edmondson Ruilin Ren

USAID/ETHIOPIA

Gebeyehu Abelti

		S H	(2)		SELECTED FOR HEALTH WORK INTERVIEW	10	02	03	04	05	90	07	80	60	10	11	12	13	14	15	16	17	18	19	20	E: 2
		SERVICES DDE IN INDICATE NNAIRE.	(9)		ІИТЕRVІЕWED ІИУЕИТОRY	10	02	03	04	05	90	07	80	60	10	11	12	13	14	15	16	17	18	19	20	PROVIDER GENDER MALE: 1 FEMALE: 2
	CODE	N ON THE CATION CO ILITY" TO I			OTHER CLIENT SERVICES																					25 PRC 26 27 28 44 43 95
	INTERVIEWER CODE	LIST ALL CLINICAL STAFF / PROVIDERS WHO ARE PRESENT TODAY IN THIS FACILITY. COMPILE THIS LIST AS THE TEAM MOVES FROM ONE SERVICE AREA (OR DEPARTMENT) TO ANOTHER OBTAINING INFORMATION ON THE SERVICES THAT THE FACILITY PROVIDERS AND FOR WHICH INVENTORY SECTIONS ARE BEING COMPLETED, AND/OR FOR WHICH CLIENT-PROVIDER OBSERVATIONS ARE BEING DONE. WRITE THE HEADINGS UNDER COLUMN 5 "SERVICES PROVIDED IN FACILITY" TO INDICATE THE SERVICE THAT THE PROVIDER PROVIDES IN THE FACILITY. IN COLUMN 6 "INTERVIEWED FOR INVENTORY", CIRCLE THE LINE NUMBER IF THE PROVIDER WAS INTERVIEWED FOR ANY SECTION OF THE INVENTORY QUESTIONNAIRE. FINALLY, IN COLUMN 7 "SELECTED FOR HEALTH WORKER INTERVIEW" CIRCLE THE LINE NUMBER IF THE PROVIDER WEINTOWID HEALTH WORKER QUESTIONNAIRE.			CONDUCT LABORATORY TESTS																					O ABOVE NICAL STAFF
		MENT) TO ONE. WRIT DER COLU EWED FOR			SURGERY																					LABORATORY TECHNOLOGIST. LABORATORY TECHNICIAN. MICROBIOLOGIST. BIO-MEDICAL ENGINEER. HEALTH EXTENSION WORKER LEVEL 3. HEALTH EXTENSION WORKER LEVEL 4. OTHER CLINICAL STAFF NOT LISTEI
F VISIT		DEPARTA SEING DC NGS UNC INTERVIE HE INDIV			СНІГВ НЕУГІН																					TECHNO SIST ENGINEE NSION W NSION W ICAL ST IL QUALIF
DAY O	неетѕ	REA (OR I NS ARE E TE HEADI ER WAS I D WITH T		ACILITY "	FAM PLANNING																					LABORATORY TECHNICABORATORY TECHNICABORATORY TECHNICABORATORY TECHNICABORATH EXTENSION WHEALTH EXTENSION WHEALTH EXTENSION WHEALTH EXTENSION WHEALTH EXTENSION WHEALTH EXTENSION WOTHER CLINICAL STON TO TECHNICAL STON TO TECHNICAL QUALIF
E ON	N ALL 5 S	RVICE AF ERVATIO ROPRIAT PROVID		D IN F	DEFINEBL																					LABO LABO MICR BIO-N HEAL HEAL OTHI
AILABI	ISTED OF	1 ONE SE DER OBS THE APP ER IF THE	(2)	ROVIDE	TOTM9																					
: HEALTH WORKERS AVAILABLE ON DAY OF VISIT	TOTAL NUMBER OF PROVIDERS LISTED ON ALL 5 SHEETS	EAM MOVES FROM ICH CLIENT-PROVIII CHECK MARKS IN ETHE LINE NUMBERS IS SELECTED TO		SERVICES PROVIDED IN FACILI	ANTENATAL GRAE																					12 14 15 16 16 17 17 17 18 18 18 3GICAL OFFICER (IESO) 21
ALTH V	NUMBE	AS THE 1 FOR WH ER". PUT Y", CIRCL PROVIDE			ИСD																					NURSE (DIPLOMA). NURSE (BSc). PUBLIC HEALTH NURSE. MIDWIFES (BSc). MIDWIFES (DIPLOMA). SPECIALIZED NURSE INCLUDING NEONA 18 INTEGRATED EMERGENCY SURGICAL OFFICER (IESO).
M: HE/	TOTAL	HIS LIST AND/OR 4 "GENDI VENTOR' VENTOR'		TMENT	ITS																					
G FOR		OMPILE T IPLETED COLUMN D FOR IN		DIAGNOSIS/TBEATMENT	8T																					A) NURSE OMA) ERGENCY S LABORATOI
STAFF LISTING FORM		SILITY. CO SING COM UNDER (ERVIEWE		DIAGNO	AIAAJAM																					NURSE (DIPLOMA). NURSE (BSc). PUBLIC HEALTH NURSE. MIDWIFES (BSc). MIDWIFES (DIPLOMA). SPECIALIZED NURSE INCLUDIN INTEGRATED EMERGENCY SUF MISC IN MEDICAL LABORATORY
TAFF		THIS FAC S ARE BE GENDER N 6 "INTE			HIV/AIDS RELATED																					NURSE (DIPLOM. NURSE (BSc) PUBLIC HEALTH MIDWIFES (BSc). MIDWIFES (DIPLC SPECIALIZED NU INTEGRATED EM
0	HEALTH FACILITY NAME:	ODAY IN SECTION: WIDER'S I COLUMI			COUNSELING HIV																					Z Z G Z Z 5 5 Z Z
	H FACILI	ESENT TENTORY: THE PRODUCT IN INC. IN		T	PRESCRIBE AF																					NAECOLO 04 NAECOLO 04 NAECOLO 05
	HEALT	ARE PR CH INVE CH INVE THE FA	(4)		GENDEK CODE																					YNAEC
	П	SS WHO, OR WHIC	(3)	N	PROVIDER QUALIFICATIO																					DER QUALIFICATION CATEGORY: GENERAL PRACTITIONER. MD SPECIALIST. GENERAL SURGEON. MD SPECIALIST. OBSTETRICIAN AND GYNAECOLO 04 MD SPECIALIST. INTERNIST. MD SPECIALIST. PEDIATRICIAN. MD SPECIALIST. PEDIATRICIAN. MD PSYCHIATRIST OTHER MD SPECIALIST, INCLUDING SERVICE SPE.09 HEALTH OFFICER.
	Н	OVIDER AND FI FICATIO PROVI			ER																					TEGOR FR AL SUF TRICIAL VIST RICIAN
		FF / PR(QUALIF OVIDER OVIDER			NAME OF PROVIDER																					ION CA TITIONE GENEF OBSTE INTERN PEDIAT 3T :IALIST,
	<u> </u>	LL STAFITY PR(VIDER HE PR(JMN 7')	(2)		IE OF P																					IFICAT PRAC' ALIST: ALIST: ALIST: ALIST: ALIST: ALIST: O SPEC
	NUMBE	CLINICA E FACIL 3 "PRO THAT T IN COLI			NAN																					DER QUALIFICATIOI GENERAL PRACTIT MD SPECIALIST: GE MD SPECIALIST: OF MD SPECIALIST: IN MD SPECIALIST: PE MD PSYCHIATRIST OTHER MD SPECIA HEALTH OFFICER.
	FACILITY NUMBER	LIST ALL I THAT THE COLUMN SERVICE FINALLY,	(1)		PROV SERIAL NUMBER	10	02	03	90	05	90	07	80	60	10	11	12	13	14	15	16	17	18	19	20	PROVIDER QUALIFICATION CATEGORY: GENERAL PRACTITIONER MD SPECIALIST: GENERAL SURC MD SPECIALIST: INTERNIST MD SPECIALIST: INTERNIST MD SYCHIATRIST OTHER MD SPECIALIST, INCLUDI HEALTH OFFICER


		S THE	(2)			SELECTED FO HEALTH WORI INTERVIEW	21	22	23	24	25	26	27	28	29	30	31	32	33	34	35	36	37	38	39	40	ENDER: 1 .E: 2
		SERVICE ODE IN INDICATE NNAIRE.	(9)		RO4 C	INTERVIEWEI INVENTORY	21	22	23	24	25	26	27	28	29	30	31	32	33	34	35	36	37	38	39	40	PROVIDER GENDER MALE: 1 FEMALE: 2
	ЭОЕ	ON ON THE ICATION CO CILITY" TO I			11	OTHER CLIEN SERVICES																					25 PRC 26 27 28 44 43 95
	INTERVIEWER CODE	LIST ALL CLINICAL STAFF / PROVIDERS WHO ARE PRESENT TODAY IN THIS FACILITY. COMPILE THIS LIST AS THE TEAM MOVES FROM ONE SERVICE AREA (OR DEPARTMENT) TO ANOTHER OBTAINING INFORMATION ON THE SERVICES COLUMN 3 "PROVIDES AND FOR WHICH INVENTORY SECTIONS ARE BEING COMPLETED, AND/OR FOR WHICH CLERT-PROVIDER OBSERVATIONS ARE BEING DONE. WRITE THE HEALTH WORKERYS GLALIFICATION CODE IN COLUMN 3 "PROVIDER QUALIFICATION CODE", AND THE PROVIDER UNDER COLUMN 4 "GENDER". PUT CHECK MARKS IN THE APPROPRIATE HEADINGS UNDER COLUMN 6 "INTERVIEWED FOR INVENTORY", CIRCLE THE LINE NUMBER IF THE PROVIDER WAS INTERVIEWED FOR ANY SECTION OF THE INVENTORY QUESTIONNAIRE. SERVICE THAT THE PROVIDER PROVIDER OBSERVED OF THE LINE NUMBER IF THE PROVIDER WES INTERVIEWED FOR ANY SECTION OF THE INVENTORY QUESTIONNAIRE.			,	TDUGNOD KABATARADBAL TESTS																					ED ABOVE
		IENT) TO NE. WRI ER COLU WED FOI DUAL HE				SURGERY																					LOGISTRANRRANRR
: VISIT		EPARTM EING DO IGS UND VTERVIE'			Н	CHILD HEALT																					TECHNOI TECHNIC ST NGINEER ISION WC ISION WC CAL STA
AY OF		EA (OR D US ARE B E HEADIN ER WAS IN		CILITY	10	FAM PLAUNIN																					LABORATORY TECHNOLOGIST
E ON D		VICE ARI RVATION OPRIATE PROVIDE		IN FA		DELIVERY																					LABOF LABOF MICRC BIO-ME HEALT HEALT OTHE
ILABLE		ONE SER ER OBSE HE APPR IF THE F	(2)	OVIDE		PMTCT																					
: HEALTH WORKERS AVAILABLE ON DAY OF VISIT		EAM MOVES FROM (CH CLIENT-PROVID) CH CLIENT-PROVID) CHECK MARKS IN TE THE LINE NUMBEF IN IS SELECTED TO		SERVICES PROVIDED IN FACILITY		DNA																					12 14 16 16 NEONA 18 18 3GICAL OFFICER (IESO) 21
LTH M		AS THE T FOR WHI FR". PUT "", CIRCL PROVIDE				NCD																					NA 18 OFFICE
M: HEA		AND/OR! AND/OR! T'GENDE F'TENTORY T'ENTORY			rment	ITS																					Z = \
STAFF LISTING FORM		MPILE TH PLETED, OLUMN 2 FOR IN			DIAGNOSIS/TREATI	8T																					NURSE (DIPLOMA)
ISTIN(LITY. CO NG COMI JNDER C RVIEWE THE LINE			DIAGNOS	AIAAAM																					LOMA)) ALTH NUF SSc) DIPLOMA D NURSE COLLAE
raff L		HIS FACI ARE BEI SENDER (6 "INTEI				AIV/AIDS RELATED																					NURSE (DIPLOMA) NURSE (BSc) PUBLIC HEALTH NURSE. MIDWIFES (BSc) MIDWIFES (DIPLOMA) SPECIALIZED NURSE INC INTEGRATED EMERGENC
S.		DAY IN TECTIONS IDER'S GCOLUMN ERVIEW"				HIV COUNSEL																					UN U
		SENT TC NTORY SI HE PROV ILITY. IN C			ТЯ/	PRESCRIBE ♪																					01 02)LO 04 05 06 07 PE 09
		RE PRE H INVEN, AND T HE FAC	(4)			GENDER																					NAECOLO 04 NAECOLO 04 NACOLO 05 NACO
		WHO AR CODE" ES IN TH	(3)	300	ои сс	PROVIDER QUALIFICATIO																					AND GYNAECOL AND GSNAECOL
	FACILITY NUMBER	LIST ALL CLINICAL STAFF / PROVIDERS WHO ARE PRESENT TODAY IN THIS FACILITY. COMPILE THI CALLYT THE FACILITY PROVIDES AND FOR WHICH INVENTORY SECTIONS ARE BEING COMPLETED, A COLUMN 3 "PROVIDER WALFIFCATION CODE", AND THE PROVIDERS GENDER UNDER COLUMN 4" SERVICE THAT THE PROVIDER PROVIDES IN THE FACILITY. IN COLUMN 6 "INTERVIEWED FOR INVENTALLY, IN COLUMN 7 "SELECTED FOR HEALTH WORKER INTERVIEW" CIRCLE THE LINE NUMBER	(2)			NAME OF PROVIDER																					PROVIDER QUALIFICATION CATEGORY: GENERAL PRACTITIONER
	FACIL	LIST AL THAT T COLUN SERVIC FINALL	(1)			PROV SERIAL NUMBER	21	22	23	24	25	26	27	28	29	30	31	32	33	34	35	36	37	38	39	40	PROVII

		S THE	(7)			SELECTED FO HEALTH WORI INTERVIEW	41	42	43	44	45	46	47	48	49	50	51	52	53	54	55	56	57	58	59	09	. 2 HDER:
		SERVICE: DDE IN NDICATE INAIRE.	(9)	В		итеруіеме: ТЯОТИЭVИІ	41	42	43	44	45	46	47	48	49	20	51	52	53	54	55	56	57	58	59	9	PROVIDER GENDER: MALE: 1 FEMALE: 2
	DDE	ON ON THE SICATION CC			П	OTHER CLIEN																					PROVI
	INTERVIEWER CODE	LIST ALL CLINICAL STAFF / PROVIDERS WHO ARE PRESENT TODAY IN THIS FACILITY. COMPILE THIS LIST AS THE TEAM MOVES FROM ONE SERVICE AREA (OR DEPARTMENT) TO ANOTHER OBTAINING INFORMATION ON THE SERVICES THAT THE FACILITY PROVIDES AND FOR WHICH INVENTORS ARE BEING COMPLETED, AND/OR FOR WHICH CHECK MARKS OBSERVATIONS ARE BEING DONE. WRITE THE HEALTH WORKERYS QUALIFICATION CODE IN COLUMN 3 "PROVIDER QUALIFICATION CODE", AND THE PROVIDER'S GENDER UNDER COLUMN 4 "GENDER". PUT CHECK MARKS IN THE APPROPRIATE HEADINGS UNDER PROVIDED IN FACILITY. TO INDICATE THE SERVICE THAT THE PROVIDER PROVIDES IN THE FACILITY. IN COLUMN 6 "INTERVIEWED FOR INVENTORY", CIRCLE THE LINE NUMBER IF THE PROVIDER WAS INTERVIEWED FOR ANY SECTION OF THE INVENTORY QUESTIONNAIRE.			J	CONDUCT LABORATORY TESTS																					LABORATORY TECHNOLOGIST
		ENT) TO NE. WRIT ER COLU I WED FOR DUAL HE				SURGERY																					LABORATORY TECHNOLOGIST
VISIT		EPARTM EING DOI IGS UNDE VTERVIEN			Н	CHILD HEALT																					CHNOLO CHNICIAN SINEER ON WOR ON WOR UALIFICA
AY OF		EA (OR D IS ARE BI E HEADIN R WAS IN		CILITY	ıe	FAM PLAUNIN																					LABORATORY TECHNOLOG ILABORATORY TECHNICIAN MICROBIOLOGIST
E ON D		VICE ARI RVATION OPRIATE PROVIDE		IN FA		DEFINEBL																					LABORA¹ LABORA¹ MICROBI BIO-MED HEALTH HEALTH OTHER
ILABLI		ONE SER ER OBSE 'HE APPR 'IF THE I	(2)	OVIDE		PMTCT																					
: HEALTH WORKERS AVAILABLE ON DAY OF VISIT		EAM MOVES FROM I CH CLIENT-PROVIDI CHECK MARKS IN T E THE LINE NUMBEF IR IS SELECTED TO		SERVICES PROVIDED IN FACILITY		DNA																					12 14 15 16 17 18 18 FICER (IESO) 21
LTH M		AS THE T FOR WHI ER" : PUT (", CIRCLI				ИСD																					
M: HEA		HIS LIST / AND/OR 4"GENDE VENTORN R IF THE			TMENT	ITS																					NURSE (DIPLOMA). NURSE (BSC). PUBLIC HEALTH NURSE. MIDWIFES (BSC). MIDWIFES (DIPLOMA). SPECIALIZED NURSE INCLUDING NEONA 18 INTEGRATED EMERGENCY SURGICAL OFFIRMSC IN MEDICAL LABORATORY.
STAFF LISTING FORM		MPILE TI PLETED, COLUMN A			DIAGNOSIS/TREATM	8T																					NURSE (DIPLOMA)
LISTIN		ILITY. CC ING COM UNDER C FRUEWEI			DIAGNOS	AIAAAM																					OMA) TH NURS Sc) IPLOMA). NURSE I EMERGE
TAFF		THIS FAC S ARE BE GENDER 6 6 "INTE			-	AIV/AIDS GELATED																					NURSE (DIPLOMA) NURSE (BSc) PUBLIC HEALTH NURSE MIDWIFES (BSc) MIDWIFES (DIPLOMA) SPECIALIZED NURSE IN INTEGRATED EMERGEN MSC IN MEDICAL LABOR
S		ODAY IN THE SECTIONS VIDER'S COLUMN				HIV COUNSEL																					NUR NUR PUBI MIDV SPEC INTE
		ESENT TENTORY (STATE PRO CILITY. IN			TA	ькезсківе ⊬																					.: 01 OG 04 OG 05 OG 09 CC 09
		ARE PR CH INVE E", AND THE FAC	(4)			GENDEK CODE																					01 MAECOLOG 04 06 06 07 07 07 07 07 07 07 07 07 07
		SS WHO TOR WHI	(3)		NO	PROVIDER QUALIFICATIO																					EON
	FACILITY NUMBER	LL CLINICAL STAFF / PROVIDEF THE FACILITY PROVIDES AND F MN 3 "PROVIDER QUALIFICATIC SE THAT THE PROVIDER PROV. Y, IN COLUMN 7 "SELECTED F	(2)			NAME OF PROVIDER																					PROVIDER QUALIFICATION CATEGORY: GENERAL PRACTITIONER. MD SPECIALIST: GENERAL SURGEON. MD SPECIALIST: OBSTETRICIAN AND GYNAECOLOG 04 MD SPECIALIST: INTERNIST. MD SPECIALIST: PEDIATRICIAN. MD SYCHIATRIST OTHER MD SPECIALIST, INCLUDING SERVICE SPEC 09 HEALTH OFFICER.
	FACIL	LIST AI THAT 1 COLUN SERVIC FINALL	(1)			PROV SERIAL NUMBER	41	42	43	44	45	46	47	48	49	50	51	52	53	54	55	99	57	58	59	60	PROVIDEF GEI MD MD MD MD MD MD HE/

	П	S THE	(7)	;	SELECTED FOR NTERVIEW	6	62	63	64	65	99	67	89	69	70	7.1	72	73	74	75	9/	77	78	79	80	ENDER:
		E SERVICE SODE IN INDICATE DNNAIRE.	(9)	80	NTERVIEWED FO		62	63	64	65	99	29	89	69	7.0	7.1	72	73	74	75	92	77	78	79	80	PROVIDER GENDER MALE: 1 FEMALE: 2
	ODE	ON ON THE FICATION C CILITY" TO Y QUESTIC			OTHER CLIENT																					25 PR 26 27 28 42 43 95
	INTERVIEWER CODE	LIST ALL CLINICAL STAFF / PROVIDERS WHO ARE PRESENT TODAY IN THIS FACILITY. COMPILE THIS LIST AS THE TEAM MOVES FROM ONE SERVICE AREA (OR DEPARTMENT) TO ANOTHER OBTAINING INFORMATION ON THE SERVICES BY AND FOR WHICH INVENTORY SECTIONS ARE BEING DONE. WRITE THE HEALTH WORKERS QUALIFICATION CODE IN COLUMN 3" PROVIDES AND FOR WHICH INVENTORS GENDER UNDER COLUMN 4" GENDER". PUT CHECK MARKS IN THE APPROPRIATE HEADINGS UNDER COLUMN 5" SERVICES PROVIDED IN FACILITY" TO INDICATE THE SERVICES THAT THE PROVIDER PROVIDES IN THE FACILITY. IN COLUMN 6 "INTERVIEWED FOR INVENTORY", CIRCLE THE LINE NUMBER IF THE PROVIDER WAS INTERVIEWED FOR ANY SECTION OF THE INVENTORY QUESTIONNAIRE. FINALLY, IN COLUMN 7 "SELECTED FOR HEALTH WORKER INTERVIEW" CIRCLE THE LINE NUMBER IS SELECTED TO BE INTERVIEWED WITH THE INDIVIDUAL HEALTH WORKER QUESTIONNAIRE.			CONDUCT ABORATORY STST	- 1 0																				LABORATORY TECHNOLOGIST. LABORATORY TECHNICIAN. MICROBIOLOGIST. BIO-MEDICAL ENGINEER. HEALTH EXTENSION WORKER LEVEL 3. HEALTH EXTENSION WORKER LEVEL 4. OTHER CLINICAL STAFF NOT LISTED ABOVE NO TECHNICAL QUALIFICATION/NON CLINICAL STAFF
		MENT) TO NIE. WRI PER COLL WED FOI			PURGERY	3																				LOGIST. SIAN R. ORKER L ORKER L AFF NO
F VISIT		DEPARTA SEING DC NGS UND NTERVIE HE INDIV			HTJA3H QJIH)																				TECHNO TECHNIC SIST ENGINEE NSION W NSION W NSION W ICAL ST
OAY OI		KEA (OR I NS ARE E E HEADII ER WAS I		CILITY	SAM PLANNING	I																				LABORATORY TECHNOLOG LABORATORY TECHNICIAN MICROBIOLOGIST
E ON [AVICE AF ERVATIOI ROPRIAT PROVIDE RVIEWEI		D IN FA	DEFINEBL	l																				LABOI LABOI MICRO BIO-M HEAL' OTHE
ILABL		ONE SEI DER OBSI THE APP TR IF THE	(2)	SOVIDE	TOTM	I																				
: HEALTH WORKERS AVAILABLE ON DAY OF VISIT		IFAM MOVES FROM ICH CLIENT-PROVIICH CLIENT-PROVIICHECK MARKS IN LETHE LINE NUMBERE IS SELECTED TO		SERVICES PROVIDED IN FACILITY	уис	,																				12 14 15 16 NEONA 18 17 17 17 17 18 3GICAL OFFICER (IESO) 21
\∟тн и		AS THE T FOR WHI ER". PUT Y", CIRCL PROVIDE		-	NCD	I																				NURSE (DIPLOMA) NURSE (BSC) MIDWIFES (BSC) MIDWIFES (BSC) MIDWIFES (DIPLOMA) SPECIALIZED NURSE INCLUDING NEONA 18 INTEGRATED EMERGENCY SURGICAL OFFICER (IESO) MSC IN MEDICAL LABORATORY
		HIS LIST AND/OR 4 "GENDI VENTOR' R IF THE			E ITS	;																				
STAFF LISTING FORM		OMPILE T APLETED COLUMN D FOR IN			DIAGNOSIS/TREATMENT BT B	-																				NURSE (DIPLOMA)
LISTIN		SILITY. CO SING CON UNDER (ERVIEWE			DIAGNO NALARIA	ı																				PLOMA). ic) ALTH NU (BSc) (DIPLOM ED NURS ED EMER DICAL LA
TAFF		THIS FAC S ARE BE GENDER N 6 "INTE			SELATED SELATED																					NURSE (DIPLOM NURSE (BSC) PUBLIC HEALTH MIDWIFES (BSC), MIDWIFES (DIPLC SPECIALIZED NU INTEGRATED EM
0)		ODAY IN SECTION: NIDER'S I COLUMI TERVIEW			ND TESTING NUD TESTING)																				Z Z G Z Z b Z Z
		ESENT TENTORY STHE PROCULITY. IN			тяе эсіве рит	I																				01 NAECOLO 02 NAECOLO 04 05 VICE SPE 09
		ARE PR CH INVE THE FA	(4)		SENDEB CODE	_																				3YNAECOLO
		S WHO / OR WHIC IN CODE DES IN T	(3)		ROVIDER NUALIFICATION	—																				Y: GGEON A AND G
	FACILITY NUMBER	LIST ALL CLINICAL STAFF / PROVIDERS WHO ARE PRESENT TODAY IN THIS FACILITY. COMPILE THI WATT THE FACILITY PROVIDES AND FOR WHICH INVENTORY SECTIONS ARE BEING COMPLETED, A COLUMN 3 "PROVIDER QUALIFICATION CODE", AND THE PROVIDER'S GENDER UNDER COLUMN 4" SERVICE THAT THE PROVIDER PROVIDES IN THE FACILITY. IN COLUMN 6 "INTERVIEWED FOR INVERINALLY, IN COLUMN 7 "SELECTED FOR HEALTH WORKER INTERVIEW" CIRCLE THE LINE NUMBER	(2)		- NAME OF PROVIDER																					PROVIDER QUALIFICATION CATEGORY: GENERAL PRACTITIONER. MD SPECIALIST: GENERAL SURGEON. MD SPECIALIST: OBSTETRICIAN AND GYNAECOLO 04 MD SPECIALIST: INTERNIST. MD SPECIALIST: PEDIATRICIAN. MD PSYCHIATRIST OTHER MD SPECIALIST; INCLUDING SERVICE SPE:09 HEALTH OFFICER.
	FAC	LIST. THAT COL! SERV FINAI	(1)		PROV SERIAL NUMBER	61	62	63	64	65	99	29	89	69	02	1.4	72	23	74	75	9/	77	78	62	80	PRO

		<u>ج</u>	(2)			ECTED FOR ALTH WORK WEIVER	ΉΕ	81	82	83	84	85	98	87	88	89	06	91	92	93	94	92	96	97	86	66	ENDER:							
		CHARGE O RITE THE MDED IN	(9)	В	FOI	ERVIEWED		81	82	83	84	85	86	87	88	89	90	91	92	93	94	95	96	97	98	99	PROVIDER GENDER: MALE: 1 FEMALE: 2							
	ODE	ACILITY IN ST AT 99. W ICES PROV Y.			Т	SAICES HEB CLIENT																					25 26 27 27 28 44 44 95							
	INTERVIEWER CODE	'HIS INFORMATION FROM THE F. UCH PROVIDERS, STOP THE LIS HEADINGS IN COLUMN 5" SERVI OF THIER WORK IN THE FACILIT				TOUGN YAOTAAOS STS	IΑJ																				LABORATORY TECHNOLOGIST. LABORATORY TECHNICIAN. MICROBIOLOGIST. BIO-MEDICAL ENGINEER. HEALTH EXTENSION WORKER LEVEL 3. HEALTH EXTENSION WORKER LEVEL 4. OTHER CLINICAL STAFF NOT LISTED ABOVE NO TECHNICAL QUALIFICATION/NON CLINICAL STAFF							
		. OBTAIN T LIST ALL S ROPRIATE I E AS PART				ВСЕВУ	ns																				LABORATORY TECHNOLOGIST							
= VISIT		DUR VISIT PACE TO THE APPE PROVIDE			ŀ	нтлаэн Ол	СН																				LABORATORY TECHNOLC LABORATORY TECHNICIA MICROBIOLOGIST BIO-WEDICAL ENGINEER. HEALTH EXTENSION WOF HEALTH EXTENSION WOF OTHER CLINICAL STAF NO TECHNICAL QUALIFIC							
DAY OF		AY OF YC NOUGH SI ARKS IN '		CILITY	9	N PLANNING	FAI																				LABORATORY TECH LABORATORY TECH MICROBIOLOGIST BIO-MEDICAL ENGIN HEALTH EXTENSION HEALTH EXTENSION OTHER CLINICAL !							
E ON DA		ON THE DIS NOT ENCHECK M		D IN FA		LIVERY	DE																				LABO LABO MICR BIO-W HEAL-W HEAL-W							
AILABI	INTERVIEWER CODE INTERVIEWER INT	(2)	ROVIDE		101	Мd																												
HEALTH WORKERS AVAILABLE ON DAY OF VISIT			SERVICES PROVIDED IN FACILITY		Jatanət 39																					12 14 15 16 16 17 17 NEONA 18 18 IICAL OFFICER (IESO) 21								
\LTH W					a	ИС																				NURSE (BIPLOMA). NURSE (BSc). PUBLIC HEALTH NURSE. MIDWIFES (BSc). SPECIALIZED NURSE INCLUDING NEONA 18 SPECIALIZED NURSE INCLUDING NEONA 18 INTEGRATED EMERGENCY SURGICAL OFFICER (IESO) MSc IN MEDICAL LABORATORY.								
		CILITY BUT WHO AF Y, OR ABSENT FOR DE" , AND THE GEN ASK THE INCHARG			_		TMENT		ITS																				E VCLUDING NEC NCY SURGICAL					
STAFF LISTING FORM:								DIAGNOSIS/TREATMENT		ВT																				NURSE (DIPLOMA). NURSE (BSc). PUBLIC HEALTH NURSE MIDWIFES (BSc)				
LISTIN		IN THE FA THAT DA ATION CO FACILITY					DIAGNC	AIRAL	ΑM																				NURSE (DIPLOMA) NURSE (BSc) PUBLIC HEALTH NURSE MIDWIFES (BSc) MIDWIFES (DIPLOMA) SPECIALIZED NURSE INC. INTEGRATED EMERGENA MSC IN MEDICAL LABORA MSC IN MEDICAL LABORA					
STAFF	WORK IN 3N DUTY T UALIFICAT \$ IN THE FA															SUPPS LATED	ΛIH																	
		(ERS WHICK, NOT COVIDER (PROVIDE				UNSELING V																												
		TH WORF SE OUT S MN 3"PR ROVIDER			TЯ	ESCRIBE A																					01 VECOLO 04 VECOLO 05 VECOLO 05 VEC							
		F HEAL: Y MAY E N COLU THE PF	(4)			DE NDER	၀၁																				GYNAE							
		AMES C NN. THE CODE I E THAT	(3)		N	OVIDER ALIFICATIO																					RY: JRGEON AN AND AN AND AN AND AN AND							
	ir	A TO COMPILE THE NA WLEDGEABLE PERSO ER'S QUALIFICATION I NDICATE THE SERVICI	(2)			NAME OF PROVIDER																					PROVIDER QUALIFICATION CATEGORY: GENERAL PRACTITIONER. MD SPECIALIST: GENERAL SURGEON. MD SPECIALIST: OBSTETRICIAN AND GYNAECOLO 04 MD SPECIALIST: INTERNIST. MD SPSCHIATIST OTHER MD SPECIALIST; INCLUDING SERVICE SPE 199 HEALTH OFFICER							
	FACILITY NUMBER	HS FORM HER KNO H WORK TY" TO II				Ż																					DER (GENI MD S MD							

2021 ETHIOPIA SERVICE PROVISION ASSESSMENT SURVEY
INVENTORY QUESTIONNAIRE



FACILITY IDENTIFICATION

001* OFFICIAL NAM	IE OF FACILITY			
002* LOCATION OF	FACILITY (LOCALITY)			
003* REGION/CITY	ADMINISTRATION CODE		NAME	
003A* ZONE/SUB CIT	Y CODE		NAME	
004* WOREDA	CODE		NAME	
004A* TOWN	CODE		NAME	
004B* KEBELE	CODE	<u> </u>	NAME	
005* FACILITY ID N	UMBER	 		
REFERRAL GENERAL H PRIMARY H HEALTH CE HEALTH PO HIGHER CLI MEDIUM CL LOWER CLI 007* MANAGING AL GOVERNME OTHER GOV PRIVATE-FO NGO (MISSI 008 URBAN/RURAI URBAN . RURAL . 008A* FACILITY OPE FULLY FUN FULLY FUN PARTIALLY	HOSPITAL OSPITAL OSPITAL INTER OST INIC INIC INIC INIC INTER	JCTION OR EXPANSION UNDER EXPA	RAL POLICE)	
	INIT	ERVIEWER VI	SITS	
	1	2	3	FINAL VISIT
DATE (GREGORIAN CALENDAR)				DAY MONTH YEAR 2 0 2
INTERVIEWER NAME RESULT				INT. CODE RESULT
RESULT CODES (LAST 1 = FACILITY COMPLET 2 = FACILITY RESPOND 3 = POSTPONED / PAR 4 = FACILITY REFUSED 5 = FACILITY CLOSED / 6 = OTHER	TED DENTS NOT AVAILABLI TIALLY COMPLETED)			. <u>-</u>

TOTAL NUMBER OF PROVIDER INTERVIEWS AND OBSERVATIONS, TOTAL # OF CLIENT VISITS

TOTAL NUMBER OF PROVIDERS INTERVIEWED		_	TOTAL CLIEN VISIT	NT
TOTAL NUMBER OF ANC OBSERVATIONS				
TOTAL NUMBER OF FAMILY PLANNING OBSERVATIONS				
TOTAL NUMBER OF SICK CHILD OBSERVATIONS				

FACILITY GEOGRAPHIC COORDINATES

SET DEFAULT SETTINGS FOR GPS UNIT										
STAND IN A LOCATION AT THE ENTRANCE OF THE FACILITY WITH PLAIN VIEW OF THE SKY										
INSERT GPS DONGLE IN TABLET (WITHOUT USB PORT) AND WAIT UNTIL DATA BECOMES AVAILABLE										
THE PROGRAMM WILL AUTOMATICALLY ENTER THE WAYPOINT NAME AS A COPY OF THE FACILITY ID NUMBE										
IF THE DONGLE CAN COLLECT THE GPS DATA THEN THE ELEVATION, LATITUDE AND LONGITUDE FIELDS WILL AUTOMATICALLY BE FILLED										
IF FOR WHATEVER REASON THE DONGLE CANNOT COLLECT THE GPS DATA THEN THE FOLLOWING MESSAGE WILL BE DISPLAYED: "GPS DATA COULD NOT BE COLLECTED AT THIS TIME"										
SHOULD THEN ENTER "9999" FOR ELEVATION AND THE PROGRAM WILL SKIP TO Q100. WHEN CLOSING THE INVENTORY YOU WILL BE REMINDED THAT THE GPS DATA STILL NEEDS TO BE COLLECTED.										
010 WAYPOINT NAME (FACILITY NUMBER)	WAYPOINT NAME									
011 ELEVATION	ELEVATION									
012 LATITUDE	N/S a									
	DEGREES/DECIM b _ c _									
013 LONGITUDE	E/W a									
	DEGREES/DECIM b _ c _ c									

FACILITY VISUAL IDENTIFICATION

CREATE A DIRECTORY WITH THE NAME OF THE FACILITY TO MOVE THE PHOTOS TO THIS DIRECTORY AFTER THE PHOTOS HAVE BEEN TAKEN

TAKE 2 PHOTOS OF THE FACILITY AS PER THE INSTRUCTION BELOW:

PHOTO 1: PHOTO OF THE NAME OF THE HEALTH FACILITY, EITHER THROUGH CLOSE UP OF SIGN OR HANDWRITTEN ON PAPER PHOTO 2: STAND 20 TO 30 METERS BACK FROM CENTER OF ENTRANCE GATE OUTSIDE THE COMPOUND BUT FACING THE COMPOUND IN CASE PHOTOS CANNOT BE TAKEN OUTSIDE THE COMPOUND, THEN STAND AS CLOSE AS POSSIBLE TO THE FENCE IN THE SAME POSITION AS DESCRIBE.

FIND THE MANAGER, THE PERSON IN-CHARGE OF THE FACILITY, OR THE MOST SENIOR HEALTH WORKER RESPONSIBL SERVICES WHO IS PRESENT AT THE FACILITY. READ THE FOLLOWING GREETING: Good day! My name is We are here on behalf of Ethiopean Public Health Institite (EPHI) and the Federal M									
	nistry of H	ealth							
(FMOH) conducting a survey of health facilities to assist the government in knowing more about health services in Ethiopia.									
Now I will read a statement explaining the study.									
Your facility was selected to participate in this study. We will be asking you questions about various health services. Information collected about your facility during this study may be used by the EPHI, FMOH, organizations supporting services in your facility, and researchers, for planning service improvement or for conducting further studies of health services.									
Neither your name nor the names of any other health workers who participate in this study will be included in the dataset or in any report; however, there is a small chance that any of these respondents and facility name and location may be identified later. Still, we are asking for your help in order to collect this information. You may refuse to answer any question or choose to stop the interview at any time. However, we hope you will answer the questions, which will benefit the services you provide and the nation.									
If there are questions for which someone else is the most appropriate person to provide the information, we would appreciate if you introduce us to that person to help us collect that information. Data collection will take place (August – December, 2021), data will be released on July 2022 Datasets from this study will only be available for legitimate research purposes If you have any question regarding the survey please contact: Fikreselassie Getachew, CO Principle Investigator, EPHI, Addis Ababa, Ethiopia, Cell No.0913210444 At this point, do you have any questions about the study? Do I have your agreement to proceed?									
	2 0	2							
INTERVIEWER'S SIGNATURE INDICATING CONSENT OBTAINED DAY MONTH	YEA	IR .							
100 May I begin the interview? YES NO		→ STOP							
101 INTERVIEW START TIME (GREGORIAN TIME) HOURS MIN	TES								
YEAR WHEN OPERATION STARTED (GREGORIAN CALENDAR) YEAR DON'T KNOW 99	8								

EXPLAIN TO THE RESPONDENT AT THE START OF THIS INTERVIEW THAT THERE ARE QUESTIONS ON MANAGEMENT MEETINGS AND QUALITY ASSURANCE ACTIVITIES THAT REQUIRE LOOKING AT RECORDS OF THOSE MEETINGS AND ACTIVITIES. IT WILL THEREFORE BE HELPFUL IF RECORDS PERTAINING TO MANAGEMENT MEETINGS AND QUALITY ASSURANCE ACTIVITIES ARE GATHERED, IF THEY ARE NOT READILY AVAILABLE AT THE LOCATION WHERE YOU ARE CONDUCTING THE INTERVIEW.

EXPLAIN ALSO THAT THERE IS A SUBSECTION ON HEALTH STATISTICS (NUMBER OF OUTPATIENT VISITS AND INPATIENT DISCHARGES) FOR THE IMMEDIATE PAST ONE COMPLETE MONTH. IT WILL BE HELPFUL TO ALSO START GATHERING SUCH INFORMATION IF INFORMATION IS NOT READILY AVAILABLE WHERE THE INTERVIEW IS BEING CONDUCTED.

NOTE!!!!

THANK THE RESPONDENT AT THE END OF EACH SECTION OR SUBSECTION BEFORE PROCEDING TO THE NEXT DATA COLLECTION POINT

MODULE 1: GENERAL INFORMATION AND SERVICE AVAILABILITY

SECTION 1: GENERAL SERVICE AVAILABILITY AND INPATIENT SERVICES

SERVICE AVAILABILITY

102*	Does this facility offer any of the following client services? In other words, is there any location in this facility where clients can receive any of the following services:	YES	NO	DONE
01	Child vaccination services, either at the facility or as outreach.	1	2	
02	Growth monitoring services, either at the facility or as outreach	1	2	
03	Curative care services for children under age 5, either at the facility or as outreach	1	2	
04	Any family planning services including modern methods, fertility awareness methods (natural family planning), male or female surgical sterilization	1	2	
05	Antenatal care (ANC) services	1	2	
06	Services for the prevention of mother-to-child transmission of HIV. Services may be with ANC or with delivery services	1	2	
07	Normal delivery	1	2	
08	Diagnosis or treatment of malaria	1	2	
09	Diagnosis or treatment of STIs, excluding HIV	1	2	
10	Diagnosis, treatment prescription or treatment follow-up for TB	1	2	
11	HIV testing and counseling (HTC) services	1	2	
12	HIV/AIDS antiretroviral prescription or antiretroviral treatment follow-up services	1	2	
13	HIV/AIDS care and support services, including treatment of opportunistic infections and provision of palliative care	1	2	
14*	Diagnosis or management of non-communicable diseases, specifically diabetes, cardiovascular diseases, chronic respiratory conditions, chronic renal diseases, cancers.	1	2	
15	Minor surgical services, such as incision and drainage of abscesses and suturing of lacerations that do not require the use of a theatre?	1	2	
16	Cesarean delivery (Cesarean section)	1	2	
17	Laboratory diagnostic services, including any rapid diagnostic testing.	1	2	
18	Blood typing services	1	2	
19	Blood transfusion services	1	2	
20*	Neglected tropical diseases (e.g.: onchocerciasis, lymphatic filiarsis, schistosomiasis, soil transmitted helminthes, tracoma, dracunliasis, podoconiasis, leishmaniasis)	1	2	
21*	Pediatric emergency services	1	2	
22*	Pediatric inpatient services	1	2	
23*	Emergency services	1	2	
24*	Inpatient services	1	2	
26*	Intensive care unit (ICU) services	1	2	
27*	Surgical and orthopedic care services	1	2	
28*	Neonatology service	1	2	
29*	Diagnosis, management and follow up of case of mental, neurological and substance use disorders.	1	2	
30*	Adolescent health services			
31*	Abortion services	1	2	
32*	Maternity waiting home services	1	2	

INPATIENT SERVICES

110*	Does this facility routinely provide in-patient care?	YES
111	Does this facility have beds for overnight observation?	YES
112	Excluding any delivery and/or maternity beds, how many (overnight) or (in-patient) beds in total does this facility have for adults?	# OF OVERNIGHT/ INPATIENT ADULT BEDS
112A	Excluding any delivery and/or maternity beds, how many (overnight) or (in-patient) beds in total does this facility have for children?	# OF OVERNIGHT/ INPATIENT CHILD BEDS . DON'T KNOW

SECTION 2: GENERAL FILTER QUESTIONS

PROCESSING OF EQUIPMENT

200*	I have a few questions about how surgical equipment, such as speculums, forceps, and other metal equipment are processed for re-use in this facility. Are instruments that are used in the facility processed (i.e., sterilized or high level disinfected) for re-use?	YES. 1 NO. 2	→ 210
201	Is the final processing done in this facility, outside this facility, or both?	ONLY IN THIS FACILITY	

STORAGE OF MEDICINES

210	Does this facility store any medicines (including ARVs), vaccines or family planning commodities? PROBE	YES
211	CHECK Q102.04 FAMILY PLANNING SERVICES AVAILABLE	NO FAMILY PLANNING SERVICES 213
212	Are contraceptive commodities generally stored in the family planning service area, or are they stored in a common area with other medicines?	STORED IN FP SERVICE AREA
213	CHECK Q102.10 TUBERCULOSIS SERVICES AVAILABLE	NO TUBERCULOSIS SERVICES 215
214	Are medicines for the treatment of TB generally stored in the TB service area or are they stored in a common area with other medicines?	STORED IN TB SERVICE AREA
215	CHECK Q102.06 ARV TREATMENT OR PMTCT AND Q102.12 SERVICES AVAILABLE	NEITHER ARV TREATMENT NOR PMTCT SERVICES 300
216	Are antiretroviral (ARV) medicines generally stored in the ARV treatment service area, in the PMTCT service area, or are they stored in a common area with other medicines?	STORED IN ART SERVICE AREA

MODULE 2: GENERAL SERVICE READINESS

SECTION 3: 24-HOUR STAFF COVERAGE - INFRASTRUCTURE EXTERNAL SUPERVISION - USER FEES - SOURCES OF REVENUE

24-HOUR STAFF COVERAGE

300*	Is there a health care worker present at the facility at all times, or officially on call for the facility at all times (24 hours a day) for emergencies? Specifically, I am referring to medical specialists, general practitioners, health officers, nurses, midwives.	YES, 24-HR STAFF	→ 310
301	Is there a duty schedule or call list for 24-hour staff coverage?	YES	→ 310
302	May I see the duty schedule or call list for 24-hour staff coverage?	SCHEDULE OBSERVED	

COMMUNICATION

310	Does this facility have a <u>land line telephone</u> that is available to call outside at all times client services are offered? CLARIFY THAT IF FACILITY OFFERS 24-HOUR EMERGENCY SERVICES, THEN THIS REFERS TO 24-HOUR AVAILABILITY.	YES
311	May I see the land line telephone?	OBSERVED
312	Is it functioning? ACCEPT REPORTED RESPONSE	YES
313*	Does this facility have a <u>wireless telephone or a private</u> <u>wireless phone</u> that is supported by the facility?	YES
314*	May I see either the facility-owned wireless phone or the private wireless phone that is supported by the facility?	OBSERVED 1 REPORTED NOT SEEN 2
315	Is it functioning? ACCEPT REPORTED RESPONSE	YES
316	Does this facility have a short-wave radio for radio calls?	YES
317	May I see the short-wave radio?	OBSERVED
318	Is it functioning? ACCEPT REPORTED RESPONSE	YES
319	Does this facility have <u>a computer?</u>	YES
320	May I see the computer?	OBSERVED 1 REPORTED NOT SEEN 2
321	Is it functioning? ACCEPT REPORTED RESPONSE	YES
322	Is there access to email or internet via computer and/or mobile phone within the facility? ACCEPT REPORTED RESPONSE.	YES
323	Is the email or internet routinely available for <u>at least 2 hours</u> on days that client services are offered? ACCEPT REPORTED RESPONSE.	YES

	SOURCE OF WATER						
330	What is the most commonly used source of water for the facility at this time? OBSERVE THAT WATER IS AVAILABLE FROM SOURCE OR IN THE FACILITY ON THE DAY OF THE VISIT. E.G., CHECK THAT THE PIPE IS FUNCTIONING.	PIPED INTO FACILITY. .01 PIPED ONTO FACILITY GROUNDS. .02 PUBLIC TAP/STANDPIPE. .03 TUBEWELL/BOREHOLE .04 PROTECTED DUG WELI. .05 UNPROTECTED DUG WEL. .06 PROTECTED SPRING. .07 UNPROTECTED SPRINC. .08 RAINWATER .09 BOTTLED WATER .10 CART W/SMALL TANK/DRUM. .11 TANKER TRUCK. .12 SURFACE WATER (RIVER/DAMILAKE/POND). .13 OTHER (SPECIFY) .96 DON'T KNOW .98 NO WATER SOURCE .00					
331	Is water outlet from this source available onsite, within 500 meters of the facility, or beyond 500M of facility? REPORTED RESPONSE IS ACCEPTABLE	ONSITE					
332	Is there routinely a time of year when the facility has a severe shortage or lack of water?	YES					
332A*	During the past 3 months, how many times was the water supply from this source interrupted for more than two hours at a time?	NUMBER OF INTERRUPTION DON'T KNOW. 98					
332B	CHECK Q330.12 MOST COMMON SOURCE OF WATER TANKER TRUCK	OTHER SOURCE 340					
332C	How the water from tanker is distilled for the lab use, for scrab station, autoclaves, and other purposes?	MEDICAL GRADE DISTILLE 1 BOILING AND CONDENCINI 2 NOT DISTILLED IN FACILIT 3 DISTILLED WATER IS DELIVERED 4 NO NEED IN DISTILLED WATE 5 OTHER (SPECIFY) 96					
	PLY						
	10112110011	LI					
340	Is this facility connected to the central supply electricity grid?	YES					
340	Is this facility connected to the central supply	YES					
	Is this facility connected to the central supply electricity grid? During the past 7 days, was electricity (excluding any back-up generator) available during the times when the facility was open for services, or was it ever interrupted for more than 2 hours at a time? CONSIDER ELECTRICITY TO BE ALWAYS AVAILABLE	YES					
341	Is this facility connected to the central supply electricity grid? During the past 7 days, was electricity (excluding any back-up generator) available during the times when the facility was open for services, or was it ever interrupted for more than 2 hours at a time? CONSIDER ELECTRICITY TO BE ALWAYS AVAILABLE IF INTERUPTED FOR LESS THAN 2 HOURS AT A TIME. Does this facility have other sources of electricity,	YES					
341	Is this facility connected to the central supply electricity grid? During the past 7 days, was electricity (excluding any back-up generator) available during the times when the facility was open for services, or was it ever interrupted for more than 2 hours at a time? CONSIDER ELECTRICITY TO BE ALWAYS AVAILABLE IF INTERUPTED FOR LESS THAN 2 HOURS AT A TIME. Does this facility have other sources of electricity, such as a generator or solar system? What other sources of electricity does this facility have?	YES					
341 342 343*	Is this facility connected to the central supply electricity grid? During the past 7 days, was electricity (excluding any back-up generator) available during the times when the facility was open for services, or was it ever interrupted for more than 2 hours at a time? CONSIDER ELECTRICITY TO BE ALWAYS AVAILABLE IF INTERUPTED FOR LESS THAN 2 HOURS AT A TIME. Does this facility have other sources of electricity, such as a generator or solar system? What other sources of electricity does this facility have? PROBE FOR ANSWERS AND CIRCLE ALL THAT APPLY CHECK Q343 GENERATOR USED	YES					
341 342 343*	Is this facility connected to the central supply electricity grid? During the past 7 days, was electricity (excluding any back-up generator) available during the times when the facility was open for services, or was it ever interrupted for more than 2 hours at a time? CONSIDER ELECTRICITY TO BE ALWAYS AVAILABLE IF INTERUPTED FOR LESS THAN 2 HOURS AT A TIME. Does this facility have other sources of electricity, such as a generator or solar system? What other sources of electricity does this facility have? PROBE FOR ANSWERS AND CIRCLE ALL THAT APPLY CHECK Q343 GENERATOR USED (EITHER "A" OR "B" CIRCLED)	YES					
341 342 343*	Is this facility connected to the central supply electricity grid? During the past 7 days, was electricity (excluding any back-up generator) available during the times when the facility was open for services, or was it ever interrupted for more than 2 hours at a time? CONSIDER ELECTRICITY TO BE ALWAYS AVAILABLE IF INTERUPTED FOR LESS THAN 2 HOURS AT A TIME. Does this facility have other sources of electricity, such as a generator or solar system? What other sources of electricity does this facility have? PROBE FOR ANSWERS AND CIRCLE ALL THAT APPLY CHECK Q343 GENERATOR USED (EITHER "A" OR "B" CIRCLED) Is the generator functional? ACCEPT REPORTED RESPONSE FROM	YES					

EXTERNAL SUPERVISION

350*	Does this facility receive any external supervision from the federal level?	YES. NO.	
351*	When was the last time a supervisor from the federal level came here on a supervisory visit? Was it within the past 6 months, or more than 6 months ago?	WITHIN THE PAST 6 MONTHS	
352*	The last time during the past 6 months that a supervisor from the federal level visited, did he or she do any of the following:	YES NO	DON'T KNOW
01	Use a checklist to assess the quality of available health services data?	1 2	8
02	Discuss performance of the facility based on available health services data?	1 2	8
03	Help the facility make any decisions based on available health services data?	1 2	8
352A*	Does this facility receive any external supervision from the regional level?	YES	
352B*	When was the last time a supervisor from the regional level came here on a supervisory visit? Was it within the past 6 months, or more than 6 months ago?	WITHIN THE PAST 6 MONTHS MORE THAN 6 MONTHS AGO	
352C*	The last time during the past 6 months that a supervisor from the regional office visited, did he or she do any of the following:	YES NC	DON'T KNOW
01	Use a checklist to assess the quality of available health services data?	1 2	8
02	Discuss performance of the facility based on available health services data?	1 2	8
03	Help the facility make any decisions based on available health services data?	1 2	8
352D*	Does this facility receive any external supervision from the zonal/sub city level?	YESNO	
352E*	When was the last time a supervisor from the zonal/sub city level came here on a supervisory visit? Was it within the past 6 months, or more than 6 months ago?	WITHIN THE PAST 6 MONTHS MORE THAN 6 MONTHS AGO	
352F*	The last time during the past 6 months that a supervisor from the zonal/sub city level visited, did he or she do any of the following:	YES NO	DON'T KNOW
01	Use a checklist to assess the quality of available health services data?	1 2	8
02	Discuss performance of the facility based on available health services data?	1 2	8
03	Help the facility make any decisions based on available health services data?	1 2	8
352G*	Does this facility receive any external supervision from the Woreda level?	YES	1 2 → 352J
352H*	When was the last time a supervisor from the Woreda level came here on a supervisory visit? Was it within the past 6 months, or more than 6 months ago?	WITHIN THE PAST 6 MONTHS	
3521*	The last time during the past 6 months that a supervisor from the Woreda level visited, did he or she do any of the following:	YES NO	DON'T KNOW
01	Use a checklist to assess the quality of available health services data?	1 2	8
02	Discuss performance of the facility based on available health services data?	1 2	8
03	Help the facility make any decisions based on available health services data?	1 2	8
352J*	CHECK Q006 AND Q007 FACILITY IS A PUBLIC HEALTH POST CODE "05" CIRCLED IN Q006 AND GOV/PUBLIC CODE "1" CIRCLED IN Q007	CILITY IS NOT A PUBLIC HEALTH POST CODE "05" NOT CIRCLED IN Q006 AND CODE "1" NOT CIRCLED IN Q007	→ 360
352K*	Does this facility receive any external supervision from the Health Center	? YES	
352L*	When was the last time a supervisor from the Health Center came here on a supervisory visit? Was it within the past 6 months, or more than 6 months ago?	WITHIN THE PAST 6 MONTHS	
852M*	The last time during the past 6 months that a supervisor from the Health Center visited, did he or she do any of the following:	YES NO	DON'T KNOW
01	Use a checklist to assess the quality of available health services data?	1 2	8
02	Discuss performance of the facility based on available health services data?	1 2	8
03	Help the facility make any decisions based on available health services data?	1 2	8

USER FEES

	USER FEES		
360*	Does this facility have any <i>routine user-fees or charges</i> for client services, including charges for patient/client card or registration?	YES	→ 370
361	Does the facility charge a fixed fee that covers all services that a client receives, or are there separate fees for different components of the services provided by the facility? PROBE.	FIXED FEE COVERING ALL SERVICES 1 NO, CHARGE FEE FOR SEPARATE ITEMS 2	→ 363
362*	Does this facility have a fee for the following items: READ OUT EACH RESPONSE CATEGORY AND CIRCLE APPROPRIATELY	YES NO	
01*	PATIENT/CLIENT CARD, REGISTRATION, CONSULTATION	1 2	
04	MEDICINES OTHER THAN ANTIRETROVIRAL MEDICINES (ARVs) .	1 2	
05	VACCINES	1 2	
06*	FAMILY PLANNING SERVICES, INCLUDING FP COMMODITIES	1 2	
07	NORMAL DELIVERIES	1 2	
08	SYRINGES AND NEEDLES	1 2	
09	CESAREAN SECTION	1 2	
10	HIV DIAGNOSTIC TEST	1 2	
11	MALARIA RAPID DIAGNOSTIC TEST	1 2	
12	MALARIA MICROSCOPY	1 2	
13	OTHER LABORATORY TESTS	1 2	
14	ARV FOR TREATMENT	1 2	
15	ARV FOR PMTCT.	1 2	
16	MINOR SURGICAL PROCEDURES	1 2	
47*	ANTI TUREDOUI OCIO MEDICINEO	4 0	
17* 363	ANTI-TUBERCULOSIS MEDICINES	1 2 YES1	
303	Are the official fees posted or displayed so that the client can easily see them?	NO POSTED FEES	→ 365
364	May I see the posted fees?	OBSERVED, ALL FEES POSTED	
	REVIEW THE POSTED FEES AGAINST THE LIST OF ITEMS IN Q362 TO DETERMINE IF ALL FEES ARE POSTED		
365*	What is the procedure if a client is unable to pay for any of the fees associated with health care provided in this facility? CIRCLE ALL THAT APPLY. PROBE TO ARRIVE AT APPROPRIATE RESPONSE	FEE EXEMPTED/DISCOUNTED, NO PAYMENT EXPECTED	= =
366*	Does this facility accept a community-based health insurance (CBHI) schemes users?	YES	→ 370
367*	During the past 3 months, how many CBHI users visited this facility?	NUMBER OF USERS DON'T KNOW. 9998	3
368*	During the past 12 months, how many CBHI users visited this facility?	NUMBER OF USERS DON'T KNOW. 9998]

SOURCES OF REVENUE

370	Now, I would like to ask about the sources of revenue or	MINISTRY OF HEALTH A	
	funding for this facility. Tell me if the facility received any	OTHER PUBLIC MINISTRIES B	
	revenue or funding from any of the listed resources	MEDICAL SCHEMES (INSURANCE) C	
	during the 20XX - 20XX financial year.	SOCIAL SECURITY FUND D	
	If someone else is more appropriate to provide financial	REIMBURSEMENT BY EMPLOYER E	
	information, please feel free to invite that person or refer	GOVT. CONTRIBUTION TO PRIVATE F	
	me to that person.	DONOR AGENCIES/NGOs G	
		FAITH-BASED H	
	CIRCLE ALL THAT APPLY. PROBE FOR EACH.	COMMUNITY PROGRAMS	
		INTERNAL REVENUE/ COLLECTING USER	
		FEE FROM CLIENTS	
		NONE Y	
	[will be country-specific list]	OTHER (SPECIFY) X	

	5	SECTIO	N 3A : F	REFER	RRAL	LINKA	AGE			
390*	CHECK Q006 AND Q007									
	FACILITY IS A PRIVATE HEA "04" CIRCLED GOV/PUBLIC (PRIVATE FOR CIRCLED IN O	LTH CENTER IN Q006 AND CODE "1" OR PROFIT COI	R CODE				NOT A HEA	CLED IN		
391*	To which public hospital does this Health Center commonly refer clients? I am referring to situations where this facility is not capable of providing the needed care to a client.						OSPITAL_			
	IF "DON'T KNOW", WRITE RE	SPONSE IN	SPACE FOR	HOSPITAL	. NAME					
392*	What type of hospital is this general hospital or a referra		nary hospita	ıl, a	GI RI	ENERAL H EFERRAL	HOSPITAL		2	
393*	What is the operational status of the hospital where this health center commonly refers clients to? FULLY FUNCTIONAL: NO CONSTRUCTION OR EXPANSION ONGOING							201 MANSION		
394*	How many Health Posts do	RSON FOR	THIS QUEST		-	JMBER OI	HEALTH	POSTS		
395*	Please give me the names Health Post, I will like to know For each of the Health Post	ow the Wore s that this F	eda where it lealth Cente	is located er supports	and the and sup	Kebele wo	here it is will also	located like to k	now the most	common
	means of transport used fro health center to the Health						nount of t	ime it ta	ikes to travel tr	om this
	(A) NAME OF HEALTH POST		(C)		TRA	(D) VEL MOI		TDIO	(E) TRAVEL	
		NAME	NAME	AUTO	CART	FOOT	MOTO CYCLE	-		
01				1	2	3	4	5	HOURS DON'T KNO	MINUTES W9898
02				1	2	3	4	5	HOURS DON'T KNO	MINUTES W9898
03				1	2	3	4	5	HOURS DON'T KNO	MINUTES W9898
04				1	2	3	4	5	HOURS DON'T KNO	MINUTES W 9898
05				1	2	3	4	5	HOURS DON'T KNO	MINUTES
06				1	2	3	4	5	HOURS DON'T KNO	MINUTES
07				1	2	3	4	5	HOURS	MINUTES
08				1	2	3	4	5	HOURS DON'T KNO	MINUTES
09				1	2	3	4	5	HOURS DON'T KNO	MINUTES

	(A) NAME OF HEALTH POST	(B)	(C)		(D) TRAVEL MODE				(E) TRAVEL TIME
		NAME	NAME	AUTO	CART	FOOT	MOTO CYCLE		
10				1	2	3	4	5	HOURS MINUTES DON'T KNOW9898
11				1	2	3	4	5	HOURS MINUTES DON'T KNOW9898
12				1	2	3	4	5	HOURS MINUTES DON'T KNOW9898
13				1	2	3	4	5	HOURS MINUTES DON'T KNOW9898
14				1	2	3	4	5	HOURS MINUTES DON'T KNOW9898
15				1	2	3	4	5	HOURS MINUTES DON'T KNOW9898
16				1	2	3	4	5	HOURS MINUTES DON'T KNOW9898
17				1	2	3	4	5	HOURS MINUTES DON'T KNOW9898
18				1	2	3	4	5	HOURS MINUTES DON'T KNOW9898
19				1	2	3	4	5	HOURS MINUTES DON'T KNOW9898
20		·		1	2	3	4	5	HOURS MINUTES DON'T KNOW9898

SECTION 4: STAFFING - MANAGEMENT - CLIENT OPINION QUALITY ASSURANCE - TRANSPORT - HMIS AND HEALTH STATISTICS

STAFFING Please tell me how many staff in each of the following occupational categories are currently assigned to, employed by, or 400* seconded to this facility, whether full time or part-time. I am interested in the highest occupational category (such as nurse or doctor) regardless of the person's actual assignments or duties. For doctors, I would like to know how many are part-time in this facility. (b) ASSIGNED, EMPLOYED OR SECONDED PART TIME **OCCUPATIONAL CATEGORIES** FULL TIME + PART TIME 01 GENERAL PRACTITIONER 02 MD SPECIALIST: GENERAL SURGEON 03 MD SPECIALIST: ANAESTHESIOLOGIST 04 MD SPECIALIST: OBSTETRICIAN AND GYNAECOLOGIST 05 MD SPECIALIST: INTERNIST 06 MD SPECIALIST: PEDIATRICIAN 07 MD SPECIALIST: PSYCHIATRIST 08 MD SPECIALIST: RADIOLOGIST 09 OTHER MD SPECIALIST, INCLUDING SERVICE SPECIALISTS 10 HEALTH OFFICER BSc ANAESTHETIST 11 12 NURSE (DIPLOMA) 13 NURSE ANAESTHETIST NURSE (BSc) 14 15 PUBLIC HEALTH NURSE 16 MIDWIFES (BSc) 17 MIDWIFES (DIPLOMA) 18 SPECIALIZED NURSE, INCLUDING NEONATOLOTY NURSE, OPHTHALMIC NURSE, ETC. 19 BSC IN PSYCHIATRY 20 MSC IN CLINICAL AND COMMUNITY MENTAL HEALTH INTEGRATED EMERGENCY SURGICAL OFFICER (IESU) 21 22 PHARMACIST 23 PHARMACY TECHNICIAN / DRUGIST 24 MSc IN MEDICAL LABORATORY 25 LAB TECHNOLOGIST 26 LABORATORY TECHNICIAN 27 MICROBIOLOGIST 28 BIO-MEDICAL ENGINEER RADIOLOGY TECHNOLOGIST / X-RAY TECHNICIAN 29 30 ENVIRONMENTAL HEALTH PROFESSIONAL

		(a) ASSIGNED, EMPLOYED, OR SECONDED	(b)
	OCCUPATIONAL CATEGORIES	FULL TIME + PART TIME	
31	PHYSIOTHERAPY PROFESSIONAL		
32	DIETICIAN		
33	HEALTH INFORMATICS		
34	HEALTH INFORMATION TECHNICIAN		
35	SUPPORTING STAFF: ADMINISTRATION AND FINANCE		
36	SUPPORTING STAFF: CLEANERS		
37	SUPPORTING STAFF: COMPLIANCE HANDLING OFFICER		
38	SUPPORTING STAFF: MAINTENANCE PERSONNEL		
39	SUPPORTING STAFF: MORGUE ATTENDANT		
40	SUPPORTING STAFF: RECEPTION / ARCHIVE		
41	SUPPORTING STAFF: SOCIAL WORKERS		
42	HEALTH EXTENSION WORKER LEVEL 3		
43	HEALTH EXTENSION WORKER LEVEL 4		
44	OTHER SPECIFY		
45	SUM THE NUMBER OF STAFF REPORTED. VERIFY AND CORRECT THE TOTALS.		

	MANAGEMENT	MEETINGS	
	NOTIFY THE RESPONDENT THAT THIS SUBSECTION REQUIF THEREFORE BE HELPFUL IF SUCH RECORDS ARE GATHER		
410	Does this facility have routine facility management meetings?	YES	→ 417
		? MONTHLY OR MORE FREQUENTLY. 1 ONCE EVERY 2-3 MONTHS. 2 ONCE EVERY 4-6 MONTHS. 3 LESS FREQ. THAN EVERY 6 MONTHS. 4 DON'T KNOW. 8] ₋₄₁₇
412	Does the facility maintain official records of facility management meetings? YES		→ 417
413	May I see the records or minutes from the most recent meeting that took place within the last 6 months?	OBSERVED. 1 REPORTED, NOT SEEN. 2	→ 417
414	REVIEW THE RECORDS OR MINUTES OF THE MOST RECEN MEETING NO OLDER THAN 6 MONTHS AND CIRCLE THE LETTER FOR ANY OF THE LISTED TOPICS THAT ARE MENTIONED IN THE REPORT.	T RHIS DATA QUALITY. A RHIS REPORTING. B TIMELINESS OF RHIS REPORTING. C QUALITY OF SERVICES. D CLIENT UTILIZATION. E DISEASE DATA. F EMPLOYMENT CONDITIONS (E.G., SALARIES, DUTY SCHEDULES). G FINANCES OR BUDGET. H OTHER X (SPECIFY) NONE OF THE ABOVE. Y	→ 417
415	Did the facility make any decisions based on what was discussed at the last meeting and covered in this report?	YES]_417
416	Has the facility taken any follow-up action regarding the decisions made during the last meeting?	YES	
417] _{•420A}
418] _{•420A}
419	Is an official record of the meetings with both facility staff and community members maintained?	YES	→420A
420	May I see the records or minutes from the most recent meeting that took place within the last 6 months?	OBSERVED. 1 REPORTED, NOT SEEN. 2	
420A*	Does this facility have routine facility board meetings?	YES] _{_430}
420B*	How frequently do these facility board meetings take place? MONTHLY OR MORE FREQUENTLY. 1 ONCE EVERY 2-3 MONTHS. 2 ONCE EVERY 4-6 MONTHS. 3 LESS FREQ. THAN EVERY 6 MONTHS. 4 DON'T KNOW. 8] _{*430}
420C*	Does the facility maintain official records of facility board meetings?	YES	→ 430
420D*	May I see the records or minutes from the most recent board meeting that took place within the last 6 months?	OBSERVED. 1 REPORTED, NOT SEEN. 2	

CLIENT OPINION AND FEEDBACK

430	Does this facility have any system for determining clients' opinions about the health facility or its services?	YES	→ 440
431*	Please tell me all the methods that this facility uses to elicit client opinion CIRCLE ALL METHODS MENTIONED AND PROBE: ANY MORE?	SUGGESTION BOXA CLIENT SURVEY FORMB CLIENT INTERVIEW FORMC OFFICIAL MEETIING WITH COMMUNITY LEADERSD	
		INFORMAL DISCUSSION WITH	→ 440
432	Is there a procedure for reviewing or reporting on clients' opinion? IF YES, ASK TO SEE A REPORT OR FORM ON WHICH DATA ARE COMPILED OR DISCUSSION IS REPORTED	YES 1 NO PROCEDURE 2 DON'T KNOW 8] _{• 440}
433	May I see a report on the review of client opinion, or any documen on such a review?	OBSERVED. 1 REPORTED, NOT SEEN. 2 REPORTS NOT COMPILED 3	

QUALITY ASSURANCE

NOTIFY THE RESPONDENT THAT THIS SUBSECTION REQUIRES LOOKING AT RECORDS OF QUALITY ASSURANCE ACTIVITIES. IT WILL THEREFORE BE HELPFUL IF SUCH RECORDS ARE GATHERED BEFORE PROCEEDING WITH THE INTERVEIW.

440	Does this facility routinely carry out quality assurance activities? An example may be facility-wide review of mortality, or periodic audit of registers.	ample may be facility-wide review of mortality, or periodic NO	
441*	Is there an official record of any quality assurance activities carried out during the past Gregorian calender year?	YES	→ 443
442	May I see a record of any quality assurance activity?	OBSERVED	
	A REPORT OR MINUTES OF A QA MEETING, A SUPERVISOR	Y	
	CHECKLIST, A MORTALITY REVIEW, AN AUDIT OF RECORDS	3	
	OR REGISTERS ARE ALL ACCEPTABLE.		

QUALITY CONTROL/QUALITY IMPROVEMENT

443*	Does the health facility has estabilished Quality structure?	QUALITY UNIT ASSISTED BY A QUALITY COMMITTEE
444*	Does the health facility conduct Quality committee meeting as stated in the TOR?	YES
445*	Does the health facility conduct assessment of its performance against pre-determined standards of care?	CONDUCTING CLINICAL AUDIT
446*	Has the Health facility initiated QI projects based on gaps identified in the clinical audit, rgular data audit and feedback findings?	QI PROJECTS INITIATED IN THE LAST COMPLETED QUARTER
447*	Does the health facility participate in benchmarking activities to learn from and share good practice with other health facilities? An example may be health facility cluster activities, EHAQ/EPHAC platforms and other learning collaborative session.	YES
448*	Does the Health facility use updated dashboard based on selected Quality measures?	YES

TRANSPORT FOR EMERGENCIES

450	Does this facility have a <i>functional ambulance</i> or other vehicle for emergency transportation for clients that is stationed at this facility and that operates from this facility?	YES	→ 452
451	May I see the ambulance (or other vehicle)?	OBSERVED 1 REPORTED NOT SEEN 2	453
452	Does this facility have access to an ambulance or other vehicle for emergency transportation for clients that is stationed at another facility or that operates from another facility?		→453A →460
453	Is fuel available today? ACCEPT REPORTED RESPONSE FROM KNOWLEDGEABLE RESPONDENT.	YES. 1 NO. 2 DON'T KNOW. 8	1 ,460
453A*	What mode of transportation does the facility most commonly use to travel from this facility to the ambulance station?	CAR. 01 CART. 02 FOOT. 03 MOTOCYCLE. 04 AMBULANCE COMES TO HEALTH FACILI. 05 TRICYCLE 06 OTHER 96 (SPECIFY)	
453B*	How much time does it take to travel from this facility to the ambulance station or from the ambulance station to this health facility using the above mode of transportation?	TRAVEL TIMEHOURS MINUTES DON'T KNOW9898	
453C*	What is the type of road from this facility to the ambulance station or from the ambulance station to this facility? PROBE FOR THE LONGEST TYPE OF ROAD WHEN THERE IS MORE THAN ONE TYPE OF ROAD.	ALL WEATHER ROAD. 1 DRY WEATHER ROAD. 2 FOOT PATH/TRAIL. 3 DON'T KNOW. 8	

HMIS

FIND THE PERSON RESPONSIBLE FOR HEALTH INFORMATION SYSTEMS. INTRODUCE YOURSELF, EXPLAIN THE PURPOSE OF THE ASSESSMENT BEFORE PROCEEDING WITH QUESTIONS IN THIS SUBSECTION

460*	Does this facility have a system in place, such as a health management information system, to regularly collect health	YES	→ 461	
460A*	What type of health management information system does this facility have in place?	ELECTRONIC ONLY		
460B*	Does this facility have DHIS-2?	YES	⊸ 461	
460C*	Does it work online or offline?	ONLINE. 1 OFFLINE. 2		
460D*	Is DHIS-2 functional?	FUNCTIONAL		
461	Does this facility regularly compile any reports YES			
462	How frequently are these reports compiled?	MONTHLY OR MORE OFTEN. 1 EVERY 2-3 MONTHS. 2 EVERY 4-6 MONTHS. 3 LESS OFTEN THAN EVERY 6 MONTHS. 4		
463	May I see a copy of the most recent report?	RECORD OBSERVED. 1 REPORTED, NOT SEEN. 2		
464*	Does this facility have a designated person, such as a HIT, HMIS officer or similar, who is responsible for health services data in this facility? YES. NO DEDICATED PERSON.			
465	Who is responsible for health services data compilation in this faci	lit DATA MANAGER/HMIS PERSON		
	PROBE TO DETERMINE WHO THIS PERSON IS	OTHER SERVICE PROVIDER		
465A	ASSESS THE MEDICAL RECORD ROOMS OR AREA WHERE HEALTH SERVICES DATA ARE MAINTAINED OR THE HMIS AREA. INDICATE IF ANY OF THE FOLLOWING IS AVAILABLE	ADEQUATE SHELF A MASTER PATIENT INDEX (MPI) BOX B COMPUTER FOR HMIS C BACK UP SYSTEM D ENOUGH SIZE CARD ROOM E EMR-FOR-MRU F		
	PMT		,	
466*	Does this facility have a performance mentoring team(PMT)?	YES		
466A*	Does this facility have a performance monitoring team (PMT)?	YES HAVE PMT. 1 NO PMT. 2		
466B*	Did PMT convene to review the most recent Month's performance?	YES	467	
466C*	May I see the PMT logbook, or minutes or registration records?	OBSERVED		
	A REPORT OR MINUTES OF A PMT MEETING OR REGISTERS ARE ALL ACCEPTABLE.	REPORTS NOT COMPILED		
466D*	Do PMT records have the following items:			
	READ OUT EACH RESPONSE CATEGORY AND CIRCLE APPROPRIATELY	YES NO		
01	Performance gaps are identified by comparing achievement against target	1 2		
02	Root cause analysis is done for low performing key indicators	1 2		
03	Action plan is prepared for the identified priority problems/challenges	1 2		
04	PMT action plan/meeting minutes were circulated to case teams	1 2		
05	Minimum information charts displayed in different case teams (MCH, EPI, Malaria etc)	1 2		
			1	

DATA QUALITY ASSURANCE

467*	CHECK Q006 AND Q007 FACILITY IS A PUBLIC HEALTH CENTER CODE "04" CIRCLED IN Q006 AND GOV/PUBLIC CODE "1" CIRCLED IN Q007	ACILITY IS NOT A PUBLIC HEALTH CENTER CODE "04" NOT CIRCLED IN Q006 AND CODE "1" NOT CIRCLED IN Q007	► 467C
467A*	Has the Health Center received the most recent month's reports from all Health Posts?	OBSERVED. 1 REPORTED, NOT SEEN. 2 REPORTS NOT RECEIVED. 3 NO HEALTH POST UNDER THE HEALTH CENTER. 4	4 67C 4 67C
	ASK TO SEE THE REPORTS		
467B*	Has the Health Center reviewed the HP's reports and provided feedback?	OBSERVED. 1 REPORTED, NOT SEEN. 2 FEEDBACKS NOT COMPILED. 3	
	ASK TO SEE THE FEEDBACKS		
467C*	Does the facility conduct data quality assurance systems? For example, LQAS, record audit or similar?	YES. 1 NO 2 DON'T KNOW 8	468
467D*	Does the facility conducted LQAS for the most recent month's report?	YES	468
467E*	May I see a record of any LQAS activity?		
	A REPORT OR MINUTES OF A LQAS MEETING, AN AUDIT OF RECORDS OR REGISTERS ARE ALL ACCEPTABLE.		
	REVIEW OR ASK FOR SPECIFIC ITEMS BELOW		
01	IPD REPORT	OBSERVED. 1 REPORTED, NOT SEEN. 2 REPORTS NOT COMPILED 3	
02	OPD REPORT	OBSERVED. 1 REPORTED, NOT SEEN. 2 REPORTS NOT COMPILED 3	
03	SERVICE REPORT	OBSERVED. 1 REPORTED, NOT SEEN. 2 REPORTS NOT COMPILED. 3	

ICT INFRASTRUCTURE/MANPOWER

468*	How many of fucntional desktop/laptop computers dedicated for HMIS/HITunit/ experts in the facility? IF NONE RECORD 00000	# OF COMPUTERS DON'T KNOW
468A*	Does the administrative unit/facility have a Global System for Mobile (GSM) Communications network coverage?	YES
468B*	Is the dministrative unit unit/facility connected via HealthNet (3G Dongle)?	YES
468C*	Is the facility using the HealthNet (or 3G Dongle) for reporting?	YES
468D*	Does the facility have a Local Area Network (LAN) installed?	YES

HEALTH STATISTICS

NOTIFY THE RESPONDENT THAT THIS SUBSECTION REQUIRES THAT SOME STATISTICS ARE GATHERED, IF SUCH INFORMATION IS NOT READILY AVAILABLE AT THE LOCATION WHERE THE INTERVIEW IS BEING CONDUCTED.

	IS NOT READILY AVAILABLE AT THE LOCATION WHE	RE THE INTERVIEW IS BEING CONDUCTED.
470	CHECK Q102 (16), Q102 (22), Q102 (24) AND Q110 INPATIENT CARE SERVICES AVAILABLE	NO INPATIENT CARE SERVICES 472
471	How many <i>live</i> discharges were made in the last completed calendar month [MONTH], for all conditions, both for adults and children?	# OF DISCHARGES DON'T KNOW
472	How many outpatient client visits were made to this facility in the last completed calendar month [MONTH] for both adults and children?	# OF CLIENT VISITS DON'T KNOW
473*	CHECK Q102 (07) NORMAL DELIVERY CARE SERVICES AVAILABLE	NO NORMAL DELIVERY CARE SERVICES 476
474*	How many delivery client referrals were made to this facility in the last 12 completed Gregorian calendar months? IF NONE RECORD 00000	# OF IN REFERRALS DON'T KNOW
475*	How many delivery client referrals were made from this facility in the last 12 completed Gregorian calendar months? IF NONE RECORD 00000	# OF OUT REFERRALS DON'T KNOW
476*	CHECK Q102 (15,16, 27) SURGERY SERVICES AVAILABLE	NO SURGERY SERVICES +479
477*	How many major surgeries have been conducted in this facility in the last 12 completed Gregorian calendar months for both adults and children? IF NONE RECORD 00000	# OF SURGERIES 99998
478*	How many minor surgeries have been conducted in this facility in the last 12 completed Gregorian calendar months for both adults and children? IF NONE RECORD 00000	# OF SURGERIES 99998
479*	How many inpatient cases were seen in this facility in the last completed Gregorian calendar 12 months for the services provided, including surgical procedures (laparotomy, caesarean delivery and treatment of an open fracture) for both adults and children?	# OF CASES DON'T KNOW
480*	How many deaths have been discharged in this facility in the last completed Gregorian calendar 12 months for all conditions and services provided for both adults and children? IF NONE RECORD 00000	# OF DEATHS DON'T KNOW
481*	What is the catchment population for this facility?	CATCHMENT ##

PATIENT SAFETY

487*	Does the health facility carry out risk assessments of inpatient, outpatient and ER case teams and other departments within the previous 1 year?	YES] 489
488*	May I see a record of assessed risks?	YES	
489*	Des the Health facility have an Incident Officer who has a job description that outlines his/her duties in relation to Incident Investigation and management?	YES	
490*	Is Patient safety included in the patient rights statement?	YES	
491*	ASK TO SEE TWO RECENT INCIDENT REPORTS (IF ANY) AND CONFIRM THAT THE REPORTED INCIDENTS WERE INVESTIGATED AND ANY NECESSARY FOLLOW UP ACTION DOCUMENTED BY THE INCIDENT OFFICER.		
01	CHECK REPORTS AND CONFORM IF THE REPORTED INCIDENTS WERE INVESTIGATED	YES, INVESTIGATED. 1 NOT INVESTIGATED. 2 NO INCIDENTS REPORTED. 8	→ 492
02	CHECK REPORTS AND CONFORM IF FOLLOW UP ACTIONS WERE DOCUMENTED	YES DOCUMENTED. 1 NOT DOCUMENTED. 2 NO FOLLOW UP ACTIONS PLANNED. 8	
492*	Does the health facility have a system to identify, analyze and monitor risks, adverse events, incidents, errors and near misses?	YES. 1 NO. 2 DON'T KNOW. 8	
493*	Before any invasive procedure, is an informed consent signed by the patient? That is the parient is informed of all risks, benefits and potential side effects of a procedure in advance.	YES. 1 NO. 2 DON'T KNOW. 8	
494*	Does the health facility maintains clear channels of communication for urgent critical results?	YES	
495*	CHECK Q006 FACILITY IS A HOSPITAL CODE "01" OR"02" OR "03" CIRCLED IN Q006	FACILITY IS NOT A HOSPITAL CODE "01, 02 OR 03" NOT CIRCLED IN Q006	499D
495* 496*	FACILITY IS A HOSPITAL	I I	499D
	FACILITY IS A HOSPITAL CODE "01" OR"02" OR "03" CIRCLED IN Q006 Does the hospital have systems in place for safe and thorough	YES	499D
496*	FACILITY IS A HOSPITAL CODE "01" OR"02" OR "03" CIRCLED IN Q006 Does the hospital have systems in place for safe and thorough handover of patients between clinical teams (including shift Does the hospital implement the use of a surgical safety	YES	4 99D
496*	Does the hospital implement the use of a surgical safety checklist and conforms to guidelines? Does the hospital implement a policy of giving HBV vaccination for all high risk groups working in the hospital (health care	YES. 1 NO. 2 DON'T KNOW. 8 YES. 1 NO. 2 DON'T KNOW. 8 YES. 1 NO. 2 DON'T KNOW. 8	4 99D
496* 497* 498*	Does the hospital have systems in place for safe and thorough handover of patients between clinical teams (including shift Does the hospital implement the use of a surgical safety checklist and conforms to guidelines? Does the hospital implement a policy of giving HBV vaccination for all high risk groups working in the hospital (health care providers, cleaners, laundry workers etc.) Does the hospital conduct regular STG adherence to encourage rational use of antibiotics and reduce the occurrence of antibiotic	YES. 1 NO. 2 DON'T KNOW. 8	4 99D
496* 497* 498* 499*	Does the hospital implement the use of a surgical safety checklist and conforms to guidelines? Does the hospital implement a policy of giving HBV vaccination for all high risk groups working in the hospital (health care providers, cleaners, laundry workers etc.) Does the hospital conduct regular STG adherence to encourage rational use of antibiotics and reduce the occurrence of antibiotic resistance? Does the hospital complie with guidelines on safe and appropriate prescribing of blood and blood products, including	YES. 1 NO. 2 DON'T KNOW. 8	4 99D
496* 497* 498* 499*	Does the hospital implement the use of a surgical safety checklist and conforms to guidelines? Does the hospital implement a policy of giving HBV vaccination for all high risk groups working in the hospital (health care providers, cleaners, laundry workers etc.) Does the hospital conduct regular STG adherence to encourage rational use of antibiotics and reduce the occurrence of antibiotic resistance? Does the hospital complie with guidelines on safe and appropriate prescribing of blood and blood products, including the use of alternative fluids. Does the hospital ensure patient (or career) education about	YES. 1 NO. 2 DON'T KNOW. 8	4 99D
496* 497* 498* 4994* 4998*	Does the hospital implement the use of a surgical safety checklist and conforms to guidelines? Does the hospital implement a policy of giving HBV vaccination for all high risk groups working in the hospital (health care providers, cleaners, laundry workers etc.) Does the hospital conduct regular STG adherence to encourage rational use of antibiotics and reduce the occurrence of antibiotic resistance? Does the hospital complie with guidelines on safe and appropriate prescribing of blood and blood products, including the use of alternative fluids. Does the hospital ensure patient (or career) education about medication at discharge?	YES. 1 NO. 2 DON'T KNOW. 8 YES. 1 NO. 2 DON'T KNOW. 8	4 99D

SECTION 5: PROCESSING OF INSTRUMENTS FOR REUSE

			MEDICAL INSTRUMENTS ARE I INSTRUMENTS IN THE FACILIT					
500	CHECK Q201 ARE ANY EQUIPMENT PROCESSED IN THE FACILITY? NO (CODE 3 CIRCLED)							
	YES (CODES 1 or 2 CIRCLED) ↓ GO TO NEXT SECTION OR SERVICE SITE ←							
501*			ED BY THE FACILITY AND AVAILA S, ASK: "May I see it?" THEN "Is it fu		BLE, ASK TO SEE IT. ASK I	F IT IS FUNCTIONI	NG OR NOT	
	FOR EXAMPLE: "Do yo	ou use [METHOD] In facility?" IF YE	S, ASK: "May I see it?" THEN "IS IT I	unctioning?"	(A) USE AND AVAILABILI	TY	(F	B) FUNCTIONING
	ITEM			OBSERVED	REPORTED NOT SEEN	NOT USED	YES	NO DON'T KNOW
01	ELECTRIC AUTOCLAV	/E (PRESSURE & WET HEAT)		1→ b	2→ b	3 2 4]	1	2 8
02	NON-ELECTRIC AUTO	CLAVE (PRESSURE & WET HEAT	¯)	1→ b	2→ b	3 3	1	2 8
03	ELECTRIC DRY HEAT	STERILIZER		1→ b	2 → b	3 4 √]	1	2 8
04	ELECTRIC BOILER OF	R STEAMER (NO PRESSURE)		1→ b	2→ b	3 5 √	1	2 8
05*	NON-ELECTRIC POT V	NITH COVER FOR BOILING/STEA	M	1	2	3		
06	HEAT SOURCE FOR N	ION-ELECTRIC EQUIPMENT (STC	VE OR COOKER)	1→ b	2→ b	3 7 ♣]	1	2 8
07	AUTOMATIC TIMER (M	MAY BE ON EQUIPMENT)		1→ b	2 → b	3 8 ↓	1	2 8
80	TST INDICATOR STRIE	PS/OTHER ITEM THAT INDICATES	S PROCESS IS COMPLETE	1	2	3		
09	ANY CHEMICALS FOR	CHEMICAL HLD		1	2	3		
10*	DRUMS			1	2	3		
11*	METALLIC SCHELVES	i 		1	2	3		
12*	CABINETS			1	2	3		
502			DS OF STERILIZATION/HIGH LEVE AILS, INCLUDING PROCESSING TII			FACILITY, ASK YOU	JR	T
		(1) AUTOCLAVE (steam with pressure)	(2) DRY HEAT STERILIZATION	во	(3) ILING (HLD)	(4) STEAM HIGH LEV DISINFECTION (F		(5) CHEMICAL HIGH LEVEL DISINFECTION (HLD)
Α	Method	USED 1 NOT USED 2 → 2	USED 1 NOT USED 2 → 3		1 2 4	USED NOT USED		USED 1 NOT USED 2 →503
В	Temperature (centigrade)	AUTOMATIC 666 DON'T KNOW 998	AUTOMATIC 666 DON'T KNOW 998					
С	Pressure	PRESS- URE AUTOMATIC 666 DON'T KNOW 998 → 1E						
D	Units of pressure	UNITS OF PRESSURE: KG/SQ CM . 1 ATM PRESSURE . 2 KILOPASCAL 3 MILLIMETER HG 4 DON'T KNOW 8						
E	What is the duration in minutes when instrument is not wrapped in cloth for [METHOD]?	AUTOMATIC 666 NOT USED 995 DON'T KNOW 998	AUTOMATIC 666 NOT USED	MINUTES DON'T KNOW	N 998	AUTOMATIC NOT USED DON'T KNOW	995	MINUTES DON'T KNOW998
F	What is the duration in minutes when instrument is wrapped in cloth for [METHOD]?	AUTOMATIC 666 NOT USED 995 DON'T KNOW 998	AUTOMATIC 666 NOT USED 995 DON'T KNOW 998			AUTOMATIC NOT USED DON'T KNOW	. 666	
G	Chemical disinfectant used							ALCOHOLA BETADINEB CHLORINE/CIDEX. C FORMALDEHYDE. D GLUTERALDEHYDE E H202 (PEROXIDE) F DON'T KNOWZ
503	Does this facility have processing or steriliza	e any guidelines on final ation of <mark>surgical</mark> equipment?						→ NEXT SECTION
504	HAND-WRITTEN GU	nes on processing or sterilization IIDELINES POSTED ON WALL: INCESSED OR STERILIZED IS A	S IN AREA WHERE		DD NOT SEEN.			

SECTION 6: HEALTH CARE WASTE MANAGEMENT AND CLIENT LATRINE

FIND THE PERSON RESPONSIBLE FOR WASTE MANAGEMENT ACTIVITIES IN THE FACILITY. INTRODUCE YOURSELF AND EXPLAIN THE PURPOSE OF THE ASSESSMENT BEFORE PROCEEDING WITH THE QUESTIONS

600	Now I would like to ask you a few questions about	BURN IN INCINERATOR:		
600	waste management practices for sharps waste,	2-CHAMBER INDUSTRIAL (800-1000+°C)	02	
	such as needles or blades.	1-CHAMBER DRUM/BRICK		
	outil at hetailet of blades.	OPEN BURNING		
	How does this facility finally dispose of	FLAT GROUND-NO PROTECTION	04	
	sharps waste (e.g., filled sharps boxes)?	PIT OR PROTECTED GROUND.	-	
	, , , , , , , , , , , , , , , , , , , ,	DUMP WITHOUT BURNING		
	PROBE TO ARRIVE AT CORRECT RESPONSE	FLAT GROUND-NO PROTECTION	06	
		COVERED PIT OR PIT LATRINE	07	
	NOTE!	OPEN PIT-NO PROTECTION	08	
		PROTECTED GROUND OR PIT	09	
	IF ANY OF THE RESPONSES 02 - 09 TAKE PLACE	REMOVE OFFSITE		
	OUTSIDE THE FACILITY, THEN THE CORRECT	STORED IN COVERED CONTAINER	10	
	RESPONSE TO CIRCLE WILL BE IN THE	STORED IN OTHER PROTECTED		
	CATEGORY OF "REMOVE OFFSITE"	ENVIRONMENT	11	
		STORED UNPROTECTED	12	
		OTHER	96	
		(SPECIFY)		
		NEVER HAVE SHARPS WASTE	95	
00.44	N 1 118 1 1 1 1 1 1 1 1 1 1 1 1 1 1 1 1	CAME AS ESP SUAPPOINTING	0.4	
601*	Now I would like to ask you a few questions about waste management practices for medical	SAME AS FOR SHARPS ITEMS	U1	
	waste other than sharps, such as used bandages		02	
			03	
		OPEN BURNING		
	How does this facility <i>finally</i> dispose of		04	
	medical waste other than sharps boxes?	PIT OR PROTECTED GROUND DUMP WITHOUT BURNING	05	
	PROBE TO ARRIVE AT CORRECT RESPONSE		06	
			07	
	NOTE!		80	
	IF ANY OF THE RESPONSES 02 - 09 TAKE PLACE		09	
	OUTSIDE THE FACILITY, THEN THE CORRECT	REMOVE OFFSITE STORED IN COVERED CONTAINER	10	
	RESPONSE TO CIRCLE WILL BE IN THE	STORED IN OTHER PROTECTED		
	CATEGORY OF "REMOVE OFFSITE"		11	
			12	
		OTHER(SPECIFY)	96	
		` ,	95	
602	CHECK Q600			
	FACILITY-BASED WASTE DISPOSAL	NEITHER FACILITY-BASED WASTE DISPOSAL NOR REMOVAL OFFSITE		604
	OR WASTE REMOVED OFFSITE ↓ (ANY CODE OTHER THAN "95" CIRCLED)	(CODE "95" CIRCLED)		604
	(ANT CODE CITIENT III TO CINCLED)	(GOBE 35 GINGLEB)		
603	ASK TO SEE THE PLACE USED BY THIS FACILITY	NO WASTE VISIBLE	1	
003	FOR DISPOSAL OF SHARPS WASTE AND INDICATE	WASTE VISIBLE, BUT PROTECTED AREA		
	THE CONDITION OBSERVED. IF SHARPS WASTE IS	WASTE VISIBLE, NOT PROTECTED		
	DISPOSED OFF-SITE, OBSERVE THE SITE WHERE IT	WASTE SITE NOT INSPECTED	8	
	IS STORED PRIOR TO COLLECTION FOR OFF-SITE			
	DISPOSAL. IF SITE NOT INSPECTED, CIRCLE '8'.			
604*	CHECK Q601.		T	- <u></u>
	FACILITY-BASED WASTE DISPOSAL	NEITHER FACILITY-BASED WASTE DISPOSAL		
	OR WASTE REMOVED OFFSITE	NOR REMOVAL OFFSITE L	—+	606
	(ANY CODE "02" TO "96" CIRCLED)	(CODE "01" OR "95" CIRCLED)		
605	ASK TO SEE THE PLACE USED BY THIS FACILITY	NO WASTE VISIBLE		
	FOR DISPOSAL OF MEDICAL WASTE AND INDICATE	WASTE VISIBLE, BUT PROTECTED AREA		
	THE CONDITION OBSERVED. IF MEDICAL WASTE IS DISPOSED OFF-SITE, OBSERVE THE SITE WHERE IT	WASTE VISIBLE, NOT PROTECTED		
	IS STORED PRIOR TO COLLECTION FOR OFF-SITE	Wild Edite Hot Hot Edite	٦	
	DISPOSAL. IF SITE NOT INSPECTED, CIRCLE '8'.			

606*	CHECK Q600 AND Q601	INCINERATOR NOT USED		
	(EITHER "2" OR "3" CIRCLED)	(NEITHER "2" NOR "3" CIRCLED)	<u></u>	609C
607	ASK TO BE SHOWN THE INCINERATOR		1 2	
608*	Is the incinerator functional today?	YES 1 NO	1 2	 1
	ACCEPT REPORTED RESPONSE FROM KNOWLEDGEABLE RESPONDENT.	DON'T KNOW	- 11	609C
609	Is fuel available today for the incinerator?	YES		
	ACCEPT REPORTED RESPONSE	DON'T KNOW		
609A*	Does this facility have an ash collecting pit for the ash that is generated when waste is burned in the incinerator?	YES	2	
609B*	What is the burning capacity of the incinerator in meter cube?	INCINERATOR CAPACITY IN METER CUBE		
		DON'T KNOW		
609C*	Does this facility have any placenta pit?	YES	2	
609D*	Does this facility have a septic tank, soak away pit, percolation ditch or collection tank for management of liquid waste?	YES, SEPTIC TANK. 1 YES, SOAK AWAY PIT. 2 YES, PERCOLATION DITCH. 3 YES, COLLECTION TANK. 4 NO. 5 DON'T KNOW. 8	2 3 4 5	609G
609E*	Does it occur that toilets and sinks cannot be used as a result of the septic tank being full?	YES	2] _{609G}
609F*	What are the main possible reason?	SEPTIC TANK IS FULL AND TRUCK TO EMPTY TANK IS NOT USED.	2	
609G*	Does this facility have a sewage line?	YES	2	6091
609H*	Is the sewage line connected to the municipal line?	YES 1 NO. 2 DON'T KNOW. 8	2	
6091*	Does the facility have access for sucking cars? These are cars that collect and transport the liquid waste (sewage) from the health facility to municipal site.	YES	2	
609J*	Does this facility have any chemical dilution/ Neutralizing tank?	YES	2	
610	Do you have any guidelines on health care waste management available in this service area? This may be part of the infection prevention guideline or protocol.	YES		→ 611A
611	May I see the guidelines on health care waste management?	OBSERVED		
611A*	As the person responsible for waste management activities, have you personally received any training in health care waste management practices any time during the past 24 months?	YES		
611B*	Has any other provider(s) responsible for waste management activities in this facility received any training in health care waste management practices at anytime during the past 24 months?	YES 1 NO. 2 DON'T KNOW. 8	2	
611C*	Is there a queue of waste to be burned at the facility?	YES		→ 611E
611D*	What are the reasons for the queue of waste to be burned?	OTHER 6		
		SPECIFY		

611E*	Does smoke from the pit or incinerator cause hindrance to facility and patients?	YESNO		→ 620
611F*	What are the possible reasons?	PREVAILING WIND DIRECTION TOWARDS THE FACILIT INSUFFICIENT DISTANCE TO INCINERATOR OR PIT OTHER SPECIFY	1 2 6	

CLIENT LATRINE

620	Is there a toilet (latrine) in <i>functioning condition</i> that is available for general outpatient client use? IF YES, ASK TO SEE THE CLIENT TOILET AND INDICATE THE TYPE. THIS MUST BE TOILET FACILITIES FOR THE MAIN OUTPATIENT SERVICE AREA.	FLUSH OR POUR FLUSH TOILET FLUSH TO PIPED SEWER SYSTEM. 11 FLUSH TO SEPTIC TANK. 12 FLUSH TO PIT LATRINE. 13 FLUSH TO SOMEWHERE ELSE. 14 FLUSH, DON'T KNOW WHERE. 15 PIT LATRINE 21 PIT LATRINE WITH SLAB. 22 PIT LATRINE WITHOUT SLAB / OPEN PIT. 23 COMPOSTING TOILET 31 BUCKET TOILET. 41 HANGING TOILET / HANGING LATRINE. 51 NO FUNCTIONING FACILITY / BUSH / FIELD. 61	↓ NEXT SECTION
620A*	IS THERE A SEPARATE TOILET FOR MALES AND A SEPARATE TOILET FOR FEMALES IN THE GENERAL OPD AREA?	YES, SEPARATE TOILET FOR MALES AND FEMALES 1 NO SEPARATE TOILETS FOR MALES OR FEMALES 2	
620B*	Is there a toilet accessible for people with limited mobility in the general OPD area? IF YES, ASK TO SEE THE TOILET SHOULD MEET THE FOLLOWING CONDITIONS: • CAN BE ACCESSED WITHOUT STAIRS OR STEPS, • HANDRAILS FOR SUPPORT ARE ATTACHED EITHER TO THE FLOOR OR SIDEWALLS, • THE DOOR IS AT LEAST 80 CM WIDE, AND • THE DOOR HANDLE AND SEAT ARE WITHIN REACH OF PEOPLE USING WHEELCHAIRS OR CRUTCHES/STICKS.	YES, ACCESSIBLE TOILET 1 NO 2	

SECTION 7: GENERAL OUTPATIENT AREA BASIC SUPPLIES - CLIENT EXAMINATION ROOM - CLIENT WAITING AREA

AT THIS POINT TELL YOUR RESPONDENT THAT YOU WOULD LIKE TO SEE SOME BASIC SUPPLIES AND EQUIPMENT USED IN THE PROVISION OF CLIENT SERVICES. YOU WOULD LIKE TO SEE IF THESE SUPPLIES AND EQUIPMENT ARE AVAILABLE IN THE GENERAL OUTPATIENT AREA, ASK TO BE TAKEN TO THE GENERAL OUTPATIENT AREA.

	SUPPLIES A	ND EQU	JIPMENT	Ī			
700*	I would like to know if the following items are available		(A) AVAILABL	E	(E	B) FUNCTIO	NING
	today in the main service area and are functioning ASK TO SEE ITEMS.	OBSERVED	REPORTED NOT SEEN	NOT AVAILABLE	YES	NO	DON'T KNOW
01	ADULT WEIGHING SCALE	1 → b	2 → b	3	1	2	8
02	CHILD WEIGHING SCALE [250 GRAM GRADATION]	1 → b	2 → b	3	1	2	8
03	INFANT WEIGHING SCALE [100 GRAM GRADATION]	1 → b	2 → b	3	1	2	8
04	STADIOMETER (OR HEIGHT ROD) FOR MEASURING HEIGHT	1 → b	2 → b	3	1	2	8
05	MEASURING TAPE [FOR HEAD CIRCUMFERENCE]	1	2	3			
06	THERMOMETER	1 → b	2 → b	3	1	2	8
07	STETHOSCOPE	1 → b	2 → b	3	1	2	8
08	DIGITAL BP APPARATUS	1 → b	2 → b	3	1	2	8
09	MANUAL BP APPARATUS	1 → b	2 → b	3	1	2	8
10	LIGHT SOURCE (FLASHLIGHT ACCEPTABLE)	1 → b	2 → b	3	1	2	8
11	SELF-INFLATING BAG AND MASK [ADULT]	1 → b	2 → b	3	1	2	8
12	SELF-INFLATING BAG AND MASK [PEDIATRIC]	1 → b	2 → b	3	1	2	8
13	MICRONEBULIZER	1 → b	2 → b	3	1	2	8
14	SPACERS FOR INHALERS	1	2	3			
15	PEAK FLOW METERS	1 → b	2 → b	3	1	2	8
16	PULSE OXIMETER	1 → b	2 → b	3	1	2	8
17	OXYGEN CONCENTRATORS	1 → b	2 → b	3	1	2	8
18	FILLED OXYGEN CYLINDER	1 → b	2 → b	3	1	2	8
19	OXYGEN DISTRIBUTION SYSTEM	1 → b	2 → b	3	1	2	8
20	INTRAVENOUS INFUSION KITS - ADULT	1	2	3			
21	INTRAVENOUS INFUSION KITS - PEDIATRIC	1	2	3			
22*	FUNDOSCOPE	1 → b	2 → b	3	1	2	8
23*	OTOSCOPE	1 → b	2 → b	3	1	2	8
24*	REFLEX HAMMER	1 → b	2 → b	3	1	2	8
25*	SNELLEN'S CHART	1	2	3			
26*	REFRIGERATOR	1 → b	2 → b	3	1	2	8
27*	DRESSING SET	1	2	3			
28*	MINOR SURGICAL SET	1	2	3			
29*	CATHETERIZATION SET	1	2	3			
30*	MEDICINE TROLLEY	1 → b	2 → b	3	1	2	8
31*	FOLDING SCREEN	1 → b	2 → b	3	1	2	8

			(A) AVAILABL	E	(B) FUN	CTION	IING
			REPORTED	NOT				DON'T
	ASK TO SEE ITEMS.	OBSERVED	NOT SEEN	AVAILABLE	YES	N	10	KNOW
32*	X-RAY FILM VIEWER	1 → b	2 → b	3	1	2		8
33*	LUMBAR PUNCTURE SET	1	2	3				
34*	BONE MARROW ASPIRATION SET	1	2	3				
35*	PLEURAL BIOPSY SET	1	2	3				
36*	EXAMINATION COACH	1	2	3				
37*	RESUSCITATION SETS ON TROLLEY	1 → b	2 → b	3	1	2		8
38*	EMERGENCY BED WITH WHEELS	1 → b	2 → b	3	1	2		8
39*	STRETCHER WITH WHEELS	1 → b	2 → b	3	1	2		8
40*	WHEEL CHAIR	1 → b	2 → b	3	1	2		8
41*	INTRAVENOUS (IV) STAND	1	2	3				
42*	ELECTROCARDIOGRAM (ECG/EKG)	1 → b	2 → b	3	1	2		8
43*	SUCTION MACHINE	1 → b	2 → b	3	1	2		8
44*	DEFIBRILATOR	1 → b	2 → b	3	1	2		8
45*	TRACHEOTOMY SET	1	2	3				
46*	NASOGASTRIC TUBE	1	2	3				
47*	OXYGEN REGULATOR OR OXYGEN GUAGE	1 → b	2 → b	3	1	2		8
48*	OXYGEN FACE MASK OR NASAL CATHETERS	1	2	3				
49*	DIFFERENT TYPES OF SPLINTS	1	2	3				
50*	HOT AIR OVEN	1 → b	2 → b	3	1	2		8
51*	INTUBATION SET	1	2	3				
52*	AMBU BAGS (ADULT AND/OR PEDIATRIC SIZE)	1	2	3				
53*	ENDOTRACHEAL TUBES - ADULT	1	2	3				
54*	ENDOTRACHEAL TUBES - PEDIATRIC	1	2	3				
55*	LARYNGOSCOPE	1 → b	2 → b	3	1	2		8
56	EQUIPMENT FOR INTRA-OSSEOUS FLUID ADMINISTRAT	IO 1	2	3				
57*	GLUCOMETER WITH BLUCOSTICKS	1 → b	2 → b	3	1	2		8
58*	CARDIAC MONITOR	1 → b	2 → b	3	1	2		8
59*	CUP BOARD	1	2	3				
60*	HAND WASHING BASIN	1	2	3				
61*	NEBULIZERS (ANY TYPE)	1 → b	2 → b	3	1	2		8
62*	TIME PIECE (WRIST WATCH, WALL CLOCK, CELL PHON	E) 1→b	2 → b	3	1	2		8
64*	FILTER TRAY	1	2	3				
65*	TABLET COUNTING TRAY	1	2	3				
66*	STRETCHER WITH TROLLEY	1 → b	2 → b	3	1		2	8
67*	THERMOMETER RECTAL	1 → b	2 → b	3	1	2		8
68* 69*	BREAST PUMP MCH DIAGNOSTIC KIT	1 → b	2 → b	3	1		2	8
70*	MCH DIAGNOSTIC KIT DENTAL EXTRACTOR SET	1 → b	2 → b 2 → b	3	1		2	8
71*	PRECISION BALANCE	1 → b	2 → b	3	1		2	8
72*	SPOON	1 → b	2 → b	3	1		2	8
73*	MEASURING CYLINDRE	1 → b	2 → b	3	1		2	8
74*	WATER FILTRATION APPARATUS	1 <u>→</u> b	2 → b	3	1		2	8
75*	TIMER	1 → b	2 → b	3	1		2	8

CLIENT EXAMINATION ROOM

AT THIS POINT ASK TO BE SHOWN THE ROOM OR AREA IN THE GENERAL OUTPATIENT AREA WHERE MOST CLIENT SERVICES ARE OFFERED. OBSERVE THE CONDITION UNDER WHICH MOST CLIENT EXAMINATION TAKE PLACE. INDICATE IF THE FOLLOWING ITEMS ARE AVAILABLE IN THE ROOM OR AREA. ASK TO BE SHOWN ITEMS THAT YOU DO NOT SEE.

	TOO DO NOT SEE.							
710	STANDARD PRECAUTIONS AND CONDITIONS FOR CLIENT EXAMINATION	OBSERVED	REPORTED, NOT SEEN	NOT AVAILABLE				
01	RUNNING WATER (PIPED, BUCKET WITH TAP OR POUR PITCHER)	1	2	3				
02	HAND-WASHING SOAP (MAY BE LIQUID SOAP)	1	2	3				
03	ALCOHOL-BASED HAND RUB	1	2	3				
04	WASTE RECEPTACLE (PEDAL BIN) WITH LID AND PLASTIC BIN LINER	1 06◀	2	3				
05	OTHER WASTE RECEPTACLE	1	2	3				
06	SHARPS CONTAINER ("SAFETY BOX")	1	2	3				
07	DISPOSABLE LATEX GLOVES	1	2	3				
08	DISINFECTANT [E.G., CHLORINE, HIBITANE, ALCOHOL]	1	2	3				
09	SINGLE-USE STANDARD DISPOSABLE SYRINGES WITH NEEDLES OR OR AUTO-DESTRUCT SYRINGES WITH NEEDLES	1	2	3				
10	MEDICAL MASKS	1	2	3				
11	GOWNS OR DISPOSABLE APRONS	1	2	3				
12	EYE PROTECTION [GOGGLES OR FACE PROTECTION]	1	2	3				
13	GUIDELINES FOR STANDARD PRECAUTIONS	1	2	3				
711	DESCRIBE THE SETTING OF THE ROOM OR SERVICE AREA	PRIVATE ROOM						

CLIENT WAITING AREA

720	Is there a waiting area for clients where they are protected from the sun and rain?	YES	
	ASK TO SEE THE CLIENT WAITING AREA. MUST BE THE WAITINGAREA IN THE MAIN OUTPATIENT SERVICE AREA.		

SECTION 7B: EMERGENCY SERVICES

7B00*	CHECK Q102.23	NO EMERGENCY	
	EMERGENCY	SERVICES	
	SERVICES AVAILABLE		
		NEXT SECTION OR SERVICE SITE ←	

CAUTION!!!!!

THIS SECTION MUST ONLY BE COMPLETED ONLY AFTER COMPLETING SECTION 7

ASK TO BE SHOWN THE MAIN LOCATION WHERE EMERGENCY SERVICES ARE PROVIDED IN THE FACILITY. FIND THE PERSON MOST KNOWLEDGEABLE ABOUT EMERGENCY SERVICES IN THE FACILITY. INTRODUCE YOURSELF, EXPLAIN THE PURPOSE OF THE SURVEY AND ASK THE FOLLOWING QUESTIONS.

AT THIS POINT TELL YOUR RESPONDENT THAT YOU WOULD LIKE TO SEE SOME BASIC SUPPLIES AND EQUIPMENT USED IN THE PROVISION OF CLIENT SERVICES. YOU WOULD LIKE TO SEE IF THESE SUPPLIES AND EQUIPMENT ARE AVAILABLE IN THE **EMERGENCY SERVICES AREA**. IF YOU ARE NOT IN THE EMERGENCY SERVICES AREA, ASK TO BE TAKEN TO THE EMERGENCY SERVICES AREA.

7B00A	* ASSESS THE EMERGENCY SERVICES ROOM OR OR AREA FOR THE SUPPLIES AND EQUIPMENT LISTED BELOW.	R GENERAL INFORMATION SECTION (Q700) PEDIATRIC EMERGENCY SERVICES NOT PREVIOUSLY SEEN.	1 3	NEXT SE
	IF THE SAME ROOM OR AREA HAS ALREADY BEEN ASSESSED, INDICATE WHERE THE DATA ARE			CTION

SUPPLIES AND EQUIPMENT

7004*			(A) AVAILABL	E	(E	B) FUNCTIO	NING
7B01*	I would like to know if the following items are available today in the emergency services area and are functioning						
	ASK TO SEE ITEMS.	OBSERVED	REPORTED NOT SEEN	NOT AVAILABLE	YES	NO	DON'T KNOW
01	ADULT WEIGHING SCALE	1 → b	2 → b	3	1	2	8
02	CHILD WEIGHING SCALE [250 GRAM GRADATION]	1 → b	2 → b	3	1	2	8
03	INFANT WEIGHING SCALE [100 GRAM GRADATION]	1 → b	2 → b	3	1	2	8
04	STADIOMETER (OR HEIGHT ROD) FOR MEASURING HEIGHT	1 → b	2 → b	3	1	2	8
05	MEASURING TAPE [FOR HEAD CIRCUMFERENCE]	1	2	3			
06	THERMOMETER	1 → b	2 → b	3	1	2	8
07	STETHOSCOPE	1 → b	2 → b	3	1	2	8
08	DIGITAL BP APPARATUS	1 → b	2 → b	3	1	2	8
09	MANUAL BP APPARATUS	1 → b	2 → b	3	1	2	8
10	LIGHT SOURCE (FLASHLIGHT ACCEPTABLE)	1 → b	2 → b	3	1	2	8
11	SELF-INFLATING BAG AND MASK [ADULT]	1 → b	2 → b	3	1	2	8
12	SELF-INFLATING BAG AND MASK [PEDIATRIC]	1 → b	2 → b	3	1	2	8
13	MICRONEBULIZER	1 → b	2 → b	3	1	2	8
14	SPACERS FOR INHALERS	1	2	3			
15	PEAK FLOW METERS	1 → b	2 → b	3	1	2	8
16	PULSE OXIMETER	1 → b	2 → b	3	1	2	8
17	OXYGEN CONCENTRATORS	1 → b	2 → b	3	1	2	8
18	FILLED OXYGEN CYLINDER	1 → b	2 → b	3	1	2	8
19	OXYGEN DISTRIBUTION SYSTEM	1 → b	2 → b	3	1	2	8
20	INTRAVENOUS INFUSION KITS - ADULT	1	2	3			
21	INTRAVENOUS INFUSION KITS - PEDIATRIC	1	2	3			
22*	FUNDOSCOPE	1 → b	2 → b	3	1	2	8
23*	OTOSCOPE	1 → b	2 → b	3	1	2	8
24*	REFLEX HAMMER	1 → b	2 → b	3	1	2	8
25*	SNELLEN'S CHART	1	2	3			
26*	REFRIGERATOR	1 → b	2 → b	3	1	2	8
27*	DRESSING SET	1	2	3			
28*	MINOR SURGICAL SET	1	2	3			
29*	CATHETERIZATION SET	1	2	3			
30*	MEDICIINE TROLLEY	1 → b	2 → b	3	1	2	8
31*	FOLDING SCREEN	1 → b	2 → b	3	1	2	8

			(A) AVAILABL	E	(B) FU	NCTIO	NING	
	ASK TO SEE ITEMS.	OBSERVED	REPORTED NOT SEEN	NOT AVAILABLE	YES		NO		DN'T IOW
32*	X-RAY FILM VIEWER	1 → b	2 → b	3	1	2		8	
33*	LUMBAR PUNCTURE SET	1	2	3					
34*	BONE MARROW ASPIRATION SET	1	2	3					
35*	PLEURAL BIOPSY SET	1	2	3					
36*	EXAMINATION COACH	1	2	3					
					4				
37*	RESUSCITATION SETS ON TROLLEY	1 → b	2 → b	3	1	2		8	
38*	EMERGENCY BED WITH WHEELS	1 → b	2 → b	3	1	2		8	
39*	STRETCHER WITH WHEELS	1 → b	2 → b	3	1	2		8	
40*	WHEEL CHAIR	1 → b	2 → b	3	1	2		8	
41*	INTRAVENOUS (IV) STAND	1	2	3					
42*	ELECTROCARDIOGRAM (ECG/EKG)	1 → b	2 → b	3	1	2		8	
43*	SUCTION MACHINE	1 → b	2 → b	3	1	2		8	
44*	DEFIBRILATOR	1 → b	2 → b	3	1	2		8	
45*	TRACHEOTOMY SET	1	2	3					
46*	NASOGASTRIC TUBE	1	2	3					
47*	OXYGEN REGULATOR OR OXYGEN GUAGE	1 → b	2 → b	3	1	2		8	
48*	OXYGEN FACE MASK OR NASAL CATHETERS	1	2	3					
49*	DIFFERENT TYPES OF SPLINTS	1	2	3					
50*	HOT AIR OVEN	1 → b	2 → b	3	1	2		8	
51*	INTUBATION SET	1	2	3	'				
		-							
52*	AMBU BAGS (ADULT AND PEDIATRIC SIZE)	1	2	3					
53*	ENDOTRACHEAL TUBES - ADULT	1	2	3					
54*	ENDOTRACHEAL TUBES - PEDIATRIC	1	2	3					
55*	LARYNGOSCOPE	1 → b	2 → b	3	1	2		8	
56	EQUIPMENT FOR INTRA-OSSEOUS FLUID ADMINISTRAT	10 1	2	3					
57*	GLUCOMETER WITH BLUCOSTICKS	1 → b	2 → b	3	1	2		8	
58*	CARDIAC MONITOR	1 → b	2 → b	3	1	2		8	
59*	CUP BOARD	1	2	3					
60*	HAND WASHING BASIN	1	2	3					
61*	NEBULIZERS (ANY TYPE)	1 → b	2 → b	3	1	2		8	
62*	TIME PIECE (WRIST WATCH, WALL CLOCK, CELL PHON	 E) 1→b	2 → b	3	1	2		8	
64*	FILTER TRAY	→	2	3					
65*	TABLET COUNTING TRAY	1	2	3					
66*	STRETCHER WITH TROLLEY	1 → b	2 → b	3	1		2		8
67* 68*	THERMOMETER RECTAL BREAST PUMP	1 → b 1 → b	2 → b 2 → b	3	1	2	2	8	8
69*	MCH DIAGNOSTIC KIT	1 → b	2 → b	3	1		2		8
70*	DENTAL EXTRACTOR SET	1 → b	2 → b	3	1		2		8
71* 72*	PRECISION BALANCE SPOON	1 → b	2 → b 2 → b	3	1		2		8
73*	MEASURING CYLINDRE	1 → b 1 → b	2 → b	3	1		2		8
74*	WATER FILTRATION APPARATUS	1 → b	2 → b	3	1		2	}	8
75*	TIMER	1 → b	2 → b	3	1		2		8
	THANK YOUR RESPONDENT AND MOVE TO YOUR NEXT DATA	COLLECTION	POINT IF DIFFE	RENT FROM CUF	RRENT L	OCAT	ION		

SECTION 7C: ADULT INPATIENT SERVICES

7C00*	CHECK Q102.24	NO INPATIENT	
	INPATIENT	SERVICES L	
	SERVICES AVAILABLE		
		NEXT SECTION OR SERVICE SITE ←	

ASK TO BE SHOWN THE MAIN LOCATION WHERE INPATIENT SERVICES ARE PROVIDED IN THE FACILITY.
FIND THE PERSON MOST KNOWLEDGEABLE ABOUT INPATIENT SERVICES IN THE FACILITY.
INTRODUCE YOURSELF, EXPLAIN THE PURPOSE OF THE SURVEY AND ASK THE FOLLOWING QUESTIONS.

AT THIS POINT TELL YOUR RESPONDENT THAT YOU WOULD LIKE TO SEE SOME BASIC SUPPLIES AND EQUIPMENT USED IN THE PROVISION OF CLIENT SERVICES. YOU WOULD LIKE TO SEE IF THESE SUPPLIES AND EQUIPMENT ARE AVAILABLE IN THE **MALE INPATIENT SERVICES AREA**. IF YOU ARE NOT IN THE **MALE** INPATIENT SERVICES AREA, ASK TO BE TAKEN TO THE MALE INPATIENT SERVICES AREA.

SUPPLIES AND EQUIPMENT

7C01*	I would like to know if the following items are available		(A) AVAILABL	E	(B)	FUNCTIO	NING
	today in the inpatient services area and are functioning ASK TO SEE ITEMS.	OBSERVED	REPORTED NOT SEEN	NOT AVAILABLE	YES	NO	DON'T KNOW
01	ADULT WEIGHING SCALE	1 → b	2 → b	3	1	2	8
04	STADIOMETER (OR HEIGHT ROD) FOR MEASURING HEIGHT	1 → b	2 → b	3	1	2	8
06	THERMOMETER	1 → b	2 → b	3	1	2	8
07	STETHOSCOPE	1 → b	2 → b	3	1	2	8
08	DIGITAL BP APPARATUS	1 → b	2 → b	3	1	2	8
09	MANUAL BP APPARATUS	1 → b	2 → b	3	1	2	8
10	LIGHT SOURCE (FLASHLIGHT ACCEPTABLE)	1 → b	2 → b	3	1	2	8
11	FUNDOSCOPE	1 → b	2 → b	3	1	2	8
12	OTOSCOPE	1 → b	2 → b	3	1	2	8
13	REFLEXC HAMMER	1 → b	2 → b	3	1	2	8
14	BED WITH WHEELS	1 → b	2 → b	3	1	2	8
15	BED SIDE CABINET	1	2	3			
16	BED PANS	1 → b	2 → b	3	1	2	8
17	URINAL (MALE)	1 → b	2 → b	3	1	2	8
21	IV STAND	1	2	3			
22	WHEELCHAIR	1 → b	2 → b	3	1	2	8
23	STRETCHER	1	2	3			
24	SAFETY BOX	1	2	3			
30	X-RAY FILM VIEWER	1 → b	2 → b	3	1	2	8
31	DRESSING SET	1	2	3			
32	ENEMA SET	1 → b	2 → b	3	1	2	8
33	LUMBAR PUNCTURE SET	1 → b	2 → b	3	1	2	8
34	CATHETERIZATION SET	1 → b	2 → b	3	1	2	8
35	FOLDING SCREEN	1 → b	2 → b	3	1	2	8
	THANK YOUR RESPONDENT AND MOVE TO YOUR NEXT DAT	A COLLECTION	POINT IF DIFFE	RENT FROM CUF	RRENT LO	CATION	

SECTION 8: DIAGNOSTICS

800	CHECK Q102.17	DIAGNOSTIC SERVICES AVAILABLE IN FACILITY	NO DIAGNOSTIC SERVICES	
		1	GO TO NEXT SECTION OR SERVICE SITE ←	
,	DATA COLLECTIO TEST OF INTERES	N. INTRODUCE YOURSELF A T, ASK AND GO TO THE MAII	OCATION IN THE FACILITY WHERE MOST TESTING IS DONE TO START AND EXPLAIN THE PURPOSE OF THE SURVEY. FOR EACH OF THE IN LOCATION IN THE FACILITY WHERE THE INFORMATION WILL BE	
	AVAILABLE. IF IN	FORMATION IS NOT IN THAT	AT LOCATION ASK IF IT IS ANYWHERE ELSE IN THE FACILITY AND	
		GO THERE TO	COMPLETE THE QUESTIONNAIRE.	

HEMATOLOGY

in the facility? Please tell me if: a) Any of the following hemoglobin test equipment is used in this facility, b) All items needed for the test are available, and c) Equipment is in working order 1 Hematology analyzer (for total lymphocyte count, full blood count, platelet count, etc.)	(b) F/ALL ITEMS FO AVAILABLE? REPORTED, NOT SEEN AV 2 > c	NOT YE	(c) IS THE ITEM KING ORDER/I	
a) Any of the following hemoglobin test equipment is used in this facility, b) All items needed for the test are available, and c) Equipment is in working order 1 b 2 02 1 c Hematology analyzer (for total lymphocyte count, full blood count, platelet count, etc.)	T/ALL ITEMS FO AVAILABLE? REPORTED, NOT SEEN A\(2 ➤ c	NOT YE	IS THE ITEM KING ORDER/I	DON'T KNOW
a) Any of the following hemoglobin test equipment is used in this facility, b) All items needed for the test are available, and c) Equipment is in working order 1 b 27 (for total lymphocyte count, full blood count, platelet count, etc.)	T/ALL ITEMS FO AVAILABLE? REPORTED, NOT SEEN A\(2 ➤ c	NOT YE	IS THE ITEM KING ORDER/I	DON'T KNOW
equipment is used in this facility, b) All items needed for the test are available, and c) Equipment is in working order 1 Hematology analyzer (for total lymphocyte count, full blood count, platelet count, etc.)	REPORTED, NOT SEEN AV	NOT YE	ES NO	DON'T KNOW
b) All items needed for the test are available, and c) Equipment is in working order 1 Hematology analyzer (for total lymphocyte count, full blood count, platelet count, etc.)	REPORTED, NOT SEEN AV	NOT YE	ES NO	DON'T KNOW
01 Hematology analyzer (for total lymphocyte count, full blood count, platelet count, etc.) 1 b 2 1 c 1 b c 02 d 1 b c	2 > c	3 1 1	2	
	2 > c	3 - 1		
02 HemoCue 1 b 2 1 → c 1 → c		³ ₀₄	2	8
03 Microcuvette 1 (with valid expiration date)	2	3		
04 Colorimeter or hemoglobinometer 1 b 2 1 → c 1 → c	2 → c	3 07 4 1	2	8
05 Drabkin's solution (for colorimeter and hemoglobinometer)	2	3		
06 Pipette (for measuring blood volume) 1 b 2	2	3		
07 Litmus paper for hemoglobin test 1 b 2 1 t c (with valid expiration date) 1 b 2 1 t c	2 → c	3 1 08 4	2	8
08* Sahlihelig 1 → c 803 ← 1 → c	2 → c	3 1 803 1	2	8
, ,	YES			→ 804
, , ,				→806
804 Please tell me if: (a)	(b)		(c)	
	T/ALL ITEMS FO	R TEST	IS THE ITEM	N
	AVAILABLE?		KING ORDER/	
b) Equipment or items needed for the test are available, and Yes No R	REPORTED,	NOT YE		DON'T KNOW
01 Flow cytometer analyzer e.g., FACS count machine 1 b 2 1 t c	2 → c	3 03 1	2	8
02 Reagent kits for flow cytometer analyzer 1	2	3		
03 Fluorescent catridge / PIMA analyzer 1 b 2 1 c 054	2 ≻ c	3 7 1 05 4	2	8
04 Catridges for fluorescent catridge analyzer 1	2	3		
05 Rapid CD4 test strips 1 b 2 1 b c 806 1 b c	2 ► c	3 7 1 06 4	2	8

HIV TESTING

806	Does this facility conduct any HIV tests, in HIV RDT, either in the facility or through re	•							→ 827	
807	Is HIV rapid diagnostic testing available from service site?	om this							→ 809	
808*	May I see a sample HIV rapid diagnostic to CHECK TO SEE IF AT LEAST ONE IS VARIETHER IT IS NOT EXPIRED OR NOT US	ALID, I.E.,	it?	OBSERVED, AT LEAST 1 VALID. .1 OBSERVED, NONE VALID. .2 REPORTED AVAILABLE, NOT SEEN. .3 NONE AVAILABLE TODAY. .4						
809	Do you use filter paper to collect dried bloc (DBS) at this site for HIV diagnosis?	od spots		YES						
810	May I see a sample DBS filter paper card? CHECK TO SEE IF AT LEAST ONE IS V/	OBSERVE REPORTE	ED, AT LEAST ED, NONE VAL ED AVAILABLE AILABLE TOD	ID		2				
811	Please tell me if: a) Any of the following HIV test or test equipment is used in this facility,	EQUIPMENTEST CON		ARE A	(b) LL ITEMS FOI AVAILABLE?		-	(c) TEM IN W OR UNEX	ORKING	
	b) All items needed for the test are available, and c) Equipment is in working order	Yes	No	OBSERVED	REPORTED NOT SEEN	NOT AVAILABLE	YES	NO	DON'T KNOW	
01	ELISA/EIA scanner/reader	1 ► b	27 03*	1 ≯ c	2 ≻ c	3 03 ∢	1	2	8	
02	Plate Washer [ACCEPTABLE IF MANUAL WASHING]			1 ≯ c	2 → c	3 03 ∢	1	2	8	
03	Dynabeads with vortex mixer	1 ► b	2 ₀₄ ◀	1 → c	2 ⊁ c	3 04 ◀	1	2	8	
04	Western Blot test assay	1 ► b	2 ₇ 05 √	1	2	3				
05	PCR for viral load	1 ► b	2 ₀₆ ◀	1 → c	2 ≯ c	3 06 ∢	1	2	8	
06*	PCR for DNA-EID	1 ► b	2 07 √	1 ≯ c	2 ≻ c	3 07 ◄	1	2	8	
07*	STAT PACK RDT KIT	1 ► b	2 08 ∢	1 * c	2 ≯ c	3 08 ∢	1	2	8	
08*	ABON	1 ► b	2 ₀₉ ◀	1 → c	2 → c	3 09 √	1	2	8	
09*	SD BIOLINE	1 ► b	27 812 ₹	1 → c	2 → c	3 - 812-	1	2	8	
812	Do you have any written guidelines on how HIV test (may be manufacturers instruction								14	
813	May I see the guidelines, instructions or Se	OP?			ED					
814*	Do you have written guidelines on confidentiality and disclosure of HIV test results? This may be part of the HIV testing and counseling guidelines.								16	
	MAY BE PART OF ANOTHER GUIDELIN	ΙE								
815	May I see the guidelines on confidentiality disclosure of HIV results?	and			ED					
816	Do you have other guidelines relevant to F or related services?	HIV/AIDS							18	
817	May I see the other HIV/AIDS-related guid	lelines?			ED					

818	Is there an established system for external quality control for the HIV tests conducted by this laboratory?	YES	→823
819	What system of external quality control for HIV tests is used in this laboratory? PROBE FOR SYSTEM USED. CIRCLE ALL THAT APPLY	PROFICIENCY PANEL	
820	Is there a record of the results from the external quality check?	YES	→823
821	May I see the records or results from the external quality check?	OBSERVED	→823
822	WHAT IS THE MOST RECENT ERROR RATE RECORDED BY THE EXTERNAL QUALITY CONTROL, ACCORDING TO THE REGISTER	PERCENT ERROR RATE	
823	Do you send blood outside the facility for HIV diagnostic testing?	YES	→827
824	For which HIV diagnostic test do you send blood outside? PROBE	ELISA/EIA. A WESTERN BLOT. B PCR FOR EID. C RAPID TESTING. D OTHER. X	
825	Do you maintain records of test result of HIV tests that are conducted outside of this facility?	YES	→827
826	May I see records of recent HIV tests conducted outside this facility?	OBSERVED	

STANDARD PRECAUTIONS

,	ASSESS THE HIV TESTING AREA (OR GENERAL LAB AREA IF NO HIV TES FOR ITEMS THAT YOU DO NOT SEE, ASK YOUR RESPONDENT	,		EMS.
827	STANDARD PRECAUTIONS AND CONDITIONS FOR CLIENT EXAMINATION	OBSERVED	REPORTED, NOT SEEN	NOT AVAILABLE
01	RUNNING WATER (PIPED, BUCKET WITH TAP OR POUR PITCHER)	1	2	3
02	HAND-WASHING SOAP (MAY BE LIQUID SOAP)	1	2	3
03	ALCOHOL-BASED HAND RUB	1	2	3
04	WASTE RECEPTACLE (PEDAL BIN) WITH LID AND PLASTIC BIN LINER	1 ₀₆ √	2	3
05	OTHER WASTE RECEPTACLE	1	2	3
06	SHARPS CONTAINER ("SAFETY BOX")	1	2	3
07	DISPOSABLE LATEX GLOVES	1	2	3
08	DISINFECTANT [E.G., CHLORINE, HIBITANE, ALCOHOL]	1	2	3
09	SINGLE-USE STANDARD DISPOSABLE SYRINGES WITH NEEDLES OR AUTO-DISABLE SYRINGES WITH NEEDLES	1	2	3
10	MEDICAL MASKS	1	2	3
11	GOWNS	1	2	3
12	EYE PROTECTION [GOGGLES OR FACE PROTECTION]	1	2	3
13	GUIDELINES FOR STANDARD PRECAUTIONS	1	2	3

CLINICAL CHEMISTRY

830	Does this facility do any blood glucose testing in the facility?	Т		YES NO							→ 832
831	Please tell me if:		(a)			(b))			(c)	
	a) Any of the following blood glucose	l		EQUII	PMEN			FOR TEST		THE ITEN	
	test equipment is used in this facility b) Equipment is available, and	U	SED			AVA	ILABLE?	,	VORKING	G ORDER	/UNEXPIRE
	c) Equipment is in working order	Yes	No	OBSER	VED		ORTED, T SEEN	NOT AVAILABLE	YES	NO	DON'T KNOW
01	Glucometer	1 ► b	2 832 ◀	1 *	С	2 -	► c	3 832 ♣	1	2	8
02	Glucometer test strips			1 →	С	2 -	c	³ ☐	1	2	8
832	Does this facility do any <i>liver function tests</i> (ALT & AST) or <i>renal function tests</i> (such as serum creatinine) on site?	such as	3								→836
833	Does this facility have a blood chemistry analy that provides serum creatinine, LFTs and gluce										→836
834	May I see the blood chemistry analyzer?			-							
835	Is the blood chemistry analyzer functioning?			YES.						1	
	ACCEPT REPORTED RESPONSE			NO						2	
836	Does this facility do any <i>urine chemistry test</i> : using dipsticks and/or <i>urine pregnancy test</i> or	-									→838
837	Please tell me if any of the following dipstick te	est are d	lone (or	(A) U	SED			(B) OBSE	RVED A	/AILABLI	=
	used) in this location. If done/used, I would like IF USED ASK TO SEE IT AND NOTE IF VALI			Yes	N	lo	AT LEAS	ST AVAILABL		ORTED	NORMALLY AVAILABLE NOT TODAY
01	Dip sticks for urine protein			1 ≯ b	2 02		1	2	3		4
02	Dip sticks for urine glucose			1 ≯ b	2 03		1	2	3	i	4
03	Urine pregnancy test			1 ≯ b	2 838	اا	1	2	3		4
838	Do you ever send <u>blood or urine</u> outside the facility for blood chemistries, LFTs, urinalysis or pregnancy tests?										→839A
839	INDICATE IF THERE IS AN OBSERVED REC OF RESULTS FOR TESTS CONDUCTED OU			` '			CIMEN TEST	-		D OF TE	
01	Blood chemistries (e.g. glucose, sodium, potas	ssium et	tc.)	YES 1*	b	2 02	7	YES 1		NC 2)
02	Liver Function Test (LFT)			1*	b	2		1		2	
03	Urinalysis			1*	b	2 04		1		2	
04	Pregnancy test			1+	b	2 840		1		2	
839A	Does this facility do any hormone analysis for and tumor mapper on site?	commor	n test								
839B	Does this facility do any Hepatitis B virus test a Hepatitis C virus tests (such as Hepatitis B sur antigen(HBsAg), Hepatitis B surface antibody(HBs),total hepatitis B antibody (anti-HBc), IgM hepatitis B core antigen(IgM anti HBc), or anti HCV RNA test) on site?	rface anti- antibod									

PARASITOLOGY/BACTERIOLOGY

840*	Please tell me if:		(a)		(b)			(c)	1
340	a) Any of the following EQUIPMENT	_	PMENT/	EQUIPMEN	IT/ALL ITEMS	FOR TEST	I:	S THE IT	
	is used in the facility	TES	T USED		AVAILABLE?		wo	RKING C	ORDER?
	b) Is available, andc) Equipment is functioning	Yes	No	OBSERVED	_	NORMALLY AVAILABLE NOT TODAY	YES	NO	DON'T KNOW
01	LIGHT MICROSCOPE	1 ≯ b	2 02	1 → c	2 → c	3 02 ◆	1	2	8
02	ELECTRON MICROSCOPE	1 ≯ b	2 03 ▼	1 → c	2 → c	3 03◀	1	2	8
03	REFRIGERATOR IN LAB AREA	1 ≯ b	2	1 → c	2 → c	3 04	1	2	8
04	INCUBATOR	1 ► b	2 05◀	1 → c	2 → c	3 05◀	1	2	8
05	TEST TUBES	1 → b	2 06	1	2	3			
06*	CENTRIFUGE	1 ₊ b	2 ¬ 07 ◆	1 → c	2 → c	3 7	1	2	8
07	CULTURE MEDIUM	1 → b	2 08 ↓	1	2	3			
08	GLASS SLIDES AND COVERS	1 * b	2 ¬ 841 ◆	1	2	3			
841	Does this facility do any MALARIA tests (micro RDT) on site, i.e., in this facility?	oscopy	or						→848
842	Do you use malaria rapid diagnostic test to diagnose malaria at this laboratory/service site	?						→847	
843	May I see a sample malaria rapid diagnostic te kit? CHECK TO SEE IF AT LEAST ONE IS VALID	,	Γ)	OBSERVE REPORTE	D, NONE VAL	1 VALID		2 3	
844*	OBSERVE OR ASK THE BRAND OR TYPE OF MALARIA RDT KIT COUNTRY-SPECIFIC)F		FIRST RE	SPONSE	SPECIFIEZ		B	
				DON'T KN	OW			Z	<u></u>
845	Do you have a training manual, poster or other using malaria rapid diagnostic test?	job aid	for						▶ 847
846	May I see the training manual, poster or other jusing malaria rapid diagnostic test?	ob aid t	for	_					
847*	Please tell me if:		(a)		(b)				•
	a) Any of the following malaria tests	EQUIF	PMENT/	EQUIPMEN	IT/ALL ITEMS				
	or equipment is used in the facility	TEST	USED		AVAILABLE?				
	 b) All items needed for the test are available 	Yes	No	OBSERVED	REPORTED NOT SEEN	NORMALLY AVAILABLE NOT TODAY			
01	GIEMSA STAIN	1 ► b	2 02 ▼	1	2	3			
02	FIELD STAIN	1 ≯ b	2 03	1	2	3			
03	ACRIDINE ORANGE (AO microscope, and Acridine orange stain)	1 ► b	2 04	1	2	3			
04*	WRIGHT STAIN	1 * b	2 ₈₄₈ →	1	2	3			

848	Does this facility do any GRAM STAINING?							→850
849	Please tell me if the following are		(a)		(b)			
	used and are available today.	L	JSED	EQUIPME	NT/ALL ITEMS AVAILABLE?			
		Yes	No	OBSERVED	REPORTED, NOT SEEN	NORMALLY AVAILABLE NOT TODAY		
01	Crystal violet or Gentian violet	1 ≯ b	2 02	1	2	3		
02	Lugol's iodine / Lugol's solution	1 > b	²	1	2	3		
03	Acetone or Acetone alcohol	1 ≯ b	²	1	2	3		
04	Neutral red, carbol fuchsin, or other counter stain	1 > b	2 7 850 ₹	1	2	3		
850	Do you ever send any specimen outside for Gram staining, India Ink staining, malaria testing or for culture?	1						→852
851	INDICATE IF THERE IS AN OBSERVED RE OF RESULTS FOR TESTS CONDUCTED O			` '	SPECIMEN FOR TEST		RECORD OF TEST	
01	Gram stain			YES 1 → b	NO 2	YES 1	NO 2	
02	India ink stain			1 ≯ b	2 03	1	2	
03	Malaria			1 → b	2 7 04	1	2	
04	Specimen for culture			1 > b	2 852	1	2	
852	Does this facility do STOOL MICROSCOPY?	•						→ 854
853	Please tell me if the following are used and are available today.		(a)	EQUIPMEN	(b) NT/ALL ITEMS			
		Yes	No	OBSERVED	REPORTED, NOT SEEN	NORMALLY AVAILABLE NOT TODAY		
01	Formal saline (for concentration method)	1 ≯ b	2 02 ◀	1	2	3		
02	Normal saline (for direct microscopy)	1 ≯ b	² ₀₃	1	2	3		
03	Lugol's iodine / Lugol's solution	1 * b	2 854 ~	1	2	3		

SYPHILIS

854	Does this facility do any syphilis testing on site in the facility?	e, i.e.,							→ 859
855	Do you use syphilis rapid diagnostic test to diagnose syphilis at this service site?			YES NO		→ 857			
856	May I see a sample syphilis rapid diagnostic te kit? CHECK TO SEE IF AT LEAST ONE IS VALID	OBSERVE REPORTE	ED, NONE VAL ED AVAILABLE	1 VALID ID E, NOT SEEN. AY		2			
857	Other than syphilis RDT, does this facility cond any other syphilis testing in the facility?	uct							→ 859
858	Please tell me if: a) Any of the following syphilis test or test equipment is used in this facility,	Т	(a) EST DUCTED	ARE A	(b) LL ITEMS FOI AVAILABLE?			(c) S THE ITE	
	b) All items needed for the test are available, and c) Equipment is in working order	Yes	No	OBSERVED	REPORTED NOT SEEN	NOT AVAILABLE	YES	NO	DON'T KNOW
01	VDRL	1 ► b	2 02	1	2	3			
02	PCR for STIs (CTN)	1 ► b	2 03	1	2	3			
03	Rotator or shaker			1 → c	2 ≯ c	3 04 ♣	1	2	8
04	Rapid plasma reagin test (RPR)	1 ► b	2 05	1	2	3 05◀			
05	Treponema Pallidum Hemaglutination Assay (TPHA)	1 ► b	27 859 ◆	1	2	3 859◀			

CHLAMYDIA

859	Does this facility do any chlamydia testing on in the facility?				 → 861		
860	Please tell me if: a) Any of the following chlamydia test, test equipment, or stain is used	т	(a) EST DUCTED	ARE A	(b) LL ITEMS FOI AVAILABLE?	_	
	in the facility; b) All items needed for the test are available, and	Yes	No	OBSERVED	REPORTED NOT SEEN	NOT AVAILABLE	
01	Geimsa stain	1 ► b	2 02 ◆	1	2	3	
02	PCR for CHLAMYDIA	1 ► b	27 861 ₹	1	2	3	

TUBERCULOSIS

861	Does this facility do any TB tests on site?								→ 865
862*	Please tell me IF: a) Any of the following TB tests or equipment is used in the facility		(a) PMENT/ USED	EQUIPMEN	(b) NT/ALL ITEMS AVAILABLE			(c) S THE IT DRKING (EM IN
	b) All items needed for the test are available c) Equipment is functioning	Yes	No	OBSERVED	REPORTED	NORMALLY AVAILABLE NOT TODAY	YES	NO	DON'T KNOW
01	Ziehl-Neelson test for AFB	1	2 05 ◀						
02	Carbol-Fuchsin	1 ≯ b	2]	1	2	3			
03*	Acid Alcohol (3% concentration)	1 * b	2 04	1	2	3			
04	Methylene Blue	1 ≯ b	2 05◀	1	2	3			
05*	Fluorescence Microscope (FM)	1 b	2 11	1 → c	2→ c	3 11•	1	2	8
06*	ORAMINE O	1 ≯ b	2 J	1	2	3			
07*	Acid Alcohol (0.5% concentration)	1 ≯ b		1	2	3			
08*	Phenol	1 * b	2 09	1	2	3			
09*	Potassium Permanganente	1 → b	2 10 4	1	2	3			
10*	Auramine stain for Fluorescence Microscope	1 → b	2 ₁₁ 4	1	2	3			
11*	Biosafety hood / cabinet	1 → b	²	1	2	3			
12*	Culture / growth medium for Mycobacterium Tuberculosis (e.g., MGIT 960)	1 ≯ b		1	2	3			
863	Do you use TB rapid diagnostic test (such as 0 to diagnose TB at this laboratory/service site?		pert)						→865
864	May I see a sample TB rapid diagnostic test (I	,	t?	OBSERVE REPORTE	ED, NONE VAL ED AVAILABLE	1 VALID		2	
865	Do you maintain any sputum containers at this site for collecting sputum specimen?	service		YES				1	→867
866	May I see a sample sputum container?			OBSERVE REPORTE	ED	I		1	007
867	Does this laboratory send sputum outside the facility for TB testing?			YES NO				1	
868	Do you maintain records of result of sputum tests conducted elsewhere?								→870
869	May I see the record or register?								
870	Is there a system for quality control (either inte or external) for the TB sputum smears assess in this laboratory?			YES				1	→880
871	Please tell me which type of Quality Control pr followed by this facility.	actice is	S	EXTERNA	L QC ONLY	L QC		2	
	PROBE TO DETERMINE WHICH TYPE OF C	QUALTY	′	SEND SLI OTHER		EADING	 —	4 6	
872	Are records maintained of the results from the	quality				PECIFY)			
873	control (internal or external) procedures? Are records maintained for the internal QC procedures, or for both internal external QC procedures?		S,	RECORDS	S FOR IQC ON	ILYNLYNLY		1	→880
				AND EX	CTERNAL QC	PROCEDURES	8	3	

DIAGNOSTIC IMAGING

Does this facility perform diagnostic X-rays, ultrasound, or computerized tomography? IF YES, ASK TO GO TO WHERE THE EQUIPMENT IS LOCATED AND SPEAK WITH THE MOST KNOWLEDGEABLE PERSON.			YES					
is used in the facility	(a) EQUIPMENT USED		(b) EQUIPMENT AVAILABLE?			(C) IS THE ITEM IN WORKING ORDER?		
c) if it is available today, and	Yes	No	OBSERVED	REPORTED NOT SEEN	AVAILABLE	YES	NO	DON'T KNOW
DIGITAL X-RAY MACHINE NOT REQUIRING FILM	1 * b	2 02	1→ c	2 → c	3 02 ♣	1	2	8
X-RAY MACHINE	1 ≯ b	2 04	1 → c	2→c	3 03 ♣	1	2	8
UNEXPIRED FILM FOR X-RAY			1	2	3			
ULTRASOUND SYSTEM / MACHINE	1 ≯ b	2 05	1 → c	2→c	3	1	2	8
CT SCAN	1 ≯ b	2 06	1 → c	2 → c	3 06◀	1	2	8
MRI SCAN	1+b 2 NEXT SECTION		1→c 2→c 3¬ SKIP TO NEXT SECTION ◆			1 2 3 8 3 ALL SKIP TO NEXT SECTION		
	ultrasound, or computerized tomography? IF YES, ASK TO GO TO WHERE THE EQUIF IS LOCATED AND SPEAK WITH THE MOST KNOWLEDGEABLE PERSON. Please tell me if: a) If any of the following imaging equipment is used in the facility b) if it is available today, and c) if it is functioning today DIGITAL X-RAY MACHINE NOT REQUIRING FILM X-RAY MACHINE UNEXPIRED FILM FOR X-RAY ULTRASOUND SYSTEM / MACHINE CT SCAN	ultrasound, or computerized tomography? IF YES, ASK TO GO TO WHERE THE EQUIPMENT IS LOCATED AND SPEAK WITH THE MOST KNOWLEDGEABLE PERSON. Please tell me if: a) If any of the following imaging equipment is used in the facility b) if it is available today, and c) if it is functioning today The big of the following imaging equipment is used in the facility U U U U U U U U U U U U U U U U U U U	ultrasound, or computerized tomography? IF YES, ASK TO GO TO WHERE THE EQUIPMENT IS LOCATED AND SPEAK WITH THE MOST KNOWLEDGEABLE PERSON. Please tell me if: a) If any of the following imaging equipment is used in the facility b) if it is available today, and c) if it is functioning today DIGITAL X-RAY MACHINE NOT REQUIRING FILM X-RAY MACHINE 1*b 2 04 UNEXPIRED FILM FOR X-RAY ULTRASOUND SYSTEM / MACHINE 1*b 2 05 CT SCAN 1*b 2 06 MRI SCAN 1*b 2 NEXT	ultrasound, or computerized tomography? IF YES, ASK TO GO TO WHERE THE EQUIPMENT IS LOCATED AND SPEAK WITH THE MOST KNOWLEDGEABLE PERSON. Please tell me if: a) If any of the following imaging equipment is used in the facility b) if it is available today, and c) if it is functioning today DIGITAL X-RAY MACHINE NOT REQUIRING FILM X-RAY MACHINE 1 ★ b 2 1 ★ c UNEXPIRED FILM FOR X-RAY 1 ULTRASOUND SYSTEM / MACHINE 1 ★ b 2 1 ★ c NO OBSERVED 1 ★ c NO OBSERVE	ultrasound, or computerized tomography? IF YES, ASK TO GO TO WHERE THE EQUIPMENT IS LOCATED AND SPEAK WITH THE MOST KNOWLEDGEABLE PERSON. Please tell me if: a) If any of the following imaging equipment is used in the facility b) if it is available today, and c) if it is functioning today DIGITAL X-RAY MACHINE NOT REQUIRING FILM X-RAY MACHINE 1 ★ b 2	ultrasound, or computerized tomography? IF YES, ASK TO GO TO WHERE THE EQUIPMENT IS LOCATED AND SPEAK WITH THE MOST KNOWLEDGEABLE PERSON. Please tell me if: a) If any of the following imaging equipment is used in the facility b) if it is available today, and c) if it is functioning today DIGITAL X-RAY MACHINE NOT REQUIRING FILM X-RAY MACHINE 1 ★ b 2	ultrasound, or computerized tomography? IF YES, ASK TO GO TO WHERE THE EQUIPMENT IS LOCATED AND SPEAK WITH THE MOST KNOWLEDGEABLE PERSON. Please tell me if: a) if any of the following imaging equipment is used in the facility b) if it is available today, and c) if it is functioning today DIGITAL X-RAY MACHINE NOT REQUIRING FILM X-RAY MACHINE 1 * b 2	ultrasound, or computerized tomography? IF YES, ASK TO GO TO WHERE THE EQUIPMENT IS LOCATED AND SPEAK WITH THE MOST KNOWLEDGEABLE PERSON. Please tell me if: a) If any of the following imaging equipment is used in the facility b) if it is available today, and c) if it is functioning today DIGITAL X-RAY MACHINE NOT REQUIRING FILM X-RAY MACHINE 1*b 2

324 • Appendix B

SECTION 9: MEDICINES AND COMMODITIES

900	CHECK Q210	
	FACILITY STORES	FACILITY STORES NO MEDICINES
	MEDICINES	
	↓	GO TO NEXT SECTION ←

SECTION 9.1: GENERAL MEDICINES AND SUPPLY ITEMS

ASK TO BE SHOWN THE MAIN LOCATION IN THE FACILITY WHERE MEDICINES AND OTHER SUPPLIES ARE STORED. FIND THE PERSON MOST KNOWLEDGEABLE ABOUT STORAGE AND MANAGEMENT OF MEDICINES AND SUPPLIES IN THE FACILITY. INTRODUCE YOURSELF, EXPLAIN THE PURPOSE OF THE SURVEY AND ASK THE FOLLOWING QUESTIONS

I would like to know if the following medicines are available today in this facility. If any of the medicines I mention is stored in another location in the facility, please tell me where in the facility it is stored so I can go there to verify.

ANTIBIOTICS

901*	Are any of the following antibiotics available in this facility/location today?	(A) OBS		(B)	NOT OBSER\	/ED
	CHECK TO SEE IF AT LEAST ONE IS VALID (NOT EXPIRED)	AT LEAST ONE VALID	AVAILABLE NONE VALID	REPORTED AVAILABLE NOT SEEN	NOT AVAILABLE TODAY/DK	NEVER AVAILABLE
01	AMOXICILLIN TABLET/CAPSULE (Bacterial infections in adults)	1	2	3	4	5
02	AMOXICILLIN SYRUP/SUSPENSION (Oral antibiotics for children)	1	2	3	4	5
03*	AMOXICILIN/CLAVULINATE (AUGMENTIN) TABS/SUSPENSION	1	2	3	4	5
04	AMPICILLIN (POWDER) INJECTION (Broad spectrum antibiotic)	1	2	3	4	5
05	AZITHROMYCIN TABS/CAPS (antibiotic)	1	2	3	4	5
06	AZITHROMYCIN SYR/SUSPENSION (antibiotic)	1	2	3	4	5
07	BENZATHINE BENZYLPENICILLIN (POWDER) FOR INJECTION	1	2	3	4	5
08	CEFIXIME TABS/CAPS (antibiotic)	1	2	3	4	5
09	CEFTRIAXONE INJECTION (Injectable antibiotic)	1	2	3	4	5
10	CIPROFLOXACIN (2nd-line oral antibiotic)	1	2	3	4	5
11	CO-TRIMOXAZOLE (TABS) (Oral antibiotics-adult formation)	1	2	3	4	5
12	CO-TRIMOXAZOLE SUSPENSION (Oral antibiotics for children)	1	2	3	4	5
13	DOXYCYCLINE TABS/CAPS [Broad spectrum antibiotic]	1	2	3	4	5
14	ERYTHROMYCIN [Broad spectrum antibiotic, oral tabs]	1	2	3	4	5
15	ERYTHROMYCIN [oral suspension]	1	2	3	4	5
16	GENTAMYCIN INJECTION (Broad spectrum injectable antibiotic)	1	2	3	4	5
17*	METRONIDAZOLE CAPSULE/TABLETS [antibiotic/amebecide/antiprotozoa	il] 1	2	3	4	5
18	METRONIDAZOLE INJECTION	1	2	3	4	5
19	PENICILLIN INJECTION (Broad spectrum injectable antibiotic)	1	2	3	4	5
20	TETRACYCLINE [Broad spectrum antibiotic, oral caps]	1	2	3	4	5
21	TETRACYCLINE EYE OINTMENT	1	2	3	4	5
22	OTHER ANTIBIOTIC EYE OINTMENT FOR NEWBORN	1	2	3	4	5
23*	AMOXICILLIN DISPERSIBLE PEDIATRIC-DOSED TABLETS	1	2	3	4	5
24*	CO-TRIMOXAZOLE DISPERSIBLE PEDIATRIC-DOSED	1	2	3	4	5
25*	CLOXACILLIN CAPSULE	1	2	3	4	5
26*	CLOXACILLIN SUSPENSION	1	2	3	4	5

MEDICINES FOR WORM INFESTATION

902	Are any of the following medicines for the treatment of worm infestations available in the facility/location today?	(A) OBSI AVAIL		(B)	NOT OBSER	VED
				REPORTED	NOT	
		AT LEAST	AVAILABLE	AVAILABLE	AVAILABLE	NEVER
	CHECK TO SEE IF AT LEAST ONE IS VALID (NOT EXPIRED)	ONE VALID	NONE VALID	NOT SEEN	TODAY/DK	AVAILABLE
01	ALBENDAZOLE	1	2	3	4	5
02	MEBENDAZOLE	1	2	3	4	5

MEDICINES FOR NEGLECTED TROPIAL DISEASES

902A*	Are any of the following medicines for the traitment of NTD available in the facility/location today?	(A) OBS AVAIL		(B)	NOT OBSER\	/ED
				REPORTED	NOT	
		AT LEAST	AVAILABLE	AVAILABLE	AVAILABLE	NEVER
	CHECK TO SEE IF AT LEAST ONE IS VALID (NOT EXPIRED)	ONE VALID	NONE VALID	NOT SEEN	TODAY/DK	AVAILABLE
01	SODIUM STIBO GLUCONATE (SSG)	1	2	3	4	5
02	AMBISOME	1	2	3	4	5
03	AZITHROMICINE	1	2	3	4	5
04	IVERMECTIN	1	2	3	4	5
05	IVERMECTINE + ALBENDAZOLE	1	2	3	4	5
06	PRAZIQUANTEL	1	2	3	4	5
07	MEBENDAZOLE	1	2	3	4	5

MEDICINES FOR NON-COMMUNICABLE DISEASES

903*	Are any of the following medicines for the management of non-communicable diseases available in the facility/location today?	` '	SERVED ABLE	(B) NOT OBSERVED		
	CHECK TO SEE IF AT LEAST ONE IS VALID (NOT EXPIRED)	AT LEAST ONE VALID	AVAILABLE NONE VALID	REPORTED AVAILABLE NOT SEEN	NOT AVAILABLE TODAY/DK	NEVER AVAILABLE
01	AMITRIPTYLINE (Depression)	1	2	3	4	5
02	AMLODIPINE TABLETS (CCB for high blood pressure)	1	2	3	4	5
03	ATENOLOL (Beta-blocker, Angina/hypertension)	1	2	3	4	5
04	BECLOMETHASONE INHALER	1	2	3	4	5
05	BETAMETHASONE INJECTION	1	2	3	4	5
06	CAPTOPRIL / LISINOPRIL (Vaso-dilatation, cardiac hypertension)	1	2	3	4	5
07	DEXAMETHASONE INJECTION	1	2	3	4	5
08	DIAZEPAM INJECTION (Anxiety/muscle relaxant/anticonvulsant)	1	2	3	4	5
09	ENALAPRIL CAPSULE/TABLET (A.C.E INHIBITOR)	1	2	3	4	5
10	OTHER A.C.E INHIBITOR	1	2	3	4	5
11	EPINEPHRINE / ADRENALINE INJECTION	1	2	3	4	5
12	FUROSEMIDE (DIURETIC)	1	2	3	4	5
13*	THIAZIDE DIURETIC (HYDROCHLOROTHIAZIDE DIURETIC)	1	2	3	4	5
14	GLIBENCLAMIDE (Oral treatment for type-2 diabetes)	1	2	3	4	5
15	GLUCOSE INJECTABLE SOLUTION, 10% OR 50%	1	2	3	4	5
16	HEPARIN INJECTION	1	2	3	4	5
17	HYDROCORTISONE INJECTION	1	2	3	4	5
18	INSULIN INJECTIONS - LENTE [DIABETES]	1	2	3	4	5
19	ISOSORBIDE DINITRATE	1	2	3	4	5
20	METFORMIN TABLETS	1	2	3	4	5
21	NIFEDIPINE TABLETS/CAPSULES (CCB for high blood pressure)	1	2	3	4	5
22	OMEPRAZOLE / CIMETIDINE (Gastro-esophageal reflux)	1	2	3	4	5
23	PREDNISOLONE	1	2	3	4	5
24	SALBUTAMOL INHALER (Bronchospasms/Chronic asthma)	1	2	3	4	5
25	SIMVASTATIN / ATOVASTATIN (High cholesterol)	1	2	3	4	5
26*	ANTACID TABLET/SUSPENSION	1	2	3	4	5
27*	HYDRALAZINE INJECTION	1	2	3	4	5
28*	HYOSCINE BUYLBROMIDE INJECTION/TABLET	1	2	3	4	5
29*	WARFARIN TABLET	1	2	3	4	5
30*	METHYL DOPA TABLET	1	2	3	4	5
31*	SALBUTAMOL TABLET/SUSPENSION	1	2	3	4	5

32*	FLOUXETINE (Depression)	1	2	3	4	5
33*	SERTRALLINE (Depression)	1	2	3	4	5
34*	CHLORPROMAZINE INJECTION	1	2	3	4	5
35*	CHLORPROMAZINE TABLET	1	2	3	4	5
36*	STELAZINE	1	2	3	4	5
37*	HALOPERIDOL INJECTION	1	2	3	4	5
38*	HALOPERIDOL TABLET	1	2	3	4	5
39*	OLANZAPINE	1	2	3	4	5
40*	RISPERIDOL	1	2	3	4	5
41*	CARBAMANEPINE	1	2	3	4	5
42*	SODIUM VALPROATE	1	2	3	4	5
43*	PHENOBARBITOL	1	2	3	4	5
44*	PHENYTOIN	1	2	3	4	5
45*	DIAZEPAM INJECTION	1	2	3	4	5
46*	DIAZEPAM TABLET	1	2	3	4	5
47*	ARTANE	1	2	3	4	5
48*	THIAMINE INJECTION	1	2	3	4	5
49	ASPIRIN CAPRULES/TABLETS	1	2	3	4	5

ANTI-FUNGAL MEDICINES

904*	Are any of the following anti-fungal medicines available in the facility/location today?	(A) OBS AVAIL		(B)	NOT OBSER	/ED
				REPORTED	NOT	
		AT LEAST	AVAILABLE	AVAILABLE	AVAILABLE	NEVER
	CHECK TO SEE IF AT LEAST ONE IS VALID (NOT EXPIRED)	ONE VALID	NONE VALID	NOT SEEN	TODAY/DK	AVAILABLE
01	FLUCONAZOLE	1	2	3	4	5
02	MICONAZOLE VAGINAL PESSARIES	1	2	3	4	5
03	MICONAZOLE CREAM	1	2	3	4	5
04	NYSTATIN ORAL SUSPENSION	1	2	3	4	5
05	NYSTATIN VAGINAL PESSARIES/CREAM	1	2	3	4	5
06*	CLOTRIMOXAZOLE CREAM	1	2	3	4	5
07*	GRISEOFULVIN TABLET	1	2	3	4	5

ANTIMALARIAL MEDICINES

905*	Are any of the following antimalarial medicines available in the facility/location today?	(A) OBS AVAIL		(B)	NOT OBSERV	/ED
	CHECK TO SEE IF AT LEAST ONE IS VALID (NOT EXPIRED)	AT LEAST ONE VALID	AVAILABLE NONE VALID	REPORTED AVAILABLE NOT SEEN		NEVER AVAILABLE
01*	ARTEMETHER LUMEFRANTRINE (ALU, COARTEM): 6x1 PACK	1	2	3	4	5
02*	ARTEMETHER LUMEFRANTRINE (ALU, COARTEM): 6x2 PACK	1	2	3	4	5
03*	ARTEMETHER LUMEFRANTRINE (ALU, COARTEM): 6x3 PACK	1	2	3	4	5
04*	ARTEMETHER LUMEFRANTRINE (ALU, COARTEM): 6x4 PACK	1	2	3	4	5
05*						
06	QUININE TABLETS	1	2	3	4	5
07	QUININE INJECTION	1	2	3	4	5
08	INJECTABLE ARTESUNATE	1	2	3	4	5
09	ARTESUNATE SUPPOSITORIES / RECTAL ARTESUNATE	1	2	3	4	5
10*						
11*	CHLOROQUINE TABLETS	1	2	3	4	5
12*	CHLOROQUINE SYRUP	1	2	3	4	5
13*	OTHER ANTI-MALARIAL MEDICINE	1	2	3	4	5

MATERNAL AND CHILD HEALTH

906*	Are any of the following medicines for maternal health available in the facility/location today?	(A) OBS AVAIL		(B)	NOT OBSER	/ED
	CHECK TO SEE IF AT LEAST ONE IS VALID (NOT EXPIRED)	AT LEAST ONE VALID	AVAILABLE NONE VALID	REPORTED AVAILABLE NOT SEEN	NOT AVAILABLE TODAY/DK	NEVER AVAILABLE
01	CALCIUM GLUCONATE INJECTION	1	2	3	4	5
02	FOLIC ACID TABLETS	1	2	3	4	5
03	IRON TABLETS	1	2	3	4	5
04	IRON + FOLIC ACID COMBINATION TABLET	1	2	3	4	5
05	MAGNESIUM SUPHATE INJECTION	1	2	3	4	5
06	MISOPROSTOL TABLETS/CAPSULES	1	2	3	4	5
07	OXYTOCIN OR OTHER INJECTABLE UTEROTONIC	1	2	3	4	5
08	TETANUS TOXOID VACCINE	1	2	3	4	5
09	ORAL REHYDRATION SALTS (ORS) SACHETS	1	2	3	4	5
10	VITAMIIN A CAPSULES	1	2	3	4	5
11	ZINC TABLETS	1	2	3	4	5
12*	READY TO USE THERAPEUTIC FOODS (RUTF)	1	2	3	4	5

INTRAVENOUS FLUIDS

907*	Are any of the following intravenous fluids available in the facility/location today?	(A) OBS AVAIL		(B)	NOT OBSER	/ED
	CHECK TO SEE IF AT LEAST ONE IS VALID (NOT EXPIRED)	AT LEAST ONE VALID	AVAILABLE NONE VALID	REPORTED AVAILABLE NOT SEEN		NEVER AVAILABLE
01	NORMAL SALINE / SODIUM CHLORIDE INJECTABLE SOLUTION	1	2	3	4	5
02	RINGERS LACTATE	1	2	3	4	5
03	5% DEXTROSE - NORMAL SALINE	1	2	3	4	5
04*	40% GLUCOSE SOLUTION	1	2	3	4	5

ANTIPYRETICS AND ANALGESICS

908*	Are any of the following OTHER medicines available in the facility/location today?	(A) OBS AVAIL		(B) NOT OBSERVE		√ED
	CHECK TO SEE IF AT LEAST ONE IS VALID (NOT EXPIRED)	AT LEAST ONE VALID	AVAILABLE NONE VALID		NOT AVAILABLE TODAY/DK	NEVER AVAILABLE
01	DICLOFENAC TABLETS (Strong oral pain medicine)	1	2	3	4	5
02	PARACETAMOL TABLETS	1	2	3	4	5
03	PARACETAMOL SYRUP OR DISPERSIBLE PEDIATRIC-DOZED TABLET	S 1	2	3	4	5
04*	DICLOFENAC INJECTION	1	2	3	4	5
05*	PETHIDINE/MORPHINE INJECTION (for severe pain)	1	2	3	4	5
06*	IBUPROFEN TABLET	1	2	3	4	5

STORAGE CONDITION: ANTIBIOTICS & GENERAL MEDICINES

909*	OBSERVE THE PLACE WHERE THE MEDICINES ASSESSED SO FAR A PRESENCE (OR ABSENCE) OF EACH OF THE FOLLOWING STORAGE		YES	NO
01	ARE THE MEDICINES OFF THE FLOOR?		1	2
02	ARE THE MEDICINES PROTECTED FROM WATER		1	2
03	ARE THE MEDICINES PROTECTED FROM THE SUN?		1	2
04	IS THE ROOM CLEAN OF EVIDENCE OF RODENTS (BATS, RATS) OR	PESTS (ROACHES, ETC)?	1	2
05	IS THE STORAGE ROOM WELL VENTILATED?		1	2
06*	ARE PHARMACEUTICALS ARRANGED & ORGANIZED ACCORDING TO) A LOGICAL CATEGORIZATION?	1	2
07*	IS THE CURRENT SPACE SUFFICIENT FOR EXISTING PRODUCTS AN	D EXPECTED PRODUCT DELIVERIES?	1	2
08*	ARE PRODUCTS ARRANGED SO THAT STRENGTH, EXPIRY DATES E	TC. ARE EASILY VISIBLE IN FRONT?	1	2
910	ARE THE MEDICINES ORGANIZED ACCORDING TO DATE OF EXPIRATION ("first expire, first out")?	YES, ALL MEDICINES	2	
911*	What system does this facility use to monitor the amount of medicines received, the amount issued, and the amount present today? ASK TO SEE THE SYSTEM AND RECORD OBSERVATION	COMPUTER SYSTEM UPDATED DAILY LEDGER/STOCK CARD UPDATED DAIL COMPUTER SYSTEM NOT UPDATED DAILY, BUT THERE IS DAILY RECOF DISTRIBUTED MEDICINES. LEDGER/STOCK CARD NOT UPDATED DAILY, BUT THERE IS DAILY RECOF DISTRIBUTED MEDICINES. NO SYSTEM. OTHER SYSTEM (SPECIFY)	Y	

SUPPLY ITEMS

912*	Do you have the following supply items available in the facility/location today?	OBSERVED	REPORTED, NOT SEEN	NOT AVAILABLE
01	SINGLE-USE STANDARD DISPOSABLE SYRINGES WITH NEEDLES OR AUTO-DESTRUCT SYRINGES WITH NEEDLES	1	2	3
02	INFUSION SET FOR IV SOLUTION	1	2	3
03	CANULA FOR ADMINISTERING IV FLUIDS (24G / 23G / 22G OR 21G)	1	2	3
04*	LATEX GLOVES (SURGICAL GLOVES)	1	2	3
05	ALCOHOL-BASED HAND RUB	1	2	3
06	HAND WASHING SOAP	1	2	3
07	DISINFECTING SOLUTION	1	2	3
80	INSECTICIDE TREATED MOSQUITO NETS (ITNs) OR LONG LASTING INSECTICIDE NETS	(LLINs) 1	2	3
09*	LATEX GLOVES (EXAM GLOVES)	1	2	3
10*	ANTIMALARIA SPRAY CHEMICALS	1	2	3
11*	MID-UPPER ARM CIRCUMFERENCE TAPE	1	2	3
12*	COTTON	1	2	3
13*	GAUZE	1	2	3
14*	DISINFECTANT	1	2	3

SECTION 9.2: CONTRACEPTIVE COMMODITIES

920	CHECK Q212 CONTRACEPTIVES STORED WITH OTHER MEDICINES IN COMMON LOCATION (RESPONSE 2 CIRCLED)	CONTRACEPTIVES STORED IN FP SERVICE AREA OR NOT STOCKED AT ALL IN FACILITY (RESPONSE 1 OR 3 CIRCLED) PROCEED TO NEXT SECTION (TB MEDS?)				
921*	Are any of the following CONTRACEPTIVE commodities available in the facility/location today?	(A) OBS AVAIL		(B)	NOT OBSER	VED
	CHECK TO SEE IF AT LEAST ONE IS VALID (NOT EXPIRED)	AT LEAST ONE VALID	AVAILABLE NONE VALID	REPORTED AVAILABLE NOT SEEN		NEVER AVAILABLE
01	COMBINED ORAL CONTRACEPTIVE PILLS	1	2	3	4	5
02	PROGESTIN-ONLY CONTRACEPTIVE PILLS	1	2	3	4	5
04	DEPO PROVERA INJECTABLE (3-MONTHLY)	1	2	3	4	5
05	MALE CONDOMS	1	2	3	4	5
06	FEMALE CONDOMS	1	2	3	4	5
07	INTRAUTERINE CONTRACEPTIVE DEVICE	1	2	3	4	5
08*	IMPLANT (JADELLE OR IMPLANON OR SINO-IMPLANT)	1	2	3	4	5
09	EMERGENCY CONTRACEPTIVE PILLS (PROSTINOL 2)	1	2	3	4	5

STORAGE CONDITION - CONTRACEPTIVE COMMODITIES

921A	CHECK Q212 CONTRACEPTIVES STORED WITH OTHE IN COMMON LOCATION (RESPONS			
		S	KIP TO Q925 ←]
	CONTRACEPTIVES STORED IN FP SERVICE AREA (RESPONSE 1 CIRCLED)	CONTRACEPTIVES NOT STOCKED AT ALL (RESPONSE]
		PROCEED TO NEXT SECTION	(TB MEDS?) ←	1
922*	OBSERVE THE LOCATION WHERE CONTRACEPTIVE COMMODITIES THE PRESENCE (OR ABSENCE) OF EACH OF THE FOLLOWING STOR		YES	NO
01	ARE THE COMMODITIES OFF THE FLOOR?		1	2
02	ARE THE COMMODITIES PROTECTED FROM WATER		1	2
03	ARE THE COMMODITIES PROTECTED FROM THE SUN?		1	2
04	IS THE ROOM CLEAN OF EVIDENCE OF RODENTS (BATS, RATS) OR	PESTS (ROACHES, ETC)?	1	2
05	IS THE STORAGE ROOM WELL VENTILATED?		1	2
06*	ARE PHARMACEUTICALS ARRANGED & ORGANIZED ACCORDING TO	O A LOGICAL CATEGORIZATION?	1	2
07*	IS THE CURRENT SPACE SUFFICIENT FOR EXISTING PRODUCTS AN	ND EXPECTED PRODUCT DELIVERIES?	1	2
08	ARE PRODUCTS ARRANGED SO THAT STRENGTH, EXPIRY DATES E	ETC. ARE EASILY VISIBLE IN FRONT?	1	2
923	ARE THE CONTRACEPTIVE COMMODITIES ORGANIZED ACCORDING TO DATE OF EXPIRATION ("first expire, first out")	YES, ALL COMMODITIESNOT ALL COMMODITIESNO	2	
924*	What type of system does this facility use to monitor the amount of contraceptive commodities received, the amount issued, and the amount present today? ASK TO SEE THE SYSTEM AND RECORD OBSERVATION	COMPUTER SYSTEM UPDATED DAILY LEDGER/STOCK CARD UPDATED DAIL COMPUTER SYSTEM NOT UPDATED DAILY, BUT THERE IS DAILY RECOF DISTRIBUTED COMMODITIES LEDGER/STOCK CARD NOT UPDATED DAILY, BUT THERE IS DAILY RECOF DISTRIBUTED COMMODITIES NO SYSTEM OTHER SYSTEM (SPECIFY)	.Y	
925	PRESENTLY INTERVIEWING IN PHARMACY	PRESENTLY INTERVIE FAMILY PLANNING SERVI		
		HANK THE RESPONDENT IN THE FP SERVI ND CONTINUE TO NEXT SECTION OR SERV	7	

SECTION 9.3: ANTI-TB DRUGS

930	CHECK Q214					
	ANTI-TB MEDICINES STORED WITH OTHER MEDICINES IN COMMON LOCATION (RESPONSE 2 CIRCLED)	AREA	,	CKED AT ALL SPONSE 1 OR	IN FACILITY 3 CIRCLED)	
		PRC	CEED TO NE	(T SECTION (A	ARV MEDS?)	-
931*	Are any of the following TB medicines available in the facility/location today?	(A) OBS AVAIL		,	NOT OBSER	/ED
	CHECK TO SEE IF AT LEAST ONE IS VALID (NOT EXPIRED)	AT LEAST ONE VALID	AVAILABLE NONE VALID	REPORTED AVAILABLE NOT SEEN	NOT AVAILABLE TODAY/DK	NEVER AVAILABLE
01*	ETHAMBUTOL ADULT TABS (400MG TABS)(E)	1	2	3	4	5
02*	ISONIAZID ADULT TABS (300MG TABS) (INH, H)	1	2	3	4	5
03*	PYRAZINAMIDE TABLETS (Z)	1	2	3	4	5
04	RIFAMPICIN (R)	1	2	3	4	5
05	ISONIAZID + RIFAMPICIN (RH)	1	2	3	4	5
06	ISONIAZID + ETHAMBUTOL (EH) (2FDC)	1	2	3	4	5
07	ISONIAZID + RIFAMPICIN + PYRAZINAMIDE (RHZ) (3FDC)	1	2	3	4	5
08	ISONIAZID + RIFAMPICIN + ETHAMBUTOL (RHE)(3FDC)	1	2	3	4	5
09	ISONIAZID + RIFAMPICIN + PYRAZINAMIDE + ETHAMBUTOL (4FDC)	1	2	3	4	5
10	STREPTOMYCIN INJECTABLE	1	2	3	4	5
11*	ETHAMBUTOL PEDIATRIC TABS (100MG TABS)	1	2	3	4	5
12*	ISONIAZID PEDIATRIC TABS (100MG TABS)	1	2	3	4	5
13*	ISONIAZID + RIFAMPICIN PEDIATRIC TABS (60/30MG TABS)	1	2	3	4	5
14*	ISONIAZID + RIFAMPICIN ADULT TABS (150/75MG TABS)	1	2	3	4	5
15*	CAPREOMYCIN INJECTION	1	2	3	4	5
16*	LEVOFLOXACIN TABLETS	1	2	3	4	5
17*	ETHIONAMIDE/PROTHIONAMIDE TABLETS	1	2	3	4	5
18*	CYCLOSERINE/TERIZIDONE TABLETS	1	2	3	4	5
19*	MOXIFLOXACINE TABLETS	1	2	3	4	5
20*	KANAMYCIN INJECTION	1	2	3	4	5
21*	PARA AMINO SALICYLIC TABLETS	1	2	3	4	5
22*	AMIKACIN INJECTION	1	2	3	4	5
23* 24*	GATIFLOXACIN TABLETS LINEZOLID TABLETS	1	2 2	3 3	4 4	5 5
24* 25*	CLOFAZIMINE TABLETS	1	2	3	4	5 5

STORAGE CONDITION: ANTI-TB MEDICINES

932*	OBSERVE THE PLACE WHERE THE TB MEDICINES ARE STORED AN (OR ABSENCE) OF EACH OF THE FOLLOWING STORAGE CONDITIO		YES	NO
01	ARE THE MEDICINES OFF THE FLOOR?	1	2	
02	ARE THE MEDICINES PROTECTED FROM WATER		1	2
03	ARE THE MEDICINES PROTECTED FROM THE SUN?		1	2
04	IS THE ROOM CLEAN OF EVIDENCE OF RODENTS (BATS, RATS) OR	PESTS (ROACHES, ETC)?	1	2
05	IS THE STORAGE ROOM WELL VENTILATED?		1	2
06*	ARE PHARMACEUTICALS ARRANGED & ORGANIZED ACCORDING T	O A LOGICAL CATEGORIZATION?	1	2
07*	IS THE CURRENT SPACE SUFFICIENT FOR EXISTING PRODUCTS A	ND EXPECTED PRODUCT DELIVERIES?	1	2
08*	ARE PRODUCTS ARRANGED SO THAT STRENGTH, EXPIRY DATES I	ETC. ARE EASILY VISIBLE IN FRONT?	1	2
933	ARE THE MEDICINES ORGANIZED ACCORDING TO DATE OF EXPIRATION ("first expire, first out")?	YES, ALL MEDICINES. YES, ONLY SOME MEDICINES. NO.	2	
934*	What system does this facility use to monitor the amount of medicines received, the amount issued, and the amount present today? ASK TO SEE THE SYSTEM AND RECORD OBSERVATION	COMPUTER SYSTEM UPDATED DAILY LEDGER/STOCK CARD UPDATED DAIL COMPUTER SYSTEM NOT UPDATED DAILY, BUT THERE IS DAILY RECOF DISTRIBUTED MEDICINES. LEDGER/STOCK CARD NOT UPDATED DAILY, BUT THERE IS DAILY RECOF DISTRIBUTED MEDICINES. NO SYSTEM. OTHER SYSTEM (SPECIFY)	Y	
935	PRESENTLY INTERVIEWING IN PHARMACY	PRESENTLY INTERVIE TB SERVI	CE AREA	
		THANK THE RESPONDENT IN THE TB SERVI IND CONTINUE TO NEXT SECTION OR SERV	•	

SECTION 9.4: ANTIRETROVIRAL MEDICINES

940	CHECK Q216 ARV MEDICINES STORED WITH OTHER MEDICINES IN COMMON LOCATION (RESPONSE 2 CIRCLED)	ARV MEDICINES STORED IN ART SERVICE AREA OR NOT STOCKED AT ALL IN FACILITY (RESPONSE 1 OR 3 CIRCLED)				
			PRO	OCEED TO NE	XT SECTION	- □
941	Are any of the following Nucleoside Reverse Transcriptase Inhibitor (NTRI) ARVs available in the facility/location today?	(A) OBS AVAIL		(B)	NOT OBSER	VED
	CHECK TO SEE IF AT LEAST ONE IS VALID (NOT EXPIRED)	AT LEAST ONE VALID	AVAILABLE NONE VALID	REPORTED AVAILABLE NOT SEEN	NOT AVAILABLE TODAY/DK	NEVER AVAILABLE
01	ZIDOVUDINE (ZDV, AZT) TABLETS	1	2	3	4	5
02	ZIDOVUDINE (ZDV, AZT) SYRUP / DISPERSIBLE PEDIATRIC TABS	1	2	3	4	5
03	ABACAVIR (ABC) TABLETS	1	2	3	4	5
04	DIDANOSINE (ddl) TABLETS	1	2	3	4	5
05	LAMIVUDINE (3TC) TABLETS	1	2	3	4	5
06	LAMIVUDINE (3TC) SYRUP	1	2	3	4	5
09	TENOFOVIR DISOPROXIL FUMARATE (TDF)	1	2	3	4	5
10	EMTRICITABINE (FTC)	1	2	3	4	5
942	Are any of the following Non-Nucleoside Reverse Transcriptase Inhibitor (NNRTI) ARVs available in the facility/location today?	(A) OBS AVAIL		(B)	NOT OBSER	VED
	CHECK TO SEE IF AT LEAST ONE IS VALID (NOT EXPIRED)	AT LEAST ONE VALID	AVAILABLE NONE VALID	REPORTED AVAILABLE NOT SEEN	NOT AVAILABLE TODAY/DK	NEVER AVAILABLE
02	NEVIRAPINE (NVP) SYRUP	1	2	3	4	5
03	EFAVIRENZ (EFV) TABLETS/CAPSULES	1	2	3	4	5
04	EFAVIRENZ (EFV) SYRUP	1	2	3	4	5
05	DELAVIRDINE (DLV)	1	2	3	4	5

943	Are any of the following Protease Inhibitor ARVs available in this facility/location today?	(A) OBS		(B)	NOT OBSER	VED	
	CHECK TO SEE IF AT LEAST ONE IS VALID (NOT EXPIRED)	AT LEAST ONE VALID	AVAILABLE NONE VALID	REPORTED AVAILABLE NOT SEEN	NOT AVAILABLE TODAY/DK	NEVER AVAILABLE	
01	LOPINAVIR (LPV)	1	2	3	4	5	
02	INDINAVIR (IDV)	1	2	3	4	5	
03	NELFINAVIR (NFV)	1	2	3	4	5	
04	SAQUINAVIR (SQV)	1	2	3	4	5	
05	RITONAVIR (RTV)	1	2	3	4	5	
06	ATAZANAVIR (ATV)	1	2	3	4	5	
07	FOSAMPRENAVIER (FPV)	1	2	3	4	5	
08	TIPRANAVIR (TPV)	1	2	3	4	5	
09	DARUNAVIR (DRV)	1	2	3	4	5	
944*	Are any of the following Fusion Inhibitor or Combined ARVs available in this facility/location today?	(A) OBS AVAIL		, ,	(B) NOT OBSERVED		
	CHECK TO SEE IF AT LEAST ONE IS VALID (NOT EXPIRED)	AT LEAST ONE VALID	AVAILABLE NONE VALID	REPORTED AVAILABLE NOT SEEN	NOT AVAILABLE TODAY/DK	NEVER AVAILABLE	
01	ENFUVIRDITE (T-20)	1	2	3	4	5	
04	ZIDOVUDINE + LAMIVUDINE [AZT + 3TC]	1	2	3	4	5	
05	ZIDOVUDINE + LAMIVUDINE + ABACAVIR [AZT + 3TC + ABC]	1	2	3	4	5	
07	TENOFOVIR + EMTRICITABINE [TDF + FTC]	1	2	3	4	5	
08	TENOFOVIR + LAMIVUDINE [TDF + 3TC]	1	2	3	4	5	
09	LAMIVUDINE (3TC) + EFAVIRENZ (EFV) + TENAFOVIR (TDF)	1	2	3	4	5	
10	TENOFOVIR + EMTRICITABINE + EFAVIRENZ [TDF + FTC + EFV]	1	2	3	4	5	
11*	LOPINAVIR + RITONAVIR [LPV + RTV]	1	2	3	4	5	
12*	ATAZANIVIR + RITONAVIR [ATV + RTV]	1	2	3	4	5	
13*	TENAFOVIR (TDF) + LAMIVUDINE (3TC) + DOLUTEGRVIR (DTG)	1	2	3	4	5	

STORAGE CONDITION - ARV MEDICINES

945*	OBSERVE THE LOCATION WHERE ARVS ARE STORED AND INDICATE EACH OF THE FOLLOWING STORAGE CONDITIONS	THE PRESENCE (OR ABSENCE) OF	YES	NO
01	ARE THE ARVs OFF THE FLOOR?		1	2
02	ARE THE ARVs PROTECTED FROM WATER		1	2
03	ARE THE ARVs PROTECTED FROM THE SUN?		1	2
04	IS THE ROOM CLEAN OF EVIDENCE OF RODENTS (BATS, RATS) OR F	PESTS (ROACHES, ETC)?	1	2
05	IS THE STORAGE ROOM WELL VENTILATED?		1	2
06*	ARE PHARMACEUTICALS ARRANGED & ORGANIZED ACCORDING TO	A LOGICAL CATEGORIZATION?	1	2
07*	IS THE CURRENT SPACE SUFFICIENT FOR EXISTING PRODUCTS AN	D EXPECTED PRODUCT DELIVERIES?	1	2
08*	ARE PRODUCTS ARRANGED SO THAT STRENGTH, EXPIRY DATES ETC. ARE EASILY VISIBLE IN FRONT?			2
946	ARE THE ARVS ORGANIZED ACCORDING TO DATE OF EXPIRATION ("first expire, first out") YES, ALL MEDICINES YES, ONLY SOME MEDICINES NO			
947*	What system does this facility use to monitor the amount of ARV medicines received, the amount issued, and the amount present today? ASK TO SEE THE SYSTEM AND RECORD OBSERVATION	COMPUTER SYSTEM UPDATED DAILY LEDGER/STOCK CARD UPDATED DAIL COMPUTER SYSTEM NOT UPDATED DAILY, BUT THERE IS DAILY RECOF DISTRIBUTED ARVSLEDGER/STOCK CARD NOT UPDATED DAILY, BUT THERE IS DAILY RECOF DISTRIBUTED ARVS NO SYSTEM OTHER SYSTEM (SPECIFY)	Y	
948		PRESENTLY INTERVIE ART SERVI ANK THE RESPONDENT IN THE ART SERVI ID CONTINUE TO NEXT SECTION OR SERV	CE AREA CE AREA	

MODULE 3: SERVICE-SPECIFIC READINESS

SECTION 10: CHILD VACCINATION

1000	CHECK Q102.01	VACCINATION :	NO CHILD	
	VACCINATION SERVICES AVAILABLE			
	+	NEXT SECTION OR SER		
AS	K TO BE SHOWN THE MAIN LOCATION WHERE CHILD VACC FIND THE PERSON MOST KNOWLEDGEABLE ABOUT CH INTRODUCE YOURSELF, EXPLAIN THE PURPOSE OF THE S	ILD VACCINATION SERVICE	S IN THE FACILITY	
1001*	Now I would like to ask you specifically about vaccination services for child following services, please tell me whether the service is offered by your fa per month the service is provided at the facility, and how many days per results.	cility, and if so, how many days	he	
	CHILD VACCINATION SERVICE	(a) # OF DAYS PER	(b) # OF DAYS F	חרם
	(USE A 4-WEEK MONTH TO CALCULATE # OF DAYS	MONTH SERVICE IS PROVIDED AT FACILITY	MONTH SERVICE IS THROUGH OUT	PROVIDED
01	Routine DPT+HepB+HiB (i.e., pentavalent)	# OF DAYS 00=NO SERVICE	# OF DAYS 00=NO SERVICE	
02	Routine oral polio vaccination	# OF DAYS 00=NO SERVICE	# OF DAYS 00=NO SERVICE	
03	Routine measles vaccination	# OF DAYS 00=NO SERVICE	# OF DAYS 00=NO SERVICE	
04	BCG vaccination	# OF DAYS 00=NO SERVICE	# OF DAYS 00=NO SERVICE	
05*	Pneumococcal vaccination (pneumonia vaccine)	# OF DAYS 00=NO SERVICE	# OF DAYS 00=NO SERVICE	
06*	Rotavirus vaccination	# OF DAYS 00=NO SERVICE	# OF DAYS 00=NO SERVICE	
07*	Inactivated polio vaccine (IPV) vaccination	# OF DAYS 00=NO SERVICE	# OF DAYS 00=NO SERVICE	
08*	Human papillomavirus (HPV) vaccination	# OF DAYS 00=NO SERVICE	# OF DAYS 00=NO SERVICE	
1002	Do you have the <i>national guidelines</i> for child vaccinations available in this service area today? i.e., the poster, booklet?	YES		→ 1004
1003	May I see the guidelines / booklet?	OBSERVEDREPORTED NOT SEEN		→ 1006
1004	Do you have any other guidelines for child vaccinations available in this service area today?	YES		→ 1006
1005	May I see the other guidelines?	OBSERVED		
1006	ASK YOUR RESPONDENT TO SHOW YOU ITEMS REQUIRED FOR VACCINATION SERVICES	OBSERVED REPORTI		
01	Blank/unused individual child vaccination card or health passport	1 2	3	
01a	EPI register	1 2	3	
02	Tally sheets	1 2	3	
03	EPI monitoring forms	1 2	3	

1007	Does this facility routinely store any vaccines, or are all its vaccines either picked up from another facility or delivered when services are being provided?		ROUTINELY STORE VACCINES. 1 STORES NO VACCINES. 2			→ 1014
1008	ASK TO BE TAKEN TO THE AREA WHERE VACCINES ARE STORED. ASK TO SEE THE VACCINE REFRIGERATOR.		RATOR OBSI RATOR NOT			→ 1014
1009	Do you maintain a cold-chain temperature-monitoring chart?					→ 1012
1010	May I see the cold-chain temperature monitoring chart?		ED			→ 1012
1011	CHECK WHETHER THE TEMPERATURE RECORD WAS COMPLETED TWICE DAILY FOR EACH OF THE PAST 30 DAYS, INCLUDING WEEKENDS AND PUBLIC HOLIDAYS.	,	MPLETED COMPLETED			
1012*	Please tell me if each of the following vaccines is available in the facility today. If available, I would like to see it.		SERVED LABLE	(E	3) NOT OBSEF	RVED
	IF AVAILABLE, CHECK TO SEE IF AT LEAST ONE IS VALID (NOT EXPIRED, VVM CHANGED, NOT FROZEN)		AVAILABLE NONE VALID		AVAILABLE	NEVER AVAILABLE
01	DPT+HepB+HiB [PENTAVALENT]	1	2	3	4	5
02	ORAL POLIO VACCINE	1	2	3	4	5
03	MEASLES VACCINE AND DILUENT	1	2	3	4	5
04	BCG VACCINE AND DILUENT	1	2	3	4	5
05*	PNEUMOCOCCAL CONJUGATE VACCINE (PCV 10)	1	2	3	4	5
06*	TETANUS TOXOID VACCINE/ TETANUS-DIPHTHERIA VACCINE (TT/	TD) 1	2	3	4	5
1013	WHAT IS THE TEMPERATURE IN THE VACCINE REFRIGERATOR?	ABOVE +8 BELOW +	N +2 AND +8 8 DEGREES. 2 DEGREES. METER NOT			
1014	How many vaccine carriers do you have? ASK TO SEE THE VACCINE CARRIERS. REPORTED RESPONSE FROM KNOWLEDGEABLE RESPONDENT IS ACCEPTABLE.	TWO OR	MORE CARR	IERS	2	→ 1015A
1015	How many sets of ice packs do you have? ASK TO SEE THE ICE PACKS. REPORTED RESPONSEACCEPTABLE NOTE: 4-5 ICE PACKS MAKE ONE SET	ONE SET				
1015A*	As a provider of child vaccination services, have you personally received any training in child vaccination any time during the past 24 months?		YES. 1 NO. 2			
1015B*	Has any other provider(s) of child vaccination services in this facility received any training in child vaccination at anytime during the past 24 months?	NO	NOW		2	

1050	ASSESS THE ROOM OR AREA FOR THE ITEMS LISTED BELOW. FOR ITEMS THAT YOU DO NOT SEE, ASK YOUR RESPONDENT TO SHOW THEM TO YOU. IF THE SAME ROOM OR AREA HAS ALREADY BEEN ASSESSED, INDICATE WHERE THE DATA ARE RECORDED	D	CHILD CURA FAMILY PLA ANTENATAL PMTCT [Q15 DELIVERY [4 STI SERVIC TUBERCULO HIV TESTIN NCD [Q2351 MINOR SUR	NFORMATION [ATIVE CARE [Q NNING [Q1351] L CARE [Q1451] 551]	NEXT SECTION / SERVICE SITE	
1051	STANDARD PRECAUTIONS AND CONDITIONS FOR CLIENT EXAMINATION			OBSERVED	REPORTED, NOT SEEN	NOT AVAILABLE
01	RUNNING WATER (PIPED, BUCKET WITH TAP OR POUR F	PITCHER)		1	2	3
02	HAND-WASHING SOAP (MAY BE LIQUID SOAP)			1	2	3
03	ALCOHOL-BASED HAND RUB			1	2	3
04	WASTE RECEPTACLE (PEDAL BIN) WITH LID AND PLAST	IC BIN LINE	R	1 06 ₹	2	3
05	OTHER WASTE RECEPTACLE			1	2	3
06	SHARPS CONTAINER ("SAFETY BOX")			1	2	3
07	DISPOSABLE LATEX GLOVES			1	2	3
08	DISINFECTANT [E.G., CHLORINE, HIBITANE, ALCOHOL]			1	2	3
09	SINGLE-USE STANDARD DISPOSABLE SYRINGES WITH N OR AUTO-DESTRUCT SYRINGES WITH NEEDLES	IEEDLES		1	2	3
10	MEDICAL MASKS			1	2	3
11	GOWNS OR DISPOSABLE APRONS			1	2	3
12	EYE PROTECTION [GOGGLES OR FACE PROTECTION]			1	2	3
13	GUIDELINES FOR STANDARD PRECAUTIONS			1	2	3
1052	DESCRIBE THE SETTING OF THE CHILD VACCINATION SERVICE DELIVERY ROOM OR AREA.	OTHER A VISUAL	ROOM WITH AUDITORY AI PRIVACY ON	I ND VISUAL PRI NLY	VACY	

SECTION 11: CHILD GROWTH MONITORING SERVICES

1100	CHECK Q102.02 GROWTH MON SERVICES AV			NEXT	MONITOR	NO GR RING SER R SERVICI	VICES	
FA	ASK TO BE SHOWN THE MAIN LOCATION W CILITY. FIND THE PERSON MOST KNOWLED INTRODUCE YOURSELF, EXPLAIN THE PUR	GEABLE ABO	O TUC	GROWT	H MONITORI	NG SERV	ICES IN THE F	ACILITY.
1101	Please tell me the number of days per month that grow monitoring services are offered in this facility, and the number of days per month as outreach, if any. USE A 4-WEEK MONTH TO CALCULATE # OF DAY			M	(a) # OF DAYS PEI DNTH SERVICE VIDED AT FAC	E IS	(b) # OF DAYS P SERVICE IS THROUGH C	PROVIDED
01	Child growth monitoring			# O	F DAYS		# OF DAYS 00=NO SERVICE	
1102*	Do you have any guidelines for growth monitoring, for IMNCI guideline available in this service area today?	example the			DELINE AVAILA			→ 1104
1103	May I see the guidelines for growth monitoring?				VED			
1104*	I would like to know if the following items are available in this service area and are		(A) A\	/AILABLE			(B) FUNCTIONI	NG
	functioning. I would like to see them.	OBSERVED		ORTED I SEEN	NOT AVAILABLE	YES	NO	DON'T KNOW
01	CHILD WEIGHING SCALE (250GRAM GRADATION)	1 → b		2 → b	3 02 ←	1	2	8
02	INFANT WEIGHING SCALE (100 GRAM GRADATION)	1 → b		2 → b	3 03 ←	1	2	8
03	HEIGHT OR LENGTH BOARD	1		2	3 04 ←	1	2	8
04	TAPE FOR MEASURING HEAD CIRCUMFERENCE	1		2	3			
05	GROWTH CHARTS	1		2	3			
06*	TAPE FOR MID-UPPER ARM CIRCUMFERENCE	1		2	3			
1104C*	As a provider of child growth monitoring services, have personally received any training in child growth monito during the past 24 months?			YES NO				
1104D*	Has any other provider(s) of child growth monitoring so facility received any training in child growth monitoring during the past 24 months?			NO			2	
	THANK YOUR RESPONDENT AND MOVE TO YOUR CURRENT LOCATION.	R NEXT DATA	COLL	ECTION	POINT IF DIFFI	ERENT FRO	MC	

SECTION 12: CHILD CURATIVE CARE SERVICES

1200	CHECK Q102.03	NO CURATIVE CARE						
	CURATIVE CARE SERVICES AVAILABLE			SERVICI	ES T			
	<u> </u>	NEXT SECTI	ON OR SEF	RVICE SI	TE ←			
	ASK TO BE SHOWN THE LOCATION IN THE FACILITY WHE FIND THE PERSON MOST KNOWLEDGEABLE ABOUT (D.		
	INTRODUCE YOURSELF, EXPLAIN THE PURPOSE OF THE					NS.		
1201	Please tell me the number of days per month that	(6	a)		(b)			
	consultations or curative care for children under 5 are		DAYS PER SERVICE IS	MONI	# OF DAYS F	PER IS PROVIDED		
	offered in this facility, and the number of days per month as outreach, if any.	_	D AT FACILIT		ROUGH OUT			
	USE A 4-WEEK MONTH TO CALCULATE # OF DAYS			(VILLAGE LEV ACTIVITIE	,		
01	Consultation or curative care services for sick children	# OF DAYS		1 #	OF DAYS			
	Consumation of Carative State Services for State Crimaron	00=NO		00	=NO			
		SERVICE		SE	RVICE	l		
1202*	Please tell me if providers of child health services in this facility provide the	ne following services			YES	NO		
01	DIAGNOSE AND/OR TREAT CHILD MALNUTRITION				1	2		
02	PROVIDE VITAMIN A SUPPLEMENTATION TO CHILDREN				1	2		
03	PROVIDE IRON SUPPLEMENTATION TO CHILDREN				1	2		
04	PROVIDE ZINC SUPPLEMENTATION TO CHILDREN				1	2		
05*	DIAGNOSE AND/OR TREAT PNEUMONIA				1	2		
06*	DIAGNOSE AND/OR TREAT MALARIA				1	2		
07*	DIAGNOSE AND/OR TREAT HIV				1	2		
08*	DIAGNOSE AND/OR TREAT EAR PROBLEM				1	2		
1203	Do providers of services for sick children in this facility follow the	YES						
	ICCM/IMNCI strategy in the provision of services to children under 5 years? IN HEALTH POST ASK ABOUT ICCM	NO			2			
1204	Do you have the IMNCI guidelines (chart booklet) for the diagnosis	YES						
	and management of childhood illnesses available in this service area today?	NO			2	→ 1206		
1205	May I see the IMNCI chart booklet?	OBSERVED			1	→ 1208		
.200	and the second s	REPORTED NO				1200		
1206	Do you have any (other) guidelines for the diagnosis and	YES						
	management of childhood illnesses available in this service site today?	NO			2	→ 1208		
1207*	May I see the other quidelines?	OBSERVED			1			
1207	, ,		SPECIFY					
	SPECIFY THE TYPE OF OTHER GUIDELINE OBSERVED	REPORTED NO	I SEEN		2			
1208	Does this facility have a system whereby certain observations and parameters are routinely carried out on sick children	YES				→ 1210		
	before the consultation for the presenting illness?				· · · · · · · · · · · · · · · · · · ·	1210		
	IF YES, ASK TO SEE THE PLACE WHERE THESE							
4000*	ACTIVITIES TAKE PLACE BEFORE THE CONSULTATION							
1209*	OBSERVE IF THE BELOW ACTIVITIES ARE BEING DONE ROUTINELY. IF YOU DO NOT SEE AN ACTIVITY, ASK:							
	Is [ACTIVITY YOU DO NOT SEE] routinely conducted for		ACTIVITY REPORTED	ACTIVIT	Y NOT ELY NEVER	DON'T		
	all sick children?		NOT SEEN		CTED DONE	KNOW		
01	Weighing the child	1	2	3	4	8		
02	Plotting child's weight on graph	1	2	3	4	8		
03	Taking child's temperature	1	2	3	4	8		
04	Assessing child's vaccination status	1	2	3	4	8		
05	Providing group health education	1	2	3	4	8		
06	Administer fever-reducing medicines and/or sponge for fever	1	2	3	4	8		
07	Triaging of sick children, i.e., prioritizing sick children based on the severity of their condition	1	2	3	4	8		
08	Diagnosis and treatment of diarrhea	1	2	3	4	8		
_				_				

1210*	I would like to know if the following items are		(A) AVAILABLI	≣		(B) FUNCTIO	NING
	available in this service area. I would like to see them. For equipment and instruments, I would like	OBSERVED	REPORTED	NOT	YES	NO	DON'T
	to know if they are functioning. THESE ITEMS MAY BE IN AN ORT CORNER		NOT SEEN	AVAILABLE			KNOW
01	CHILD WEIGHING SCALE (250GRAM GRADATION)	1 → b	2 → b	3 02 ←	1	2	8
02	INFANT WEIGHING SCALE (100 GRAM GRADATION)	1 → b	2 → b	3 03 ←	1	2	8
03	THERMOMETER	1 → b	2 → b	3 04 ←	1	2	8
04	STETHOSCOPE	1 → b	2 → b	3 05 ←	1	2	8
05	Timer or watch with seconds hand	1 → b	2 → b	3 06 ←	1	2	8
06	Staff has watch with seconds hand or other device (e.g., cell phone) that can measure seconds	1	2	3			
07	Calibrated 1/2 or 1-liter measuring jar for ORS	1	2	3			
08	Cup and spoon	1	2	3			
09	ORS PACKETS OR SACHETS	1	2	3			
10	At least 3 buckets (for cleaning used cups)	1	2	3			
11	Examination Table/Bed	1	2	3			
12*	AMBU BAG	1	2	3			
13*	OXYGEN SOURCE (OXYGEN CYLINDER WITH FLOW METER)	1 → b	2 → b	3 14	1	2	8
14*	SUCTION BULBS	11	2	3			
15*	LIGHT SOURCE (FLASHLIGHT ACCEPTABLE)	1 → b	2 → b	3 16 ←	1	2	8
16*	OTOSCOPE	1 → b	2 → b	3 17 ←	1	2	8
17*	OPHTALMOSCOPE	1 → b	2 → b	3 18 ←	1	2	8
18*	REFLEX HAMMER	1 → b	2 → b	3 19 ←	1	2	8
19*	MEASURING BOARD FOR MEASURING LENGTH AND HEIGHT	1	2	3			
20*	MEASURING TAPE	1	2	3			
21*	SPHYGOMANOMETER (PEDIATRIC OR ADULT SIZ	E§1 → b	2 → b	3 22 ←	1	2	8
22*	X-RAY VIEWER	1 → b	2 → b	3 23 ←	1	2	8
23*	LUMBAR PUNCTURE SET	1	2	3			
24*	BONE MARROW ASPIRATION SET	1	2	3			
25*	PLEURAL BIOPSY SET	1	2	3			
26*	HAND WASHING BASIN	1	2	3			
1211	Please tell me if you have any of the following materials. IF YES, ASK TO SEE						
01	IMNCI chart booklet?	1	2	3			
02	IMNCI mother's cards or health passport?	1	2	3			
03	Other visual aids for teaching caretakers?	1	2	3			
50	saasiinig saratanara.						

1212*	Are individual health records (i.e., patient/client card) for sick children maintained at this service site?	YES
1213*	May I see an unused copy of the patient/client card?	OBSERVED
1213A*	As a provider of child curative care services, have you personally received any training in child curative care any time during the past 24 months?	YES
1213B*	Has any other provider(s) of child curative care services in this facility received any training in child curative care at anytime during the past 24 months?	YES

1250	ASSESS THE ROOM OR AREA FOR THE ITEMS LISTED BELOW. FOR ITEMS THAT YOU DO NOT SEE, ASK YOUR RESPONDENT TO SHOW THEM TO YOU. IF THE SAME ROOM OR AREA HAS ALREADY BEEN ASSESSED, INDICATE WHERE THE DATA ARE RECORDED	D	CHILD VACC FAMILY PLA ANTENATAL PMTCT [Q15 DELIVERY [G STI SERVICI TUBERCULC HIV TESTING NCD [Q2351] MINOR SUR	NFORMATION [CINATION [Q10 NNING [Q1351] . CARE [Q1451] .551]	NEXT SECTION / SERVICE SITE	
1251	STANDARD PRECAUTIONS AND CONDITIONS FOR CLIENT EXAMINATION			OBSERVED	NOT AVAILABLE	
01	RUNNING WATER (PIPED, BUCKET WITH TAP OR POUR F	PITCHER)		1	2	3
02	HAND-WASHING SOAP (MAY BE LIQUID SOAP)		1	2	3	
03	ALCOHOL-BASED HAND RUB				2	3
04	WASTE RECEPTACLE (PEDAL BIN) WITH LID AND PLASTIC BIN LINER				2	3
05	OTHER WASTE RECEPTACLE			1	2	3
06	SHARPS CONTAINER ("SAFETY BOX")			1	2	3
07	DISPOSABLE LATEX GLOVES			1	2	3
08	DISINFECTANT [E.G., CHLORINE, HIBITANE, ALCOHOL]			1	2	3
09	SINGLE-USE STANDARD DISPOSABLE SYRINGES WITH N OR AUTO-DESTRUCT SYRINGES WITH NEEDLES	IEEDLES OF	२	1	2	3
10	MEDICAL MASKS			1	2	3
11	GOWNS OR DISPOSABLE APRONS			1	2	3
12	EYE PROTECTION [GOGGLES OR FACE PROTECTION]			1	2	3
13	GUIDELINES FOR STANDARD PRECAUTIONS			1	2	3
1252	DESCRIBE THE SETTING OF THE SICK CHILD SERVICE DELIVERY ROOM OR AREA.	PRIVATE ROOM				
	THANK YOUR RESPONDENT AND MOVE TO YOUR NEXT I CURRENT LOCATION.	DATA COLL	ECTION POIN	NT IF DIFFERE	NT FROM	•

SECTION 12A: PEDIATRIC EMERGENCY SERVICES

12A00	CHECK Q102.21 PEDIATRIC	NO PEDIATRIC EMERGENCY UNIT	
	EMERGENCY UNIT AVAILABLE	NEXT SECTION OR SERVICE SITE ←	
	CAUT	ION!!!!!!!	
ASK	TO BE SHOWN THE MAIN LOCATION WHERE PEDIAT FIND THE PERSON MOST KNOWLEDGEABLE ABOUT	TED ONLY AFTER COMPLETING Q700 RIC EMERGENCY SERVICES ARE PROVIDED IN THE FA- JT PEDIATRIC EMERGENCY SERVICES IN THE FACILITY DF THE SURVEY AND ASK THE FOLLOWING QUESTIONS	
USED	IN THE PROVISION OF CLIENT SERVICES. YOU WOU	D LIKE TO SEE SOME BASIC SUPPLIES AND EQUIPMEN' ILD LIKE TO SEE IF THESE SUPPLIES AND EQUIPMENT AREA . IF YOU ARE NOT IN THE PEDIATRIC EMERGENC' PEDIATRIC EMERGENCY SERVICES AREA.	
12A00A	A ASSESS THE PEDIATRIC EMERGENCY SERVICES ROOM OF THE SUPPLIES AND EQUIPMENT LISTED BELOW. IF THE SAME ROOM OR AREA HAS ALREADY BEEN ASSESSED, INDICATE WHERE THE DATA ARE	PR AR GENERAL INFORMATION SECTION (Q700)1 EMERGENCY SERVICES SECTION (Q7B01)2 NOT PREVIOUSLY SEEN	NEXT SECTION

SUPPLIES AND EQUIPMENT

12A01	I would like to know if the following items are available		(A) AVAILABLE			(B) FUNCTIONING			
12/01	today in the pediatric emergency services area and are functioning ASK TO SEE ITEMS.	OBSE	RVED	REPORTED NOT SEEN	NOT AVAILABLE	YES	NO	DON'T KNOW		
01	ADULT WEIGHING SCALE	1→	b	2 → b	3 02 ↓	1	2	8		
02	CHILD WEIGHING SCALE [250 GRAM GRADAT	IC1→	b	2 → b	3 03 ←	1	2	8		
03	INFANT WEIGHING SCALE [100 GRAM GRADA	TI1→	b	2 → b	3 04 ←	1	2	8		
04	STADIOMETER (OR HEIGHT ROD) FOR MEASI HEIGHT	UF 1 →	b	2 → b	3 05 ←	1	2	8		
05	MEASURING TAPE [FOR HEAD CIRCUMFEREN	NC 1	-	2	3					
06	THERMOMETER	1→	b	2 → b	3 07 ←	1	2	8		
07	STETHOSCOPE	1→	b	2 → b	3 08 ←	1	2	8		
80	DIGITAL BP APPARATUS	1→	b	2 → b	3 09 ←	1	2	8		
09	MANUAL BP APPARATUS	1→	b	2 → b	3 10 ←	1	2	8		
10	LIGHT SOURCE (FLASHLIGHT ACCEPTABLE)	1→	b	2 → b	3 11 ←	1	2	8		
11	SELF-INFLATING BAG AND MASK [ADULT]	1→	b	2 → b	3 12 ←	1	2	8	Adult??	
12	SELF-INFLATING BAG AND MASK [PEDIATRIC] 1→	b	2 → b	3 13 ←	1	2	8		
13	MICRONEBULIZER	1→	b	2 → b	3 14 ←	1	2	8		
14	SPACERS FOR INHALERS	1		2	3					
15	PEAK FLOW METERS	1→	b	2 → b	3 16 ←	1	2	8		
16	PULSE OXIMETER	1→	b	2 → b	3 17 ←	1	2	8		
17	OXYGEN CONCENTRATORS	1→	b	2 → b	3 18 ←	1	2	8		
18	FILLED OXYGEN CYLINDER	1→	b	2 → b	3 →	1	2	8]	
19	OXYGEN DISTRIBUTION SYSTEM	1→	b	2 → b	3 20 ←	1	2	8		
20	INTRAVENOUS INFUSION KITS - ADULT	1		2	3					
21	INTRAVENOUS INFUSION KITS - PEDIATRIC	1		2	3					
22*	FUNDOSCOPE	1→	b	2 → b	3 23 ←	1	2	8		

23*	OTOSCOPE	1→	b	2 → b	3 7	1	2		8
24*	REFLEX HAMMER	1→	b	2 → b	3 25 ←	1	2		8
25*	SNELLEN'S CHART	1		2	3				
26*	REFRIGERATOR	1→	b	2 → b	3 27 ←	1	2		8
27*	DRESSING SET	1		2	3				
28*	MINOR SURGICAL SET	1		2	3				
29*	CATHETERIZATION SET	1		2	3				
30*	MEDICINE TROLLEY	1→	b	2 → b	3 ₁ →	1	2		8
31*	FOLDING SCREEN	1→		2 → b	3 32 ←	1	2		8
			(A)	AVAILABL	E _.	(B) F	UNCTI	ONING
	ASK TO SEE ITEMS.	OBSE	RVED	REPORTE NOT SEEN	NOT AVAILABLE	YES		NO	DON'T KNOW
32*	X-RAY FILM VIEWER	1—	b	2 → b	3 7	1	2		8
33*	LUMBAR PUNCTURE SET	1		2	3				
34*	BONE MARROW ASPIRATION SET	1		2	3				
		-							
35*	PLEURAL BIOPSY SET	1		2	3				
36*	EXAMINATION COACH	1		2	3				
37*	RESUSCITATION SETS ON TROLLEY	1→	b	2 → b	3 38 ←	1	2		8
38*	EMERGENCY BED WITH WHEELS	1→	b	2 → b	39	1	2		8
39*	STRETCHER WITH WHEELS	1→	b	2 → b	3 40	1	2		8
40*	WHEEL CHAIR	1→	b	2 → b	3 41 ←	1	2		8
41*	INTRAVENOUS (IV) STAND	1		2	3				
42*	ELECTROCARDIOGRAM (ECG/EKG)	1→	b	2 → b	3 43 ←	1	2		8
43*	SUCTION MACHINE	1→	b	2 → b	3 44	1	2		8
44*	DEFIBRILATOR	1→	b	2 → b	3 45 ←	1	2		8
45*	TRACHEOTOMY SET	1		2	3				
46*	NASOGASTRIC TUBE	1		2	3				
47*	OXYGEN REGULATOR OR OXYGEN GUAGE	1→	b	2 → b	3 48 ←	1	2		8
48*	OXYGEN FACE MASK OR NASAL CATHETERS	1		2	3				
49*	DIFFERENT TYPES OF SPLINTS	1		2	3				
50*	HOT AIR OVEN	1→	b	2 → b	3 _− 51 ←	1	2		8
51*	INTUBATION SET	1		2	3				
52*	AMBU BAGS (ADULT AND PEDIATRIC SIZE)	1		2	3				
53*	ENDOTRACHEAL TUBES - ADULT	1		2	3				
54*	ENDOTRACHEAL TUBES - PEDIATRIC	1		2	3				
					_	4	_		
55*	LARYNGOSCOPE	1→	D	2 → b	3 56 ←	1	2		8
56	EQUIPMENT FOR INTRA-OSSEOUS FLUID ADI	MI 1		2	3				
57*	GLUCOMETER WITH BLUCOSTICKS	1→	b	2 → b	3 58 ←	1	2		8
58*	CARDIAC MONITOR	1→	b	2 → b	3 59 ←	1	2		8

59*	CUP BOARD	1		2	3					
60*	HAND WASHING BASIN	1		2	3					
61*	NEBULIZERS (ANY TYPE)	1→	b	2 → b	3 62 ←	1	2	8		
62*	TIME PIECE (WRIST WATCH, WALL CLOCK, C	El 1→	b	2 → b	3 63 ←	1	2	8		
63*	REFRIGERATOR KEROSENE	1→	b	2 → b	3 64 ←	1		2	8	
64*	FILTER TRAY	1		2	3					Function
65*	TABLET COUNTING TRAY	1		2	3					
66*	STRETCHER WITH TROLLEY	1→	b	2 → b	3 67 ←	1		2	8	Function
67*	THERMOMETER RECTAL	1→	b	2 → b	3 68 ←	1	2	8		
68*	BREAST PUMP	1→	b	2 → b	3 69 ←	1		2	8	
69*	MCH DIAGNOSTIC KIT	1→	b	2 → b	3 70 ←	1		2	8	why her
70*	DENTAL EXTRACTOR SET	1→	b	2 → b	3 71 ←	1		2	8	
71*	PRECISION BALANCE	1→	b	2 → b	3 72 ←	1		2	8	
72*	SPOON	1→	b	2 → b	3 73 ←	1		2	8	Function
73*	MEASURING CYLINDRE	1→	b	2 → b	3 74 ←	1		2	8	
74*	WATER FILTRATION APPARATUS	1→	b	2→b NEXT SECTIO	3 🖵	1		2	8	

SECTION 12B: PEDIATRIC INPATIENT UNIT

12B00	CHECK Q102.22		NO PEDIATRIC	
	PEDIATRIC		☐ INPATIENT SERVICES	
	INPATIENT SERVICES AVAILABLE		_	
		¥	NEXT SECTION OR SERVICE SITE ←	
ASK	TO BE SHOWN THE MAIN LOCATION WHERE P	PEDIA	TRIC INPATIENT SERVICES ARE PROVIDED IN THE FA	ACILITY.
	FIND THE PERSON MOST KNOWLEDGEABLE	ABC	OUT PEDIATRIC INPATIENT SERVICES IN THE FACILITY	′ .
	INTRODUCE YOURSELF, EXPLAIN THE PURPO	SE C	OF THE SURVEY AND ASK THE FOLLOWING QUESTION	NS.

AT THIS POINT TELL YOUR RESPONDENT THAT YOU WOULD LIKE TO SEE SOME BASIC SUPPLIES AND EQUIPMENT USED IN THE PROVISION OF CLIENT SERVICES. YOU WOULD LIKE TO SEE IF THESE SUPPLIES AND EQUIPMENT E AVAILABLE IN THE **PEDIATRIC INPATIENT SERVICES AREA**. IF YOU ARE NOT IN THE PADIATRIC INPATIENT SERVICE AREA, ASK TO BE TAKEN TO THE PEDIATRIC INPATIENT SERVICES AREA.

	SUPPLIES AND EQUIPMENT										
12B01	I would like to know if the following items are available	(A)	AVAILABLE			(B) FUNCTION	ONING				
	today in the pediatric inpatient services area and are functioning ASK TO SEE ITEMS.	OBSERVED	REPORTED NOT SEEN	NOT AVAILABLE	YES	NO	DON'T KNOW				
02	CHILD WEIGHING SCALE [250 GRAM GRADATION]	1 → b	2 → b	3 →	1	2	8				
03	INFANT WEIGHING SCALE [100 GRAM GRADATION]	1 → b	2 → b	3 7	1	2	8				
04	STADIOMETER (OR HEIGHT ROD) FOR MEASURING HEIGHT	1 → b	2 → b	3 05 ←	1	2	8				
05	MEASURING TAPE [FOR HEAD CIRCUMFERENCE]	1	2	3							
06	THERMOMETER	1 → b	2 → b	3 07 ←	1	2	8				
07	STETHOSCOPE	1 → b	2 → b	3 08	1	2	8				
08	DIGITAL BP APPARATUS	1 → b	2 → b	3 →	1	2	8				
09	MANUAL BP APPARATUS	1 → b	2 → b	3 10 ←	1	2	8				
10	LIGHT SOURCE (FLASHLIGHT ACCEPTABLE)	1 → b	2 → b	3 11	1	2	8				
11	OTOSCOPE	1	2	3							
12	PULSE OXIMETERY	1 → b	2 → b	3 13	1	2	8				
13	WRIST WATCH/ WALL CLOCK	1 → b	2 → b	3 14	1	2	8				
14	BEDS FOR PATIENTS, MOTHERS ANS CROUP TENT	S 1	2	3							
15	EXAMINATION COUCHES	1	2	3]			
16	OPHTALMOSCOPE	1	2	3							
18	MEASURING BOARD FOR LENGTH AND HEIGHT	1	2	3							
19	REFLEX HAMMER	1	2	3		_					

		(A) AVAILABLE			(B) FUNCTIONING			
		OBSERVED	REPORTED NOT SEEN	NOT AVAILABLE	YES	NO	DON'T KNOW	
25	X-RAY VIEWER	1 → b	2 → b	3 29 ~	1	2	8	
29	EQUIPMENT FOR INTRA-OSSEOUS FLUID ADMINISTRATION	1	2	3				
30	DRIP COUNTERS	1 → b	2 → b	3 31 ←	1	2	8	
31	EKG MACHINE AND ITS SUPPLIES	1 → b	2 → b	3 32 ↓	1	2	8	
32	BONE MARROW ASPIRATION SET	1	2	3				
33	LUMBAR PUNCTURE SET	1	2	3				
34	MEDECINE TROLLEY	1	2	3				
35	CUP BOARD	1	2	3				
36	PLEURAL BIOPSY SET	1	2	3				
37	NEBULIZERS (ELECTRIC, MANUAL OR OXYGEN DRIVEN)	1 → b	2 → b	3 38 ←	1	2	8	
38	TOURNIQUETS	1	2	3				
39	SPACERS WITH MASKS FOR SPRAY	1 → b	2 → b	3 40 4	1	2	8	
40	IV STANDS	1	2	3				

SECTION 13: FAMILY PLANNING

1300	CHECK Q102.04 FAMILY PLANNING SERVICES	J	NO FAMILY ANNING SERVICES NOR SERVICE SITE		
	ASK TO BE SHOWN THE LOCATION IN THE FACILITY WHEF FIND THE PERSON MOST KNOWLEDGEABLE ABOUT FA INTRODUCE YOURSELF, EXPLAIN THE PURPOSE OF THE S	MILY PLANNING	SERVICES IN THE FA	ACILITY.	
1301	How many days in a month are family planning services offered at this facility? USE A 4-WEEK MONTH TO CALCULATE # OF DAYS	NUMBER OF DA			
1302*	Does this facility provide (i.e., stock the commodity) or prescribe, counsel or refer clients for any of the following modern methods of family planning:	PROVIDE (STOCK THE COMMODITY)	NO		
01	COMBINED ORAL CONTRACEPTIVE PILLS	1	2	3	
02	PROGESTIN-ONLY CONTRACEPTIVE PILLS	1	2	3	
04*	DEPO PROVERA INJECTABLE (3-MONTHLY)	1	2	3	
05	MALE CONDOMS	1	2	3	
06	FEMALE CONDOMS	1	2	3	
07	INTRAUTERINE CONTRACEPTIVE DEVICE (IUCD)	1	2	3	
08*	IMPLANT (JADELLE , IMPLANON OR SINO-IMPLANT)	1	3		
09	EMERGENCY CONTRACEPTIVE PILLS (E.G., PROSTINOL 2)	1	3		
11	COUNSEL CLIENTS ON PERIODIC ABSTINENCE		2	3	
12	VASECTOMY (MALE STERILIZATION)	1	2	3	
13	TUBAL LIGATION (FEMALE STERILIZATION)	1	2	3	
1303*	Do you have the <i>national family planning service guidelines</i> available at this service area today?				
1304*	May I see the national family planning service guidelines?		BEEN		
1305*	Do you have any other service guidelines on family planning available at this service area today?				
1306*	May I see the other service guidelines?		BEEN		
1307*	Are individual records or patient/client cards maintained at this service site for family planning clients?				
1308*	May I see a blank copy of the individual records or patient/client card?		SEEN		

1309*	Does this facility have a system whereby certain parameters are routinely assessed on family planning clients before the consultation takes place? IF YES, ASK TO SEE THE PLACE WHERE THESE					→ 1311
1310	ACTIVITIES TAKE PLACE. OBSERVE IF THE BELOW ACTIVITIES ARE BEING DONE					
	ROUTINELY. IF YOU DO NOT SEE AN ACTIVITY, ASK: Is [ACTIVITY YOU DO NOT SEE] routinely done for all family planning clients?	ACTIVITY OBSERVED		ACTIVITY NOT ROUTINELY DONE		DON'T KNOW
01	Weighing of clients	1	2	3	4	8
02	Taking blood pressure	1	2	3	4	8
03	Conducting group health education sessions	1	2	3	4	8
1311	Do family planning providers in this facility routinely diagnose and treat STIs, or are FP clients referred to another provider or location for STI diagnosis and treatment? PROBE TO ARRIVE AT THE RIGHT ANSWER	DIAGNOSE E REFER ELSE REFER OUTS	BUT REFER ELS WHERE IN FAC SIDE FACILITY	D TREAT STIS SEWHERE FOR CILITY FOR DIA FOR DIAG & TR NT / REFERRAL	TREATME G & TREAT REATMENT	2 3 4
1312	Do providers of family planning conduct HIV testing from this service site?					→ 1314
1313	May I see a sample HIV rapid diagnostic test (RDT) kit? CHECK TO SEE IF AT LEAST ONE IS VALID	OBSERVED REPORTED	, NONE VALID. AVAILABLE, N	/ALID	2	

EQUIPMENT AND SUPPLIES

1314	I would like to know if the		(A) AVAILAE	LE		(B) FUNCTIONI	NG
	following items are available in this service area today and are functioning	OBSERVED	REPORTED NOT SEEN	NOT AVAILABLE	YES	NO	DON'T KNOW
01	DIGITAL BP APPARATUS	1 b	2 b	3 02	1	2	8
02	MANUAL BP APPARATUS	1 b	2 b	3 03	1	2	8
03	STETHOSCOPE	1 b	2 b	3 04	1	2	8
04	EXAMINATION LIGHT (FLASHLIGHT OK)	1 b	2 b	3 05 ◀	1	2	8
05	EXAMINATION BED OR COUCH	1	2	3			
06	SAMPLE OF FP METHODS	1	2	3			
07	OTHER FP-SPECIFIC VISUAL AIDS [E.G., FLIP CHARTS, LEAFLETS]	1	2	3			
08	PELVIC MODEL FOR IUCD	1	2	3			
09	MODEL FOR SHOWING CONDOM USE	1	2	3			

1315	CHECK Q1302.07 & Q1302.08. IUCD OR IMPLANT PROVIDED IN FACILITY	NEITH	HER IUCD NOR IMF		• 1321
	ASK TO BE TAKEN TO THE ROOM OR LOCATION WHERE IUCDS AN	D/OR IMPLANTS A	RE INSERTED OR	REMOVED	1
1316	Please show me the following items for the provision of IUCD or Implant methods:	OBSERVED	REPORTED NOT SEEN	NOT AVAILABLE	
01	STERILE GLOVES	1	2	3	
02	ANTISEPTIC SOLUTION	1	2	3	
03	SPONGE HOLDING FORCEPS	1	2	3	
04	STERILE GAUZE PAD OR COTTON WOOL	1	2	3	
1317	CHECK Q1302.07 IUCD PROVIDED IN FACILITY		IUCD PROVIDED IN FAC	NOT CILITY	→ 1319
1318	Please show me the following items for the provision of IUCD:	OBSERVED	REPORTED NOT SEEN	NOT AVAILABLE	
01	VAGINAL SPECULUM - SMALL	1	2	3	
02	VAGINAL SPECULUM - MEDIUM	1	2	3	
03	VAGINAL SPECULUM - LARGE	1	2	3	
04	TENACULA (VOLSELLUM FORCEPS)	1	2	3	
05	UTERINE SOUND	1	2	3	
1319	CHECK Q1302.08. IMPLANT PROVIDED IN FACILITY		IMPLANT PROVIDED IN FAC		→ 1321
1320	Please show me the following items for the provision of Implant:	OBSERVED	REPORTED NOT SEEN	NOT AVAILABLE	
01	LOCAL ANESTHETIC	1	2	3	
02	STERILE SYRINGE AND NEEDLE	1	2	3	
03	CANULA AND TROCHAR FOR INSERTING IMPLANT	1	2	3	
04	SEALED IMPLANT PACK	1	2	3	
05	SCAPEL WITH BLADE	1	2	3	
06	MINOR SURGERY KIT (E.G., WITH ARTERY FORCEPS)	1	2	3	
1321*	Where are equipment such as specula or forceps that are used in the provision of family planning services processed (i.e., sterilized or high level disinfected) for re-use?	CENTRAL LOCA BOTH LOCATION NO EQUIPMENT	TETION IN FACILITY. NS PROCESSED	2	1322A
1322	What is the final processing method used for family planning equipment at this service site? PROBE FOR ALL METHODS USED	AUTOCLAVE. A DRY HEAT STERILIZATION. B SOAK IN CHLORINE SOLUTION. C BOIL OR STEAM. D WASH WITH SOAP AND WATER. E SOAK IN OTHER CHEMICAL SOLUTION. F			
1322A*	As a provider of family planning services, have you personally received any training in family planning any time during the past 24 months?				
1322B*	Has any other provider(s) of family planning services in this facility received any training in family planning at anytime during the past 24 months?	NO		2	

1350	ASSESS THE ROOM OR AREA FOR THE ITEMS LISTED BELOW. FOR ITEMS THAT YOU DO NOT SEE, ASK YOUR RESPONDENT TO SHOW THEM TO YOU. IF THE SAME ROOM OR AREA HAS ALREADY BEEN ASSESSED, INDICATE WHERE THE DATA ARE RECORDED	GENERAL INFORMATION [Q710]. 11 CHILD VACCINATION [Q1051]. 12 CHILD CURATIVE CARE [Q1251]. 13 ANTENATAL CARE [Q1451]. 15 PMTCT [Q1551]. 16 DELIVERY [Q1651]. 17 STI SERVICES [Q1851]. 18 TUBERCULOSIS [Q1951]. 19 HIV TESTING [Q2051]. 21 NCD [Q2351]. 22 MINOR SURGERY [Q2451]. 23 NOT PREVIOUSLY SEEN. 31			→ 1352A
1351*	STANDARD PRECAUTIONS AND CONDITIONS FOR CLIENT EXAMINATION			REPORTED, NOT SEEN	NOT AVAILABLE
01	RUNNING WATER (PIPED, BUCKET WITH TAP OR POUR PITCH	ER)	1	2	3
02	HAND-WASHING SOAP (MAY BE LIQUID SOAP)		1	2	3
03	ALCOHOL-BASED HAND RUB		1	2	3
04	WASTE RECEPTACLE (PEDAL BIN) WITH LID AND PLASTIC BIN LINER			2	3
05	OTHER WASTE RECEPTACLE			2	3
06	SHARPS CONTAINER ("SAFETY BOX")			2	3
07	DISPOSABLE LATEX GLOVES			2	3
08	DISINFECTANT/ANTISEPTICS [E.G., CHLORINE, HIBITANE, ALCOHOL]		1	2	3
09	SINGLE USE STANDARD DISPOSABLE SYRINGES WITH NEEDL OR AUTO-DISABLE SYRINGES WITH NEEDLES	ES	1	2	3
10	MEDICAL MASKS		1	2	3
11	GOWNS		1	2	3
12	EYE PROTECTION [GOGGLES OR FACE PROTECTION]		1	2	3
13	GUIDELINES FOR STANDARD PRECAUTIONS		1	2	3
1352	DESCRIBE THE SETTING OF THE FP SERVICE ROOM OR AREA.	OTHER ROO AUDITOR VISUAL PRIV	M WITH Y AND VISUAL ACY ONLY	PRIVACY. 2	
1352A*	Are there any boots or shoes for providers in this unit to wear for infection prevention purposes?				→ 1353
1352B*	,				
1353	CHECK Q212 FP COMMODITIES STORED IN OTHER LOCATION OR NOT STOCKED (RESPONSE 1 NOT CIRCLED)		OMMODITIES S REA (RESPONS		921
	THANK YOUR RESPONDENT AND MOVE TO YOUR NEXT DATA CURRENT LOCATION.	COLLECTION PO	INT IF DIFFERE	ENT FROM	

SECTION 14: ANTENATAL CARE

1400	CHECK Q.102.05	ANC SERVICES NOT						
	ANC SERVICES AVAILABLE IN FACILITY		A	AVAILABL	E IN FACIL	ITY 📙		
		NE	EXT SECT	TION OR S	SERVICE S	ITE 🚽		
	ASK TO BE SHOWN THE LOCATION IN THE FACILITY WE FIND THE PERSON MOST KNOWLEDGEABLE ABOUT INTRODUCE YOURSELF, EXPLAIN THE PURPOSE OF TH	T ANTENA	ATAL CAF	RE SERVI	CES IN TH	E FACILITY.		
1401	How many days in a month are antenatal care services offered at this facility?	NUME	BER OF DA	AYS/MONTH	1			
	USE A 4-WEEK MONTH TO CALCULATE # OF DAYS			1	1			
1402*	Do ANC providers provide any of the following services to pregnant v part of routine ANC?	women as YES NO						
01	IRON SUPPLEMENTATION				1	2		
02	FOLIC ACID SUPPLEMENTATION				1	2		
04	TETANUS TOXOID VACCINATION				1	2		
05	IRON + FOLIC ACID COMBINATION TABLET				1	2		
1403	CHECK Q1402.04 TT VACCINATION PROVIDED		TT VACCINATION NOT PROVIDED					
1404	Is tetanus toxoid vaccination available on all days that ANC services are available in this facility?		YES					
1405		DAYS PER WEEK						
1400	How many days each week are tetanus toxoid vaccinations available at this facility?					0		
1406	* *	LESS (A) OBS			WEEK	OBSERVED		
	vaccinations available at this facility? Do ANC providers in this facility provide any of the	(A) OBS	OFTEN TH SERVED LABLE	HAN ONCE	(B) NOT NONE AVAILABLE	OBSERVED NO, OR	AVAILABLE ELSEWHERE IN FACILITY	
	vaccinations available at this facility? Do ANC providers in this facility provide any of the following tests from this site to pregnant women as part of ANC? IF YES, ASK TO SEE THE TEST KIT OR EQUIPMENT. IF TEST NOT DONE IN ANC, PROBE TO DETERMINE	(A) OBS AVAII AT LEAST ONE	SERVED LABLE AVAILABL E NONE	REPORETE AVAILABLE	(B) NOT NONE AVAILABLE	OBSERVED NO, OR NEVER	ELSEWHERE	
	vaccinations available at this facility? Do ANC providers in this facility provide any of the following tests from this site to pregnant women as part of ANC? IF YES, ASK TO SEE THE TEST KIT OR EQUIPMENT. IF TEST NOT DONE IN ANC, PROBE TO DETERMINE IF THE TEST IS DONE ELSEWHERE IN THE FACILITY CHECK TO SEE IF AT LEAST ONE TEST KIT OF EACH	(A) OBS AVAII AT LEAST ONE	SERVED LABLE AVAILABL E NONE	REPORETE AVAILABLE	(B) NOT NONE AVAILABLE	OBSERVED NO, OR NEVER	ELSEWHERE	
1406	vaccinations available at this facility? Do ANC providers in this facility provide any of the following tests from this site to pregnant women as part of ANC? IF YES, ASK TO SEE THE TEST KIT OR EQUIPMENT. IF TEST NOT DONE IN ANC, PROBE TO DETERMINE IF THE TEST IS DONE ELSEWHERE IN THE FACILITY CHECK TO SEE IF AT LEAST ONE TEST KIT OF EACH TEST IS VALID/UNEXPIRED	LESS (A) OBS AVAII AT LEAST ONE VALID	SERVED LABLE AVAILABL E NONE VALID	REPORETE AVAILABLE NOT SEEN	(B) NOT D NONE E AVAILABLE TODAY	OBSERVED NO, OR NEVER AVAILABLE	ELSEWHERE IN FACILITY	
1406	vaccinations available at this facility? Do ANC providers in this facility provide any of the following tests from this site to pregnant women as part of ANC? IF YES, ASK TO SEE THE TEST KIT OR EQUIPMENT. IF TEST NOT DONE IN ANC, PROBE TO DETERMINE IF THE TEST IS DONE ELSEWHERE IN THE FACILITY CHECK TO SEE IF AT LEAST ONE TEST KIT OF EACH TEST IS VALID/UNEXPIRED HIV RAPID DIAGNOSTIC TEST	LESS (A) OBS AVAII AT LEAST ONE VALID	SERVED LABLE AVAILABL E NONE VALID	REPORETE AVAILABLE NOT SEEN	(B) NOT D NONE AVAILABLE TODAY	OBSERVED NO, OR NEVER AVAILABLE	ELSEWHERE IN FACILITY	
1406 01 02	vaccinations available at this facility? Do ANC providers in this facility provide any of the following tests from this site to pregnant women as part of ANC? IF YES, ASK TO SEE THE TEST KIT OR EQUIPMENT. IF TEST NOT DONE IN ANC, PROBE TO DETERMINE IF THE TEST IS DONE ELSEWHERE IN THE FACILITY CHECK TO SEE IF AT LEAST ONE TEST KIT OF EACH TEST IS VALID/UNEXPIRED HIV RAPID DIAGNOSTIC TEST URINE PROTEIN TEST	LESS (A) OBS AVAII AT LEAST ONE VALID	SERVED LABLE AVAILABL E NONE VALID	REPORETE AVAILABLE NOT SEEN	D NONE AVAILABLE TODAY	OBSERVED NO, OR NEVER AVAILABLE 5 5	ELSEWHERE IN FACILITY 6	

1407	As part of ANC services, please tell me if providers in this facility proviservices to ANC clients	vide the following	YES	NO	
01	COUNSELING ON RECOMMENDED MINIMUM OF 4 ANC VISITS F	FOR EACH PREGNANCY	1	2	
02	COUNSELING ON BIRTH PREPAREDNESS OR PREPARATION FO	OR DELIVERY	1	2	
03	COUNSELING ABOUT FAMILY PLANNING	1	2		
04	COUNSELING ABOUT HIV/AIDS		1	2	
05	COUNSELING ABOUT USE OF ITNs TO PREVENT MOSQUITO BI	TES AND MALARIA	1	2	
06	COUNSELING ABOUT BREASTFEEDING		1	2	
07	COUNSELING ABOUT NEWBORN CARE		1	2	
08	COUNSELING ON POSTNATAL CARE VISITS		1	2	
1408	Do ANC providers in this facility routinely diagnose and treat STIs, or are ANC clients referred to another provider or location for diagnosis and treatment?	ROUTINELY DIAGNOSE AND TREAT STIS			
1409*	Do you have the <i>national ANC service guidelines</i> available in this service area today?	YES. NO.		1411	
	ACCEPTABLE IF PART OF OTHER GUIDELINES (MNCH/PMTCT NATIONAL GUIDELINES)				
1410*	May I see the national ANC service guidelines?	OBSERVED		1415	
	ACCEPTABLE IF PART OF OTHER GUIDELINES				
1411*	Do you have any other ANC service guidelines available in this service area today?	YES		1415	
1412	May I see the other ANC service guidelines?	OBSERVED			
1415	Do you have visual aids for client education on subjects related to pregnancy or antenatal care available in this service area today?	YES		1417	
1416	May I see the visual aids for client education?	OBSERVEDREPORTED NOT SEEN			
1417	Are individual client cards or records for ANC and PNC clients maintained at this service site?	YES		1419	
1418	May I see a blank copy of the client records or cards?	OBSERVEDREPORTED NOT SEEN			
1419*	Does this facility have a system whereby parameters (e.g. weight, blood pressure, group health education,) for ANC clients are routinely assessed before the consultation? IF YES, ASK TO SEE THE PLACE WHERE THESE ACTIVITIES TAKE PLACE.	YESNO		1421	

1420*	OBSERVE IF THE BELOW ACTIVITIES ARE BEING DONE ROUTINELY. IF YOU DO NOT SEE AN ACTIVITY, ASK:					
	Is [ACTIVITY YOU DO NOT SEE] routinely done for all antenatal care clients?	ACTIVITY OBSERVED	ACTIVITY REPORTED NOT SEEN	ACTIVITY NOT ROUTINELY DONE	NEVER DONE	DON'T KNOW
01	Weighing of clients	1	2	3	4	8
02	Taking blood pressure	1	2	3	4	8
03	Conducting group health education sessions	1	2	3	4	8
04	Urine test for protein	1	2	3	4	8
05	Blood test for anemia	1	2	3	4	8
07	HIV testing and counseling (HTC) for pregnant women	1	2	3	4	8
08	Measuring client's height	1	2	3	4	8
09*	Syphilis rapid diagnostic testing	1	2	3	4	8

EQUIPMENT AND SUPPLIES FOR ROUTINE ANC

1421	I would like to know if the		(A) AVA	ILABLE			(B) FUNCTIONIN	NG
	following items are available in this service area and are functioning.	OBSERVED		RTED		OT LABLE	YES	NO	DON'T KNOW
01	DIGITAL BP APPARATUS	1 → b	b 2 ·		3 02		1	2	8
02	MANUAL BP APPARATUS	1 → b	2	→ b	3 03		1	2	8
03	STETHOSCOPE	1 → b	2	→ b	3 04		1	2	8
04	EXAMINATION LIGHT (FLASHLIGHT OK)	1 → b	2	→ b	3 05		1	2	8
05	FETAL STETHOSCOPE/PINNARD	1 → b	2	→b	3 06	,	1	2	
06	ADULT WEIGHING SCALE	1 → b	2	→ b	3 07		1	2	8
07	EXAMINATION BED OR COUCH	1 → b	2	→ b	3 08		1	2	8
08	TAPE MEASURE FOR FUNDAL HEIGHT	1	2		3				
1422*	Please tell me if any of the following medic are available at this services site today.	ines	AVAILABLE			(B) NOT OBSEF	RVED		
	I would like to see them. CHECK TO SEE IF AT LEAST ONE IS VA (NOT EXPIRED)	LID		AT LI ONE	EAST VALID		REPORTE AVAILABL ID NOT SEE		NO, OR NEVER AVAILABLE
01	IRON TABLETS (INDIVIDUAL TABLETS)				1	2	3	4	5
02	FOLIC ACID TABLETS (INDIVIDUAL TAB	LETS)			1	2	3	4	5
03	COMBINED IRON AND FOLIC ACID TAB	LETS			1	2	3	4	5
05	TETANUS TOXOID VACCINE				1	2	3	4	5
06	INSECTICIDE TREATED BEDNETS (ITN:	s, LLINs)			1	2	3	4	5
1422A	As a provider of ANC services, have you p training in ANC any time during the past 2- of MNCH/PMTCT training package.								
1422B	Has any other provider(s) of ANC services any training in ANC any time during the past part of MNCH/PMTCT training package.			N	0				

1450	ASSESS THE ROOM OR AREA FOR THE ITEMS LISTED BELOW. FOR ITEMS THAT YOU DO NOT SEE, ASK YOUR RESPONDENT TO SHOW THEM TO YOU. IF THE SAME ROOM OR AREA HAS ALREADY BEEN ASSESSED, INDICATE WHERE THE DATA ARE RECORDED	GENERAL I CHILD VAC CHILD CUR FAMILY PLI PMTCT [Q1 DELIVERY STI SERVIC TUBERCUL HIV TESTIN NCD [Q235 MINOR SUF NOT PREVI			
1451*	STANDARD PRECAUTIONS AND CONDITIONS FOR CLIENT EXAMINATION	ONDITIONS FOR			NOT AVAILABLE
01	RUNNING WATER (PIPED, BUCKET WITH TAP OR POUR PITCH	1	2	3	
02	HAND-WASHING SOAP (MAY BE LIQUID SOAP)		1	2	3
03	ALCOHOL-BASED HAND RUB			2	3
04	WASTE RECEPTACLE (PEDAL BIN) WITH LID AND PLASTIC BIN LINER			2	3
05	OTHER WASTE RECEPTACLE			2	3
06	SHARPS CONTAINER ("SAFETY BOX")		1	2	3
07	DISPOSABLE LATEX GLOVES		1	2	3
08	DISINFECTANT/ANTISEPTICS [E.G., CHLORINE, HIBITANE, ALC	OHOL]	1	2	3
09	SINGLE-USE STANDARD DISPOSABLE SYRINGES WITH NEEDL AUTO-DISABLE SYRINGES WITH NEEDLES	ES OR	1	2	3
10	MEDICAL MASKS		1	2	3
11	GOWNS		1	2	3
12	EYE PROTECTION [GOGGLES OR FACE PROTECTION]		1	2	3
13	GUIDELINES FOR STANDARD PRECAUTIONS		1	2	3
1452	DESCRIBE THE SETTING OF THE ANC SERVICE ROOM OR AREA.	PRIVATE ROOM OTHER ROOM WITH AUDITORY AND VISUAL PRIVACY VISUAL PRIVACY ONLY NO PRIVACY.			. 2
1452A*	Are there any boots or shoes for providers in this unit to wear for infection prevention purposes?	YES			
1452B*	May I see the boots or shoes?				1 2
	THANK YOUR RESPONDENT AND MOVE TO YOUR NEXT DATA CURRENT LOCATION.	COLLECTION PC	DINT IF DIFFERE	ENT FROM	,

SECTION 15: PMTCT OF HIV INFECTION

1500	CHECK Q102.06 PMTCT SERVICES OFFERED IN FACILITY	NO PMTCT SERVICES IN	_		
	CAUTIC THIS SECTION SHOULD BE COMPLETED ONLY		SECTION		
	ASK TO BE SHOWN THE LOCATION IN THE FACILIT FIND THE PERSON MOST KNOWLEDGEABLE ABOUT P INTRODUCE YOURSELF, EXPLAIN THE PURPOSE OF TH	ROVISION OF PMTCT SERVICES	IN THE FACIL		
1501	As part of PMTCT services, please tell me if providers in this facility services to clients	YES	NO		
01	PROVIDE HIV COUNSELING AND TESTING SERVICES TO PREC TESTING DONE OUTSIDE THIS LOCATION BUT RESULTS PROV		1	2	
02	PROVIDE HIV TESTING SERVICES TO INFANTS BORN TO HIV F INCLUDES TESTING DONE OUTSIDE THIS LOCATION BUT RES HERE. FOR EXAMPLE, BLOOD COLLECTED HERE AS DBS BUT	ULTS PROVIDED TO CLIENT	1	2	
03	PROVIDE ARV DRUG TO HIV POSITIVE PREGNANT WOMAN IF SHE IS NOT CURRENTLY ON HAART			2	
04	PROVIDE ARV PROPHYLAXIS TO NEWBORNS OF HIV POSITIVE WOMEN			2	
05	PROVIDE INFANT AND YOUNG CHILD FEEDING COUNSELING FOR PMTCT			2	
06	6 PROVIDE NUTRITIONAL COUNSELING FOR HIV POSITIVE PREGNANT WOMEN AND THEIR INFANTS			2	
07	PROVIDE FAMILY PLANNING COUNSELING TO HIV POSITIVE P	REGNANT WOMEN	1	2	
1502	CHECK Q1501.01 HIV COUNSELING AND TESTING FOR PREGNANT WOMEN	NO HIV COUNS TESTING FOR PREGNAN	I	1506	
1503	IS THIS THE SAME LOCATION AS THE ANC SERVICE SITE?	YES, ANC SERVICE SITE			
1504	Is HIV rapid diagnostic testing available from this service site?	YES			
1505	May I see a sample HIV rapid diagnostic test (RDT) kit? CHECK TO SEE IF AT LEAST ONE IS VALID	OBSERVED, AT LEAST 1 VALID			
1506	CHECK Q1501.02 INFANT HIV COUNSELING AND TESTING	NO INFANT HIV CC	D TESTING	1509	
1507	Do providers use filter paper to collect dried blood spots (DBS) for HIV diagnosis in infants at this service site?	YES			
1508	May I see sample DBS filter paper cards? CHECK TO SEE IF AT LEAST ONE IS VALID	OBSERVED, AT LEAST 1 VALID OBSERVED, NONE VALID	 :N	2 3	

		1					
1509*	Do you have the <i>national service guidelines</i> for PMTCT available in this service area?						→ 1511
	available III ulis Service area!	NO				2	7 1511
1510*	May I see the national PMTCT service guidelines?		D			1 2	→ 1513
	MAY BE PART OF ANOTHER GUIDELINE	1121 01112	5			_	
1511*	Do you have any other service guidelines for PMTCT						
	available in this service area?	NO				2	→ 1513
1512*	May I see the other service guidelines?	OBSERVEDSPECIFY					
	SPECIFY OTHER OBSERVED GUIDELINES	REPORTE	D NOT SEEN.			2	
1513*	Do you have service guidelines for infant and young child	YES				1	
	feeding counseling available in this service area?	NO				2	→ 1515
	NOTE: THIS MAY BE COVERED IN OR PART OF ANOTHER GUIDELINE						
1514*	May I see the service guidelines for infant and young child	OBSERVE	OBSERVED				
	feeding and counseling? MAY BE PART OF ANOTHER GUIDELINE	REPORTED NOT SEEN					
1515*	Do you stock any ARVs for PMTCT in this service area?	YES	YES.				
10.10		NO					→ 1516A
1516	Please tell me if any of the following antiretroviral medicines/drugs are available at this services site today.	(A) OBSERVED (B) NOT OBSE AVAILABLE) NOT OBSEF	∛VED	
	I would like to see them.			REPORTED	1), OR
	CHECK TO SEE IF AT LEAST ONE IS VALID (NOT EXPIRED)	AT LEAST ONE VALID	NONE VALID	AVAILABLE NOT SEEN	1		VER LABLE
01	ZIDOVUDINE (AZT) TABS	1	2	3	4		5
03	LAMIVUDINE (3TC) TABS	1	2	3	4		5
04	LOPINAVIR (LPV/r) TABS	1	2	3	4		5
05	ABACAVIR (ABC) TABS	1	2	3	4		5
06	EFAVIRENZ (EFV) TABS	1	2	3	4		5
07	TENAFOVIR DISOPROXIL FUMARATE (TDF) TABS	1	2	3	4		5
08	EMTRICITABINE (FTC)	1	2	3	4		5
09	ZIDOVUDINE (ZDV) + LAMIVUDINE (3TC)	1	2	3	4		5
10	NEVIRAPINE (NVP) SYRUP	1	2	3	4		5
11	ZIDOVUDINE (AZT) SYRUP OR DISPERSIBLE PEDIATRIC TABS	1	2	3	4		5
12	LAMIVUDINE (3TC) + EFAVIRENZ (EFV) + TENAFOVIR (TDF)	1	2	3	4		5
— 13*	TENAFOVIR (TDF) + LAMIVUDINE (3TC) + DOLUTEGRVIR (DTG)	1	2	3	4		5
1516A*	As a provider of PMTCT services, have you personally received any training in PMTCT any time during the past 24 months?	YES			1		
1516B*	Has any other provider(s) of PMTCT services in this facility received any training in PMTCT anytime during the past 24 months?	NO	 NOW		2		

1550	ASSESS THE ROOM OR AREA FOR THE ITEMS LISTED BELOW. FOR ITEMS THAT YOU DO NOT SEE, ASK YOUR RESPONDENT TO SHOW THEM TO YOU. IF THE SAME ROOM OR AREA HAS ALREADY BEEN ASSESSED, INDICATE WHERE THE DATA ARE RECORDED	CHILD VAC CHILD CUR FAMILY PLA ANTENATA DELIVERY STI SERVIC TUBERCUL HIV TESTIN NCD [Q235:	NFORMATION [CINATION [Q10 ATIVE CARE [C ANNING [Q1351] L CARE [Q1451] [Q1651] CSS [Q1851] OSIS [Q1951] IG [Q2051] CRGERY [Q2451] OUSLY SEEN	→ NEXT SECTION	
1551*	STANDARD PRECAUTIONS AND CONDITIONS FOR CLIENT EXAMINATION	NOTIONS FOR			NOT AVAILABLE
01	RUNNING WATER (PIPED, BUCKET WITH TAP OR POUR PITCH	ER)	1	2	3
02	HAND-WASHING SOAP (MAY BE LIQUID SOAP)		1	2	3
03	ALCOHOL-BASED HAND RUB		1	2	3
04	WASTE RECEPTACLE (PEDAL BIN) WITH LID AND PLASTIC BIN LINER			2	3
05	OTHER WASTE RECEPTACLE			2	3
06	SHARPS CONTAINER ("SAFETY BOX")		1	2	3
07	DISPOSABLE LATEX GLOVES		1	2	3
08	DISINFECTANT/ANTISEPTICS [E.G., CHLORINE, HIBITANE, ALC	OHOL]	1	2	3
09	SINGLE-USE STANDARD DISPOSABLE SYRINGES WITH NEEDL AUTO-DISABLE SYRINGES WITH NEEDLES	ES OR	1	2	3
10	MEDICAL MASKS		1	2	3
11	GOWNS		1	2	3
12	EYE PROTECTION [GOGGLES OR FACE PROTECTION]		1	2	3
13	GUIDELINES FOR STANDARD PRECAUTIONS		1	2	3
1552	ASK TO SEE ROOM OR AREA WHERE PMTCT SERVICES ARE PROVIDED DESCRIBE THE SETTING OF THE ROOM OR AREA.	PRIVATE ROOM. OTHER ROOM WITH AUDITORY AND VISUAL PRIVACY. VISUAL PRIVACY ONLY. NO PRIVACY.			. 2
1552A*	Are there any boots or shoes for providers in this unit to wear for infection prevention purposes?	YES			
1552B*	May I see the boots or shoes?	OBSERVED. REPORTED I	1 2		
	THANK YOUR RESPONDENT AND MOVE TO YOUR NEXT DATA CURRENT LOCATION.	COLLECTION PC	DINT IF DIFFERI	ENT FROM	(

SECTION 16: DELIVERY AND NEWBORN CARE

1600	CHECK Q102.07 NORMAL DELIVERY AVAILABLE	NORMAL DELIVERY NOT AVAILABLE NEXT SECTION OR SERVICE SITE				
ASK TO BE SHOWN THE LOCATION IN THE FACILITY WHERE NORMAL DELIVERY SERVICES ARE PROVIDED. FIND THE PERSON MOST KNOWLEDGEABLE ABOUT DELIVERY SERVICES IN THE FACILITY. INTRODUCE YOURSELF, EXPLAIN THE PURPOSE OF THE SURVEY AND ASK THE FOLLOWING QUESTIONS.						
1601*	Is a person skilled in conducting deliveries present at the facility today or on call at all times (24 hours a day), including weekends, to provide care?	YES				
1602	Is there a duty schedule or call list for 24-hr staff assignment?	YES				
1603	May I see the duty schedule or call list for 24-HR staff assignment?	OBSERVED REPORTED, NOT SEEN. 2				

SIGNAL FUNCTIONS

1604	Please tell me if any of the following (A) EVER PRO			ROVIDED IN FACILITY		(B) PROVIDED IN PAST 3 MONTHS		
	interventions have ever been carried out by providers as part of their work in this facility, and if so, whether the intervention has been carried out at least once during the past 3 months.	YES	NO	DK	YES	NO	DK	
01	PARENTERAL ADMINISTRATION OF ANTIBIOTICS (IV OR IM)	1 → b	2 7	8 7 02 4	1	2	8	
02	PARENTERAL ADMINISTRATION OF OXYTOCIC (IV OR IM)	1 → b	2 03	8 03	1	2	8	
03	PARENTERAL ADMINISTRATION OF ANTICONVULSANT FOR HYPERTENSIVE DISORDERS OF PREGNANCY (IV OR IM)	1 → b	2 04	8 04	1	2	8	
04	ASSISTED VAGINAL DELIVERY	1 → b	2 05◀	8 → 05 ◆	1	2	8	
05	MANUAL REMOVAL OF PLACENTA	1 → b	2 06◀	8 □ 06 ◆	1	2	8	
06	REMOVAL OF RETAINED PRODUCTS OF CONCEPTAION	1 → b	2 07	8 07 ◆	1	2	8	
07	NEONATAL RESUSCITATION	1 → b	2 08	8 08	1	2	8	
08	CORTICOSTEROIDS FOR PRE-TERM LABOR NOTE: THIS IS NOT A SIGNAL FUNCTION	1 → b	2 1605	8 T	1	2	8	
1605	Do you have the national guidelines for BEmONC available in this service site?			YES				
1606	May I see the guidelines for BEmONC ?		_	OBSERVED. 1 REPORTED NOT SEEN. 2				
1607	Do you have the national guidelines for CEmOC? ACCEPTABLE IF PART OF ANOTHER GUIDELINE.			YES				
1608	May I see the national guidelines for CEmOC?	_	OBSERVED					

1609	Do you have guidelines or protocols on management of pre-term labor?	YES	→ 1611
	ACCEPTABLE IF PART OF ANOTHER GUIDELINE.		
1610	May I see the guidelines or protocols on management of pre-term labor?	OBSERVED. 1 REPORTED NOT SEEN. 2	
1611	Does this facility practice Kangaroo Mother Care for low birth weight babies?	YES	→ 1613
1612	Is there a separate room or space for Kangaroo Mother Care or is it integrated into the main postnatal ward?	YES, SEPARATE ROOM. 1 YES, INTEGRATED. 2	
1613	Do providers of delivery services in this facility use partograph to monitor labor and delivery?	YES	→ 1615
1614	Are partographs used routinely (for all cases) or selectively (only for some cases) to monitor labor and delivery in this facility?	ROUTINELY	
1615	How many dedicated maternity beds are available in this facility?	# OF DEDICATED MATERNITY BEDS	
		DON'T KNOW	
1616	How many dedicated delivery beds are available in this facility?	# OF DEDICATED DELIVERY BEDS	
		DON'T KNOW	
1617	Does the facility conduct regular reviews of maternal or newborn deaths or "near-misses"?	YES	→ 1622
1618	Are reviews done for mothers only, newborns only, or for both mothers and newborns?	FOR MOTHERS ONLY	→ 1621
1619	How often are reviews of <u>maternal deaths</u> or <u>"near misses"</u> carried out?	EVERY: WEEKS	
		ONLY WHEN CASE OCCURS. 53 DON'T KNOW. 98	
1620	CHECK Q1618:		
	RESPONSE "3" CIRCLED	RESPONSE "3" NOT CIRCLED	→ 1622
1621	How often are reviews of <u>newborn deaths</u> or <u>"near misses"</u> carried out?	EVERY: WEEKS	
		ONLY WHEN CASE OCCURS	

	EQUIPMENT AN	D SUPPI	LIES FOR	ROUTIN	IE DEL	IVERIE	S
1622*	I would like to know if the following items are available		(A) AVAILABLE			(B) FUNCTION	IING
	in this delivery area and are functioning.	OBSERVED	REPORTED NOT SEEN	NOT AVAILABLE	YES	NO	DON'T KNOW
01	INCUBATOR	1 → b	2 → b	3 02	1	2	8
02	OTHER EXTERNAL HEAT SOURCE	1 → b	2 → b	3 7	1	2	8
03	EXAMINATION LIGHT (FLASHLIGHT OK)	1 → b	2 → b	3 7	1	2	8
04	SUCTION APPARATUS WITH CATHETER	1 → b	2 → b	3] 05	1	2	8
05	SUCTION BULB OR PENGUIN SUCKER	1 → b	2 → b	3 7	1	2	8
06	MANUAL VACUUM EXTRACTOR (FOR VACUUM-ASSISTED DELIVER	1 → b Y)	2 → b	3]	1	2	8
07	VACUUM ASPIRATION KIT OR D&C KIT	1 → b	2 → b	3]	1	2	8
08	NEWBORN BAG & MASK (AMBU BAG & MASK)	1 → b	2 → b	3]	1	2	8
09	THERMOMETER	1 → b	2 → b	3 4	1	2	8
11	INFANT SCALE	1 → b	2 → b	3 1 2	1	2	8
12*	FETAL STETHOSCOPE	1 → b	2 → b	3]	1	2	8
13	DIGITAL BLOOD PRESSURE APPARATUS	1 → b	2 b	3]	1	2	8
14	MANUAL BLOOD PRESSURE MACHINE	1 → b	2 b	3 1 5	1	2	8
15*	STETHOSCOPE	1 → b	2 b	3 16	1	2	8
16*	NEW BORN CORNER EQUIPMENT	1 → b	2 → b	3 1 7	1	2	8
17*	DOPLER FETOSCOPE	1 → b	2 → b	3] 21	1	2	8
21*	DRESSING TROLLEY (TWO TRAYS)	1 → b	2 → b	3 22 ←	1	2	8
22*	SOILED LINE TROLLEY	1 → b	2 → b	3 1 23	1	2	8
23*	BABY COTS	1 → b	2 → b	3 7 24	1	2	8
24*	DELIVERY COUCHES	1 → b	2 → b	3 7 25	1	2	8
25*	IV STAND	1 → b	2 → b	3 7	1	2	8

			(A) AVAILABLE			(B) FUNCTIONII	NG
		OBSERVED	REPORTED NOT SEEN	NOT AVAILABLE	YES	NO	DON'T KNOW
26*	KICK BUCKET (STAINLESS STEEL)	1 → b	2 → b	3 - 27	1	2	8
27*	BOWL AND STANDS	1 → b	2 → b	3 28	1	2	8
28*	INSTRUMENT TABLE (MAYO TYPE, MOBILE)	1 → b	2 → b	3 4 29	1	2	8
29*	INFUSION PUMP, VOLUMETRICS	1 → b	2 → b	3 4 31	1	2	8
31*	NEONATAL RESUSCITATION KIT	1 → b	2 → b	3 32	1	2	8
32*	PATIENT TRANSFER (ROLLER SYSTEM)	1 → b	2 → b	3 33 ◆	1	2	8
33*	PATIENT STRETCHER	1 → b	2 → b	3 1	1	2	8
1623	Do you have any of the following items? If yes, I would like to see them				OBSERVED	REPORTED NOT SEEN	NOT AVAILABLE
01	DELIVERY BED				1	2	3
02	DELIVERY PACK				1	2	3
03	CORD CLAMP				1	2	3
04	SPECULUM				1	2	3
05	EPISIOTOMY SCISSORS				1	2	3
06	SCISSORS OR BLADE TO CUT COR	RD			1	2	3
07	SUTURE MATERIAL WITH NEEDLE				1	2	3
08	NEEDLE HOLDER				1	2	3
09	FORCEPS (LARGE)				1	2	3
10	FORCEPS (MEDIUM)				1	2	3
11	SPONGE HOLDER				1	2	3
12	BLANK PARTOGRAPH				1	2	3

MATERNITY WARD & NURSES STATION

1623B*	I would like to know if the following items are available		(A) AVAILABLE	(0200)	7 (1101	(B) FUNCTION	IING
	in the maternity ward and nurses station area and are functioning.	OBSERVED	REPORTED NOT SEEN	NOT AVAILABLE	YES	NO	DON'T KNOW
01	BEDS AND MATRESSES	1 → b	2 → b	3 - 02	1	2	8
02	VACUUM ASPIRATOR WITH BOTTLE AND TUBING	≣ 1 → b	2 → b	3 4	1	2	8
03	OXYGEN FLOW METER	1 → b	2 → b	3 04	1	2	8
04	OXYGEN SOURCE	1 → b	2 → b	3 05	1	2	8
05	BABY COT	1 → b	2 → b	3 06	1	2	8
06	BED SIDE CABINETS	1 → b	2 → b	3 07	1	2	8
07	OVER BED TABLES	1 → b	2 → b	3 08	1	2	8
08	BED SCREEN (3 SECTIONS)	1 → b	2 → b	3 09	1	2	8
09	FOOTSTOOLS	1 → b	2 → b	3 10 ←	1	2	8
10	IV STAND	1 → b	2 → b	3 11 ◆	1	2	8
11	WHEELCHAIR	1 → b	2 → b	3 12 ←	1	2	8
12	DIAGNOSTIC SET WITH OPHTALMOSCOPE AND OTOSCOPE	1 → b	2 → b	3 13	1	2	8
13	ADULT SPHYGMOMANOMETER	1 → b	2 → b	3 14	1	2	8
14	PEDIATRIC SPHYGOMANOMETER	1 → b	2 → b	3 1 5	1	2	8
15	FOETAL STETHOSCOPE	1 → b	2 → b	3 1 6	1	2	8
16	STETHOSCOPE (DUAL HEAD)	1 → b	2 → b	3 17	1	2	8
17	STETHOSCOPE (PEDIATRIC HEAD)	1 → b	2 → b	3 1 8	1	2	8
18	THERMOMETER	1 → b	2 → b	3 1 9	1	2	8
19	PATIENT TRANSFER (ROLLER SYSTEM)	1 → b	2 → b	3 1623E ◀	1	2	8

LABOR BAY

1623E* I would like to know if the following items are available in the labor bay area and are functioning. OBSEF 01 VACUUM ASPIRATOR WITH BOTTLE AND TUBING 02 FLOW METER 1 →t 03 OXYGEN SOURCE (OXYGEN CYLINDER WITH FLOW METER) 04 WALL CLOCK 1 →t 05 WORKTABLE WITH LAMINATED TOP 1 →t	NOT SEE $2 \rightarrow 2 \rightarrow$	ED N AVA	NOT ILABLE 3 7 02*	YES 1	NO 2	DON'T KNOW
functioning. OBSER O1 VACUUM ASPIRATOR WITH BOTTLE AND TUBING O2 FLOW METER O3 OXYGEN SOURCE (OXYGEN CYLINDER WITH FLOW METER) O4 WALL CLOCK OBSER 1 → t	NOT SEE $2 \rightarrow 2 \rightarrow$	b ava	JILABLE 3 02♣			KNOW
BOTTLE AND TUBING 02 FLOW METER 1 →t 03 OXYGEN SOURCE (OXYGEN CYLINDER WITH FLOW METER) 04 WALL CLOCK 1 →t	$\begin{array}{ccc} 2 & \rightarrow & \\ 2 & \rightarrow & \\ \end{array}$	b	02	1	2	Ω
03 OXYGEN SOURCE (OXYGEN 1 → the CYLINDER WITH FLOW METER) 04 WALL CLOCK 1 → the CYLINDER WITH FLOW METER)	2 →		3 ¬		_	O
CYLINDER WITH FLOW METER) 04 WALL CLOCK 1→b	·	b	03◀	1	2	8
	2 →		3 04 ↓	1	2	8
05 WORKTABLE WITH LAMINATED TOP 1 → t		b	3 05 ◆	1	2	8
	2 →	b	3 06 ←	1	2	8
06 BED 1 →t	2 →	b	3 07 √	1	2	8
07 BEDSIDE CABINET 1 →	2 →	b	3 08 √	1	2	8
08 CHAIR 1→b	2 →	b	3 ¬ 09 ◀	1	2	8
09 IV STAND 1→b	2 →	b	3 10 ←	1	2	8
10* BED SCREEN (3 SECTIONS) 1 →b	2 →	b	3 11 ←	1	2	8
11 WASTE PAPER BASKET 1 →t	2 →	b	3 12 ←	1	2	8
12* FETOSCOPE 1 → b	2 →	b	3 ¬ 13 ◀	1	2	8
13 STETHOSCOPE (DUAL HEAD) 1→b	2 →		3 1624 4	1	2	8
1624 Does this facility <i>routinely</i> observe/perform any	of the following		YES	NO		DON'T KNOW
postpartum or newborns related practices?	-					
01 Delivery to the abdomen (Skin to Skin)			1	2		8
02 Drying and wrapping newborns to keep them war	m		1	2		8
03 Initiation of breastfeeding within the first hour			1	2		8
04 Routine, complete (head-to-toe) examination of n	ewborn before dischard	e	1	2		8
05 Suction of the newborn by means of catheter			1	2		8
,	or ponguin guekor		1	2		8
06 Suction of the newborn by means of suction bulb 07 Weigh the newborn immediately	or periguin sucker		1	2	+	8
08 Administer Vitamin K to newborn			1	2	+	8
09 Apply Tetracycline eye ointment to both eyes 10 Give full bath (immerse newborn in water) shortly (i.e., within a few minutes/hours) after birth	,		1	2		8
11 Give the newborn prelacteal liquids			1	2		8
12 Give the newborn OPV (oral polio vaccine/ polio a	zero vaccine) prior to dis	scharge	1	2		8
13 Give the newborn BCG prior to discharge	Loro vaccine) prior to dis	onarye	1	2		8
· · · · · ·		(A) OB() NOT OR	
1625 Please tell me if any of the following medicines or items are available at this service site today.		` '	SERVED LABLE	(B) NOT OBS	PEKVEN
I would like to see them.	IOT EVENED)		AVAILABLE	REPORTED AVAILABLE		
CHECK TO SEE IF AT LEAST ONE IS VALID (N	•		NONE VALID		l	
01 TETRACYCLINE EYE OINTMENT FOR NEWBO		1	2	3	4	5
02 INJECTABLE ANTIBIOTIC (E.G., CEFTRIAXON	•	1	2	3	4	5
03 INJECTABLE UTEROTONIC (E.G., OXYTOCIN)	1	2	3	4	5
04 MAGNESIUM SULPHATE		1	2	3	4	5
05 INJECTABLE DIAZEPAM		1	2	3	4	5
06* IV SOLUTION (RINGER LACTATE & NORMAL INFUSION SET	SALINE) WITH	1	2	3	4	5
07 SKIN DISINFECTANT (OTHER THAN CHLORH	EXIDINE)	1	2	3	4	5
08 4% CHLORHEXIDINE SOLUTION (UMBILICAL	CORD CLEANSING)	1	2	3	4	5
09 HYDRALAZINE INJECTION		1	2	3	4	5

PMTCT DURING LABOR AND DELIVERY

1626	Do you provide or offer any PMTCT service at this service	YES			1		
	site for women who come in to deliver?	NO			2		
1627	Do providers of delivery services conduct HIV testing from this service site?					→ 1629	
1628	May I see a sample HIV rapid diagnostic test (RDT) kit? CHECK TO SEE IF AT LEAST ONE IS VALID	OBSERVED, AT LEAST 1 VALID. 1 OBSERVED, NONE VALID. 2 REPORTED AVAILABLE, NOT SEEN. 3 NOT AVAILABLE TODAY. 4					
		NOT AVAILABLE TODAY 4			4		
1629*	Do you stock any ARVs for PMTCT in this service area?	YES. NO					
1630	Please tell me if any of the following antiretroviral medicines for PMTCT are available at this service site today.		SERVED ILABLE	(E	(B) NOT OBSERVED		
	I would like to see them. CHECK TO SEE IF AT LEAST ONE IS VALID (NOT EXPIRED)		AVAILABLE NON VALID		AVAILABLE	NO, OR NEVER AVAILABLE	
01	ZIDOVUDINE (AZT) TABS	1	2	3	4	5	
03	LAMIVUDINE (3TC) TABS	1	2	3	4	5	
04	LOPINAVIR (LPV/r) TABS	1	2	3	4	5	
05	ABACAVIR (ABC) TABS	1	2	3	4	5	
06	EFAVIRENZ (EFV) TABS	1	2	3	4	5	
07	TENAFOVIR DISOPROXIL FUMARATE (TDF) TABS	1	2	3	4	5	
08	EMTRICITABINE (FTC)	1	2	3	4	5	
09	ZIDOVUDINE (ZDV) + LAMIVUDINE (3TC)	1	2	3	4	5	
10	NEVIRAPINE (NVP) SYRUP	1	2	3	4	5	
11	ZIDOVUDINE (AZT) SYRUP	1	2	3	4	5	
12	LAMIVUDINE (3TC) + EFAVIRENZ (EFV) + TENAFOVIR (TDF)	1	2	3	4	5	
13*	TENAFOVIR (TDF) + LAMIVUDINE (3TC) + DOLUTEGRVIR (DTG)	1	2	3	4	5	
1630A*	As a provider of delivery and new born care services, have you personally received any training in delivery and new born care any time during the past 24 months?						
1630B*	Has any other provider(s) of delivery and new born care services in this facility received any training in delivery and new born care anytime during the past 24 months?	NO			2		

	IER	OBSERVED 1 1 1	REPORTED, NOT SEEN 2	NOT AVAILABLE
ND-WASHING SOAP (MAY BE LIQUID SOAP) COHOL-BASED HAND RUB ASTE RECEPTACLE (PEDAL BIN) WITH LID AND PLASTIC BIN LIN	ER	1		3
COHOL-BASED HAND RUB ASTE RECEPTACLE (PEDAL BIN) WITH LID AND PLASTIC BIN LIN	ER		2	
ASTE RECEPTACLE (PEDAL BIN) WITH LID AND PLASTIC BIN LIN	ER	1		3
	ER		2	3
HER WASTE RECEPTACLE	WASTE RECEPTACLE (PEDAL BIN) WITH LID AND PLASTIC BIN LINER			3
OTHER WASTE RECEPTACLE			2	3
SHARPS CONTAINER ("SAFETY BOX")			2	3
DISPOSABLE LATEX GLOVES			2	3
SINFECTANT/ANTISEPTICS [E.G., CHLORINE, HIBITANE, ALCOHO	DL]	1	2	3
NGLE-USE STANDARD DISPOSABLE SYRINGES WITH NEEDLES (TO-DISABLE SYRINGES WITH NEEDLES	OR	1	2	3
DICAL MASKS		1	2	3
owns		1	2	3
E PROTECTION [GOGGLES OR FACE PROTECTION]		1	2	3
IIDELINES FOR STANDARD PRECAUTIONS		1	2	3
SCRIBE THE SETTING OF THE DELIVERY SERVICE DOM OR AREA.	PRIVATE ROOM			
e there any boots or shoes for providers in this unit to wear for ection prevention purposes?				
y I see the boots or shoes?				1 2
e ti	CRIBE THE SETTING OF THE DELIVERY SERVICE M OR AREA. here any boots or shoes for providers in this unit to wear for tion prevention purposes? I see the boots or shoes?	CRIBE THE SETTING OF THE DELIVERY SERVICE PRIVATE RO AUDITOR' VISUAL PRIV NO PRIVAC' There any boots or shoes for providers in this unit to wear for the providers in the providers in the providers in the providers in this unit to wear for the providers in the providers i	CRIBE THE SETTING OF THE DELIVERY SERVICE M OR AREA. PRIVATE ROOM OTHER ROOM WITH AUDITORY AND VISUAL VISUAL PRIVACY ONLY NO PRIVACY here any boots or shoes for providers in this unit to wear for tion prevention purposes? VES NO OBSERVED REPORTED NOT SEEN	CRIBE THE SETTING OF THE DELIVERY SERVICE M OR AREA. PRIVATE ROOM. 1 OTHER ROOM WITH AUDITORY AND VISUAL PRIVACY. 2 VISUAL PRIVACY ONLY. 3 NO PRIVACY. 4 here any boots or shoes for providers in this unit to wear for tion prevention purposes? I see the boots or shoes? OBSERVED. REPORTED NOT SEEN.

SECTION 16A: NEONATOLOGY UNIT

16A00	· ·	NEONATOLOGY AVAII	LABLE -	NEXT SECTION		VAILABLE L]
	ASK TO BE SHOWN THE LOCA FIND THE PERSON MOST K INTRODUCE YOURSELF, EXPLA	KNOWLEDGEAE	BLE ABOUT NEON	IATOLOGY SE	ERVICES IN	THE FACILITY	Y.
	NEON	NATOLOC	GY UNIT E	QUIPME	ENTS		
16A01*	* I would like to know if the following items are available		(A) AVAILABLE			(B) FUNCTION	ING
	in this neonatology area and are functioning.	OBSERVED	REPORTED NOT SEEN	NOT AVAILABLE	YES	NO	DON'T KNOW
01	SPACER WITH MASKS	1 →b	2 → b	3 02 [♣]	1	2	8
02	NEONATAL BED/CRADLE	1 → b	2 → b	3 03	1	2	8
03	OXYGEN SOURCE (O2 CYLINDER WITH FLOW METER	1 → b	2 → b	3 ₀₄ ◀	1	2	8
04	BABY WEIGHING SCALE	1 → b	2 → b	3 05 √	1	2	8
05	CARDIORESPIRATORY MONITOR	1 → b	2 → b	3	1	2	8
06	PULSE OXIMEER	1 → b	2 → b	3 07 [♣]	1	2	8
07	GLUCOMETER	1 → b	2 → b	3 08 √	1	2	8
08	INFUSION PUMP	1 → b	2 → b	3 09 ◆	1	2	8
09	PHOTOTHERAPY LIGHT WITH BED	1 → b	2 → b	3 10 ◆	1	2	8
10	X-RAY VIEWER	1 → b	2 → b	3 11 4	1	2	8
11	TORCH	1 → b	2 → b	3 12 4	1	2	8
12	OTOSCOPE	1 → b	2 → b	3 13 4]	1	2	8
13	OPHTHALMOSCOPE	1 → b	2 → b	3 14 ◆	1	2	8
14	STETHOSCOPE	1 → b	2 → b	3 15 ◆	1	2	8
15*	THERMOMETER	1 → b	2 → b	3 16 4]	1	2	8
16*	MEASURING BOARD FOR LENGTH	1 → b	2 → b	3 7	1	2	8

			(A) AVAILABLE			(B) FUNCTION	IING
		OBSERVED	REPORTED NOT SEEN	NOT AVAILABLE	YES	NO	DON'T KNOW
17*	MEASURING TAPE	1 → b	2 → b	3 ¬ 18 ∢	1	2	8
18*	EXAMINATION COUCH	1 → b	2 → b	3 19 ⁴	1	2	8
19*	MEDICINE TROLLEY	1 → b	2 → b	3 20 √	1	2	8
20*	MEDICINE CUP BOARD	1 → b	2 → b	3 21 ♣	1	2	8
21*	LUMBAR PUNCTURE	1 → b	2 → b	3 22*	1	2	8
22*	SUCTION MACHINE	1 → b	2 → b	3 23 ◀	1	2	8
23*	TOURNIQUETS	1 → b	2 → b	3 24 √	1	2	8
24*	IV STANDS	1 → b	2 → b	3 25 ↓	1	2	8
25*	EXCHANGE TRANSFUSION SETS	1 → b	2 → b	3 28 ↓	1	2	8
28*	NASAL PRONG CATHETERS	1 → b	2 → b	3 29 ∢	1	2	8
29*	SELF INFLATING BAGS	1 → b	2 → b	3 30 ↓	1	2	8
30*	MASKS (INFANT SIZE)	1 → b	2 → b	3 31 √	1	2	8
31*	ENDOTRACHEAL TUBES (NEW BORN SIZES)	1 → b	2 → b	3 32 ∢]	1	2	8
32*	LARYNGOSCOPE (NEW BORN SIZE)	1 → b	2 → b	334	1	2	8
33	REFRIGERATOR	1 → b	2 → b	3 34 √	1	2	8
34	MOBILE X-RAY MACHINE	1 → b	2 → b	3	1	2	8
	THANK YOUR RESPONDENT AND M		T SECTION OR SER				

SECTION 17: MALARIA

1700	CHECK Q102.08: MALARIA SERVICES AVAILABLE	NO MALARIA SERVICES NEXT SECTION OR SERVICE SITE	
	ASK TO BE SHOWN THE LOCATION IN THE FACIL FIND THE PERSON MOST KNOWLEDGEABLE ABOUT INTRODUCE YOURSELF, EXPLAIN THE PURPOSE OF		
1701	How many days in a month are malaria services available in this facility? [USE A 4-WEEK MONTH TO CALCULATE DAYS]	DAYS/MONTH	
1702	Do providers in this facility diagnose malaria?	YES	→ 1710
1703	Do providers in this facility use blood tests to verify the diagnosis of malaria, either by microscopy or mRDT?	YES	→ 1710
1704	Do providers use blood test to verify the diagnosis of malaria for all suspected cases (always), or only sometimes?	ALWAYS	
1705	Do providers use malaria rapid diagnostic test to diagnose malaria at this service site?	YES	→ 1710
1706	May I see a sample malaria RDT kit? CHECK THAT AT LEAST ONE IS VALID	OBSERVED, AT LEAST 1 VALID. 1 OBSERVED, NONE VALID. 2 REPORTED AVAILABLE, NOT SEEN. 3 NONE AVAILABLE TODAY. 4	
1707*	OBSERVE OR ASK THE BRAND OR TYPE OF MALARIA RDT KIT COUNTRY SPECIFIC	SD BIOLINE A FIRST RESPONSE B PARACHECK C CARE START D OTHER X	
1708	Do you have a training manual, poster or other job aid for using malaria rapid diagnostic test?	SPECIFY YES 1 NO 2	→ 1710
1709	May I see the training manual, poster or other job aid for using malaria rapid diagnostic test?	OBSERVED	
1710	Do providers in this facility prescribe treatment for uncomplicated malaria?	YES	
1711	Do you have the national guidelines for the diagnosis and treatment of malaria available in this service area?	YES	→ 1713
	ACCEPTABLE IF PART OF ANOTHER GUIDELINE.		
1712	May I see the national guidelines for the diagnosis and treatment of malaria?	OBSERVED	
		1714A <	
1713	Do you have any other guidelines for the diagnosis and treatment of malaria in this service area?	YES	L
	ACCEPTABLE IF PART OF ANOTHER GUIDELINE.	1714A -	\sqcup
1714	May I see the other guidelines for the diagnosis and treatment of malaria?	OBSERVED. 1 REPORTED, NOT SEEN. 2	
1714A*	As a provider of malaria services, have you personally received any training in malaria any time during the past 24 months?	YES	
1714B*	Has any other provider(s) of malaria services in this facility received any training in malaria at anytime during the past 24 months?	YES	
	THANK YOUR RESPONDENT AND MOVE TO YOUR NEXT DAT CURRENT LOCATION.	A COLLECTION POINT IF DIFFERENT FROM	

SECTION 18: SEXUALLY TRANSMITTED INFECTIONS

1800	CHECK Q102.09	STI SERVICE	
	STI SERVICE OFFERED	NOT OFFERED NOT OFFERED	
	↓	NEXT SECTION OR SERVICE SITE ←	
	ASK TO BE SHOWN THE LOCATION IN THE FAC FIND THE PERSON MOST KNOWLEDGEABLE ABOU INTRODUCE YOURSELF, EXPLAIN THE PURPOSE OF T	JT PROVISION OF STI SERVICES IN THE FACILITY.	
1801	How many days in a month are STI services available in this facility?	DAYS/MONTH	
	[USE A 4-WEEK MONTH TO CALCULATE DAYS]		
1802	Do providers in this facility make diagnosis that a client has a sexually transmitted infection (STI)?	YES	→ 1804
1803	How are diagnoses of STIs made in this facility?	SYNDROMIC APPROACH ONLY. 1 ETIOLOGIC (LAB) ONLY. 2 BOTH SYNDROMIC AND ETIOLOGIC. 3	
1804	Do providers in this facility prescribe treatment for STIs?	YES	
1805	CHECK Q1802 AND Q1804 RESPONSE "1" CIRCLED IN EITHER Q1802 OR Q1804 OR BOTH	NEXT SECTION OR SERVICE SITE	
1806	Are STI clients seen by this service ever referred for HIV testing and counseling (HTC) services, or offered the service from this service site?	YES	→ 1810
1807	Are STI clients seen by this service routinely referred for, or offered HIV testing and counseling (HTC) services, or they are referred/offered only if they are suspected to be infected with HIV?	ROUTINELY REFERRED OR OFFERED SERVICE 1 ONLY IF CLIENT SUSPECTED TO BE HIV INFECTED 2	
1808	Do STI service providers in this facility provide HIV testing from this service site?	YES	→ 1810
1809	May I see a sample HIV rapid diagnostic test (RDT) kit? CHECK TO SEE IF AT LEAST ONE IS VALID	OBSERVED, AT LEAST 1 VALID. 1 OBSERVED, NONE VALID. 2 REPORTED AVAILABLE, NOT SEEN. 3 NONE AVAILABLE TODAY. 4	
1810	Do you have the <i>national guidelines</i> for the diagnosis and treatment of STIs available in this service area?	YES	→ 1812
	ACCEPTABLE IF PART OF ANOTHER GUIDELINE.		
1811	May I see the national guidelines for the diagnosis and treatment of STIs?	OBSERVED	→ 1814
1812	Do you have any other guidelines for the diagnosis and treatment of STIs available in this service area?	YES	→ 1814
	ACCEPTABLE IF PART OF ANOTHER GUIDELINE.		
1813	May I see the other guidelines for the diagnosis and treatment of STIs?	OBSERVED	
1814	Does the facility normally perform partner notification for sexually transmitted infections?	YES	→ 1816
1815	Is the notification ever active (where the facility makes contact with the partner) or is it only passive (where the facility asks the clients to inform or bring their partners)?	ALWAYS ACTIVE 1 SOMETIMES ACTIVE 2 ONLY PASSIVE 3	
1816	Are individual client health records or booklets used?	YES	→ 1818
1817	May I see a copy of the client health records or booklets? It could ei be a used or and unused copy.	ithe OBSERVED	

-	OR EXAMINATION OF STI CLIENTS TAKES PLACE OR AN IMM	IEDIATELI	T ADJACENT ROOM	'I.		
	VISUAL AIDS FOR TEACHING CLIENT:		OBSERVED	REPORTED, NOT SEEN	NOT AVAILABLE	DON'T KNOW
01	About STIs (EXCLUDING POSTERS)		1	2	3	8
02	About HIV/AIDS (EXCLUDING POSTERS)		1	2	3	8
03	About cervical cancer		1	2	3	8
04	Posters on STIs (MAY INCLUDE HIV/AIDS)		1	2	3	8
05	Posters on HIV/AIDS		1	2	3	8
06	Model to demonstrate use of male condom		1	2	3	8
07	Model to demonstrate use of female condom		1	2	3	8
	INFORMATION FOR CLIENT TO TAKE HOME					
08	About STIs		1	2	3	8
09	About HIV/AIDS		1	2	3	8
10	About cervical cancer		1	2	3	8
11	IEC materials on male condoms		1	2	3	8
12	IEC materials on female condoms		1	2	3	8
13	Male condoms that can be given to the client		1	2	3	8
14	Female condoms that can be given to the client		1	2	3	8
1818A*	As a provider of STI services, have you personally received any training in STI any time during the past 24 months?					
1818B*	Has any other provider(s) of STI services in this facility received any training in STI at anytime during the past 24 months?	NO	KNOW		2	

1850	ASSESS THE ROOM OR AREA FOR THE ITEMS LISTED BELOW. FOR ITEMS THAT YOU DO NOT SEE, ASK YOUR RESPONDENT TO SHOW THEM TO YOU. IF THE SAME ROOM OR AREA HAS ALREADY BEEN ASSESSED, INDICATE WHERE THE DATA ARE RECORDED	GENERAL INFORM CHILD VACCINATI CHILD CURATIVE FAMILY PLANNING ANTENATAL CARE PMTCT [Q1551] DELIVERY SERVIC TUBERCULOSIS [C HIV TESTING [Q20 NCD [Q2351] MINOR SURGERY NOT PREVIOUSLY	ON [Q1051]		12131415161617191921212223
1851	STANDARD PRECAUTIONS AND CONDITIONS FOR CLIENT EXAMINATION		OBSERVED	REPORTED, NOT SEEN	NOT AVAILABLE
01	RUNNING WATER (PIPED, BUCKET WITH TAP OR POUR PITC	CHER)	1	2	3
02	HAND-WASHING SOAP (MAY BE LIQUID SOAP)			2	3
03	ALCOHOL-BASED HAND RUB			2	3
04	WASTE RECEPTACLE (PEDAL BIN) WITH LID AND PLASTIC E LINER.	1 7 06◀	2	3	
05	OTHER WASTE RECEPTACLE	1	2	3	
06	SHARPS CONTAINER ("SAFETY BOX")		1	2	3
07	DISPOSABLE LATEX GLOVES		1	2	3
08	DISINFECTANT [E.G., CHLORINE, HIBITANE, ALCOHOL]		1	2	3
09	SINGLE USE STANDARD DISPOSABLE SYRINGES AND NEED OR AUTO-DESTRUCT SYRINGES WITH NEEDLES	LES OR	1	2	3
10	MEDICAL MASKS		1	2	3
11	GOWNS OR DISPOSABLE APRONS		1	2	3
12	EYE PROTECTION [GOGGLES OR FACE PROTECTION]		1	2	3
13	GUIDELINES FOR STANDARD PRECAUTIONS		1	2	3
1852	DESCRIBE THE SETTING OF THE ROOM OR AREA	PRIVATE ROOM OTHER ROOM WI' AUDITORY AN VISUAL PRIVACY. NO PRIVACY	TH D VISUAL PRIVAC ONLY	DY	2

372 • Appendix B

SECTION 19: TUBERCULOSIS

1900	CHECK Q102.10 TB SERVICES OFFERED IN FACILITY	NO TB SERVICES IN FACILITY NEXT SECTION OR SERVICE SITE
	ASK TO BE SHOWN THE LOCATION IN THE FACILITY FIND THE PERSON MOST KNOWLEDGEABLE ABOUT PRINTRODUCE YOURSELF, EXPLAIN THE PURPOSE OF THE S	OVISION OF TB SERVICES IN THE FACILITY.
1901	How many days in a month are tuberculosis services offered at this facility? USE A 4-WEEK MONTH TO CALCULATE # OF DAYS	NUMBER OF DAYS / MONTH

TB DIAGNOSIS

1902	Do providers in this facility make diagnosis that a client has pulmonary tuberculosis?	YES	1904
1903*	What is the most common method used by providers in this facility for diagnosing pulmonary TB? PROBE TO DETERMINE METHOD USED.	SPUTUM SMEAR ONLY. 1 X-RAY ONLY. 2 EITHER SPUTUM OR X-RAY. 3 BOTH SPUTUM AND X-RAY. 4 CLINICAL SYMPTOMS ONLY. 5 SPUTUM CULTURE. 6 MOLECULAR TESTS. 7	
1904	Do providers in this facility ever refer clients outside this facility for pulmonary TB diagnosis?	YES	→1908
1904A*	For which diagnostic service does this facility refer clients outside this facility for pulmonary TB diagnosis? PROBE TO DETERMINE METHOD USED.	SPUTUM SMEAR ONLY. A X-RAY ONLY. B EITHER SPUTUM OR X-RAY. C BOTH SPUTUM AND X-RAY. D CLINICAL SYMPTOMS ONLY. E SPUTUM CULTURE. F MOLECULAR TESTS. G	
1905	Does this facility have an agreement with a referral site for TB test results to be returned to the facility either directly or through the client?	YES	
1906	Is there a record/register of clients who are referred for TB diagnosis?	YES	→1908
1907	May I see the records or register of clients referred for TB testing? CHECK THE RECORDS TO SEE TB DIAGNOSIS RESULTS ARE RECORDED	REGISTER SEEN (PAPER)	

TB TREATMENT

1908	Do providers in this facility prescribe treatment for TB or manage patients who are on TB treatment?	YES. 1 NO. 2 →1910
1909	What most common treatment regimen or approach is followed by providers in this facility for <i>newly diagnosed</i> TB? i.e., for new patients, not for retreatment? PROBE TO ARRIVE AT CORRECT RESPONSE	2M INTENSIVE PHASE, 4M CONTINUATION PHASE
		OR PRESCRIPTION OF MEDICINE
1910	CHECK Q1902 AND Q1908 TB DIAGNOSIS OR TREATMENT IN FACILITY	NO TB DIAGNOSIS OR TREATMENT IN FACILITY NEXT SECTION OR SERVICE SITE
1911	Does this facility have a system for testing TB patients for HIV infection?	YES
1912	May I see the system, or evidence of such a system? THE SYSTEM MAY BE IN THE FORM OF A REGISTER	SYSTEM OR REGISTER OBSERVED

1913*	Is HIV rapid diagnostic testing available from this service site?	YES
1914	May I see a sample HIV rapid diagnostic test (RDT) kit?	OBSERVED, AT LEAST 1 VALID. 1 OBSERVED, NONE VALID. 2
	CHECK TO SEE IF AT LEAST ONE IS VALID	REPORTED AVAILABLE, NOT SEEN
1914A*	Does this facility have a system for testing TB patients for suspected MDR TB?	YES
1914B*	What is the system in place for testing eligible TB patients for MDR TB? PROBE TO DETERMINE THE MOST COMMON METHOD USED.	MOLECULAR TESTS ON THE SPOT
1915	Do you have the <i>national TB guidelines</i> for the diagnosis and treatment of TB available in this service area?	YES
1916	May I see the national guidelines? THIS MAY BE PART OF OTHER GUIDELINE	OBSERVED
1917	Do you have any guidelines for the management of HIV and TB co-infection available in this service area?	YES
	THIS MAY BE PART OF OTHER GUIDELINE	
1918	May I see the guidelines for the management of HIV and TB co-infection?	OBSERVED
1919	Do you have any guidelines related to MDR-TB treatment available in this service area?	YES
	THIS MAY BE PART OF OTHER GUIDELINE	
1920	May I see the guidelines on treatment of MDR-TB?	OBSERVED. 1 REPORTED, NOT SEEN. 2
1921*	CHECK Q1903 RESPONSES 1, 3, 4 OR 6 CIRCLED V	RESPONSES 1, 3, 4 OR 6 NOT CIRCLED 1923A
1922*	Do you maintain any sputum containers at this service site for collecting sputum specimen?	YES
1923	May I see a sputum container?	OBSERVED. 1 REPORTED, NOT SEEN. 2 NONE AVAILABLE TODAY. 4
1923A*	As a provider of TB services, have you personally received any training in TB any time during the past 24 months?	YES
1923B*	Has any other provider(s) of TB services in this facility received any training in TB at anytime during the past 24 months?	YES

1950	ASSESS THE TB ROOM OR AREA FOR THE ITEMS . LISTED BELOW. FOR ITEMS THAT YOU DO NOT SEE, ASK YOUR RESPONDENT TO SHOW THEM TO YOU. IF THE SAME ROOM OR AREA HAS ALREADY BEEN ASSESSED, INDICATE WHERE THE DATA ARE RECORDED	GENERAL INFORMATION [Q710]. 11 CHILD VACCINATION [Q1051] 12 CHILD CURATIVE CARE [Q1251]. 13 FAMILY PLANNING [Q1351]. 14 ANTENATAL CARE [Q1451]. 15 PMTCT [Q1551]. 16 DELIVERY SERVICES [Q1651]. 17 STI [Q1851]. 18 HIV TESTING [Q2051]. 21 NCD [Q2351]. 22 MINOR SURGERY [Q2451]. 23 NOT PREVIOUSLY SEEN. 31			
1951	STANDARD PRECAUTIONS AND CONDITIONS FOR CLIENT EXAMINATION		OBSERVED	REPORTED, NOT SEEN	NOT AVAILABLE
01	RUNNING WATER (PIPED, BUCKET WITH TAP OR POUR PITCH	IER)	1	2	3
02	HAND-WASHING SOAP (MAY BE LIQUID SOAP)		1	2	3
03	ALCOHOL-BASED HAND RUB		1	2	3
04	WASTE RECEPTACLE (PEDAL BIN) WITH LID AND PLASTIC BIN LINER.		1	2	3
05	OTHER WASTE RECEPTACLE		1	2	3
06	SHARPS CONTAINER ("SAFETY BOX")		1	2	3
07	DISPOSABLE LATEX GLOVES		1	2	3
08	DISINFECTANT [E.G., CHLORINE, HIBITANE, ALCOHOL]		1	2	3
09	SINGLE USE STANDARD DISPOSABLE SYRINGES WITH NEEDLOR AUTO-DESTRUCT SYRINGES WITH NEEDLES	LES, OR	1	2	3
10	MEDICAL MASKS		1	2	3
11	GOWNS OR DISPOSABLE APRONS		1	2	3
12	EYE PROTECTION [GOGGLES OR FACE PROTECTION]		1	2	3
13	GUIDELINES FOR STANDARD PRECAUTIONS		1	2	3
1952	DESCRIBE THE SETTING OF THE ROOM OR AREA	EA PRIVATE ROOM		2	
1953	CHECK Q214 TB MEDS STORED IN OTHER LOCATION OR NOT STOCKED (RESPONSE 1 NOT CIRCLED)		TB MEDI SERVICE AREA (RE	CINES STORED II	
	THANK YOUR RESPONDENT AND MOVE TO YOUR NEXT DATA CURRENT LOCATION.	A COLLECTION PO	NT IF DIFFERENT	FROM	

SECTION 20: HIV TESTING

2000	CHECK Q102.11	NO HIV TESTING SERVICES IN FACILITY
	HIV TESTING AVAILABLE IN FACILITY	NEXT SECTION OR SERVICE SITE
	ARE PROVIDED. FIND THE PERSON MOST KNOWLEDGEA	LITY WHERE HIV COUNSELING AND TESTING SERVICES BLE ABOUT HIV COUNSELING & TESTING SERVICES IN THE E OF THE SURVEY AND ASK THE FOLLOWING QUESTIONS.
2001	How many days in a month are HIV testing services offered at this facility?	
	USE A 4-WEEK MONTH TO CALCULATE # OF DAYS	NUMBER OF DAYS
2002*	When a provider wants a client to receive an HIV test, or when a client agrees to an HIV test, what is the procedure that is followed? In other words, what are the possible options for the client to receive the test? AFTER RESPONSE IS PROVIDED, PROBE	HIV RAPID TEST THIS SERVICE SITE
	FOR ANY OTHER PROCEDURES USED FOR PROVIDING THE HIV TEST.	
	CIRCLE ALL THAT APPLY	
2003	CHECK Q2002 HIV RAPID TESTING THIS SERVICE SITE ("A" CIRCLED)	NO HIV RAPID TESTING AT THIS SERVICE SITE ("A" NOT CIRCLED) 2005
2004	May I see a sample HIV rapid diagnostic test (RDT) kit such as STAT PACK, ABBON & SDBIOLINE? CHECK TO SEE IF AT LEAST ONE IS VALID	OBSERVED, AT LEAST 1 VALID. 1 OBSERVED, NONE VALID. 2 REPORTED AVAILABLE, NOT SEEN. 3 NONE AVAILABLE TODAY. 4
2005	Is an individual client chart/record/card maintained for clients who receive services through this service site? (e.g., health booklet) This refers to any system, where individual information about a client is recorded so that a record of all care and services is available in one document?	YES
2006	May I see a copy of the individual client chart or record?	OBSERVED
2007	Do you have the <i>national HIV testing and counseling</i> guidelines available in this service area?	YES
2008	May I see the national guidelines?	OBSERVED. 1 → 2011 REPORTED, NOT SEEN. 2
2009	Do you have <i>any other guidelines</i> on HIV testing available in this service area?	YES
2010	May I see the other guidelines?	OBSERVED
2011	Do staff working in this facility have access to HIV post-exposure prophylaxis, i.e., PEP?	YES
2012*	Are there any written protocols/guidelines for post-exposure prophylaxis available in this site? MAY BE PART OF ANOTHER DOCUMENT	YES
2013	May I see the protocols or guidelines on PEP?	OBSERVED
2013A*	As a provider of HIV testing services, have you personally received any training in HIV testing any time during the past 24 months?	YES
2013B*	Has any other provider(s) of HIV testing services in this facility received any training in HIV testing at anytime during the past 24 months?	YES
2014	CHECK Q2002 BLOOD DRAWN THIS SERVICE SITE ("A" OR "B" OR "F" CIRCLED)	NO BLOOD DRAWN THIS SERVICE SITE (NEITHER "A" NOR "B" NOR "F" CIRCLED) 2052

2050	ASSESS THE HIV COUNSELING AND TESTING ROOM OR AREA FOR THE ITEMS LISTED BELOW. FOR ITEMS THAT YOU DO NOT SEE, ASK YOUR RESPONDENT TO SHOW THEM TO YOU. IF THE SAME ROOM OR AREA HAS ALREADY BEEN ASSESSED, INDICATE WHERE THE DATA ARE RECORDED	CHILD VACCIN, CHILD CURATIV FAMILY PLANN ANTENATAL CA PMTCT [Q1551] DELIVERY SER STI [Q1851] TUBERCULOSI NCD [Q2351] MINOR SURGE	ORMATION [Q710] ATION [Q1051] VE CARE [Q1251] ING [Q1351] ARE [Q1451] VICES [Q1651] S [Q1951] RY [Q2451]		12 13 14 15 16 17 18 19 22	- 2053
2051	STANDARD PRECAUTIONS AND CONDITIONS FOR CLIENT EXAMINATION		OBSERVED	REPORTED, NOT SEEN	NOT AVAILABL	-E
01	RUNNING WATER (PIPED, BUCKET WITH TAP OR POUR PITCH	IER)	1	2	3	
02	HAND-WASHING SOAP (MAY BE LIQUID SOAP)		1	2	3	
03	ALCOHOL-BASED HAND RUB		1	2	3	
04	WASTE RECEPTACLE (PEDAL BIN) WITH LID AND PLASTIC BIN LINER.	N	1 7 06◀	2	3	
05	OTHER WASTE RECEPTACLE		1	2	3	
06	SHARPS CONTAINER ("SAFETY BOX")		1	2	3	
07	DISPOSABLE LATEX GLOVES		1	2	3	
08	DISINFECTANT [E.G., CHLORINE, HIBITANE, ALCOHOL]		1	2	3	
09	SINGLE USE STANDARD DISPOSABLE SYRINGES WITH NEEDLES OR OR AUTO-DESTRUCT SYRINGES WITH NEEDLES		1	2	3	
10	MEDICAL MASKS		1	2	3	
11	GOWNS OR DISPOSABLE APRONS		1	2	3	
12	EYE PROTECTION [GOGGLES OR FACE PROTECTION]		1	2	3	
13	GUIDELINES FOR STANDARD PRECAUTIONS		1	2	3	
2052	DESCRIBE THE SETTING OF THE ROOM OR AREA	OTHER ROOM AUDITORY VISUAL PRIVAC	MWITH AND VISUAL PRIVA CY ONLY	ACY	2	
2053	Do you have condoms available in this service site to give to clients receiving HIV testing and counseling (HTC) services?					2055
2054	May I see some of the condoms?	OBSERVED, NO	LEAST ONE VALID DNE VALID DT SEEN BLE TODAY		2	
2055	CHECK Q2002			RNAL HIV TESTING		
	EXTERNAL HIV TESTING (EITHER "E" OR "F" CIRCLED)			NOR "F" CIRCLED OR SERVICE SITE		
2056	Does this facility have an agreement with the referral site for HIV tests that test results will be returned to the facility, usually directly or through the client?		NT		2	
2057	May I see some evidence of the agreement?		OT SEEN			
	THANK YOUR RESPONDENT AND MOVE TO YOUR NEXT DATA CURRENT LOCATION.	A COLLECTION PO	INT IF DIFFERENT	FROM		

SECTION 21: HIV TREATMENT

2100	CHECK Q102.12	NO HIV TREATMENT SERVICES IN FACILITY			
	HIV TREATMENT SERVICES OFFERED IN FACILITY	NEXT SECTION OR SERVICE SITE			
	ASK TO BE SHOWN THE MAIN LOCATION IN THE FACILITY WHERE HIV TREATMENT SERVICES ARE PROVIDED. FIND THE PERSON MOST KNOWLEDGEABLE ABOUT HIV TREATMENT SERVICES IN THE FACILITIES INTRODUCE YOURSELF, EXPLAIN THE PURPOSE OF THE SURVEY AND ASK THE FOLLOWING QUESTIONS.				
2101	Do providers in this facility prescribe ART?	YES			
2102*	Do providers in this facility provide treatment follow-up services for persons on ART, including providing community-based (mentoring) services?	YES			
2103	CHECK Q2101 AND Q2102 RESPONSE "1" CIRCLED IN Q2101 OR Q2102 OR IN BOTH	RESPONSE "1" NOT CIRCLED IN Q2101 NOR Q2102 NEXT SECTION OR SERVICE SITE			
2104	Do you have the National guidelines for ART available in this service site?	YES	2106		
2105*	May I see the National guideline for ART?	OBSERVED. 1 - REPORTED, NOT SEEN. 2	→ 2107A		
2106*	Do you have any other ART guidelines available in this service site?	YES	► 2107A		
2107	May I see the other ART guidelines?	OBSERVED. 1 REPORTED, NOT SEEN. 2			
2107A*	As a provider of HIV treatment services, have you personally received any training in HIV treatment any time during the past 24 months?	YES			
2107B*	Has any other provider(s) of HIV treatment services in this facility received any training in HIV treatment at anytime during the past 24 months?	YES 1 NO 2 DON'T KNOW 8			

PRE-ART BASELINE TESTS

2108	For each of the following tests, please tell me if it is conducted as <u>baseline</u> routinely, selectively, or never, <u>before starting</u> a client on ART.					
			BASELINE TES	T CONDUCTED		
	TEST	ROUTINELY	SELECTIVELY	NO/NEVER	DK	
01	Hemoglobin/hematocrit	1	2	3	8	
02	Full blood count (Hemogram)	1	2	3	8	
03	CD4 T Cell count	1	2	3	8	
04	HIV RNA Viral load	1	2	3	8	
05	Pregnancy test for women	1	2	3	8	
06	Renal function tests (serum creatinine and U&E)	1	2	3	8	
07	Urinalysis	1	2	3	8	
08	Liver function tests	1	2	3	8	
09	TB sputum test	1	2	3	8	
10	Hepatitis B	1	2	3	8	
11	Chest X-ray	1	2	3	8	
12	Any other tests (SPECIFY)	1	2	3	8	

TESTS TO MONITOR CLIENTS ON ART

			FOLLOW-UP TEST	CONDUCTED	
	TEST	ROUTINELY	SELECTIVELY	NO/NEVER	DK
01	Hemoglobin/hematocrit	1	2	3	8
02	Full blood count	1	2	3	8
03	CD4 T Cell count	1	2	3	8
04	HIV RNA Viral load	1	2	3	8
05	Pregnancy test for women	1	2	3	8
06	Renal function tests (serum creatinine and U&E)	1	2	3	8
07	Urinalysis	1	2	3	8
08	Liver function tests	1	2	3	8
09	TB sputum test	1	2	3	8
10	Hepatitis B	1	2	3	8
11	Chest X-ray	1	2	3	8
12	Any other tests (SPECIFY)	1	2	3	8
2110	CHECK Q216 ARV MEDICINES STORED IN OTHER LOCATION OR NOT STOCKED (RESPONSE 1 OR 5 NOT CIRCLED		ARV MEDICI RVICE AREA (RESPON	NES STORED IN A	

SECTION 22: HIV CARE AND SUPPORT

2200	CHECK Q102.13		/ CARE AND S		
	HIV CARE AND SUPPORT SERVICES AVAILABLE IN FACILITY		SERVICES IN		
	<u> </u>	NEXT SECT	TION OR SERV	/ICE SITE ←	
	ASK TO BE SHOWN THE MAIN LOCATION IN THE FACI PROVIDED. FIND THE PERSON MOST KNOWLEDGEAB				
	FACILITY. INTRODUCE YOURSELF, EXPLAIN THE PURPOSE				
2201*	Please tell me if providers in this facility provide the following service	es for HIV/AIDS			DON'T
	clients:		YES	NO	KNOW
01	Prescribe treatment for any opportunistic infections or symptoms rela	ated to	1	2	8
_	HIV/AIDS? This includes treating topical fungal infections.				
02	Provide systemic intravenous treatment of specific fungal infections	such as	1	2	8
-	cryptococcal meningitis				
03	Provide treatment for Kaposi's sarcoma		1	2	8
04	Provide or prescribe palliative care for patients, such as symptom o		1	2	8
-	management, or nursing care for the terminally ill, or severely debilit	ated clients			
05	Provide nutritional rehabilitation services? i.e., client education and putritional supplements	provision of	1	2	8
-					
06*	Prescribe or provide fortified protein supplementation or Ready Used	d Therapeutic Food (FPS / RUTF)	1	2	8
07	Care for padiatria HIV/AIDS patients		1	2	8
	Care for pediatric HIV/AIDS patients				-
08	Prescribe or provide preventive treatment for TB (INH + Pyridoxine prescribe)	prophylaxis)	1	2	8
09	Primary preventive treatment for opportunistic infections, such as		1	2	8
	Cotrimoxazole preventive treatment (CPT)				
10	Provide or prescribe micronutrient supplementation, such as vitamins or iron		1	2	8
11	Family planning counseling and/or services		1	2	8
12	Provide condoms for preventing further transmission of HIV		1	2	8
2202	Is there a system for routinely screening and testing	YES		1	
	HIV-positive clients for TB?	NO SYSTEM		2	→2204
2203	May I see the system, or evidence of such a system?	SYSTEM OR REGISTER OBS	ERVED	1	
		SYSTEM OR REGISTER REPO	ORTED, NOT S	SEEN 2	
2204	Do you have the national guidelines for the clinical	YES			
	management of HIV/AIDS available in this service area?	NO			
2205*	May I see the national guidelines for the clinical management of HIV/AIDS?	OBSERVED REPORTED, NOT SEEN			
2206*	Do you have any guidelines for palliative care	YES		1	
2200	available in this service area?	NO			
2207	May I see the other guidelines?	OBSERVED		1	
		REPORTED, NOT SEEN		2	:
2207A*		YES			
	personally received any training in HIV care and support any time during the past 24 months?	NO		2	
2207B*	Has any other provider(s) of HIV care and support services	YES			
22078	in this facility received any training in HIV care and support	NO		2	:
	at anytime during the past 24 months?	DON'T KNOW		8	
2208	Do you have condoms available in this service site	YES			
	to give to clients receiving services?	INO		EXT SECTION	
2209	May I see some condoms?	OBSERVED, AT LEAST ONE	VALID	1	
		OBSERVED, NONE VALID			
		REPORTED, NOT SEEN NONE AVAILABLE TODAY			
	THANK YOUR RESPONDENT AND MOVE TO YOUR NEXT DATA	COLLECTION POINT IF DIFFER	ENT FROM		ı
	CURRENT LOCATION.				

2301	Do providers in this facility diagnose and/or manage diabetes.	YES, DIAGNOSE ONLY. .1 YES, TREAT ONLY. .2 YES, DIAGNOSE AND TREAT .3 NO. .4	→ 2310
2302	Do you have the <i>national guidelines</i> for the diagnosis and management of diabetes available in this service area?	YES	→ 2304
2303*	May I see the national guidelines?	OBSERVED. 1 REPORTED, NOT SEEN. 2	→ 2305A
2304*	Do you have any other guidelines for the diagnosis and management of diabetes available in this service area?	YES	→ 2305A
2305	May I see the other guidelines?	OBSERVED. 1 REPORTED, NOT SEEN. 2	
2305A*	As a provider of diabetes services, have you personally received any training in diabetes any time during the past 24 months?	YES	
2305B*	Has any other provider(s) of diabetes services in this facility received any training in diabetes at anytime during the past 24 months?	YES	

CARDIO-VASCULAR DISEASES

2310	Do providers in this facility diagnose and/or manage cardiovascular diseases such as hypertension in patients?	YES, DIAGNOSE ONLY. 1 YES, TREAT ONLY. 2 YES, DIAGNOSE AND TREAT 3 NO. 4	→ 2320
2311	Do you have the national guidelines for the diagnosis and management of cardio-vascular diseases available in this service area?	YES	→ 2313
2312*	May I see the national guidelines for the diagnosis and management of cardio-vascular diseases?	OBSERVED. 1 REPORTED, NOT SEEN. 2	→ 2314A
2313*	Do you have any other guidelines for the diagnosis and management of cardio-vascular diseases available in this service area?	YES	→ 2314A
2314	May I see the other guidelines?	OBSERVED. 1 REPORTED, NOT SEEN. 2	
2314A*	As a provider of cardio-vascular diseases services, have you personally received any training in cardio-vascular diseases any time during the past 24 months?	YES	
2314B*	Has any other provider(s) of cardio-vascular diseases services in this facility received any training in cardio-vascular diseases at anytime during the past 24 months?	YES	

RESPIRATORY

2320	Do providers in this facility diagnose and/or manage chronic respiratory diseases such as COPD, Asthma, chronic bronchitis in patients?	YES, DIAGNOSE ONLY. 1 YES, TREAT ONLY. 2 YES, DIAGNOSE AND TREAT 3 NO. 4	→ 2324C
2321	Do you have the national guidelines for the diagnosis and management of chronic respiratory diseases available in this service area?	YES	→ 2323
2322*	May I see the national guidelines for the diagnosis and management of chronic respiratory diseases?	OBSERVED	→ 2324A
2323*	Do you have any other guidelines for the diagnosis and/ management of chronic respiratory diseases available in this service area?	YES	→ 2324A
2324	May I see the other guidelines?	OBSERVED	
2324A*	As a provider of chronic respiratory diseases services, have you personally received any training in chronic respiratory diseases any time during the past 24 months?	YES	
2324B*	Has any other provider(s) of chronic respiratory diseases services in this facility received any training in chronic respiratory diseases at anytime during the past 24 months?	YES	

RENAL

2324C*	Do providers in this facility diagnose and/or manage chronic renal diseases ?	YES, DIAGNOSE ONLY. 1 YES, TREAT ONLY. 2 YES, DIAGNOSE AND TREAT. 3 NO. 4 → 2324J
2324D*	Do you have the national guidelines for the diagnosis and management of chronic renal diseases available in this service area?	YES
2324E*	May I see the national guidelines?	OBSERVED. 1 REPORTED, NOT SEEN. 2
2324F*	Do you have any other guidelines for the diagnosis and management of chronic renal diseases available in this service area?	YES
2324G	May I see the other guidelines?	OBSERVED
2324H*	As a provider of chronic renal diseases services, have you personally received any training in chronic renal diseases any time during the past 24 months?	YES
23241*	Has any other provider(s) of chronic renal diseases services in this facility received any training in chronic renal diseases at anytime during the past 24 months?	YES

CANCER

2324J*	Do providers in this facility diagnose and/or manage cancer diseases in patients?	YES, DIAGNOSE ONLY. 1 YES, TREAT ONLY. 2 YES, DIAGNOSE AND TREAT 3 NO. 4	→ 2324Q
2324k*	Do you have <i>the national guidelines</i> for the diagnosis and management of cancer diseases available in this service area?	YES	→ 2324M
2324L*	May I see the national guidelines for the diagnosis and management of cancer diseases?	OBSERVED	→ 2324O
2324M*	Do you have any other guidelines for the diagnosis and management of cancer diseases available in this service area?	YES	→ 2324O
2324N*	May I see the other guidelines?	OBSERVED	
23240*	As a provider of cancer diseases services, have you personally received any training in cancer diseases any time during the past 24 months?	YES	
2324P*	Has any other provider(s) of cancer diseases services in this facility received any training in cancer diseases at anytime during the past 24 months?	YES	

MENTAL ,NEUROLOGICAL AND SUBSTANCE USE DISORDERS

	•	
2324Q*	Do providers in this facility diagnose and/or manage mental ,nerological and substance use disorders in patients?	YES, DIAGNOSE ONLY. 1 YES, TREAT ONLY. 2 YES, DIAGNOSE AND TREAT. 3 NO. 4
2324R*	Do you have <i>the national guidelines</i> for the diagnosis and management of mental ,nerological and substance use disorder available in this service area?	YES
2324S*	May I see the national guidelines for the diagnosis and management ofmental,nerological and substance use disorders	OBSERVED. 1 REPORTED, NOT SEEN. 2
2324T*	Do you have any other guidelines for the diagnosis and/ management omental,nerological and substance use disorders available in this service area?	YES
2324U*	May I see the other guidelines?	OBSERVED. 1 REPORTED, NOT SEEN. 2
2324V*	As a provider of mental health services, have you personally received any training in mental illness any time during the past 24 months?	YES
2324W*	Has any other provider of mental health services in this facility received any training in mental illness at anytime during the past 24 months?	YES

BASIC SUPPLIES AND EQUIPMENT

2330	ASSESS THE ROOM OR AREA FOR THE BASIC	GENERAL IN	NFORMATION S	SECTION (Q70	00)		1 - 2350	
	SUPPLIES AND EQUIPMENT LISTED BELOW.	NOT PREVIOUSLY SEEN						
	IF THE SAME ROOM OR AREA HAS ALREADY BEEN ASSESSED, INDICATE WHERE THE DATA ARE RECORDED							
2331	I would like to know if the following items are available today in the main service area and are functioning	(A) AVAILABLE	1	(E	B) FUNCTIO	ONING	
	ASK TO SEE ITEMS.	OBSERVED	REPORTED NOT SEEN	NOT AVAILABLE	YES	NO	DON'T KNOW	
01	ADULT WEIGHING SCALE	1 → b	2 → b	3 02 ←	1	2	8	
02	CHILD WEIGHING SCALE [250 GRAM GRADATION]	1 → b	2 → b	3 ¬ 03 ←	1	2	8	
03	INFANT WEIGHING SCALE [100 GRAM GRADATION]	1 → b	2 → b	3 04 √	1	2	8	
04	STADIOMETER [OR HEIGHT ROD] FOR MEASURING HEIGHT	1 → b	2 → b	3 05 √	1	2	8	
05	MEASURING TAPE [FOR CIRCUMFERENCE]	1	2	3				
06	THERMOMETER	1 → b	2 → b	3 07 ◆	1	2	8	
07	STETHOSCOPE	1 → b	2 → b	3 08 ←	1	2	8	
08	DIGITAL BP APPARATUS	1 → b	2 → b	3 09 ◆	1	2	8	
09	MANUAL BP APPARATUS	1 → b	2 → b	3 10 ◀	1	2	8	
10	LIGHT SOURCE (FLASHLIGHT ACCPTABLE)	1 → b	2 → b	3 ☐ 11 ◀	1	2	8	
11	SELF-INFLATING BAG AND MASK [ADULT]	1 → b	2 → b	3 12 ←	1	2	8	
12	SELF-INFLATING BAG AND MASK [PEDIATRIC]	1 → b	2 → b	3 13 [♣]	1	2	8	
13	MICRONEBULIZER	1 → b	2 → b	3 ¬ 14 ←	1	2	8	
14	SPACERS FOR INHALERS	1	2	3				
15	PEAK FLOW METERS	1 → b	2 → b	3 16◀	1	2	8	
16	PULSE OXIMETER	1 → b	2 → b	3 ☐ 17 ◀	1	2	8	
17	OXYGEN CONCENTRATORS	1 → b	2 → b	3 ₁₈ ◀	1	2	8	
18	FILLED OXYGEN CYLINDER	1 → b	2 → b	3 19 ◆	1	2	8	
19	OXYGEN DISTRIBUTION SYSTEM	1 → b	2 → b	3 20 ◆	1	2	8	
20	INTRAVENOUS INFUSION KITS - ADULT	1	2	3				
21	INTRAVENOUS INFUSION KITS - PEDIATRIC	1	2	3				

		(A) AVAILABLE			(B) FUNCTIONING		
		OBSERVED	REPORTED NOT SEEN	NOT AVAILABLE	YES	NO	DON'T KNOW
22*	FUNDOSCOPE	1 → b	2 → b	3 7 23 4	1	2	8
23*	OTOSCOPE	1 → b	2 → b	3 ₂₄	1	2	8
24*	REFLEX HAMMER	1 → b	2 → b	3 → 25 →	1	2	8
25*	SNELLEN'S CHART	1	2	3			
26*	REFRIGERATOR	1 → b	2 → b	3 27 ↓	1	2	8
27*	DRESSING SET	1	2	3			
28*	MINOR SET	1	2	3			
29*	CATHETERIZATION SET	1	2	3			
30*	TROLLEY	1 → b	2 → b	3 31 √	1	2	8
31*	FOLDING SCREEN	1 → b	2 → b	3 32 √	1	2	8
32*	X-RAY FILM VIEWER	1 → b	2 → b	3 33 √	1	2	8
33*	LUMBAR PUNCTURE SET	1	2	3			
34*	BONE MARROW ASPIRATION SET	1	2	3			
35*	PLEURAL BIOPSY SET	1	2	3			
36*	EXAMINATION COUCH	1	2	3			

SEE, ASK YOUR RESPONDENT TO SHOW THEM TO YOU. IF THE SAME ROOM OR AREA HAS ALREADY BEEN ASSESSED, INDICATE WHERE THE DATA ARE RECORDED	GENERAL INFORMATION [Q710]					
STANDARD PRECAUTIONS AND CONDITIONS FOR CLIENT EXAMINATION		OBSERVED	REPORTED, NOT SEEN	NOT AVAILABLE		
RUNNING WATER (PIPED, BUCKET WITH TAP OR POUR PITCHER)		1	2	3		
HAND-WASHING SOAP (MAY BE LIQUID SOAP)	1	2	3			
ALCOHOL-BASED HAND RUB		1	2	3		
WASTE RECEPTACLE (PEDAL BIN) WITH LID AND PLASTIC BIN LINER		1 7 06*	2	3		
OTHER WASTE RECEPTACLE		1	2	3		
SHARPS CONTAINER ("SAFETY BOX")		1	2	3		
DISPOSABLE LATEX GLOVES		1	2	3		
DISINFECTANT [E.G., CHLORINE, HIBITANE, ALCOHOL]		1	2	3		
SINGLE USE STANDARD DISPOSABLE SYRINGS WITH NEEDL OR AUTO-DESTRUCT SYRINGES WITH NEEDLES	_ES,	1	2	3		
MEDICAL MASKS		1	2	3		
GOWNS OR DISPOSABLE APRONS		1	2	3		
EYE PROTECTION [GOGGLES OR FACE PROTECTION]		1	2	3		
GUIDELINES FOR STANDARD PRECAUTIONS		1	2	3		
DESCRIBE THE SETTING OF THE ROOM OR SERVICE AREA	PRIVATE ROOM. 1 OTHER ROOM WITH 2 AUDITORY AND VISUAL PRIVACY. 2 VISUAL PRIVACY ONLY. 3 NO PRIVACY. 4					
	IF THE SAME ROOM OR AREA HAS ALREADY BEEN ASSESSED, INDICATE WHERE THE DATA ARE RECORDED STANDARD PRECAUTIONS AND CONDITIONS FOR CLIENT EXAMINATION RUNNING WATER (PIPED, BUCKET WITH TAP OR POUR PITCHER) HAND-WASHING SOAP (MAY BE LIQUID SOAP) ALCOHOL-BASED HAND RUB WASTE RECEPTACLE (PEDAL BIN) WITH LID AND PLASTIC BIN LINER OTHER WASTE RECEPTACLE SHARPS CONTAINER ("SAFETY BOX") DISPOSABLE LATEX GLOVES DISINFECTANT [E.G., CHLORINE, HIBITANE, ALCOHOL] SINGLE USE STANDARD DISPOSABLE SYRINGS WITH NEEDLO OR AUTO-DESTRUCT SYRINGES WITH NEEDLO OR AUTO-DEST	IF THE SAME ROOM OR AREA HAS ALREADY BEEN ASSESSED, INDICATE WHERE THE DATA ARE RECORDED STANDARD PRECAUTIONS AND CONDITIONS FOR CLIENT EXAMINATION RUNNING WATER (PIPED, BUCKET WITH TAP OR POUR PITCHER) HAND-WASHING SOAP (MAY BE LIQUID SOAP) ALCOHOL-BASED HAND RUB WASTE RECEPTACLE (PEDAL BIN) WITH LID AND PLASTIC BIN LINER OTHER WASTE RECEPTACLE SHARPS CONTAINER ("SAFETY BOX") DISPOSABLE LATEX GLOVES DISINFECTANT [E.G., CHLORINE, HIBITANE, ALCOHOL] SINGLE USE STANDARD DISPOSABLE SYRINGS WITH NEEDLES, OR AUTO-DESTRUCT SYRINGES WITH NEEDLES MEDICAL MASKS GOWNS OR DISPOSABLE APRONS EYE PROTECTION [GOGGLES OR FACE PROTECTION] GUIDELINES FOR STANDARD PRECAUTIONS DESCRIBE THE SETTING OF THE ROOM OR SERVICE AREA PMTCT [C. ANTENNATION OF THE ROOM OR SERVICE AREA PMTCT [C. ANTENNATION OF THE ROOM OR SERVICE AREA PMTCT [C. ANTENNATION OF THE ROOM OR SERVICE AREA PMTCT [C. ANTENNATION OF THE ROOM OR SERVICE AREA	YOU. IF THE SAME ROOM OR AREA HAS ALREADY BEEN ASSESSED, INDICATE WHERE THE DATA ARE RECORDED RECORDED STANDARD PRECAUTIONS AND CONDITIONS FOR CLIENT EXAMINATION STANDARD PRECAUTIONS AND CONDITIONS FOR CLIENT EXAMINATION RUNNING WATER (PIPED, BUCKET WITH TAP OR POUR PITCHER) HAND-WASHING SOAP (MAY BE LIQUID SOAP) ALCOHOL-BASED HAND RUB WASTE RECEPTACLE (PEDAL BIN) WITH LID AND PLASTIC BIN LINER OTHER WASTE RECEPTACLE SHARPS CONTAINER ("SAFETY BOX") DISINFECTANT [E.G., CHLORINE, HIBITANE, ALCOHOL] SINGLE USE STANDARD DISPOSABLE SYRINGS WITH NEEDLES, OR AUTO-DESTRUCT SYRINGES WITH NEEDLES OR AUTO-DESTRUCT SYRINGES WITH NEEDLES GOWNS OR DISPOSABLE APRONS LYPE PROTECTION [GOGGLES OR FACE PROTECTION] DESCRIBE THE SETTING OF THE ROOM OR SERVICE AREA PRIVATE ROOM	YOU. FAMILY PLANNING [01351]. ANTENATAL CARE [01451]. PMTCT [01561]. ANTENATAL CARE [01451]. PMTCT [01561]. STI [01851]. TUBERCULOSIS [01951]. HIV TESTING [02051]. MINOR SURGERY [02451]. NOT PREVIOUSLY SEEN. STANDARD PRECAUTIONS AND CONDITIONS FOR CLIENT EXAMINATION OBSERVED REPORTED, NOT SEEN. NOT PREVIOUSLY SEEN. RUNNING WATER (PIPED, BUCKET WITH TAP OR POUR PITCHER) 1 2 HAND-WASHING SOAP (MAY BE LIQUID SOAP) 1 2 ALCOHOL-BASED HAND RUB 1 2 OTHER WASTE RECEPTACLE (PEDAL BIN) WITH LID AND PLASTIC BIN LINER 1 2 OTHER WASTE RECEPTACLE 1 2 DISINFECTANT [E.G., CHLORINE, HIBITANE, ALCOHOL] 1 2 DISINFECTANT [E.G., CHLORINE, HIBITANE, ALCOHOL] 1 2 MEDICAL MASKS 1 2 GOWNS OR DISPOSABLE SYRINGS WITH NEEDLES, OR AUTO-DESTRUCT SYRINGES WITH NEEDLES 1 2 GOWNS OR DISPOSABLE APRONS 1 2 EYE PROTECTION [GOGGLES OR FACE PROTECTION] 1 2 GUIDELINES FOR STANDARD PRECAUTIONS 1 2 DESCRIBE THE SETTING OF THE ROOM OR SERVICE AREA PRIVATE ROOM		

SECTION 24: MINOR SURGICAL SERVICES

2400								'AILABLE -			
	ASK TO BE SHOWN THE LOCATION IN THE FACILITY WHERE MINOR SURGERIES ARE DONE. FIND THE PERSON MOST KNOWLEDGEABLE ABOUT PROVISION OF MINOR SURGERIES IN THE FACILITY. INTRODUCE YOURSELF, EXPLAIN THE PURPOSE OF THE SURVEY AND ASK THE FOLLOWING QUESTIONS.										
	ASK TO SEE THE ROOM OR AREA WHERE MINOR SURGERIES TAKE PLACE AND ASK TO SEE THE ITEMS BELOW										
2401*	Please tell me if the		(A) AVA	ILAB	LE		(B) FUNC	TIONING/UN	EXPIRED		
	following equipment are available at this site today and is functioning. I would like to see them	OBSERVED	REPORTE NOT SEEI			NOT ILABLE	YES	NO	DON'T KNOW		
01	NEEDLE HOLDER	1 → b	2 →	b		3 02 √	1	2	8		
02	SCAPEL HANDLE WITH BLADE (BLADE HOLDER WITH BLADE)	1 → b	2 →	b		3 03 ↓	1	2	8		
03	RETRACTOR	1 → b	2 →	b		3 ₀₄ √	1	2	8		
04	SURGICAL SCISSORS	1 → b	2 →	b		3 05 ↓	1	2	8		
05	NASOGASTRIC TUBE (10-16G)	1 → b	2 →	b		3 ₀₆ ♣	1	2	8		
06*	TORNIQUET	1 → b	2 →	b		3 07 ↓	1	2	8		
07*	ADRENALINE	1 → b	2 →	b		3 08₄	1	2	8		
08*	AMBU BAG	1 → b	2 →	b		3 09	1	2	8		
09*	CPR SET	1 → b	2 →	b	2	3 402 ∢	1	2	8		
2402	Please tell me if any of the following medicines is available at this services	aterials or site today. I would		(A) OBSERVED AVAILABLE		(B) NOT OBSERV		/ED			
	like to see them. CHECK TO SEE IF AT LEAST ONE IS	S VALID (NOT EXF	PIRED)		T LEAST NE VALID	AVAILABLE, NONE VALID	REPORTED AVAILABLE NOT SEEN	NOT AVAILABLE TODAY/DK	NEVER AVAILABLE		
01	ABSORBABLE SUTURE MATERIAL				1	2	3	4	5		
02	NON-ABSORBABLE SUTURE MATER	RIAL			1	2	3	4	5		
03	SKIN DISINFECTANT				1	2	3	4	5		
04	LIDOCAINE / LIGNOCAINE INJECTIO	N			1	2	3	4	5		
05	KETAMINE INJECTION				1	2	3	4	5		
2403	Do you have guidelines on Integrated r emergency and essential surgical care			YES				→ 2450			
2404	May I see the guidelines on Integrated emergency and essential surgical care					D					

2450	ASSESS THE ROOM OR AREA FOR THE ITEMS LISTED BELOW. FOR ITEMS THAT YOU DO NOT SEE, ASK YOUR RESPONDENT TO SHOW THEM TO YOU. IF THE SAME ROOM OR AREA HAS ALREADY BEEN ASSESSED, INDICATE WHERE THE DATA ARE RECORDED	CHILD VACCINATI CHILD CURATIVE FAMILY PLANNING ANTENATAL CARE PMTCT [Q1551] DELIVERY SERVIC STI [Q1851] TUBERCULOSIS [C HIV TESTING [Q20 NCD [Q2351]	GENERAL INFORMATION [Q710]. 11 CHILD VACCINATION [Q1051]. 12 CHILD CURATIVE CARE [Q1251]. 13 FAMILY PLANNING [Q1351]. 14 ANTENATAL CARE [Q1451]. 15 PMTCT [Q1551]. 16 DELIVERY SERVICES [Q1651]. 17 STI [Q1851]. 18 TUBERCULOSIS [Q1951]. 19 HIV TESTING [Q2051]. 21 NCD [Q2351]. 22 NOT PREVIOUSLY SEEN. 31			
2451	STANDARD PRECAUTIONS AND CONDITIONS FOR CLIENT EXAMINATION		OBSERVED	REPORTED, NOT SEEN	NOT AVAILABLE	
01	RUNNING WATER (PIPED, BUCKET WITH TAP OR POUR PIT	CHER)	1	2	3	
02	HAND-WASHING SOAP (MAY BE LIQUID SOAP)	1	2	3		
03	ALCOHOL-BASED HAND RUB	1	2	3		
04	WASTE RECEPTACLE (PEDAL BIN) WITH LID AND PLASTIC LINER.	1 ¬ 06 ∢	2	3		
05	OTHER WASTE RECEPTACLE		1	2	3	
06	SHARPS CONTAINER ("SAFETY BOX")		1	2	3	
07	DISPOSABLE LATEX GLOVES		1	2	3	
08	DISINFECTANT [E.G., CHLORINE, HIBITANE, ALCOHOL]		1	2	3	
09	SINGLE USE STANDARD DISPOSABLE SYRINGES WITH NE OR AUTO-DESTRUCT SYRINGES WITH NEEDLES	EDLES, OR	1	2	3	
10	MEDICAL MASKS		1	2	3	
11	GOWNS OR DISPOSABLE APRONS		1	2	3	
12	EYE PROTECTION [GOGGLES OR FACE PROTECTION]		1	2	3	
13	GUIDELINES FOR STANDARD PRECAUTIONS		1	2	3	
2452	DESCRIBE THE SETTING OF THE ROOM OR AREA PRIVATE ROOM					

388 • Appendix B

SECTION 25: CESAREAN DELIVERY

2500*	CHECK Q102.16	CESAREAN DEI DONE IN FA			AREAN DELIVI DONE IN I	FACILITY L	
		KNOWLEDGEAB	BLE ABOUT PRO	WHERE CESAREAN DELIVE IVISION OF SUCH SERVICE URVEY AND ASK THE FOLI	S IN THE FACI	LITY.	
2501	Does the facility have a health worker Cesarean delivery present at the facilit a day (including weekends and on pub	y or on call 24 hour	rs	YES			→ 2504
2502	Is there a duty schedule or call list for 2	24-hr staff assignm	ent?	YES24-HOUR DUTY SCHEDU			→ 2504
2503	May I see the duty schedule or call list assignment?	for 24-HR staff		SCHEDULE OBSERVED. SCHEDULE REPORTED,			
2504*	Does this facility have an anesthetist/a the facility or on call 24 hours a day (in public holidays?)	• .		YES			→ 2507
2505	Is there a duty schedule or call list?			YES24-HOUR DUTY SCHEDU			→ 2507
2506	May I see the duty schedule or call list	?		SCHEDULE OBSERVED. SCHEDULE REPORTED,			
2507	Have Cesarean delivery been perform during the past 3 months?	ed in this facility		YES			
	ASK TO SEE THE ROOM OR AR	EA WHERE CESA	REAN DELIVER	IES ARE DONE AND ASK T	O SEE THE ITE	MS BELOW	
2510*	Please tell me if the following equipment are		(A) AVAIL	ABLE	(B) FUNC	CTIONING/UNE	XPIRED
	available at this site today and is functioning. I would like to see them	OBSERVED	REPORTED NOT SEEN	NOT AVAILABLE	YES	NO	DON'T KNOW
01	ANESTHESIA MACHINE	1 → b	2 → b	3 02 √	1	2	8
02	TUBINGS AND CONNECTORS (TO CONNECT ENDOTRACHEAL TUBE)	1 → b	2 → b	3 03 √	1	2	8
03	OROPHARYNGEAL AIRWAY (ADULT)	1 → b	2 → b	3 ¬ 04 √	1	2	8
04	OROPHARYNGEAL AIRWAY (PEDIATRIC)	1 → b	2 → b	3 05 →	1	2	8
05	MAGILLS FORCEPS - ADULT	1 → b	2 → b	3	1	2	8
06	MAGILLS FORCEPS - PEDIATRIC	1 → b	2 → b	3 07 ↓	1	2	8
07	ENDOTRACHEAL TUBE CUFFED SIZES 3.0 - 5.0	1 → b	2 → b	3 08 √	1	2	8
08	ENDOTRACHEAL TUBE CUFFED SIZES 5.5 - 9.0	1 → b	2 → b	3 09 ↓	1	2	8
09	INTUBATING STYLET	1 → b	2 → b	3 10 4	1	2	8
10*	SPINAL NEEDLE	1 → b	2 → b	3 11	1	2	8
11*	SACTION MACHINE	1 → b	2 → b	•	1	2	8
12*	C/S SET	1 → b	2 → b		1	2	8
13*	C/S SUTURING MATERIALS	1 → b	2 → b		1	2	8
14*	ANAESTHETICS (E.G. LONOCAIN)	1 → b	2 → b	•	1	2	8
	THANK YOUR RESPONDENT AND N CURRENT LOCATION.	MOVE TO YOUR N	IEXT DATA COL	LECTION POINT IF DIFFER	ENT FROM		

SECTION 25B: INTENSIVE CARE UNIT (ICU) SERVICES

25B00	CHECK Q102.26	ICU SERVICES				ERVICES /			
		AVAILABLE		NEXT SECT	ION OR SERV				
	ASK TO BE SHOWN THE LOCATION IN THE FACILITY WHERE ICU SERVICES ARE PROVIDED. FIND THE PERSON MOST KNOWLEDGEABLE ABOUT PROVISION OF ICU SERVICES IN THE FACILITY. INTRODUCE YOURSELF, EXPLAIN THE PURPOSE OF THE SURVEY AND ASK THE FOLLOWING QUESTIONS.								
	ASK TO SEE THE ROOM OR AF	REA WHERE ICL	J SERVICES ARE F	PROVIDED AND ASK TO S	SEE THE ITEM	S BELOW			
25B01	Please tell me if the		(A) AVAILABL	_E	(B) FUNCTIONING			
	following equipment are available at this site today and is functioning. I would like to see them	OBSERVED	REPORTED NOT SEEN	NOT AVAILABLE	YES	NO	DON'T KNOW		
01	THERMOMETER	1 → b	2 → b	3 ₀₂ ₄	1	2	8		
02	STETHOSCOPE (DUAL HEAD)	1 → b	2 → b	3 03 ∢	1	2	8		
03	DIGITAL BP APPARATUS (WITH DIFFERENT SIZES CUFFS)	1 → b	2 → b	3 04 ←	1	2	8		
04	MANUAL BP APPARATUS (WITH DIFFERENT SIZES CUFFS)	1 → b	2 → b	3 05 √	1	2	8		
05	PULSE OXIMETER	1 → b	2 → b	3 06 √	1	2	8		
06	OPHTALMOSCOPE	1 → b	2 → b	3 07	1	2	8		
07	ICU BEDS ADJUSTABLLE TO MULTIPURPOSE POSITIONS	1 → b	2 → b	3 08 1	1	2	8		
08	MECHANICAL VENTILATOR	1 → b	2 → b	3 09	1	2	8		
09	ENDOTRACHEAL TUBES (DIFFERENT SIZES)	1 → b	2 → b	3 ₁₀ ←	1	2	8		
10	TRACHEOTOMY SET	1 → b	2 → b	3 11 ←	1	2	8		
11	MONITORING EQUIPMENT	1 → b	2 → b	3 12 ←	1	2	8		
12	CARDIAC MONITORS (INCLUDING TELEMETRY)	1 → b	2 → b	3 13 ↓	1	2	8		
13	EKG MACHINES	1 → b	2 → b	3 14 ←	1	2	8		
14	EXTERNAL PACEMAKERS	1 → b	2 → b	3 15 ←	1	2	8		
15	DEFIBRILLATORS	1 → b	2 → b	3 16 ←	1	2	8		
16	OXYGEN CYLINDERS	1 → b	2 → b	3 17 ↓	1	2	8		
17	OXYGEN CONCENTRATOR	1 → b	2 → b	3 ₁₈ ←	1	2	8		
18	OXYGEN REGULATOR	1 → b	2 → b	3 19 ←	1	2	8		
19	END-TIDAL CARBON DIOXIDE MONITORING	1 → b	2 → b	3 20 √	1	2	8		
20	TITRATED THERAPEUTIC INTERVENTIONS WITH INFUSION PUMPS	1 → b	2 → b	3 21 4	1	2	8		
21	A WEB OF INTRAVENOUS LINES (FO MEDECINES, INFUSIONS FLUIDS OR TOTAL PARENTERAL NUTRITION)		2 → b	3 22.◀	1	2	8		

			(A) AVAILABI	.E	(B) FUNCTIONIN	1G
		OBSERVED	REPORTED NOT SEEN	NOT AVAILABLE	YES	NO	DON'T KNOW
22	SUCTION PUMPS	1 → b	2 → b	3 23 ↓	1	2	8
23	INFUSION PUMP	1 → b	2 → b	3 24	1	2	8
24	LARYNGOSCOPES WITH BLADES (DIFFERENT SIZE)	1 → b	2 → b	3 25 ↓	1	2	8
25	MOUTH GAGS (DIFFERENT SIZE)	1 → b	2 → b	3 ₂₆ ♣	1	2	8
26	AIR WAYS (DIFFERENT SIZE)	1 → b	2 → b	3 27 ↓	1	2	8
27	RESUSCITATION TROLLEYS	1 → b	2 → b	3 28 ↓	1	2	8
28	EXAM COACHES	1 → b	2 → b	3 29 ↓	1	2	8
29	SYRINGE PUMP	1 → b	2 → b	3 30 √	1	2	8
31	WHEEL CHAIR	→ 1 → b	→ 2 → b	3 4 32 ↓	1	2	8
32	PATIENT TRANSPORT STRETCHER	1 → b	2 → b	3 33 📘	1	2	8
33	ELETRICAL SUCTION MACHINE	1 → b	2 → b	3 34 √	1	2	8
34	PEDAL SUCTION MACHINE	1 → b	2 → b	3 35 ↓	1	2	8
35	NASAL CPAP	1 → b	2 → b	³ ₃₆ →	1	2	8
36	BED PAN (DIFFERENTS SIZE)	1 → b	2 → b	3 37 ↓	1	2	8
37	PACING BOXES (AT LEAST 2)	1 → b	2 → b	3 ₃₈ ↓	1	2	8
38	X-RAY VIEWER PER BED	1 → b	2 → b	39 ₄]	1	2	8
39	WALL CLOCK (AT LEAST 2)	1 → b	2 → b	3 40 ↓	1	2	8
40	PATIENT SCREEN PER BED	1 → b	2 → b	3 41	1	2	8
41	IV STAND (AT LEAST 1 PER BED)	1	2	3 —			
		NEXT SECTION OR SERVICE SITE ←					

SECTION 26: BLOOD TYPING AND COMPATIBILITY TESTING

2600	CHECK Q102.18 BLOOD TYPING SERVICES AVAILABLE FROM FACILITY		A	D TYPING SEI VAILABLE FRO	OM FACILITY	
2601	Please tell me if any of the following reagents or equipment is available at this services site today.	(A) OBS		(B)	NOT OBSER	VED
	I would like to see them. CHECK TO SEE IF AT LEAST ONE IS VALID (NOT EXPIRED)	AT LEAST ONE VALID	AVAILABLE NONE VALID	REPORTED AVAILABLE NOT SEEN		NEVER AVAILABLE
01	Anti-A Reagent	1	2	3	4	5
02	Anti-B Reagent	1	2	3	4	5
03	Anti-D Reagent	1	2	3	4	5
04	COOMB'S REAGENT	1	2	3	4	5

SECTION 27: BLOOD TRANSFUSION SERVICES

2700	CHECK Q102.19 BLOOD TRANSFUSION AVAILABLE FROM FACILITY		AVAI	DD TRANSFUSION LABLE FROM FAC TION OR SERVICE	CILITY	
	ASK TO BE SHOWN THE LOCATION IN THE FACILITY WHERE E PRIOR TO TRANSFUSION. FIND THE PERSON MOST KNOWLEDGI IN THE FACILITY INTRODUCE YOURSELF, EXPLAIN THE PURPO	EABLE ABOUT PRO	VISION OF BLOC	DD TRANSFUSION	SERVICES	3
2701	What is the source of the blood that is transfused in this facility? PROBE FOR A COMPLETE LIST OF SOURCES OF BLOOD.	NATIONAL BLOOD BANK A REGIONAL BLOOD BANK B RELATIVES DONATING DIRECTLY C OTHER			В	
2702	Has blood transfusion been done in this facility in an obstetric context (i.e., for maternal care) during the past 3 months?					
	SCREENING FOR INF	ECTIOUS	DISEAS	ES		
2710	Is blood that is transfused in this facility screened, either in this facility or externally, for any infectious diseases prior to transfusion?					→ 2720
2711	Is the blood that is transfused screened only in the facility, only at an external facility, or both?	ONLY IN THIS FACILITY			2	
2712	Is the blood that is transfused in the facility screened, either in this facility or externally, for any of the following infectious diseases? IF YES, ASK: Is the blood "always", "sometimes", or "rarely" screened?	ALWAYS	SOMETIMES	RARELY	N	10
01	HIV	1	2	3		4
02	SYPHILIS	1	2	3		4
03	HEPATITIS B	1	2	3		4
04	HEPATITIS C	1	2	3		4
05	MALARIA	1	2	3		4
2713	Do you ever send blood sample outside the facility for screening for any of the tests mentioned above?					→ 2720
2714	For which of the following tests do you send blood sample outside the facility for screening?	(A) SEND SPE	CIMEN OUT	(B) RECORD O	F OUTSIDE	TEST
	ASK TO SEE DOCUMENTATION	YES	NO	YES	NO	
01	HIV	1 → b	2 02 4	1	2	
02	SYPHILIS	1 → b	2 03	1	2	
03	HEPATITIS B	1 → b	2 04	1	2	
04	HEPATITIS C	1 → b	2 05 ←	1	2	
05	MALARIA	1 → b	2 ₂₇₂₀	1	2	

BLOOD STORAGE

2720	Has the facility run out of blood for more than one day anytime during the past 3 months?	YES
2721	Is there a blood bank fridge or other refrigerator available for blood storage in this service area?	YES
2722	May I see the blood bank fridge or other refrigerator?	OBSERVED. 1 REPORTED NOT SEEN. 2 → 2724
2723	WHAT IS THE TEMPERATURE IN THE BLOOD BANK FRIDGE OR OTHER REFRIGERATOR?	BETWEEN +2 AND +6 DEGREES. 1 ABOVE +6 DEGREES. 2 BELOW +2 DEGREES. 3 THERMOMETER NOT FUNCTIONAL. 4
2724	Do you have any guidelines on the appropriate use of blood and safe transfusion practices?	YES
2725	May I see the guidelines on appropriate use of blood and safe blood transfusion?	OBSERVED

SECTION 28*: NEGLECTED TROPICAL DISEASES

2800	CHECK Q102.20	NTD SERVICES AVAILABLE FROM FACILITY	P	NTD SERVICES NOT AVAILABLE FROM FACILITY NEXT SECTION OR SERVICE SITE			
	ASK TO BE SHOWN THE LOCATION IN THE FACILITY WHERE CLIENTS WITH NEGLECTED TROPICAL DISEASES SUCH ASONCHOCERCIASIS AND LYMPHATIC FILARIASIS ARE SEEN. FIND THE PERSON MOST						
	KNOWLEDGEABLE ABOUT PROVISION OF SUCH SERVICES IN THE FACILITY. INTRODUCE YOURSELF, EXPLAIN THE PURPOSE OF THE SURVEY AND ASK THE FOLLOWING QUESTIONS.						

ONCHOCERCIASIS

2801	Do providers in this facility diagnose and/or manage onchocerciasis?	YES, DIAGNOSE ONLY. 1 YES, TREAT ONLY. 2 YES, DIAGNOSE AND TREAT 3 NO. 4	2810
2802	Do you have the <i>national guidelines</i> for the diagnosis and management of onchocerciasis available in this service area?	YES	→ 2804
	ACCEPTABLE IF PART OF ANOTHER GUIDELINE.		
2803	May I see the national guidelines?	OBSERVED	→ 2806
2804	Do you have any other guidelines for the diagnosis and management of onchocerciasis available in this service area?	YES	→ 2806
2805	May I see the other guidelines?	OBSERVED	
2806	As a provider of onchocerciasis services, have you personally received any training in onchocerciasis any time during the past 24 months?	YES	
2807	Has any other provider(s) of onchocerciasis services in this facility received any training in onchocerciasis at anytime during the past 24 months?	YES	

LYMPHATIC FILARIASIS

2810	Do providers in this facility diagnose and/or manage lymphatic filariasis in patients?	YES, DIAGNOSE ONLY. 1 YES, TREAT ONLY. 2 YES, DIAGNOSE AND TREAT. 3 NO. 4	▶ 2820
2811	Do you have <i>the national guidelines</i> for the diagnosis and management of lymphatic filariasis available in this service area? ACCEPTABLE IF PART OF ANOTHER GUIDELINE.	YES	→ 2813
2812	May I see the national guidelines for the diagnosis and management of lymphatic filariasis?	OBSERVED. 1 REPORTED, NOT SEEN. 2	→ 2815
2813	Do you have any other guidelines for the diagnosis and management of lymphatic filariasis available in this service area?	YES	→ 2815
2814	May I see the other guidelines?	OBSERVED	
2815	As a provider oflymphatic filariasis services, have you personally received any training in lymphatic filariasis any time during the past 24 months?	YES	
2816	Has any other provider(s) of clymphatic filariasis services in this facility received any training in lymphatic filariasis at anytime during the past 24 months?	YES	

SCHISTOSOMIASIS

2820	Do providers in this facility diagnose and/or manage shistosomiasis in patients?	YES, DIAGNOSE ONLY. 1 YES, TREAT ONLY. 2 YES, DIAGNOSE AND TREAT. 3 NO. 4	→ 2830
2821	Do you have <i>the national guidelines</i> for the diagnosis and management of shistosomiasis available in this service area? ACCEPTABLE IF PART OF ANOTHER GUIDELINE.	YES	→ 2823
	ACCEPTABLE IF PART OF ANOTHER GOIDELINE.		
2822	May I see the national guidelines for the diagnosis and management of shistosomiasis?	OBSERVED. 1 REPORTED, NOT SEEN. 2	→ 2825
2823	Do you have any other guidelines for the diagnosis and/ management of shistosomiasis available in this service area?	YES	→ 2825
2824	May I see the other guidelines?	OBSERVED	
2825	As a provider of shistosomiasis services, have you personally received any training in shistosomiasis any time during the past 24 months?	YES	
2826	Has any other provider(s) of shistosomiasis services in this facility received any training inshistosomiasis at anytime during the past 24 months?	YES	

SOIL TRANSMITTED HELMINTHES

2830	Do providers in this facility diagnose and/or manage soil transmitted helminthes ?	YES, DIAGNOSE ONLY. 1 YES, TREAT ONLY. 2 YES, DIAGNOSE AND TREAT. 3 NO. 4	→ 2840
2831	Do you have the <i>national guidelines</i> for the diagnosis and management of soil transmitted helminthes available in this service area?	YES	→ ₂₈₃₃
	ACCEPTABLE IF PART OF ANOTHER GUIDELINE.		
2832	May I see the national guidelines?	OBSERVED. 1 REPORTED, NOT SEEN. 2	→ 2835
2833	Do you have any other guidelines for the diagnosis and management of soil transmitted helminthes available in this service area?	YES	→ 2835
2834	May I see the other guidelines?	OBSERVED. 1 REPORTED, NOT SEEN. 2	
2835	As a provider of soil transmitted helminthes services, have you personally received any training in soil transmitted helminthes any time during the past 24 months?	YES	
2836	Has any other provider(s) of soil transmitted helminthes services in this facility received any training in soil transmitted helminthes at anytime during the past 24 months?	YES	

TRACHOMA

2840	Do providers in this facility diagnose and/or manage trachoma in patients?	YES, DIAGNOSE ONLY. .1 YES, TREAT ONLY. .2 YES, DIAGNOSE AND TREAT .3 NO. .4	→ 2850
2841	Do you have <i>the national guidelines</i> for the diagnosis and management of trachoma available in this service area? ACCEPTABLE IF PART OF ANOTHER GUIDELINE.	YES	→ 2843
2842	May I see the national guidelines for the diagnosis and management of trachoma?	OBSERVED. 1 REPORTED, NOT SEEN. 2	→ 2845
2843	Do you have any other guidelines for the diagnosis and management of trachoma available in this service area?	YES	→ 2845
2844	May I see the other guidelines?	OBSERVED	
2845	As a provider of trachoma services, have you personally received any training in trachoma any time during the past 24 months?	YES	
2846	Has any other provider(s) of trachoma services in this facility received any training in trachoma at anytime during the past 24 months?	YES	

DRACUNCULIASIS

2850	Do providers in this facility diagnose and/or manage dracunculiasis in patients?	YES, DIAGNOSE ONLY. .1 YES, TREAT ONLY. .2 YES, DIAGNOSE AND TREAT. .3 NO. .4	→ 2860
2851	Do you have <i>the national guidelines</i> for the diagnosis and management of dracunculiasis available in this service area? ACCEPTABLE IF PART OF ANOTHER GUIDELINE.	YES	→ 2853
2852	May I see the national guidelines for the diagnosis and management of dracunculiasis?	OBSERVED	→ 2855
2853	Do you have any other guidelines for the diagnosis and/ management of dracunculiasis available in this service area?	YES	→ 2855
2854	May I see the other guidelines?	OBSERVED	
2855	As a provider of dracunculiasis services, have you personally received any training in dracunculiasis any time during the past 24 months?	YES	
2856	Has any other provider(s) of dracunculiasis services in this facility received any training in dracunculiasis at anytime during the past 24 months?	YES	

PODOCONIOSIS

2860	Do providers in this facility diagnose and/or manage podoconiosis	YES, DIAGNOSE ONLY. 1 YES, TREAT ONLY. 2 YES, DIAGNOSE AND TREAT. 3 NO. 4	→ 2870
2861	Do you have <i>the national guidelines</i> for the diagnosis and management of podoconiosis available in this service area?	YES	→ 2863
	ACCEPTABLE IF PART OF ANOTHER GUIDELINE.		
2862	May I see the national guidelines for the diagnosis and management of podoconiosis?	OBSERVED. 1 REPORTED, NOT SEEN. 2	→ 2865
2863	Do you have any other guidelines for the diagnosis and management of podoconiosis available in this service area?	YES	→ 2865
2864	May I see the other guidelines?	OBSERVED. .1 REPORTED, NOT SEEN. .2	
2865	As a provider of podoconiosis services, have you personally received any training in podoconiosis any time during the past 24 months?	YES	
2866	Has any other provider(s) of podoconiosis services in this facility received any training in podoconiosis at anytime during the past 24 months?	YES 1 NO 2 DON'T KNOW 8	

LEISHMANIASIS

2870	Do providers in this facility diagnose and/or manage leishmaniasis in patients?	YES, DIAGNOSE ONLY
2871	Do you have <i>the national guidelines</i> for the diagnosis and management of leishmaniasis available in this service area? ACCEPTABLE IF PART OF ANOTHER GUIDELINE.	YES
2872	May I see the national guidelines for the diagnosis and management of leishmaniasis?	OBSERVED. 1 REPORTED, NOT SEEN. 2
2873	Do you have any other guidelines for the diagnosis and/ management of leishmaniasis available in this service area?	YES
2874	May I see the other guidelines?	OBSERVED
2875	As a provider of leishmaniasis services, have you personally received any training in leishmaniasis any time during the past 24 months?	YES
2876	Has any other provider(s) of leishmaniasis services in this facility received any training in leishmaniasis at anytime during the past 24 months?	YES
	THANK YOUR RESPONDENT AND MOVE TO YOUR NEXT DAT CURRENT LOCATION.	A COLLECTION POINT IF DIFFERENT FROM

SECTION 29: SURGICAL AND ORTHOPEDIC CARE SERVICES

2900	CHECK Q102.27 SURGICAL AND ORT SERVI	THOPEDIC CARE			ID ORTHOPED SERVICES AV	/AILABLE -						
FII	ASK TO BE SHOWN THE LOCATION IN THE FACILITY WHERE SURGICAL AND ORTHOPEDIC CARE SERVICES ARE PROVIDED. FIND THE PERSON MOST KNOWLEDGEABLE ABOUT PROVISION OF SURGICAL AND ORTHOPEDIC CARE SERVICES IN THE FACILITY. INTRODUCE YOURSELF, EXPLAIN THE PURPOSE OF THE SURVEY AND ASK THE FOLLOWING QUESTIONS.											
	ASK TO SEE THE ROOM OR AREA WHERE SURGICAL WARD EQUIPMENTS ARE KEPT AND ASK TO SEE THE ITEMS BELOW											
	SURGICAL WARD / NURSES STATION EQUIPMENTS											
2901	Please tell me if the		(A) AVAILABLE		(B) FUNCTIONIN	iĢ					
	following equipment are available at this site today and is functioning. I would like to see them	OBSERVED	REPORTED NOT SEEN	NOT AVAILABLE	YES	NO	DON'T KNOW					
01	SURGICAL BED AND MATTRESS	1 → b	2 → b	3 02 ↓	1	2	8					
02	PILLOWS	1 → b	2 → b	3 03 ↓	1	2	8					
03	OXYGEN FLOW METER	1 → b	2 → b	3 04 √	1	2	8					
04	CHAIRS	1 → b	2 → b	3 05 ↓	1	2	8					
05	FEEDING TABLE/OVER BED TABLE	1 → b	2 → b	3 06 √	1	2	8					
06	BED SIDE CABINET	1 → b	2 → b	3 07 ↓	1	2	8					
07	IV STAND	1	2	3								
08	WHEELCHAIRS	1 → b	2 → b	3 7	1	2	8					
09	STRETCHERS	1 → b	2 → b	3 10 4	1	2	8					
10	OXYGEN ON TROLLEYS	1 → b	2 → b	3 11 4	1	2	8					
11	HAND WASHING BASINS	1 → b	2 → b	3 12 √	1	2	8					
12	TROLLEY FOR VITAL SIGN MONITORING	1 → b	2 → b	3 13 4	1	2	8					
13	REFRIGERATOR FOR MEDICATION WITH TEMPERATURE CONTROL	1 → b	2 → b	3 14 √	1	2	8					
14	SAFETY BOX	1 → b	2 → b	3 15 ∢	1	2	8					
15	ADULT SPHYGMOMANOMETER	1 → b	2 → b	3 16 ↓	1	2	8					
16	STETOSCOPE (DUAL HEAD)	1 → b	2 → b	3 17 -	1	2	8					
17	STETOSCOPE (ADULT HEAD)	1 → b	2 → b	3 18 🗐	1	2	8					
18	THERMOMETER	1 → b	2 → b	3 2904 →	1	2	8					

OPERATING THEATRE EQUIPMENTS / OPERATING THEATRE STORE EQUIPMENT / OPERATING THEATRE STERILE SUPPLY STORE EQUIPMENT

	ASK TO SEE	THE OPERATING	THEATRE AND ASP	K TO SEE THE ITEMS I	BELOW		
2904	Please tell me if the		(A) AVAILABLE	=	(B)	FUNCTIONI	NG
	following equipment are available at this site today and is functioning. I would like to see them	OBSERVED	REPORTED NOT SEEN	NOT AVAILABLE	YES	NO	DON'T KNOW
01	TIME CLOCK / ELAPSED TIME CLOC	K 1 → b	2 -> b	3 02 ←]	1	2	8
02	ANESTHESIA TROLLEY	1 → b	2 → b	3 03 ↓	1	2	8
03	OXYGEN CYLINDERS	1 → b	2 → b	3 04 ↓	1	2	8
04	WORKTABLE WITH LAMINATED TOP	1 → b	2 → b	3 05 4	1	2	8
05	STOOLS	1 → b	2 → b	3 7 06 ◀	1	2	8
06	IV STAND	1 → b	2 → b	3 7 7	1	2	8
07	KICK BUCKETS	1 → b	2 → b	37	1	2	8
08	SAFETY BOXES	1 → b	2 → b	3 7	1	2	8
09	SWAB RACK WITH DRIP TRAYS	1 → b	2 → b	3 10 4	1	2	8
10	SWAB COUNT RECORD BOARDS	1 → b	2 → b	3 11 4	1	2	8
11	BOWL AND STANDS	1 → b	2 → b	3 12 4	1	2	8
12	INSTRUMENT TABLE	1 → b	2 → b	3 7	1	2	8
13	(MAYO TYPE) FRAMED BOARDS WITH PENCIL TRAYS	. 1 → b	2 → b	3 14	1	2	8
14	INFUSION PUMPS	1 → b	2 → b	3 15	1	2	8
15	CHEST TUBES WITH BOTTLES	1 → b	2 → b	3 7 16 4	1	2	8
16	BLANKETS	1 → b	2 → b	3 7	1	2	8
17	TOURNIQUETS AND TONGUE DEPRESSOR	1 → b	2 → b	3 184	1	2	8
18	COAGULATION UNIT (MOBILE,	1 → b	2 → b	3 19	1	2	8
19	ELECTRONIC) CEILING MOUNTED OPERATING LIG (1 LARGE COPULA)	H 1 → b	2 → b	3 7	1	2	8
20	MOBILE OPERATING LIGHTS	1 → b	2 → b	3 21 4	1	2	8
21	OPERATING TABLE (3 SECTIONS)	1 → b	2 → b	3 22	1	2	8
22	SUCTION MACHINES [ADULT,PEDIATRIC]	1 → b	2 → b	3 7 23 4	1	2	8
23	HIP SPICA TABLES	1 → b	2 → b	3 7 24	1	2	8
24	IV FLUID PRESSURE BAG	1 → b	2 → b	3 25 J	1	2	8
25	ANESTHESIA MACHINE WITH VENTILATOR, VAPORISERS AND GAS CYLINDERS	1 → b	2 → b	3 ₂₆	1	2	8
26	LARYNGOSCOPE SET	1 → b	2 → b	3 27 ↓	1	2	8
27	MAGILL FORCEPS (ADULT & PEDIATRICS)	1 → b	2 → b	3 28 ∢	1	2	8
28	LARYNGEAL MASK SET	1 → b	2 → b	3 29	1	2	8

			(A) AVAILABLE		(B)	FUNCTIONI	NG
		OBSERVED	REPORTED NOT SEEN	NOT AVAILABLE	YES	NO	DON'T KNOW
29	MASK HOLDER	1 → b	2 → b	³ ₃₀ ☐	1	2	8
30	MOUTH GAUGE	1 → b	2 → b	3 31 √	1	2	8
31	PATIENT MONITOR	1 → b	2 → b	3 32 ↓	1	2	8
32	STETOSCOPE (DUAL HEAD)	1 → b	2 → b	334	1	2	8
33	PATIENT TRANSFERT, ROLLER SYSTEM	1 → b	2 → b	3 34 ∢	1	2	8
34	GENERAL PURPOSE TROLLEY	1 → b	2 → b	3 35 √	1	2	8
35	HYGROMETER, HUMIDITY AND TEMPERATURE	1 → b	2 → b	3 36 ↓	1	2	8
36	NEWBORN GENERAL CARE TABLE	1 → b	2 → b	3 37	1	2	8
37	ABDUCTION PILOW	1 → b	2 → b	3 384	1	2	8
38	OPERATING TABLE HEAD SUPPOR	T 1	2	3			
39	PATIENT POSITIONER BAG (SMALL, MEDIUM & LARGE)	1 → b	2 → b	3 40	1	2	8
40	PROTECTIVE APRON (SMALL, MEDIUM AND LARGE)	1 → b	2 → b	3 7	1	2	8
41	GEN.SURG-SUTURE SET	1 → b	2 → b	3 42 √	1	2	8
42	GEN.SURG- ABDOMINAL SET	1 → b	2 → b	3 43 √	1	2	8
43	GEN.SURG- BASIC SURGER SET	1 → b	2 → b	3 44	1	2	8
44	GEN.SURG- LAPAROTOMY SET	1 → b	2 → b	3 45	1	2	8
45	GEN.SURG- SMALL DISSECTION SE	T 1 → b	2 → b	3 46	1	2	8
46	GEN.SURG-MINOR SURGICAL SET	1 → b	2 → b	3 47	1	2	8
47	GEN.SURG- SUPRAPUBIC PUNCTURE SET	1 → b	2 → b	3 48 _]	1	2	8
48	GEN.SURG- CIRCUMCISION SET	1 → b	2 → b	3 49 ∢	1	2	8
49	GYN/ OBS- IUD SET	1 → b	2 → b	3 51 ↓	1	2	8
51	GYN/ OBS- DILATATION & CURETTAGE (D&C) SET	1 → b	2 → b	3 52 ↓	1	2	8
52	GYN/ OBS- MANUAL VACUUM ASPIRATION SET	1 → b	2 → b	3 53 √	1	2	8
53	GYN/ OBS- OBSTETRIC FORCEPS	1 → b	2 → b	3 54	1	2	8
54	GYN/ OBS- CAESAREAN SECTION SET	1 → b	2 → b	3 55	1	2	8
55	GYN/ OBS- ABDOMINAL HYSTERCT	ON1 → b	2 → b	3 56	1	2	8
56	GYN/ OBS- VAGINAL HYSTERCTOMY SET	1 → b	2 → b	3 57 ∢	1	2	8
57	GYN/ OBS- GYNAECOLOGY EXAMINATION SET (EUA)	1 → b	2 → b	3 58 ∢]	1	2	8
58	GYN/ OBS- CERVICAL BIOPSY SET	1 → b	2 → b	3 59 √	1	2	8
59	BOUGINAGE SET	1 → b	2 → b	3 60 ~]	1	2	8
60	THORACIC SET	1 → b	2 → b	3 61 ↓	1	2	8
61	CRANEOTOMY SET	1 → b	2 → b	3 2907	1	2	8

RECOVERY AREA EQUIPMENTS

2907	Please tell me if the		(A) AVAILABLE			(B) FUNCTIONING	
	following equipment are available at this site today and is functioning. I would like to see them	OBSERVED	REPORTED NOT SEEN	NOT AVAILABLE	YES	NO	DON'T KNOW
01	VACUUM ASPIRATOR	1 → b	2 → b	3 02 ◀	1	2	8
02	OXYGEN FLOW METER	1 → b	2 → b	3 03 ↓	1	2	8
03	OXYGEN CYLINDER (1 PER BED)	1 → b	2 → b	3 04 √	1	2	8
04	PATIENT TRANSFERT (ROLLER SYSTEM)	1 → b	2 → b	3 05 ↓	1	2	8
05	DRESSING TROLLEY (TWO TRAYS)	1 → b	2 → b	3 06 ↓	1	2	8
06	BED WITH MATTRESS	1 → b	2 → b	3 07 ↓	1	2	8
07	STOOL	1 → b	2 → b	3 8 ↓	1	2	8
08	BED SCREEN (3 SECTIONS, MOBILE)	1 → b	2 → b	3 09	1	2	8
09	PEDAL BIN	1 → b	2 → b	3 10 ∢	1	2	8
10	OXYGEN TROLLEY	1 → b	2 → b	3 11 -	1	2	8
11	VENTILATOR	1 → b	2 → b	3 12 ←	1	2	8
12	RESUSCITATOR (HAND OPERATED)	1 → b	2 → b	3 13 ↓	1	2	8
13	MOBILE EXAMINATION LIGHT	1 → b	2 → b	3 14 	1	2	8
14	STETOSCOPE (DUAL HEAD)	1 → b	2 → b	3 ¬	1	2	8

	29A. ADO	LESCI	ENT HE	ALTH SE	RVICES			
NO.	QUESTIO	NS		CODING	CLASSIFICATION		GO	то
2901A	Does this facility offer adolescent	health ser	vices?	YES NO		1 2	-	Next section
	ASK TO BE SHOWN THE LOC SERVICES ARE PROVIDED. ADOLESCENT HEALTH SERV INTRODUCE YOURSELF, EXF PURPOSE OF THE SURVEY	FIND THE /ICES IN T PLAIN THE	PERSON N HE FACILITE	IOST KNOWLEI TY.	DGEABLE ABOUT	H		
2902A	Do you have the national guidelin to adolescents available in this fac IF AVAILABLE, ASK TO SEE	ility today?	,		RVED ORTED NOT SEEN	1 2 3		
2903A	Have you or any providers of adol services received any training on of adolescent health services in the	the provisi	on	YES NO		1 2		
	29B. PC	ST AE	BORTIC	N CARE (PAC)			
2901B	Does this facility offer post-aborti IF YES PROBE OUTPATIENT, BOTH			YES, OUTF YES, INPAT YES, BOTH NO	TIENT I OUT AND INPATIE	1 2 N3 4	→	Next section
	ASK TO BE SHOWN THE LOC SERVICES ARE PROVIDED. OR PROVIDED BY BY DIFFER GO TO THE OUTPATIENT PA ABOUT PAC SERVICES, INTE	IF THE SE RENT SER C SERVIC RODUCE Y	RVICES AF VICE PRO\ E AREA. FI OURSELF,	RE PROVIDED B VIDERS AND IN ND THE PERSC	OTH IN AND OUTPA DIFFERENT SITES, IN MOST KNOWLED	ATIE		=
2902B	Have you or any provider (s) of Poreceived any training in post abort years			YES NO		1 2		
2903B	Now I want to ask about guidelines,		(Δ) Δ\/Δ!! (ARI F			<u> </u>	
	job aids, and patient service registers. FOR EACH DOCUMENT AVAILABLE ASK: May I see it?	OBSERVED	(A) AVAILA REPORTED NOT SEEN	NOT AVAILABLE				
01	Are there any post abortion care guidelines in this service area?	1	2	3 02 ↓				
02	Any check-lists and/or job-aids for post abortion care?	1	2	3 03 ↓				
03	Is there a register for PAC services?	1	2 2907B →	3 2907B◀				

2904B	RECORD THE NUMBER OF PAGE RECEIVED SERVICES DURING				AC PATIENT	S		
2905B	NUMBER OF MONTHS INCLUD	ED IN THE	ABOVE STA	ATISTIC M	ONTHS OF D	ATA		
2906B	How many of the PAC procedure due to incomplete abortion in the	II A	AC DUE TO NCOMPLETE BORTION ON'T KNOW		8			
2907B	Is the post abortion care in the san deliveries	ne service a	area as	YES, ALWA YES, SOME NO			1 2 3	
2908B	Now I would like to ask about e For each item that I ask about, please show me the item and v TO COUNT AS PRESENT ITE OR IMMEDIATE PROXIMITY S BE REASONABLY BE EXPEC	when releva M MUST E SUCH THA	ant, tell me if i BE IN THE SE T A PROVID	t is functioning RVICE AREA I			1	
	Please tell me if the		(A) AVAILAE	SLE	(E	B) FUNCTION	ING	
	following equipment are available at this site today and is functioning. I would like to see them	OBSERVED	REPORTED NOT SEEN	NOT AVAILABLE	YES	NO	DON'T KNOW	
01	Vacuum aspirator	1 → b	2 → b	3 ₀₂ √	1	2	8	
02	D&C Kit	1 → b	2 → b	³ →	1	2	8	
03	Speculum	1 → b	2 → b	3 ¬ 04 √	1	2	8	
04	Antiseptic for washing vagina and cervix (e.g., chlorhexidine)	1 → b	2 → b	3 05 √				
05	Sterile gloves	1 → b		3 ¬ t section ◀				
	29C. MATER	NITY Y	WAITING	HOME S	SERVI	CES		
NO.	QUESTIO	NS		CODING	CLASSIF	ICATION	GO TO	
2901C	Does this facility have a maternity waiting home or room?			YES, A ROO YES, A FRE NO	E STAND	NG STRU	2	t section
2902C	Who is financing this MWH?			THE GOVE FAITH-BAS NGO OTHE INDIVIDUAL COMMUNIT THE CUSTO	ED ORG R THAN F LS (SELF N	AITH-BASI MOTIVATE	_	
2903C	OBSERVE THE MAIN MATERIA WAITING HOME FLOOR	L OF THE		NATURAL (RUDIMENT FINISHED (CEMENT, E	ARY (WOO VINYLE, P	OD PLANK OLISHED V	2	

2904C	Is there a toilet or latrine available for women staying at the maternity waiting home?	YES1 NO2	→ 2906C
2905C	Is the toilet or latrine used by anyone other than the women staying at the waiting home (by the staff or family members visiting them)?	YES	
2906C	Is there a bathroom available for women staying at the maternity waiting home?	YES1 NO2	→ Next sectio
2907C	Is the bathroom used by anyone other than the women staying at the waiting home (by the staff or family members visiting them)?	YES	

SECTION 30: GENERAL FACILITY LEVEL CLEANLINESS

3000	ASSESS GENERAL CLEANLINESS / CONDITIONS OF FACILITY		YES	NO
01	FLOOR: SWEPT, NO OBVIOUS DIRT OR WASTE		1	2
02	COUNTERS/TABLES/CHAIRS: WIPED CLEAN- NO OBVIOUS DUST OR WASTE		1	2
03	NEEDLES, SHARPS OUTSIDE SHARPS BOX		1	2
04	SHARPS BOX OVERFLOWING OR TORN/PIERCED		1	2
05	BANDAGES/INFECTIOUS WASTE LYING UNCOVERED		1	2
06	WALLS: SIGNIFICANT DAMAGE		1	2
07	DOORS: SIGNIFICANT DAMAGE		1	2
08	CEILING: WATER STAINS OR DAMAGE		1	2
	INTERVIEW END TIME			
	THANK YOUR RESPONDENT AND MOVE TO YOUR NEXT DATA CURRENT LOCATION.	COLLECTION POINT IF DIFFERENT FROM	И	

INTERVIEWER'S OBSERVATIONS

TO BE FILLED IN AFTER COMPLETING INTERVIEW

COMMENTS ABOUT RESPOND	ENT:
COMMENTS ON SPECIFIC QUE	STIONS:
ANY OTHER COMMENTS:	
	SUPERVISOR'S OBSERVATIONS
NAME OF THE SUPERVISOR:	DATE:

2021 ETHIOPIA SERVICE PROVISION ASSESSMENT SURVEY

HEALTH WORKER INTERVIEW

Facil	ity Number:		
Prov	ider SERIAL Number:	[FROM STAFF LI	STING FORM]
Prov	ider Sex: (1=MALE; 2=FEMALE)		
Prov	ider Status: (1=Assigned; 2=Seconded)		
Inter	viewer Code:		
Num	ber of ANC Observations Associated with	Provider	
Num	ber of FP Observations Associated with F	rovider	
Num	ber of Sick Child Observations Associate	d with Provider	
PRE	CATE IF PROVIDER WAS VIOUSLY INTERVIEWED IN THER FACILITY.	YES, PREVIOUSLY INT	ERVIEWED 1
FACI	S, RECORD NAME AND LITY NUMBER WHERE HE WAS INTERVIEWED	NAME & NUMBER OF FACILITY NO, NOT PREVIO	DUSLY INTERVIEWED 2
READ	THE FOLLOWING CONSENT FORM		
	day! My name is We l conducting a survey of health facilities to assist		HEALTH INSTITUTE (EPHI) in collaboration with the alth services in ETHIOPIA.
Now I	will read a statement explaining the study.		
	acility was selected to participate in this study. We will training you have received.	oe asking you several questions about the types	of services that you personally provide, as well as questions
The in	formation you provide us may be used by EHNRI, othe	r organizations or researchers, for planning serv	ice improvements or further studies of services.
	r your name nor that of any other health worker respore that any of the respondents may be identified later. S		n the dataset or in any report; however, there is a small information we collect is accurate.
Data Datas	ay refuse to answer any question or choose to stop the collection will take place (August – December, 20 ets from this study will only be available for legitinave any question regarding the survey please or	021), data will be released on July 2022 mate research purposes	ill collaborate with the study.
Fikres	selassie Getachew, CO Principle Investigator, EF	PHI, Addis Ababa, Ethiopia, Cell No. 09132	10444
Do you	u have any questions about the study? Do I have your	agreement to proceed?	
			2 0 1
	ewer's signature	<u> </u>	MONTH YEAR
SIGNA	TURE OF INTERVIEWER INDICATES INFORMED C	ONSENT WAS PROVIDED.	
101	May I begin the interview now?		YES
101A	How old were you at your last birthday?		AGE IN COMPLETED YEARS

1. EDUCATION AND EXPERIENCE

102	I would like to ask you some questions about your educational background. How many years of education have you completed in total, starting from your primary, secondary and further education?	YEARS
103	What is your current occupational category or qualification? For example, are you a public health nurse, a general practitioner, or general surgeon?	PROVIDER CATEGORY
	MD SPECIALIST: GENERAL SURGEON. 02 SPECIALIZ MD SPECIALIST: OBSTETRICIAN AND GYNAECOLOGIST. 04 INTEGRAT MD SPECIALIST: INTERNIST. 05 MSc IN ME MD SPECIALIST: PEDIATRICIAN. 06 LABORATO MD PSYCHIATRIST 07 LABORATO OTHER MD SPECIALIST, INCLUDING SERVICE SPECIALISTS 09 MICROBIO HEALTH OFFICER. 10 BIO-MEDIC NURSE (DIPLOMA). 12 HEALTH E. NURSE (BSc). 14 HEALTH E. PUBLIC HEALTH NURSE. 15 OTHER C.	\$ (DIPLOMA)
104	What year did you graduate (or complete) with this qualification? IF NO TECHNICAL QUALIFICATION (Q103=95), ASK: What year did you complete any basic training for your current	YEAR
	occupational category?	
105	In what year did you start working in this facility?	YEAR
106	Have you received any dose of Hepatitis B vaccine? IF YES, ASK: How many doses have you received so far?	YES, 1 DOSE
107	Did you receive any dose of the Hepatities B vaccine as part of your services in this facility?	YES
108	Are you a manager or in-charge for any clinical services?	YES

2. GENERAL TRAINING / MALARIA / NON-COMMUNICABLE DISEASES

200	I will like to ask you a few questions about in-service training you have received related to your work. In-service training refers to training you have received related to your work since you started working. I will start with some general topics. Note that the training topics I will mention may have been covered as stand alone trainings, or they may have been covered under another training topic.			
	Have you received any in-service training, training updates or refresher training in any of the following topics [READ TOPIC]	YES,	YES,	NO
	IF YES, ASK: Was the <i>training, training update or refresher training</i> within the past 24 months or more than 24 months ago?	WITHIN PAST 24 MONTHS	OVER 24 MONTHS AGO	IN-SERVICE TRAINING OR UPDATES
01	Standard precautions, including hand hygiene, cleaning and disinfection, waste management, needle stick and sharp injury prevention?	1	2	3
02	Any specific training related to injection safety practices or safe injection practices?	1	2	3
03	Health Management Information Systems (HMIS) or reporting requirements for any service?	1	2	3
04	Confidentiality and rights to non-discrimination practices for people living with HIV/AIDS	1	2	3
04A	COVID-19 related training	1	2	3
201	CHECK Q103 FOR PROVIDER OCCUPATIONAL CATEGORY / QUALIFICATION CODE 24, 25, 26, 27 OR 28 (i.e., LABORATORY-RELATED) CIRCLED			→ 700
	CODE 01, 02, 04, 05, 06, 07, 09, 10, 12, 14, 15, 16, 17, 18, 21, 42,43,44 or 95 (I.E., LIKELY CLINICAL SERVICE PROVIDER) CIRCLED			

trainings you may have received related to that service. Please remember we are talking about services you provide in your current position in this facility. The training topics I will mention may have been covered as a stand-alone training, or covered as part of another training topic.

YOUTH FRIENDLY SERVICE

202	In your current position, and as a part of your work for this facility, do you personally provide any services that are designed to be youth or adolescent friendly? i.e., designed with the specific aim to encourage youth or adolescent utilization?	YES. 1 NO. 2	
203	Have you received any in-service training, training updates or refresher training on topics specific to youth or adolescent friendly services?	YES, WITHIN PAST 24 MONTHS	
	IF YES: Was the training, training update or refresher training within the past 24 months or more than 24 months ago?		

MALARIA

204	In your current position, and as a part of your work for this facility, do you personally diagnose and/or treat malaria?	YES			
205	Have you received any in-service training, training updates or refresher trainings on topics related to diagnosis and/or treatment of malaria?	YES			→ 207
206*	Have you received any <i>in-service training, training updates or refresher trainings</i> in any of the following topics [READ TOPIC]: IF YES: Was the training, training update or refresher training within the past 24 months or more than 24 months ago?	YES, WITHIN PAST 24 MONTHS	YES, OVER 24 MONTHS AGO	NO, IN-SERVICE TRAINING OR UPDATES	
01	DIAGNOSING MALARIA IN ADULTS	1	2	3	
02	DIAGNOSING MALARIA IN CHILDREN	1	2	3	
03	HOW TO PERFORM MALARIA RAPID DIAGNOSTIC TEST	1	2	3	
04	CASE MANAGEMENT / TREATMENT OF MALARIA IN ADULTS	1	2	3	
05	CASE MANAGEMENT / TREATMENT OF MALARIA DURING PREGNANCY	1	2	3	
06	INTERMITTENT PREVENTIVE TREATMENT OF MALARIA IN PREGNANCY	1	2	3	
07	CASE MANAGEMENT / TREATMENT OF MALARIA IN CHILDREN	1	2	3	
08	HOW TO PERFORM MALARIA MICROSCOPY	1	2	3	

•	DIABETES	•	
207	In your current position, and as a part of your work for this facility, do you personally diagnose and/or manage diabetes ?	YES	
208	Have you received any <i>in-service training, training updates or refresher training</i> on topics specific to the diagnosis and/or management of diabetes? IF YES: Was the training, training update or refresher training within the past 24 months or more than 24 months ago?	YES, WITHIN PAST 24 MONTHS	

CARDIO-VASCULAR DISEASES

209	In your current position, and as a part of your work for this facility, do you personally diagnose and/or manage cardio-vascular diseases such as hypertension?	YES	
210	Have you received any <i>in-service training, training updates or refresher training</i> on the diagnosis and/or management of cardio-vascular diseases? IF YES: Was the training, training update or refresher training within the past 24 months or more than 24 months ago?	YES, WITHIN PAST 24 MONTHS	

CHRONIC RESPIRATORY DISEASES

211	In your current position, and as a part of your work for this facility, do you personally diagnose and/or manage chronic respiratory conditions such as chronic obstructive pulmonary disease (COPD)?	YES	
212	Have you received any <i>in-service training, training updates or refresher training</i> on the diagnosis and/or management of chronic respiratory diseases?	YES, WITHIN PAST 24 MONTHS 1 YES, OVER 24 MONTHS AGO 2 NO TRAINING OR UPDATES 3	
	IF YES: Was the training, training update or refresher training within the past 24 months or more than 24 months ago?		

3. CHILD HEALTH SERVICES

300	In your current position, and as a part of your work for this facility, do you personally provide any child vaccination services?	YES			
301	In your current position, and as a part of your work for this facility, do you personally provide any child growth monitoring services?	YES			
302	In your current position, and as a part of your work for this facility, do you personally provide any child curative care services?	YES			
303	Have you received any <i>in-service training, training updates or refresher training</i> on topics related to child health or childhood illnesses?	YES			→ 400
304*	Have you received any <i>in-service training or training updates</i> in any of the following topics [READ TOPIC] IF YES: Was the training, training update or refresher training within the past 24 months or more than 24 months ago?		YES, WITHIN PAST 24 MONTHS	YES, OVER 24 MONTHS AGO	NO IN-SERVICE TRAINING OR UPDATES
01	EPI OR COLD CHAIN MONITORING		1	2	3
02	INTEGRATED MANAGEMENT OF CHILDHOOD ILLNESSES		1	2	3
03	DIAGNOSIS OF MALARIA IN CHILDREN		1	2	3
04	HOW TO PERFORM MALARIA RAPID DIAGNOSTIC TEST		1	2	3
05	CASE MANAGEMENT / TREATMENT OF MALARIA IN CHILDREN		1	2	3
06	DIAGNOSIS AND/OR TREATMENT OF ACUTE RESPIRATORY INFECTIONS		1	2	3
07	DIAGNOSIS AND/OR TREATMENT OF DIARRHEA		1	2	3
08	MICRONUTRIENT DEFICIENCIES AND/OR NUTRITIONAL ASSESSMENT		1	2	3
09	BREASTFEEDING		1	2	3
10	COMPLIMENTARY FEEDING IN INFANTS		1	2	3
11	PEDIATRIC HIV/AIDS		1	2	3
12	PEDIATRIC ART		1	2	3
13	OTHER TRAINING ON CHILD HEALTH (SPECIFY)		1	2	3
14	MALARIA PREVENTION IN CHILDREN, INCLUDING BCC ON USE OF ITNS, AVOIDING MOSC	QUITO BITES, ETC	1	2	3

4. FAMILY PLANNING SERVICES

400	In your current position, and as a part of your work for this facility, do you personally provide any family planning services?	YES. 1 NO. 2		
401	Have you received any <i>in-service training, training updates or refresher training</i> on topics related to family planning?	YES		
403	Have you received any in-service training, training updates or refresher training in any of the following topics [READ TOPIC] IF YES: Was the training, training update or refresher training within the past 24 months or more than 24 months ago?	YES, WITHIN PAST 24 MONTHS	YES, OVER 24 MONTHS AGO	NO IN-SERVICE TRAINING OR UPDATES
01	GENERAL COUNSELING FOR FAMILY PLANNING	1	2	3
02	IUCD INSERTION AND/OR REMOVAL	1	2	3
03	IMPLANT INSERTION AND/OR REMOVAL	1	2	3
04	PERFORMING VASECTOMY	1	2	3
05	PERFORMING TUBAL LIGATION	1	2	3
06	CLINICAL MANAGEMENT OF FP METHODS, INCLUDING MANAGING SIDE EFFECTS	1	2	3
07	FAMILY PLANNING FOR HIV POSITIVE WOMEN	1	2	3
08	POST-PARTUM FAMILY PLANNING	1	2	3
09	OTHER TRAINING ON FAMILY PLANNING (SPECIFY)	 1	2	3

5. MATERNAL HEALTH SERVICES

ANC - PNC - PMTCT

500	In your current position, and as a part of your work for this facility, do you personally provide any antenatal care or postnatal care services? IF YES, PROBE AND INDICATE WHICH SERVICES ARE PROVIDED	YES, ANTENATAL. 1 YES, POSTNATAL. 2 YES, BOTH. 3 NO, NEITHER. 4			
501	Have you received any <i>in-service training, training updates or refresher training</i> on topics related to antenatal care or postnatal care?	YES			→ 503
502*	Have you received any <i>in-service training, training updates or refresher training</i> in any of the following topics [READ TOPIC] IF YES: Was the training, training update or refresher training within the past 24 months or more than 24 months ago?		YES, WITHIN PAST 24 MONTHS	YES, OVER 24 MONTHS AGO	NO IN-SERVICE TRAINING OR UPDATES
01	ANC screening (e.g., blood pressure, urine glucose and protein)?		1	2	3
02	Counseling for ANC (e.g., nutrition, FP and newborn care)?		1	2	3
03	Complications of pregnancy and their management?		1	2	3
04	Nutritional assessment of the pregnant woman, such as Body Mass Index calculation and Mid-Upper Arm circumference measurement?	1 2		2	3
05	Intermittent preventive treatment of malaria during pregnancy	1 2		2	3
06	Integrated MNCH/PMTMCT		1	2	3
07	Comprehensive Abortion Care (CAC)		1	2	3
503	In your current position, and as a part of your work for this facility, do you <i>personally</i> provide any services that are specifically geared toward preventing mother-to-child transmission of HIV? IF YES, ASK: Which specific services do you provide? INDICATE WHICH OF THE LISTED SERVICES ARE PROVIDED AND PROBE: Anything else?	PREVENTIVE COUNSELING A HIV TEST COUNSELING B CONDUCT HIV TEST C PROVIDE ARV TO MOTHER D PROVIDE ARV TO INFANT E NOT PROVIDING PMTCT SERVICES. Y			
504	Have you received any <i>in-service training, training updates or refresher training</i> on topics related to maternal and/or newborn health and HIV/AIDS?	YES			→506
505	Have you received any <i>in-service training, training updates or refresher training</i> in any of the following topics [READ TOPIC] IF YES: Was the training, training update or refresher training within the past 24 months or more than 24 months ago?	YES, YES, WITHIN OVER PAST 24 MONTHS AGO		NO IN-SERVICE TRAINING OR UPDATES	
01	Prevention of mother-to-child transmission (PMTCT) of HIV?		1	2	3
02	Newborn nutrition counseling of mother with HIV?		1	2	3
03	Infant and young child feeding		1	2	3
04	Modified obstetric practices as relates to HIV (e.g., not rupturing membranes)?		1	2	3
05	Antiretroviral prophylactic treatment for prevention of mother to child transmission of HIV?		1	2	3

DELIVERY SERVICES

506	In your current position, and as a part of your work for this facility, do you personally provide <u>delivery services</u> ? By that I mean conducting the actual delivery of newborns?				→ 509
507	During the past 6 months, approximately how many deliveries have you conducted as the main provider (include deliveries conducted for private practice and for facility)?	TOTAL DELIVERIES			
508	When was the last time you used a partograph?	NEVER			
509	Have you received any <i>in-service training, training updates or refresher training</i> on topics related to delivery care?	YES			→ 511
510	Have you received any in-service training, training updates or refresher training in any of the following topics [READ TOPIC]		YES, WITHIN PAST	YES, OVER 24 MONTHS	NO IN-SERVICE TRAINING OR
ļ	IF YES: Was the training, training update or refresher training within the past 24 months or more than 24 months ago?		24 MONTHS	AGO	UPDATES
01	Integrated Management of Pregnancy and Childbirth (IMPAC)?		1	2	3
02	Comprehensive Emergency Obstetric Care (CEmOC)/BEmOC?		1	2	3
03	Routine care for labor and normal vaginal delivery?	Routine care for labor and normal vaginal delivery?		2	3
04	Active Management of Third Stage of Labor (AMTSL)?		1	2	3
05	Emergency obstetric care (EmOC)/Life saving skills (LSS) - in general?		1	2	3
06	Post abortion care?		1	2	3
07	Special delivery care practices for preventing mother-to-child transmission of HIV?		1	2	3

NEWBORN CARE SERVICES

511	In your current position, and as a part of your work for this facility, do you personally provide care for the newborn? NO				
512	Have you received any <i>in-service training, training updates or refresher training</i> on topics related to newborn care? YES			→ 600	
513*	Have you received any <i>in-service training, training updates or refresher training</i> in any of the following topics [READ TOPIC] IF YES: Was the training, training update or refresher training within the past 24 months or more than 24 months ago?		YES, WITHIN PAST 24 MONTHS	YES, OVER 24 MONTHS AGO	NO IN-SERVICE TRAINING OR UPDATES
01	Neonatal resuscitation using bag and mask		1	2	3
02	Early and exclusive breastfeeding		1	2	3
03	Newborn infection management (including injectable antibiotics)		1	2	3
04	Thermal care (including immediate drying and skin-to-skin care)		1	2	3
05	Sterile cord cutting and appropriate cord care		1	2	3
06	Kangaroo Mother Care (KMC) for low birth weight babies		1	2	3
07	Helping Baby Breath (HBB)		1	2	3

6. SEXUALLY TRANSMITTED INFECTIONS - TB - HIV/AIDS

SEXUALLY TRANSMITTED INFECTIONS

600	In your current position, and as part of your work for this facility, do you personally provide any STI services?	YES			
601	Have you received any <i>in-service training, training updates or refresher training</i> on topics related to STI services?	YES. 1 NO. 2			→ 603
602	Have you received any <i>in-service training, training updates or refresher training</i> in any of the following topics [READ TOPIC]		YES,	YES,	NO
	IF YES: Was the training, training update or refresher training within the past 24 months or more than 24 months ago?		WITHIN PAST 24 MONTHS	OVER 24 MONTHS AGO	IN-SERVICE TRAINING OR UPDATES
01	Diagnosing and treating sexually transmitted infections (STIs)		1	2	3
02	The syndromic management for STIs		1	2	3
03	Drug resistance to STI treatment medications		1	2	3

TUBERCULOSIS

603*	Now I will ask if you provide certain TB-related services. For each service, regardless of whether you currently provide it, I will also ask if you have received related in-service training, training updates or refresher training	,	Do you provide [READ SERVICE]?		Have you received training or training update on [SERVICE]? IF YES, within 24 months or over?		
			(a)		(b)		
	READ THE QUESTIONS FROM COLUMNS A AND B			YES, WITHIN		NO	
		YES	NO	24 MONTHS	24 MONTHS	TRAINING	
01	Diagnosis of tuberculosis based on sputum tests using AFB Smear Microscopy	1	2	1	2	3	
02	Diagnosis of tuberculosis based on clinical symptoms or TB Diagnostic Algorithm	1	2	1	2	3	
03	Treatment prescription for tuberculosis	1	2	1	2	3	
04	Treatment follow-up services for tuberculosis	1	2	1	2	3	
05	Direct Observation Treatment Short-course (DOTS) strategy	1	2	1	2	3	
06	Management of TB - HIV co-infection	1	2	1	2	3	
07	Management of MDR-TB or identification and referral of MDR-TB suspects	1	2	1	2	3	
08	Management of TB in Children	1	2	1	2	3	
09	Community-based DOTS	1	2	1	2	3	
10	TB infection control	1	2	1	2	3	

HIV/AIDS SERVICES

604	Now I will ask if you provide certain HIV-related services. For each service, regardless of whether you currently provide it, I will also ask if you have received related in-service training, training updates or refresher training.	Do you provide [READ SERVICE]?		Have you received training or training update on [SERVICE]? IF YES, within 24 months or over		
		(a)			(b)	
	READ THE QUESTIONS FROM COLUMNS A AND B	YES	NO	YES, WITHIN 24 MONTHS	YES, OVER 24 MONTHS	NO TRAINING
01	Provide counseling related to HIV testing	1	2	1	2	3
02	Conduct the HIV test	1	2	1	2	3
03	Provide any services related to PMTCT	1	2	1	2	3
04	Provide any palliative care services	1	2	1	2	3
05	Provide any ART services, including prescription, counseling, or follow-up	1	2	1	2	3
06	Provide any preventive treatment for opportunistic infections (OIs) such as TB and pneumonia	1	2	1	2	3
07	Provide pediatric AIDS care	1	2	1	2	3
08	Provide HIV/AIDS home-based care	1	2	1	2	3
09	Provide post-exposure prophylaxis (PEP) services	1	2	1	2	3

MENTAL ,NEUROLOGICAL AND SUBSTANCE USE DISORDERS

605	Now I will ask if you provide certain mental, neurological, and substance use disorders-related services. For each service, regardless of whether you currently provide it, I will also ask if you have received related in-service training, training updates or refresher training.		Have you received training or training update on [SERVICE]? IF YES, within 24 months or over?			
		(a)		(b)		
	READ THE QUESTIONS FROM COLUMNS A AND B		YES, WITHIN	YES, OVER	NO	
		YES NO	24 MONTHS	24 MONTHS	TRAINING	
01	Provide health education on promotion of mental health and prevention of mental nerological and substance use problems and substance use disorders	1 2	1	2	3	
02	Provide a referral to suspected case, follow up and support to peoples with mental neurological and substance use problems	1 2	1	2	3	

7. DIAGNOSTIC SERVICES

700	In your current position, and as a part of your work for this facility, do you personally conduct laboratory tests? CIRCLE 'NO' IF THE PROVIDER ONLY COLLECTS SPECIMENS.		YES		→ 800	
701	Please tell me if you personally conduct any of the following tests as part of your work in this facility		YES		NO	
01	Microscopic examining of sputum for diagnosing tuberculosis		1		2	
02	HIV rapid testing		1		2	
03	Any other HIV test, such as PCR, ELISA, or Western Blot		1		2	
04	Hematology testing, such as anemia testing		1		2	
05	CD4 testing		1			
06	Malaria microscopy		1		2	
07	Malaria rapid diagnostic test (mRDT)		1		2	
702	Have you received any <i>in-service training, training updates or refresher training</i> on topics related to the different diagnostic tests you conduct?		1		→ 800	
703	Have you received any <i>in-service training, training updates or refresher training</i> in an topics [READ TOPIC] IF YES: Was the training, training update or refresher training within the past 24 months or		YES, WITHIN PAST	YES, OVER 24 MONTHS	NO IN-SERVICE TRAINING OR	
	than 24 months ago?		24 MONTHS	AGO	UPDATES	
01	Microscopic examination of sputum for diagnosing tuberculosis		1	2	3	
02	HIV testing		1	2	3	
03	CD4 testing		1	2	3	
04	Blood screening for HIV prior to transfusion?		1	2	3	
05	Blood screening for Hepatitis B prior to transfusion?		1	2	3	
06	Tests for monitoring ART such as TLC and serum creatinine.	Tests for monitoring ART such as TLC and serum creatinine.		2	3	
07	Malaria microscopy		1	2	3	
08	Malaria rapid diagnostic test (mRDT)		1	2	3	

8. WORKING CONDITIONS IN FACILITY

800	Now I want to ask you a few more questions about your work in this facility.	
	In an average week, how many hours do you work in this facility? IF WEEKS ARE NOT CONSISTENT, ASK THE RESPONDENT TO AVERAGE OUT HOW MANY HOURS PER MONTH AND THEN DIVIDE THIS BY 4.	AVERAGE HOURS PER WEEK WORKING IN THIS FACILITY
801	Now I would like to ask you some questions about supervision you have personally received. This supervision may have been from a supervisor either in this facility, or from outside the facility. Do you receive supervision or any technical support in your work? IF YES, ASK: When was the most recent time?	YES, IN THE PAST 3 MONTHS
802	How many times in the past six months has your work been supervised or did you receive any technical support?	NUMBER OF TIMES
803	The last time you were personally supervised, did your supervisor do any of the following:	YES NO DK
01	Check your records or reports?	CHECKED RECORD 1 2 8
02	Observe your work?	OBSERVED WORK 1 2 8
03	Provide any feedback (either positive or negative) on your performance?	FEEDBACK 1 2 8 05 4 05 4
04	Give you verbal or written feedback that you were doing your work well?	VERBAL PRAISE 1 2 8
05	Provide updates on administrative or technical issues related to your work?	PROVIDED UPDATES 1 2 8
06	Discuss problems you have encountered?	DISCUSSED PROBLEMS 1 2 8
07	Receive solution for problems reported.	RECEIVED SOLUTIONS 1 2 8
804	Do you have a written job description of your current job or position in this facility? IF YES, ASK: May I see it?	YES, OBSERVED 1 YES, REPORTED, NOT SEEN 2 NO 3
805	Are there any opportunities for promotion in your current job?	YES
806	Which type(s) of salary supplement do you receive, if any? PROBE: Anything else?	MONTHLY OR DAILY SALARY A SUPPLEMENT
807	In your current position, what non-monetary incentives have you received for the work you do, if any?	TIME OFF / VACATIONS A UNIFORMS, BACKPACKS, CAPS, etc. B DISCOUNT MEDICINES, FREE TICKETS C FOR CARE, VOUCHERS, etc. C TRAINING. D FOOD RATION / MEALS. E
	PROBE: Anything else?	SUBSIDIZED HOUSING
		NONE

808*	Among the various things related to your working	MORE SUPPORT FROM
	situation that you would like to see improved, can	SUPERVISOR A
	you tell me the three that you think would most	MORE KNOWLEDGE / UPDATES
	improve your ability to provide good quality of care	TRAININGB
	services? Please rank them in order of importance,	MORE SUPPLIES/STOCK
	with 1 being the most important.	BETTER QUALITY EQUIPMENT/
		SUPPLIES D RANKING
	ENTER LETTER CORRESPONDING WITH THE	LESS WORKLOAD
	1ST MENTIONED INTO THE 1ST BOX, AND REPEAT	(i.e. MORE STAFF) E
	WITH THE 2ND AND 3RD.	BETTER WORKING HOURS /
		FLEXIBLE TIMES F
	IF THE PROVIDER ONLY MENTIONS 1 OR 2 ITEMS	MORE INCENTIVES
	THEN PUT "Y" IN THE REMAINING BOX/ES. DO NOT LEAVE	(SALARY, PROMOTION,
	THEM EMPTY.THERE MUST BE 3 ENTRIES.	HOLIDAYS) G
		TRANSPORTATION FOR
		REFERRAL PATIENTS H
		PROVIDING ART
		PROVIDING PEP J
	DO NOT READ CHOICES TO YOUR RESPONDENT	INCREASED SECURITY K
		BETTER FACILITY
		INFRASTRUCTURE L
		MORE AUTONOMY
		/ INDEPENDENCE M
		EMOTIONAL SUPPORT FOR
		STAFF (COUNSELING /
		SOCIAL ACTIVITIES) N
		MONTHLY RISK ALLOWANCE O
		SUBSIDIZED HOUSINGP
		OTHER 1 (SPECIFY) V
		OTHER 2 (SPECIFY) W
		OTHER 3 (SPECIFY) X
		NO PROBLEM Y
808A*	Did you experience any delay in receiving your last salary?	YES
		NO 2

9. CLINICAL KNOWLEDGE

900*	CHECK Q103 FOR PROVIDER OCCUPATIONAL CATEGORY / QUALIF	CICATION	
	CODE 24, 25, 26, 27 OR 28 (i.e., LABORATORY-REL	ATED) CIRCLED	END
	CODE 01, 02, 04, 05, 06, 07, 09, 10, 12, 14, 15, 16, 17, 18, 21, 42,43,44 or 95 (I.E., LIKELY CLINICAL SERVICE PROVIDER)		
	READ TO PROVIDER: As a trained provider of clinical diagnosis and management of some common health of Government and the Federal Ministry of Health in plant to any of these questions, however, we will appreciate achieve its objective. Your input is very important. Plear remain completely confidential and will not be traced by the facility.	conditions in the country. Your responses will help the ining service delivery. You may chose to not respond your honest responses to help the Government ase be assured that any information you provide will	
901*	Do I have your permission to proceed?	YES	→END
902*	Please tell me, what signs, symptoms and other elements of history would you look for in a 40 year old client presenting with fever and cough that has lasted for quite some time? WAIT FOR SPONTANEOUS RESPONSES, THEN PROBE FOR ANY OTHER SIGNS OR SYMPTOMS	DURATION OF COUGH. A TYPE OF COUGH (PRODUCTIVE, DRY, ETC.). B PRESENCE OF BLOOD IN SPUTUM. C CHEST PAIN / DIFFICULTY BREATHING. D PRESENCE OF FEVER AND PATTERN. E PATTERN OF SWEATS (NIGHT). F HISTORY OF TB IN HOUSEHOLD. G HISTORY OF CONTACT WITH AN ADULT WITH PROLONGED COUGH IN THE HOUSEHOLD. H HIV TEST TAKENHIV SERO-STATUS. I WEIGHT LOSS. J APPETITE. K GENERAL HEALTH CONDITION (TIREDNESS/ FATIGUE). L OTHERS IN HOUSEHOLD WITH SAME TYPE OF COUGH. M HAS THIS HAPPENED BEFORE. N MEDICATION/TREATMENT HISTORY DRINKING/ALCOHOL CONSUMPTION. P SMOKING HISTORY. Q NORMAL DIET. R PROFESSION. S HIGH RISK SEXUAL BEHAVIOR. T CONSULT A SENIOR STAFF U OTHER X (SPECIFY) DON'T KNOW. Z	
903*	You found out that the patient has had productive cough for about a month, with blood in the sputum, and night sweats. He has lost weight and feels a little bit tired, eat less then usual. He hasn't been on any treatment. He's a manual laborer, stopped drinking alcohol two years ago, but smokes one packet of cigarette daily. His father had the same kind of cough What kind of examination would you do? WAIT FOR SPONTANEOUS RESPONSES, THEN PROBE FOR ANY OTHER ACTIONS	TAKE TEMPERATURE. A CHECK WEIGHT. B CHECK HEIGHT. C TAKE PULSE RATE. D TAKE RESPIRATORY RATE. E CHEST EXAMINATION (AUSCULTATION OR OTHER). F RETRACTION/ DECREASE MOVEMENT. G TAKE BLOOD PRESSURE. H REFER TO OTHER PROVIDER OR FACILITY. I CONSULT A SENIOR STAFF J OTHER: X (SPECIFY) DON'T KNOW. Z	

904*	Your examination reveals the following:	SPUTUM FOR AFB (TAKEN SPOT)	
	Temperature: 38 degrees celcius,	CHEST X-RAY B	
	Weight: 62 kgs,	ESR (ERYTHROCYTIC SEDIMENTATION RATE)	
	Height: 160 cm,	HAEMOGRAM / FULL BLOOD COUNTD	
	Pulse rate: 90 per minute,	HEMOGLOBIN E	
	Respiratory rate: 20 per minute,	HIV TEST F	
	Normal chest exam with normal movement of chest	BLOOD SUGAR TESTG	
		CONSULT A SENIOR STAFF	
	BP: 120/80.	OTHER:X	
		(SPECIFY)	
	Please tell me, what kind of tests would you	DON'T KNOWZ	
	administer?		
	WAIT FOR SPONTANEOUS RESPONSES, THEN PROBE FOR ANY OTHER TESTS		
905*	It will take time to get the results. What would be your	PTB (PULMONARY TB)	
	preliminary diagnosis?	PNEUMONIA	
		CHRONIC BRONCHITISC	
		CONSULT A SENIOR STAFF	
	WAIT FOR SPONTANEOUS RESPONSES, THEN	OTHER:X	
	PROBE FOR ANY OTHER DIAGNOSIS	(SPECIFY)	
		DON'T KNOW Z	
906*	What treatment would you administer	COMBINATION THERAPY:	
	or what would be your action plan?	4 DRUGS FOR 2 MONTHS AND	
		2 DRUGS FOR 6 MONTHS	
	WAIT FOR SPONTANEOUS RESPONSES, THEN	CRYSTALLINE PENICILLIN / X-PEN	
	PROBE FOR ANY OTHER TREATMENT	AMOXICILLIN	
		FOLLOW UP IN THE TB CLINIC	
	2 DRUGS MAY BE:	REFER TO ANOTHER PROVIDER OR FACILITY E	
		CONSULT A SENIOR STAFF	
	RIMACTIZID & RIMFAMPICIN,	OTHER: X	
	ETHAMBUTOL & PYRAZINAMIDE, AND	(SPECIFY)	
	ETHAMBUTOL & ISONIAZIDE	DON'T KNOW Z	
907*	What would be your recommendation as part of	ADHERENCE TO TREATMENTA	
	health education to this patient?	CONTACT TESTING	
		CONSULT A SENIOR STAFF	
		OTHER:X	
	WAIT FOR SPONTANEOUS RESPONSES, THEN	(SPECIFY)	
	PROBE FOR ANY OTHER RECOMMENDATIONS	DON'T KNOWZ	

040*	Disease tell and such at single assents.	DUDATION OF FEVED	
910*	Please tell me, what signs, symptoms and other	DURATION OF FEVERA	
	elements of history would you look for in a 4 years	PRESENCE OF FEVER AND PATTERNB	
	old boy presenting with fever that has been worsening over time?	SHIVERS OR SWEATS	
		HISTORY OF CONVULSIONS D	
		HISTORY OF VOMITING E	
		LOSS OF APPETITE / CHANGES IN EATING HABITS F	
		DIARRHEA G	
		COUGH	
		SEVERITY OF COUGH	
		TYPE OF COUGH (PRODUCTIVE/DRY) J	
		DIFFICULTY BREATHING	
	WAIT FOR SPONTANEOUS RESPONSES, THEN	TYPE OF MEDICATION GIVEN L	
	PROBE FOR ANY OTHER SIGNS OR SYMPTOMS	AMOUNT OF MEDICATION GIVEN	
	PROBE FOR ANY OTHER SIGNS OR STIMPTOMS		
		VACCINATION STATUS TO DATE	
		CONSULT A SENIOR STAFF	
		OTHER:X	
		(SPECIFY)	
		DON'T KNOW Z	
911*	You found out that the boy has had fever for one	TAKE TEMPERATURE A	
1	week, intermittent with shivers and sweat, eats less	TAKE WEIGHTB	
	than usual, vomits sometimes, and has mild dry cough.	TAKE PULSE RATE	
	He was given Panadol to control his fever, one dose two days ago,	TAKE RESPIRATORY RATE	
	one yesterday and one this morning; all his	CHECK HANDS (FOR PALMAR PALLOR)	
	, ,	· · · · · · · · · · · · · · · · · · ·	
	vaccinations are up to date. He has had no convulsions,	CHECK TONGUEF	
	no diarrhea and no difficulcty breathing.	CHECK EYES (IF SUNKEN)	
		CHECK EYES (IF PALE COLOR)	
	What kind of examination would you do?	RESPONSIVENESS/ GENERAL CONDITION I	
		CHECK SKIN CONDITION	
		CHECK FOR NECK STIFFNESS K	
		VERIFY IF FACE IS PUFFYL	
		CHECK FOR SWOLLING FEETM	
		DO ABDOMEN AND LIVER EXAM N	
		CONSULT A SENIOR STAFF	
		OTHER:X	
	WAIT FOR SPONTANEOUS RESPONSES, THEN	(SPECIFY)	
	PROBE FOR ANY OTHER ACTIONS	DON'T KNOW Z	
912*	Your examination reveals the following:	MICROSCOPY/BLOOD SLIDE FOR	
312	-	MALARIA PARASITE (BF)	
	Temperature: 37.2 degrees celcius	` '	
	Weight: 11 Kgs	RAPID MALARIA DIAGNOSTIC TEST B	
	Pulse rate: 95 per minute, normal respiratory rate	HEMOGLOBIN	
	Normal abdomen/liver exam, normal skin.	FULL BLOOD COUNT D	
		CONSULT A SENIOR STAFF E	
	No neck stiffness. The boy is awake but lethargic	OTHER:X	
	The nails beds are pale, the tonge is also pale.	(SPECIFY)	
	The eyes are not sunken but are pale;	DON'T KNOW Z	
	The face is not puffy and the feet are not swollen		
	Please tell me, what kind of tests would you		
	administer?		
	WAIT FOR SPONTANEOUS RESPONSES, THEN		
	PROBE FOR ANY OTHER TESTS		
913*	It will take some time to get the results.	MALARIA A	
	What would be your preliminary diagnosis?	ANEMIA B	
		MALARIA WITH ANEMIA C	
		SEVERE MALARIA D	
		CONSULT A SENIOR STAFF	
	WAIT FOR SPONTANEOUS RESPONSES, THEN	OTHER:X	
	PROBE FOR ANY OTHER DIAGNOSIS	(SPECIFY)	
		DON'T KNOW Z	
1			

What treatment would you administer or what would be your action plan? WAIT FOR SPONTANEOUS RESPONSES, THEN PROBE FOR ANY OTHER TREATMENT	ARTEMETHER/LUMEFANTRINE 6 DOSE REGIMEN, 2 TABLETS PER DOSE (COARTEM)
What would be your recommendation as part of health education to this patient? WAIT FOR SPONTANEOUS RESPONSES, THEN PROBE FOR ANY OTHER RECOMMENDATIONS	ADHERENCE TO TREATMENT
	or what would be your action plan? WAIT FOR SPONTANEOUS RESPONSES, THEN PROBE FOR ANY OTHER TREATMENT What would be your recommendation as part of health education to this patient? WAIT FOR SPONTANEOUS RESPONSES, THEN

920*	Please tell me what signs symptoms and other	OTHER SYMPTOMS A
920"	Please tell me, what signs, symptoms and other elements of history would you look for in a 26 years	AMOUNT OF BLEEDING
	old woman presenting with vaginal bleeding 24hrs	NUMBER OF PADS USED TO CONTAIN BLEEDING C
	after a spontaneous vaginal delivery in a	PARITY (HOW MANY BIRTHS SHE HAS HAD)
	health facility?	DURATION OF LABOR (FOR LAST DELIVERY)
	Health facility !	PLACENTA DELIVERY F
		USE OF LABOR AUGMENTATION
		MEDICINE DURING LAST DELIVERYG
		POST PARTUM HEMORRHAGE
		HISTORY OF PROLONGED MENSES / FIBROIDS I
		EXCESSIVE (AMNIOTIC) FLUID DURING
	WAIT FOR SPONTANEOUS RESPONSES, THEN	PREGNANCY (POLYHYDRAMNIOS)
	PROBE FOR ANY OTHER SIGNS OR SYMPTOMS	ATTENDANCE OF ANC DURING LAST PREGNANCYK
		MULTIPLE PREGNANCY (TWIN PREGNANCY) L
		PLACENTA PRAEVIA / ABRUPTION
		HISTORY OF HYPERTENSION N
		CONSULT A SENIOR STAFF
		OTHER:X
		(SPECIFY)
		DON'T KNOWZ
921*	You found the following information about the client:	TAKE TEMPERATURE
	She has profuse bleeding, has used 6 pads since bleeding started,	CHECK WEIGHT B
	parity: 2+ 0, duration of labor: 22hours, placenta	TAKE PULSE RATE C
	duration of labor: 22 hours,	TAKE RESPIRATORY RATED
	placenta delivery was complete,	RETAINED PLACENTAE
	she had attended ANC and no	BLOOD PRESSUREF
	abnormality were detected with the pregnancy.	HISTORY OF RUPTURED UTERUS
		LACERATION/TEARS OF GENITAL TRACT
	What kind of examination would you do?	(CERVICAL/VAGINAL/VULVO-PERINEAL TEARS H
		CONSULT A SENIOR STAFF
		OTHER:X
	WAIT FOR SPONTANEOUS RESPONSES, THEN	(SPECIFY)
	PROBE FOR ANY OTHER ACTIONS	DON'T KNOW Z
922*	Your examination shows the following:	BLOOD GROUPING AND CROSS MATCHING A
	Temperature: 37.2 degrees celcius,	HEMOGLOBIN LEVELB
	Weight:72 kgs, pulse 95 per minute,	BLEEDING TIME
	Normal respiratory rate,	CLOTTING TIME D
	Blood pressure: 100/60 mmhg	COAGULATION FACTORS E
		CONSULT A SENIOR STAFF
	Normal movement of chest.	OTHER:X
	No retained placenta, no tears of genital tract,	(SPECIFY)
	No rupture of the uterus, uterus is palpable but bulky,	DON'T KNOW
	genital examination shows bleeding.	
	Please tell me, what kind of tests would you	
	administer?	
	WAIT FOR SPONTANEOUS RESPONSES, THEN	
	PROBE FOR ANY OTHER TESTS	
923*	The following results are availbale:	POST PARTUM HEMORRHAGE (PPH)
	,	CONSULT A SENIOR STAFF
	Hemoglobin level: 10g/dl,	OTHER:X
	Normal bleeding time, normal clotting time,	(SPECIFY)
	and normal coagulation factors .	DON'T KNOWZ
	-	
	What would be your preliminary diagnosis?	
	WAIT FOR SPONTANEOUS RESPONSES, THEN	
	PROBE FOR ANY OTHER DIAGNOSIS	
	THOSE FOR ART OTHER SIAGROUND	

924*	What treatment would you administer	PUT IN INTRAVENOUS LINEA
	or what would be your action plan?	TAKE BLOOD GROUPING AND CROSS
		MATCHING B
		PUT IN SELF RETAINING (FOLEY'S) CATHETER C
		DETERMINE CAUSE OF BLEEDINGD
		DO BIMANUAL UTERINE MASSAGE AND
		EXPRESS ANY CLOTS E
	WAIT FOR SPONTANEOUS RESPONSES, THEN	PUT IN AN OXYTOCIN DRIP 20 UNITS
	PROBE FOR ANY OTHER TREATMENT OR ACTION	IN 50 ML DESTROSE OR NORMAL SALINE
		TO RUN AT 20 DROPS PER MINUTE FOR
		ABOUT 2 HOURS F
		GIVE PROSTAGLANDINS WHEN AVAILABLE
		(MISOPROSTOL 600MCG ORALLY OR
		PER RECTUM)
		SURGERY: SUBTOTAL HYSTERCETOMY
		REFER TO OTHER PROVIDER OR FACILITY
		CONSULT A SENIOR STAFF
		OTHER:X
		(SPECIFY)
		DON'T KNOWZ

930*	A mother gives birth. The newborn is not crying. The newborn fails to establish regular breathing and appears pale and slightly blue. What kind of examination would you do? WAIT FOR SPONTANEOUS RESPONSES, THEN PROBE FOR ANY OTHER ACTIONS	CHECK HEART RATE (PER MINUTE)
931*	You found out that the neonate is blue/pale, the heart rate is less than 100, there is no respiration effort, no response to the test for reflex irritability and some flexion of arms and legs. What would you do? WAIT FOR SPONTANEOUS RESPONSES, THEN PROBE FOR ANY OTHER ACTIONS	CLEAR AIR WAY USING SUCKER
932*	What would be your preliminary diagnosis? WAIT FOR SPONTANEOUS RESPONSES, THEN PROBE FOR ANY OTHER DIAGNOSIS	RESPIRATORY DISTRESS SYNDROME. A BIRTH ASPHYXIA. B CONSULT A SENIOR STAFF C OTHER: .X (SPECIFY) DON'T KNOW. .Z
	THANK YOUR RESPONDENT AND MOVE TO THE NEXT DATA COLLECTION	N POINT

2021 ETHIOPIA SERVICE PROVISION ASSESSMENT SURVEY

OBSERVATION OF ANTENATAL CARE CONSULTATION

1. Facility Identification

	QTYPE O A N C		
FACILITY NUMBER			
PROVIDER SERIAL NUMBER [FROM STAFF LISTING FOR	RM]		
CLIENT CODE [FROM CLIENT LISTING FORM]			
2. Provi	der Information		
	PROVIDER CATEGORY		
Provider Qualification Category:			
GENERAL PRACTITIONER. 01 MD SPECIALIST: GENERAL SURGEON. 02 MD SPECIALIST: OBGYN 04 MD SPECIALIST: INTERNIST. 05 MD SPECIALIST: PEDIATRICIAN. 06 MD PSYCHIATRIST. 07 OTHER MD SPECIALIST, INCLUDING SERVICE SPECIALISTS 09 HEALTH OFFICER. 10 NURSE (DIPLOMA). 12 NURSE (BSc). 14 PUBLIC HEALTH NURSE. 15 MIDWIFES (BSc). 16	2 SPECIALIZED NURSE INCLUDING NEONATOLOGY, ET: 18 4 INTEGRATED EMERGENCY SURGICAL OFFICER (IESO) 21 5 MSc IN MEDICAL LABORATORY. 24 6 LABORATORY TECHNOLOGIST. 25 7 LABORATORY TECHNICIAN. 26 MICROBIOLOGIST. 27 9 BIO-MEDICAL ENGINEER. 28 0 HEALTH EXTENSION WORKER LEVEL 3. 42 2 HEALTH EXTENSION WORKER LEVEL 4. 43 4 OTHER CLINICAL STAFF NOT LISTED ABOVE 44 5 NO TECHNICAL QUALIFICATION/NON CLINICAL STAFF 95		
SEX OF PROVIDER: (1=Male; 2=Female)	SEX OF PROVIDER		
3. Informatio	n About Observation		
Date of the observation	DAY		
Name of the observer:	OBSERVER CODE		

	4. Observation of Antenatal-Care Consultation			
NO. QUESTIONS CODING CLASSIFICATION				

BEFORE OBSERVING THE CONSULTATION, OBTAIN PERMISSION FROM BOTH THE SERVICE PROVIDER AND THE CLIENT. MAKE SURE THAT THE PROVIDER KNOWS THAT YOU ARE NOT THERE TO EVALUATE HIM OR HER, AND THAT YOU ARE NOT AN "EXPERT" TO BE CONSULTED DURING THE SESSION.

READ TO PROVIDER: Hello. I am [OBSERVER]. I am representing the ETHIOPIAN PUBLIC HEALTH INSTITUTE (EPHI) and the FMoH. We are conducting a study of health facilities in ETHIOPIA with the goal of finding ways to improve the delivery of services. I would like to observe your consultation with this client in order to understand how ANC services are provided in this facility. Information from this observation is confidential. Neither your name nor that of the client will be recorded. The information acquired during this observation may be used by the MOH or other organizations to improve services, or for research on health services; however, neither your name nor the names of your clients will be entered in any database. Do you have any questions for me? If at any point you feel uncomfortable you can ask me to leave. However, we hope you won't mind our observing your consultation. Data collection will take place (August - December, 2021), data will be released on July 2022 Datasets from this study will only be available for legitimate research purposes If you have any question regarding the survey please contact: Fikreselassie Getachew, CO Principle Investigator, EPHI, Addis Ababa, Ethiopia, Cell No. 0913210444 Do I have your permission to be present at this consultation? 0 2 DAY MONTH YEAR Interviewer's signature (Indicates respondent's willingness to participate) 100 RECORD WHETHER PERMISSION WAS RECEIVED FROM THE PROVIDER. → END

	READ TO CLIENT: Hello, I am I am replication in the INSTITUTE (EPHI) and the FMoH. We are conducting a study of health services in ETHIOPIA. are receiving services today in order to understand how AN	oresenting the ETHIOPIAN PUBLIC HEAL I would like to be present while you C services are provided in this facility.	.тн	
	We are not evaluating the [NURSE/DOCTOR/PROVIDER] or the facility. And although information from this observation may be provided to researchers for analyses, neither your name nor the date of service will be provided in any shared data, so your identity and any information about you will remain completely confidential.			
	Please know that whether you decide to allow me to observe whether you agree to participate or not will not affect the set I leave please feel free to tell me. Data collection will take place (August – December, 2021), data with Datasets from this study will only be available for legitimate research you have any question regarding the survey please contact: Fikreselassie Getachew, CO Principle Investigator, EPHI, Addis Abstraction of the property of the pr	rvices you receive. If at any point you wou I be released on July 2022 th purposes		
	After the consultation, my colleague would like to talk with y Do you have any questions for me at this time? Do I have you interviewer's signature		ultation?	
	(Indicates respondent's willingness to participate)			
101	RECORD WHETHER PERMISSION WAS RECEIVED FROM THE CLIENT.	YES	→ END	

CLIE	FOR EACH OF THE GROUPS THAT FOLLOW, CIRCLE ANY ACTION TAKEN BY THE PROVIDER OR THE CLIENT. IF NO ACTION IN THE GROUP IS OBSERVED, CIRCLE "Y" FOR EACH GROUP AT THE END OF THE OBSERVATION.			
NO.	QUESTION / OBSERVATION	DNS	CODES	
103	IS THIS THE FIRST OBSERVATION FOR THIS PROVIDER FOR THIS SERVICE?	YES	1 2	
102	RECORD THE TIME THE OBSERVATION STARTED USE 24 HOURS FORMAT			

RESPECT AND FRIENDLINESS

104A	RECORD WHETHER THE PROVIDER DID ANY OF THE FOLLOWING	
01	Called the client by her appropriate name or appropriate title	Α
02	Greet the client (and others present) in a friendly and respectful manner	В
03	Asked the client to be seated	С
04	Introduced her/himself and title (midwife, nurse, etc)	D
05	None of the above	Υ

CLIENT HISTORY

104	RECORD WHETHER THE PROVIDER ASKED ABOUT OR THE CLIENT MENTIONED ANY OF THE FOLLOWING FACTS:	
01	Client's age	А
02	Medications the client is taking	В
03	Date client's last menstrual period began	С
04	Number of prior pregnancies client has had	D
05	None of the above	Υ

ASPECTS OF PRIOR PREGNANCIES

105	RECORD WHETHER THE PROVIDER OR THE CLIENT DISCUSSED ANY OF THE FOLLOWING ASPECTS	(A)	PRO'	VIDER ED	` '	CLIENT PONDED
	OF THE CLIENT'S PRIOR PREGNANCIES:	`	YES	NO	YES	NO
01	Prior stillbirth(s)	1-	►B	2 02	1	2
02	Infant(s) who died in the first week of life	1	→ B	2 03	1	2
03	Heavy bleeding, during or after delivery	1	В -	→ 2	1	2
04	Previous assisted delivery (caesarean section, ventouse/vacuum, or forceps) 1-	→ B	2 05	1	2
05	Previous spontaneous abortions	1 - 	→ B	2 06	1	2
06	Previous multiple pregnancies	1 -	→ B	2 07	1	2
07	Previous prolonged labor	1 -	→ B	2 08	1	2
80	Previous pregnancy-induced hypertension	1 -	→ B	2 09	1	2
09	Previous pregnancy related convulsions	1 -	→ В	2 10	1	2
10	High fever or infection during prior pregnancy/pregnancies	1-	<u></u> B	2] '106	1	2
11	Non of the above		Υ		Υ	

NO.	QUESTION / OBSERVATIONS	CODES
-----	-------------------------	-------

DANGER SIGNS OF CURRENT PREGNANCY

106	IN COLUMN A , RECORD WHETHER THE PROVIDER	(A)	(B)	(C)
	ASKED ABOUT OR THE CLIENT MENTIONED ANY	PROVIDER	PROVIDER	SEEK
	OF THE FOLLOWING FOR CURRENT PREGNANCY.	ASKED ABOUT OR	COUNSELLE	EMERGENCY
	IN COLUMN B , RECORD WHETHER THE PROVIDER COUNSELLED ON THE DANGER SIGNS	CLIENT MENTIONED	D	CARE IF
	IN COLUMN C , RECORD WHETHER THE PROVIDER			
	ADVISED THE CLIENT TO SEEK EMERGENCY CARE			
	IF HAD ANY OF THE FOLLOWING SYMPTOMS			
01	Vaginal bleeding	Α	Α	Α
02	Fever	В	В	В
03	Headache or blurred vision	С	С	С
04	Swollen face or hands or extremeties	D	D	D
05	Tiredness or breathlessness	E	Е	E
06	Fetal movement (loss of, excessive, normal)	F	F	F
07	Cough or difficulty breathing for 3 weeks or longer	G	G	G
08*	Convulsions	Н	Н	Н
09*	Severe abdominal pain	I	I	I
10	Any other symptoms or problems the client thinks might be related to this pregnancy	J	J	J
11	None of the above	Y	Υ	Υ

PHYSICAL EXAMINATION

	RECORD WHETHER THE PROVIDER PERFORMED THE FOLLOWING PROCEDURES:	
107A	PREPARATION FOR PHYSICAL EXAMINATION	
01	Washed his/her hands with soap or use alcohol hand rub prior to examination	А
02	Explained the procedure to be performed including physical examination to be conducted	В
03	Explained why the procedure (including physical examination) was needed	С
04	Obtained permission before procedure (including physical examination)	D
05	None of the above	Υ
107B	PHYSICAL EXAMINATION	
01	Take the client's blood pressure	Α
02	Weigh the client	В
03	Examine conjunctiva/palms for anemia	С
04	Examine legs/feet/hands for edema	D
05	Examine for swollen glands or lymphnodes	E
06	Palpate the client's abdomen for fetal presentation	F
07	Palpate the client's abdomen for fundal height	G
08	Listen to the client's abdomen for fetal heartbeat	Н

NO.	QUESTION / OBSERVATIONS	CODES
09	Conduct an ultrasound/refer client for ultrasound/look at recent ultrasound report	I
10	Examine the client's breasts	J
11	Conduct vaginal examination/exam of perineal area	К
12	Measure fundal height using tape measure	L
13*	Advise /refere the client to visit the health center at least one times	М
14	None of the above	Υ

ROUTINE TESTS

108	RECORD WHETHER THE PROVIDER A) ASKED ABOUT, B) PERFORMED OR, C) REFERRED THE CLIENT FOR THE FOLLOWING TESTS	(A) PROVIDER ASKED	(B) PROVIDER PERFORMED	(C) PROVIDER REFERRED	(D) NO ACTION TAKEN
01	Anemia test (Hgb/HCT)	Α	В	С	Υ
02	Blood grouping	Α	В	С	Υ
03	Any urine test	А	В	С	Υ
04	Syphilis test (VDRL)	Α	В	С	Υ

HIV TESTING AND COUNSELLING

109	RECORD WHETHER THE PROVIDER DID ANY OF THE FOLLOWING:	
01	Asked if the client knew her HIV status	Α
02	Provide counseling related to HIV test	В
03	Refer for counseling related to HIV test	С
04	Perform HIV test	D
05	Refer for HIV test	Е
06	None of the above	Υ

ARV PROPHYLAXIS / TREATMENT

109A	RECORD WHETHER THE PROVIDER DID ANY OF THE FOLLOWING FOR HIV + (PMTCT1):		
01	Provided ARV for prophylaxis or treatment	A	
02	Provided Septrin/Cotrimoxazole for prevention	В	
03	None of the above	Y	

NO.	QUESTION / OBSERVATIONS	CODES		
	MAINTAINING A HEALTHY PREGNANCY			
110	RECORD WHETHER THE PROVIDER GAVE THE CLIENT ANY OF THE FOLLOWING ADVICE OR COUNSEL ABOUT PREPARATIONS			
01	Discussed nutrition (i.e., quantity or quality of food to eat) during the pregnancy	A		
02	Informed the client about the progress of the pregnancy	В		
03	Discussed the importance of at least 4 ANC visits	С		
04	None of the above	Y		
	IRON/ FOLATE SUPPLEMENTATION			
111	RECORD WHETHER THE PROVIDER GAVE THE CLIENT ANY OF THE FOLLOWING TOR COUNSELLING:	REATMENT		
01	Prescribed or gave iron pills or folic acid (IFA) or both	А		
02	Explained the purpose of iron or folic acid	В		
03	Explained how to take iron or folic-acid pills	С		
04	Explained side effects of iron or folic-acid pills	D		
05	None of the above	Y		
	TETANUS TOXOID INJECTION			
112	RECORD WHETHER THE PROVIDER GAVE THE CLIENT ANY OF THE FOLLOWING TREATMENT OR COUNSELLING:			
01	Prescribed or gave a tetanus toxoid (TT) injection	А		
02	Explained the purpose of the TT injection	В		
03	None of the above	Y		
	DEWORMING			
113	RECORD WHETHER THE PROVIDER GAVE THE CLIENT ANY OF THE FOLLOWING T	REATMENTS		
01	Prescribed or gave Mebendazole	Α		
02	Explained the purpose of Mebendazole	В		
03	None of the above	Y		
	MALARIA	•		
114	RECORD WHETHER THE PROVIDER GAVE THE CLIENT ANY OF THE FOLLOWING TREATMENT OR COUNSELLING:			
01	Gave malaria prophylaxis medicine (SP) to client during the consultation	А		
02	Prescribed malaria prophylaxis medicine (SP) to client to obtain elsewhere	В		
03	Explained the purpose of the preventive treatment with anti-malaria medicine	С		
04	Explained how to take the anti-malaria medicine	D		
05	Explained possible side effects of the anti-malaria medicine	E		
06	Provided ITN to client as part of consultation or instructed client where to obtain ITN	F		
07	Explicitly explained importance of using ITN to client	G		
	DIRECT OBSERVATION:			
08	Dose of IPT is taken in presence of provider (DOT) as part of consultation	н		
09	Importance of further doses of IPT explained	I		

10

None of the above

NO.	QUESTION / OBSERVATIONS	CODES
-----	-------------------------	-------

PREPARATION FOR DELIVERY

115	RECORD WHETHER THE PROVIDER ADVISED OR COUNSELLED ABOUT DELIVERY IN ANY OF THE FOLLOWING WAYS:	
01	Asked the client where she will deliver	Α
02	Advised the client to prepare for delivery (e.g. set aside money, arrange for emergency transportation)	В
03	Advised the client to use a skilled health worker for delivery	С
04	Advise the client what items to have in hands in case of emergency and it's importance (e.g., blade)	D
05	None of the above	Υ

NEWBORN AND POSTPARTUM RECOMMENDATIONS

116	RECORD WHETHER THE PROVIDER ADVISED OR COUNSELLED ABOUT NEWBORN OF POSTPARTUM CARE IN ANY OF THE FOLLOWING WAYS:	₹
01	Discussed care for the newborn (i.e., warmth, hygiene and cord care)	Α
02	Discussed early initiation and prolonged breastfeeding	В
03	Discussed exclusive breastfeeding	С
04	Discussed importance of vaccination for the newborn	D
05	Discussed family planning options for after delivery	E
06*	Discussed post-natal care and importance of post-natal care	F
07	None of the above	Υ

OVERALL OBSERVATIONS OF INTERACTION

4.47.4	DECORD WHETHER THE DROVING AGUED	VEG AGUED GUEGTIGMG		
117A	RECORD WHETHER THE PROVIDER ASKED	YES, ASKED QUESTIONS		
	IF THE CLIENT HAD ANY QUESTIONS AND ENCOURAGED QUESTIONS.	NO, DID NOT ASK QUESTIONS	2	
117B	RECORD WHETHER THE PROVIDER DID ONE OF THE FOLLO	WING		
01	Shouted at the client		Α	
02	Insulted the client		В	
03	Slapped/pinched the client		С	
04	Threatened to withold care		D	
05	Non of the above		Y	
118	RECORD WHETHER THE PROVIDER USED ANY	YES, USED VISUAL AIDS		
	VISUAL AIDS FOR HEALTH EDUCATION OR	NO AIDS USED	2	
	COUNSELLING DURING THE CONSULTATION.			
119	RECORD WHETHER THE PROVIDER LOOKED AT	YES, LOOKED AT CARD	1	
	THE CLIENT'S ANC CARD (EITHER BEFORE	NO, DID NOT LOOK AT CARD		
	BEGINNING THE EXAM, WHILE COLLECTING	NO HEALTH CARD USED	3	→ 121
	INFORMATION OR EXAMINING THE CLIENT).			
120	RECORD WHETHER THE PROVIDER WROTE	YES	1	
	ON THE CLIENT'S HEALTH CARD.	NO	2	
		DON'T KNOW	8	
121	RECORD THE OUTCOME OF THE	CLIENT GOES HOME	1	
	CONSULTATION.	CLIENT REFERRED (TO		
		LAB OR OTHER PROVIDER)		
	[RECORD THE OUTCOME AT THE TIME THE	AT SAME FACILITY	2	
	OBSERVATION CONCLUDED]	CLIENT ADMITTED		
		TO SAME FACILITY	3	
		CLIENT REFERRED		
		TO OTHER FACILITY	4	

NO.	QUESTION / OBSERVATIONS	CODES
-----	-------------------------	-------

QUESTIONS TO ANC PROVIDER

	ASK THE PROVIDER THE FOLLOWING QUESTIONS AND CLIENT'S ANC CARD	D VERIFY IN THE ANC REGISTER OR ON
122	How many weeks pregnant is the client?	WEEKS OF PREGNANCY
123	Is this the client's 1st, 2nd, 3rd, 4th or 5th visit for antenatal care at this facility for this pregnancy ?	FIRST VISIT. 1 → 124 SECOND VISIT. 2 THIRD VISIT. 3 FOURTH VISIT. 4 FIFTH OR MORE VISIT. 5 DON'T KNOW. 8
123A	What is the date of this clients last ANC visit at this facility for this pregnancy	DAY
124	Has the client had a previous pregnancy, regardless of the duration or outcome of that pregnancy, or is this the client's first pregnancy?	FIRST PREGNANCY
125	RECORD THE TIME THE OBSERVATION ENDED	
	Observer's comments:	

2021 ETHIOPIAN SERVICE PROVISION ASSESSMENT PLUS SURVEY

OBSERVATION OF FAMILY PLANNING CONSULTATION

1. Facility Identification

	QTYPE O F P
FACILITY NUMBER	
PROVIDER SERIAL NUMBER [FROM STAFF LISTING FO	PRM]
CLIENT CODE [FROM CLIENT LISTING FORM]	
2. Provid	der Information
	PROVIDER CATEGORY
Provider Qualification Category: GENERAL PRACTITIONER. 01 MD SPECIALIST: GENERAL SURGEON. 02 MD SPECIALIST: OBGYN. 04 MD SPECIALIST: INTERNIST. 05 MD SPECIALIST: PEDIATRICIAN. 06 MD PSYCHIATRIST. 07 OTHER MD SPECIALIST, INCLUDING SERVICE SPECIALISTS 09 HEALTH OFFICER. 10 NURSE (DIPLOMA). 12 NURSE (BSc). 14 PUBLIC HEALTH NURSE. 15 MIDWIFES (BSc). 16	MIDWIFES (DIPLOMA)
SEX OF PROVIDER: (1=Male; 2=Female)	SEX OF PROVIDER
3. Information	n About Observation
Date of the observation	DAY MONTH YEAR 202
Name of the observer:	OBSERVER CODE

4. Observation of Family Planning Consultation

NO.	QUESTIONS	CODING CLASSIFICATION	GO TO	
	BEFORE OBSERVING THE CONSULTATION, OBTAIN PERMISSION FROM BOTH THE SERVICE PROVIDER AND THE CLIENT. MAKE SURE THAT THE PROVIDER KNOWS THAT YOU ARE NOT THERE TO EVALUATE HIM OR HER, AND THAT YOU ARE NOT AN "EXPERT" TO BE CONSULTED DURING THE SESSION.			
	READ TO PROVIDER: Hello. I am [OBSERVER]. I am representing the ETHIOPIAN PUBLIC HEALTH INSTITUTE (EPHI) and the FMoH .We are conducting a study of health facilities in Ethiopia with the goal of finding ways to improve the delivery of services. I would like to observe your consultation with this client in order to understand howfamily planning services are provided in this facility. Information from this observation is confidential. Neither your name nor that of the client will be recorded. The information acquired during this observation may be used by the MOH or other organizations to improve services, or for research on health services; however, neither your name nor the names of your clients will be entered in any database. Do you have any questions for me? If at any point you feel uncomfortable you can ask me to leave. However, we hope you won't mind our observing your consultation. Data collection will take place (August – December, 2021), data will be released on July 2022 Datasets from this study will only be available for legitimate research purposes If you have any question regarding the survey please contact: Fikreselassie Getachew, CO Principle Investigator, EPHI, Addis Ababa, Ethiopia, Cell No. 0913210444 Do I have your permission to be present at this consultation? Interviewer's signature (Indicates respondent's willingness to participate)			
100	RECORD WHETHER PERMISSION WAS RECEIVED FROM THE PROVIDER.	YES	→ END	
	READ TO CLIENT: Hello, I am I INSTITUTE (EPHI) and the FMoH. We are conducting a st I would like to be present while you are receiving services to services are provided in this facility. We are not evaluating the [PROVIDER] or the facility. And a may be provided to researchers for analyses, neither your r in any shared data, so your identity and any information about the provided to participate or not will not affect the serprefer I leave please feel free to tell me. After the consultation, my colleague would like to talk with y Data collection will take place (August – December, 2021), Datasets from this study will only be available for legitimate If you have any question regarding the survey please contact Fikreselassie Getachew, CO Principle Investigator, EPHI, A Do you have any questions for me at this time? Do I have you consultation?	udy of health services in Ethipia. oday in order to understand how family planning although information from this observation name nor the date of services will be provided out you will remain completely confidential. The your visit is completely voluntary and that revices you receive. If at any point you would you about your experience here today, data will be released on July 2022 research purposes of: addis Ababa, Ethiopia, Cell No. 0913210444		
101	RECORD WHETHER PERMISSION WAS RECEIVED FROM THE CLIENT.	YES	→ END	
102	RECORD THE TIME THE OBSERVATION STARTED			
103	IS THIS THE FIRST OBSERVATION FOR THIS PROVIDER FOR THIS SERVICE?	YES		

104	RECORD THE SEX OF CLIENT.	MALE			
NO.	QUESTIONS / OBSERV	'ATIONS	CODES		
	RESPECT AND FRIENDLINESS				
105A	RECORD WHETHER THE PROVIDER DID ANY OF THE FOLLOWING				
	Called the client by her/his appropriate name or appropriate title				
	Greet the client (and others present) in a friendly and	respectful manner	В		
	Asked the client to be seated		С		
	Introduced her/himself and title (midwife, nurse, etc)		D		
	None of the above		Υ		
	CLIENT HISTORY (FEMAL	E CLIENTS ONLY)			
105	INDICATE BELOW WHETHER THE PROVIDER ASKED A INFORMATION ON THE FOLLOWING ITEMS:	ABOUT OR THE CLIENT VOLUNTEERED			
01	Last delivery date or age of youngest child		А		
02	Last menstrual period (assess if currently pregnant)		В		
03	Breastfeeding status		С		
04	Regularity of menstrual cycle		D		
05	None of the above		Υ		
	CLIENT HISTORY (A	LL CLIENTS)			
106	CLIENT'S PERSONAL INFORMATION AND REPRODUCTIVE HISTORY. INDICATE BELOW WHETHER THE PROVIDER ASKED ABOUT OR THE CLIENT VOLUNTEERED INFORMATION ON THE FOLLOWING ITEMS:				
01	Age of client		А		
02	Number of living children		В		
03	Desire for a child or more children		С		
04	Desired timing for birth of next child		D		
05	None of the above		Υ		
	PHYSICAL EXAM	IINATION			
	RECORD WHETHER THE PROVIDER PERFORMED AN EXAMINATIONS OR ASKED ANY OF THE FOLLOWING I				
107A	PREPARATION FOR PHYSICAL EXAMINATION				
1	Washed his/her hands with soap or use alcohol hand	rub prior to examination	А		
2	Explained the procedure to be performed including p	physical examination to be conducted	В		
3	Explained why the procedure (including physical exa	mination) was needed	С		
4	Obtained permission before procedure (including phy	vsical examination)	D		
5	None of the above		Υ		

NO.	QUESTIONS / OBSERVATIONS	CODES
107	HISTORY AND PHYSICAL EXAMINATION	
01	Took the client's blood pressure	А
02	Weighed the client	В
03	Asked the client about his/her smoking habits	С
04	Asked the client about symptoms of STIs (e.g., abnormal vaginal/urethral discharge)	D
05	Asked the client about any chronic illnesses (heart disease, diabetes, hypertension, liver disease, or breast cancer)	E
06	None of the above	Υ

PARTNER AND STIS

108	RECORD WHETHER THE PROVIDER DISCUSSED ANY OF THE FOLLOWING ISSUES RELATED TO SEXUAL PARTNERS AND CHOICE OF FAMILY PLANNING METHOD.	
01	Partner's attitude toward family planning (in favor of, or against idea of family planning)	А
02	Partner status (number of client's sexual partners, or of client's partner; periods of partner's absence)	В
03	Client's perceived risk of STIs/HIV	С
04	Use of condoms to prevent STIs/HIV	D
05	Using condoms along with another method (dual method) to prevent both pregnancy and STIs/HIV	E
06	None of the above	Y

QUESTIONS/CONCERNS

109	RECORD WHETHER THE PROVIDER OR CLIENT DID ANY OF THE FOLLOWING	
01	Provider asked client is he/she had questions or concerns regarding current method	А
02	Client expressed concerns about method, or asked questions about method, including possible side effects of method.	В
03	None of the above	Υ

PRIVACY/CONFIDENTIALITY

110	RECORD WHETHER THE PROVIDER TOOK ANY OF THE FOLLOWING STEPS TO ASSURE THE CLIENT OF PRIVACY	
01	Ensured visual privacy	А
02	Ensured auditory privacy	В
03	Assured the client orally of confidentiality	С
04	None of the above	Y

NO.	QUESTIONS / OBSERVATIONS	ONS		CODES
	METHODS PROVIDED OR PRESCRIBED			
111	VERIFY METHOD WITH PROVIDER AND INDICATE WHICH METHOD(S) WERE EITHER PROVIDED OR PRESCRIBED DURING THIS VISIT. IF CONDOMS WERE EITHER PRESCRIBED OR PROVIDED FOR USE ALONG WITH ANOTHER METHOD, CIRCLE BOTH METHODS. IF CLIENT IS CONTINUING CLIENT WHO RECEIVED REFILLS FOR PILLS, REPEAT INJECTION, OR REPLACEMENT FOR IUCD DURING THIS VISIT, CIRCLE THE METHOD THAT WAS REPLENISHED IN COLUMN B. CAUTION! AT LEAST ONE RESPONSE MUST BE REPORTED FOR EACH OF THE COLUMNS IF NO METHOD IS PRECRIBED, THEN "Y" SHOULD BE CIRCLED IN COLUMN "A"		IBED S. TION,	
		(A)		(B)
	METHOD	PRESCRIBED TO BE FILLED LATER/DIFFERENT FACILITY		/IDED TO IN FACILITY
01	COMBINED ORAL PILL	A		Α
02	PROGESTIN-ONLY ORAL PILL	В		В
03	ORAL PILL (TYPE UNSPECIFIED)	С		С
04	COMBINED INJECTABLE (MONTHLY)	D		D
05	DEPO PROVERA INJECTABLE (3-MONTHLY)	E		
06	MALE CONDOM	F		F
07 08	FEMALE CONDOM IUCD	G H		G H
09	IMPLANT EMERGENCY CONTRACERTION	l		<u> </u>
10	EMERGENCY CONTRACEPTION	J		J
11	CYCLE BEADS FOR STANDARD DAYS METHOD	K .		K .
12	COUNSELING ON PERIODIC ABSTINENCE	L		L
13	VASECTOMY (MALE STERILIZATION)	M		M
14	TUBAL LIGATION (FEMALE STERILIZATION)	N		N
15	LACTATIONAL AMENORHEA	0		0
16	OTHER (E.G., SPERMICIDE, DIAPHRAGM)	Х		X
17	NO METHOD	Y		Υ
	FOR Q112-129, CIRCLE THE APPROPRIATE LETTERS UNDER EACH RELEVANT SECTION WAS DISCUSSI			
112	CHECK Q111: ARE "A", "B", "C", "D" OR "E" CIRCLED IN EITH	HER OR BOTHCOLUMNS?		→ 114

NO.	QUESTIONS / OBSERVATIONS	CODES
113	PILLS OR INJECTIONS	
01	When to take (pill daily; injection either every month or every 2 or 3 months)	А
02	Changes that may occur with menstruation (decreased flow or amenorrhea, spotting)	В
03	Initial side effects that may occur (such as nausea, weight gain, and breast tenderness)	С
04	What to do if forget pill or do not get injection on time	D
05	Method does not protect against STIs, including HIV	E
06	Should return to clinic if side effects appear or persist	F
07	None of the above	Υ
114	CHECK Q111: ARE "F" OR "G" CIRCLED IN EITHER OR BOTH COLUMNS? YES NO NO	→ 116
115	CONDOMS	
01	Client cannot use if allergic to latex	А
02	Each condom can be used only one time	В
03	Some lubricants may be used (male condom— water soluble only; female condom—any lubricant)	С
04	Can be used as backup method if client fears other method will fail	D
05	Dual protection (from pregnancy and against STIs, including HIV)	E
06	None of the above	Υ
116	CHECK Q111: IS "H" CIRCLED IN EITHER OR BOTH COLUMNS? YES NO	→ 118
117	INTRAUTERINE CONTRACEPTIVE DEVICE (IUCD)	
01	Good for up to 5 years or 12 years	А
02	Should return to the clinic 3-6 weeks post insertion or after first menses	В
03	Common side effects that may occur (heavy bleeding for first few months post insertion, spotting or mild abdominal cramps)	С
04	Should return to clinic if side effects continue	D
05	User should regularly check strings after each menstruation	E
06	Method does not protect against STIs, including HIV	F
07*	Fertility returns soon after removing the method	G
08	None of the above	Υ

NO.	QUESTIONS / OBSERVATIONS	CODES
118	CHECK Q111: IS "I" CIRCLED IN EITHER OR BOTH COLUMNS? YES NO NO	120
119	IMPLANTS	
01	Good for 3-5 years	А
02	Changes that may occur with menstruation (irregular bleeding, decreased flow, spotting)	В
03	Initial side effects that may occur (such as nausea, weight gain, breast tenderness)	С
04	Should return to clinic if side effects continue	D
05	Method does not protect against STIs, including HIV	Е
06	None of the above	Y
120	CHECK Q111: IS "J" CIRCLED IN EITHER OR BOTH COLUMNS?	
	YES NO	122
121	EMERGENCY CONTRACEPTION	
01	Take another dose if vomit within 2 hours of taking a dose	А
02	Return for pregnancy check if period is unusually light or fails to occur within 4 weeks	В
03	First dose to be taken within 120 hours of unprotected sexual contact	С
04	Second dose should be taken 12 hours after first dose	D
05	Not for routine contraception and therefore regimen not to be repeated or taken more than three times in any one month	E
06	Method does not protect against STIs, including HIV	F
07	None of the above	Y
122	CHECK Q111: IS "K" OR "L" CIRCLED IN EITHER OR BOTH COLUMNS? YES NO	124
123	PERIODIC ABSTINENCE OR STANDARD DAYS METHOD	
01	How to identify a woman's fertile period	А
02	No intercourse during woman's fertile period without alternative method (condom)	В
03	Method does not protect against STIs, including HIV	С
04	None of the above	Y
124	CHECK Q111: IS "M" CIRCLED IN EITHER COLUMN "A" OR COLUMN "B"? YES NO	→ 126
125	VASECTOMY	
01	Partner is protected from pregnancy after 3 months or after 30 ejaculations	А
02	Use of a back-up method for the next 3 months	В
03	Procedure intended to be permanent; slight risk of failure	С
04	Warning signs that may occur after surgery (severe pain, tenderness, bleeding)	D
05	Should return to clinic if experience warning signs	E
06	Method does not protect against STIs, including HIV	F
07	None of the above	Y

NO.	QUESTIONS / OBSERV	'ATIONS	CODES
126	CHECK Q111: IS "N" CIRCLED IN EITHER OR BOTH COLUMNS?		
	YES NO NO		128
127	FEMALE STERILIZATION		
01	Protect from pregnancy immediately		А
02	Procedure intended to be permanent, slight risk of failure		В
03	Warning signs that may occur after surgery (severe pain, lig bleeding, missed periods)	ght-headedness, fever,	С
04	Should return to clinic if experience warning sign		D
05	Method does not protect against STIs, including HIV		Е
06	None of the above		Y
128	CHECK Q111: IS "O" CIRCLED IN EITHER OR BOTH CO	LUMNS?	
	YES NO		130
129	LACTATIONAL AMENORRHEA (LAM)		
01	Slight risk of pregnancy during the time shortly before regul	ar menstruation resumes	А
02	Must be exclusively (or near-exclusively) breastfeeding		В
03	Not effective after menstruation begins again		С
04	Infant must be less than 6 months		D
05	Method does not protect against STIs, including HIV		E
06	None of the above		Y
	ADDITIONAL PROVID	DER ACTIONS	
130	RECORD WHETHER THE PROVIDER DID ANY OF THE	FOLLOWING	
01	Look at client's health card at any time before beginning the collecting information or while examining the client	e consultation, while	А
02	Wrote on the client's health card		В
03	Used any visual aids for health education or counseling about	out family planning methods	С
04	Discussed a return visit		D
05*	Demonstrated condom use		E
06	None of the above		Y
	CONFIRM WITH P	PROVIDER	
131	CONFIRM THE FOLLOWING WITH THE PROVIDER AT TO CHECK THE CLIENT CARD OR REGISTER IF NECESSA		
01	Has this client had any previous contact with a family planning provider in this facility?	YES. 1 NO. 2 DON'T KNOW. 8	
02	Has this client ever been pregnant?	YES. 1 NO. 2 MALE CLIENT. 3 DON'T KNOW. 8	

NO.	QUESTIONS / OBSERVATIONS	CODES
-----	--------------------------	-------

5. CLINICAL OBSERVATION

201	INDICATE WHICH OF THE	FOLLOWING PROCEDURES	WAS CONDUCTED DURING THIS VISIT	
01	PELVIC EXAMAMINATION		A	
02	IUCD INSERTION AND/OR REMOVAL OR IUCD CHECKUP B			
03	INJECTABLE GIVEN C			
04	IMPLANT INSERTION AND	OR REMOVAL	D	
05	NONE OF THE ABOVE		Υ	→ 301
202	IS THE CLINICAL PROVIDE PERSON WHO PROVIDED		YES	→ 206
	and the FMoH. We are cond with the goal of finding ways to observe the procedure you objection to my presence. Of us to better understand how Any information relating to the prefer I leave, please feel fre Data collection will take place Datasets from this study will If you have any question regardings.	ucting a study of health facilitie to improve the delivery of serval will conduct with this client. [I bearving all components of the health services are provided. is procedure will be completely to tell me. It is e (August – December, 2021), only be available for legitimate arding the survey please contain. Principle Investigator, EPHI, Approximate or me? Do I have your permissions.	vices. I would like Ms has agreed that she has no services provided to [Ms] will help v confidential. If, at any point, you would data will be released on July 2022 research purposes ct: uddis Ababa, Ethiopia, Cell No. 0913210444	
203	RECORD WHETHER PERM RECEIVED FROM THE PRO		YES	→ 301
204	RECORD THE TYPE OF PROVIDER PROVIDING MOST OF THE CLINICAL EXAMINATION.	MD SPECIALIST: GENERAL S MD SPECIALIST: OBSTETRIC MD SPECIALIST: INTERNIST. MD SPECIALIST: PEDIATRICI MD PSYCHIATRIST. OTHER MD SPECIALIST, INC HEALTH OFFICER. NURSE (DIPLOMA). NURSE (BSc). PUBLIC HEALTH NURSE. MIDWIFES (BSc). MIDWIFES (DIPLOMA). SPECIALIZED NURSE INCLU INTEGRATED EMERGENCY S MSc IN MEDICAL LABORATO LABORATORY TECHNICIAN. MICROBIOLOGIST. BIO-MEDICAL ENGINEER. HEALTH EXTENSION WORKE	DING NEONATOLOGY, ETC. SURGICAL OFFICER (IESO) RY. ST. ER LEVEL 3 ER LEVEL 4. T LISTED ABOVE	01 02 04 05 06 07 09 10 12 14 15 16 17 18 21 24 25 26 27 28 42 43 44 95
205	RECORD THE SEX OF THE CONDUCTING THE CLINIC		MALE 1 FEMALE 2	, '

NO.	QUESTIONS / OBSERVATIONS	CODES		
	6. PELVIC EXAMINATION			
206	CHECK Q201: YES. 1 WAS A PELVIC EXAMINATION CONDUCTED? NO. 2	→ 210		
	BEFORE PROCEDURE			
207	RECORD WHETHER THE PROVIDER DID ANY OF THE FOLLOWING BEFORE PROCEDURE			
01	Ensured that client had visual privacy	Α		
02	Ensured that client had auditory privacy	В		
03	Explained procedure to client before starting	С		
04	Prepared all instruments before starting procedure	D		
05	Washed hands with soap and water or disinfected hands before starting procedure	E		
06	Put on latex gloves before starting procedure	F		
07	NONE OF THE ABOVE	Y		
	DURING PROCEDURE			
208	RECORD WHETHER THE PROVIDER DID ANY OF THE FOLLOWING DURING PROCEDURE			
01	Used sterilized or high level disinfected (HLD) instruments	А		
02	Asked the client to take slow deep breaths and to relax muscles	В		
03	Inspected the external genitalia	С		
04	Explained speculum procedure to client (if speculum used)	D		
05	Inspected the cervix and vaginal mucosa (using speculum and light)	E		
06	Performed a bimanual examination (TWO FINGERS IN VAGINA, OTHER HAND PALPATING ABDOMEN)	F		
07	NONE OF THE ABOVE	Υ		
<u></u>	AFTER PROCEDURE			
209	RECORD WHETHER THE PROVIDER DID ANY OF THE FOLLOWING AFTER THE PROCEDURE			
01	Removed gloves	А		
02	Washed or disinfected hands after removing gloves	В		
03	Wiped contaminated surfaces with disinfectant	С		

Placed reusable instruments in chlorine-based disinfecting solution immediately

D

Υ

04

05

after the procedure

None of the above

NO.	QUESTIONS / OBSERVATIONS	ONS	CODES
	7. IUCD INSERTION AND/O	OR REMOVAL	
210	CHECK 201: WAS AN IUCD EITHER INSERTED OR REMOVED?	IUCD INSERTION A IUCD REMOVAL B IUCD CHECKUP C NONE OF THE ABOVE. Y	→ 215

BEFORE PROCEDURE

211	RECORD WHETHER THE PROVIDER DID ANY OF THE FOLLOWING BEFORE PROCEDURE.	
01	Ensured that client had visual privacy	Α
02	Ensured that client had auditory privacy	В
03	Explained procedure to client before starting	С
04	(FOR NEW CLIENT) Reconfirmed client choice of method	D
05	(FOR NEW CLIENT) Confirmed client is not pregnant	E
06	Prepared all instruments before starting procedure	F
07	Washed or disinfected hands before starting procedure	G
08	Put on latex gloves before starting procedure	Н
09	Clean cervix and vagina with antiseptic	I
10	None of the above	Υ

DURING PROCEDURE

212	RECORD WHETHER THE PROVIDER DID ANY OF THE FOLLOWING DURING PROCEDURE.	
01	Performed a bimanual examination (TWO FINGERS IN VAGINA, OTHER HAND PALPATING ABDOMEN)	А
02	Conducted a speculum examination before performing bimanual examination	В
03	Inspected the cervix and vaginal mucosa (USING SPECULUM AND LIGHT)	С
04	Used a tenaculum	D
05	Sounded the uterus before inserting IUCD	E
06	Explained any of the above procedures	F
07	Used the no-touch technique for IUCD insertion	G
08	Used sterilized or high level disinfected (HLD) instruments	Н
09	None of the above	Υ

AFTER PROCEDURE

213	RECORD WHETHER THE PROVIDER DID ANY OF THE FOLLOWING AFTER PROCEDURE.	
01	Removed gloves	А
02	Washed or disinfected hands after removing gloves	В
03	Asked client to wait and rest for 5 minutes after inserting IUCD	С
04	Wiped contaminated surfaces with disinfectant	D
05	Placed reusable instruments in chlorine-based disinfecting solution immediately after the procedure	E
06	NONE OF THE ABOVE	Υ

	NO.	QUESTIONS / OBSERVATIONS	CODES
--	-----	--------------------------	-------

CLIENT - PROVIDER INTERACTION

214	RECORD WHETHER THE PROVIDER DID ANY OF THE FOLLOWING AFTER PROCEDURE.	
01	Client told that IUCD is good for up to 5 or 12 years	А
02	Client instructed to return to the clinic 3 to 6 weeks after insertion or after first menses	В
03	Client instructed to regularly check the strings after each menstruation	С
04	Client told she may experience side effects (e.g., heavy bleeding for first few months, spotting, or mild abdominal cramps)	D
05	Client instructed to return to clinic if side effects persisted	E
06	Client provided with a card stating the date IUCD was inserted and the follow-up date	F
07	(IF IUCD REMOVED): Show the removed IUCD to client	G
08	NONE OF THE ABOVE	Y

NO.	NO. QUESTIONS / OBSERVATIONS			
	8. INJECTABLE CONTRACEPTIVES			
215	CHECK Q201: WAS AN INJECTABLE CONTRACEPTIVE GIVEN?	YES	→ 220	

BEFORE PROCEDURE

216	RECORD WHETHER THE PROVIDER DID ANY OF THE FOLLOWING BEFORE PROCEDURE.	
01	(With a new client) Reconfirmed the client's choice of method	А
02	(With a new client) Verified that client was not pregnant	В
03	(Continuing client) Checked the client's card to ensure giving injection at correct time	С
04	Ensured visual privacy	D
05	Ensured auditory privacy	E
06	Washed/disinfected hands before giving the injection	F
07	Prepared injection in area with clean table or tray to set items on	G
08	None of the above	Y

DURING PROCEDURE

217	RECORD WHETHER THE PROVIDER DID ANY OF THE FOLLOWING DURING PROCEDURE	
01	(If using disposables) Used new syringe and needle from a sterile sealed pack	А
02	Opened new packet of syringe and needle	В
03	Removed needle from multiple dose vial each time	С
04	Stirred or mixed the bottle <i>before</i> drawing dose (Depo)	D
05	Cleaned and air-dried the injection site before injection	E
06	Drew back plunger before giving injection	F
07	Allowed dose to self-disperse instead of massaging the site	G
08	None of the above	Y

AFTER PROCEDURE

218	RECORD WHETHER THE PROVIDER DID ANY OF THE FOLLOWING AFTER THE PROCEDURE		
01	Disposed of sharps in puncture-resistant container (not overflowing or pierced)		
02	Tell client not to massage injection site		
03	Tell the client when to come back for her next injection		
04	None of the above		
219	INDICATE WHETHER THE NEEDLE AND SYRINGE WERE PROVIDED BY THE FACILITY OR PROVIDED BY THE CLIENT.	PROVIDED BY FACILITY	

NO.	IO. QUESTIONS / OBSERVATIONS			CODES
9. IMPLANT INSERTION AND/OR REMOVAL				
220	CHECK 201: WERE IMPLANTS EITHER INSERTED OR REMOVED?	IMPLANT INSERTION IMPLANT REMOVAL NONE OF THE ABOVE	A B Y	→ 301

BEFORE PROCEDURE

221	RECORD WHETHER THE PROVIDER DID ANY OF THE FOLLOWING BEFORE PROCEDURE.	
01	(With a new client) Reconfirmed the client's choice of method	А
02	(With a new client) Verified that client was not pregnant	В
03	Ensured visual privacy	С
04	Ensured auditory privacy	D
05	Explained the procedure to client before starting	E
06	Prepared all instruments before the procedure	F
07	Used sterilized or high-level disinfected instruments	G
08	Washed/disinfected hands before the procedure	Н
09	Put on sterile gloves and maintain sterility during insertion	I
10	None of the above	Y

DURING PROCEDURE

222	RECORD WHETHER THE PROVIDER DID ANY OF THE FOLLOWING DURING PROCEDURE.	
01	Cleaned skin where incision was made with antiseptic	А
02	Used sterile towel to protect area	В
03	Used new or sterilized needle and syringe for local anesthetic	С
04	Allowed time for local anesthetic to take effect prior to making incision	D
05	None of the above	Υ

AFTER PROCEDURE

223	RECORD WHETHER THE PROVIDER DID ANY OF THE FOLLOWING AFTER PROCEDURE.	
01	Disposed of sharps in puncture-resistant containers	А
02	Wiped contaminated surfaces with disinfectant	В
03	Placed instruments in a chlorine solution immediately after completing the procedure	С
04	Removed gloves	D
05	Washed/disinfected hands after removing gloves	E
06	Explained care of incision area and removal of the bandage	F
07	Discussed return visit to remove plaster	G
08*	Provided client with card or health passport stating date implant was inserted and date when the lifespan of the implant will be completed (3 or 5 years later)	Н
09*	Provider asked client to palpate or feel area where implant was inserted	I
10	None of the above	Y

NO.	QUESTIONS / OBSERVATIONS	CODES
	PROVIDER/CLIENT INTERACTION	
224	RECORD WHETHER THE PROVIDER DID ANY OF THE FOLLOWING.	
01	Client instructed that the implant is good for 3-5 years (# OF YEARS DEPENDS ON TYPE)	А
02	Client told about possible menstrual changes and/or side effects	В
03	Client told about other (NON-MENSTRUAL) side effects such as nausea, weight gain, or breast tenderness	С
04	Client instructed to return to clinic if side effects persisted	D
05	(IN THE CASE OF REMOVAL): Client shown each implant stick that was removed and assured that all have been removed	E
06	Provided client with a card stating date that implant was inserted and date when implant should be removed	F
07	Shouted at the client	G
80	Insulted the client	Н
09	Slapped/pinched the client	ı
10	Threatened to withold care	J
11	None of the above	Y

PROVIDED BY FACILITY. PROVIDED BY CLIENT.

DON'T KNOW.....

2

8

INDICATE WHETHER THE NEEDLE AND SYRINGE WERE PROVIDED BY THE FACILITY OR PROVIDED BY THE CLIENT.

225

Appendix B	•	449

NO. QUESTIONS / OBSERVATIONS CODES

10. CLIENT'S FAMILY PLANNING STATUS TO BE ASKED OF PROVIDER AFTER CONSULTATION

	AFTER THE CONSULTATION, ASK THE PROVIDER T	HE FOLLOWING QUESTIONS		
301	What was the client's family planning status at the beginning of this consultation?	CURRENT USER	→ →	304 304 304
302	What was the client's principal reason for the visit?	RESUPPLY/ROUTINE FOLLOW-UP		
303	What was the outcome of the visit? (FOR CURRENT USER)	CONTINUED WITH CURRENT METHOD	* * * *	305 305 305 305 306
304	What was the outcome of the visit? (IF NOT A CURRENT USER)	ACCEPTED TO START METHOD	-	306
305	Did the client leave the facility with a method? IF NO, RECORD THE REASON THE CLIENT DID NOT RECEIVE METHOD.	YES, LEFT WITH METHOD 1 NO, METHOD NOT IN STOCK 2 NO, REQUIRES APPOINTMENT 3 NO, DELAY RECEIVING DUE TO HEALTH PROBLEM 4 NO, PREGNANCY STATUS UNCERTAIN 5 OTHER 6		
306	INDICATE WHETHER THE PROVIDER WROTE IN OR ON AN INDIVIDUAL CLIENT'S CARD AFTER THE CONSULTATION.	YES		
307	RECORD THE TIME THE OBSERVATION ENDED			

2021 ETHIOPIAN SERVICE PROVISION ASSESSMENT PLUS SURVEY

OBSERVATION OF SICK CHILD CONSULTATION

1. Facility Identification

	QTYPE S C O
FACILITY NUMBER	
PROVIDER SERIAL NUMBER [FROM STAFF LISTING FORM]	
CLIENT CODE [FROM CLIENT LISTING FORM]	
2. Facility typ	е
REFERRAL HOSPITAL GENERAL HOSPITAL PRIMARY HOSPITAL HEALTH CENTER HEALTH POST HIGHER CLIINIC MEDIUM CLINIC LOWER CLINIC	. 01 . 02 . 03 . 04 . 05 . 06 . 07 . 08
3. Provider Inform	ation
MD SPECIALIST: GENERAL SURGEON. 02 SPECIAL MD SPECIALIST: OBGYN 04 INTEGRAT MD SPECIALIST: INTERNIST. 05 MSc IN M MD SPECIALIST: PEDIATRICIAN. 06 LABORAT MD PSYCHIATRIST. 07 LABORAT OTHER MD SPECIALIST, INCLUDING MICROBI SERVICE SPECIALISTS 09 BIO-MED HEALTH OFFICER. 10 HEALTH NURSE (DIPLOMA). 12 HEALTH NURSE (BSc). 14 OTHER CO	PROVIDER CATEGORY S (DIPLOMA)
SEX OF PROVIDER: (1=Male; 2=Female)	SEX OF PROVIDER
4. Information About O	bservation
Date of the observation Name of the observer:	DAY MONTH YEAR 202 OBSERVER CODE

4. OBSERVATION OF SICK CHILD CONSULTATION

NO.	QUESTIONS	CODING CLASSIFICATION	GO TO			
BEFORE OBSERVING THE CONSULTATION, OBTAIN PERMISSION FROM BOTH THE SERVICE PROVIDER AND THE CLIENT. MAKE SURE THAT THE PROVIDER KNOWS THAT YOU ARE NOT THERE TO EVALUATE HIM OR HER, AND THAT YOU ARE NOT AN "EXPERT" TO BE CONSULTED DURING THE SESSION.						
	READ TO PROVIDER: Hello. I am [OBSERVER]. I am representing the ETHIOPIAN PUBLIC HEALTH INSTITUTE (EPHI) and the FMoH. We are conducting a study of health facilities in ETHIOPIA with the goal of finding ways to improve the delivery of services. I would like to observe your consultation with this client in order to understand how services for sick children are provided in this facility.					
	Information from this observation is confidential. Neithe The information acquired during this observation may b improve services, or for research on health services; he clients will be entered in any database.	e used by the MOH or other organizations to)			
	Do you have any questions for me? If at any point you feel uncomfortable you can ask me to leave. However, we hope you won't mind our observing your consultation. Data collection will take place (August – December, 2021), data will be released on July 2022 Datasets from this study will only be available for legitimate research purposes If you have any question regarding the survey please contact: Fikreselassie Getachew, CO Principle Investigator, EPHI, Addis Ababa, Ethiopia, Cell No. 0913210444					
	Do I have your permission to be present at this consultation. Interviewer's signature	DAY MONTH YEAR				
	(Indicates respondent's willingness to participate)					
100	RECORD WHETHER PERMISSION WAS RECEIVED FROM THE PROVIDER.	YES	→ END			
	INSTITUTE (EPHI) and the FMoH. We are conducting a study of health services in ETHIO are receiving services today in order to understand how. We are not evaluating the [NURSE/DOCTOR/PROVID this observation may be provided to researchers for any will be provided in any shared data, so your identity and confidential.	v sick child services are provided in this facili ER] or the facility. And although information alyses, neither your name nor the date of se d any information about you will remain comp	ity. from rvice oletely			
	Please know that whether you decide to allow me to ob whether you agree to participate or not will not affect the prefer I leave please feel free to tell me. Data collection will take place (August – December, 2021), da Datasets from this study will only be available for legitimate re If you have any question regarding the survey please contact Fikreselassie Getachew, CO Principle Investigator, EPHI, Add	e services you receive. If at any point you wo ata will be released on July 2022 esearch purposes :				
	After the consultation, my colleague would like to talk w you have any questions for me at this time? Do I have you like to talk w you have any questions for me at this time? Do I have you like to talk w you have any questions for me at this time? Do I have you have any questions for me at this time? Do I have you have any questions for me at this time? Do I have you have any questions for me at this time? Do I have you have any questions for me at this time? Do I have you have any questions for me at this time? Do I have you have any questions for me at this time? Do I have you have any questions for me at this time? Do I have you have any questions for me at this time? Do I have you have any questions for me at this time? Do I have you have any questions for me at this time? Do I have you have any questions for me at this time?	your permission to be present at this consult				

101	RECORD WHETHER PERMISSION WAS RECEIVED FROM THE CARETAKER.	YES	→ END
102	RECORD THE TIME THE OBSERVATION STARTED		
103	IS THIS THE FIRST OBSERVATION FOR THIS PROVIDER FOR THIS SERVICE?	YES	
104	RECORD SEX OF THE CHILD. CONFIRM SEX OF CHILD WITH THE PROVIDER	MALE	
104a	RECORD CHILD AGE ASK THE PROVIDER FOR THE CHILD AGE	MONTH YEAR	
104c	CHECK COVER PAGE FACILITY TYPE CODE '1', '2' or '3' CIRCLET COD	E '4', '5', '6', '7', or '8' CIRCLED	105Aa

5. PROVIDER INTERACTION WITH CARETAKER AND CHILD

NO.	QUESTIONS / OBSERVATIONS		
	RESPECT AND FRIENDLINESS		
105A	RECORD WHETHER THE PROVIDER DID ONE OF THE FOLLOWING		
01	Called the client by her/his appropriate name or appropriate title	A	
02	Greet the client (and others present) in a friendly and respectful manner	В	
03	Introduced her/himself and title (midwife, nurse, etc)	D	
04	None of the above	Y	

CLIENT HISTORY

							-
105	RECORD WHETHER A PROVIDER ASKED ABOUT OR WHETHER THE CARETAKER MENTIONED THAT THE CHILD HAD ANY O THE FOLLOWING MAIN SYMPTOMS	A) CARE		B) PROV		C) C/ RESP(ARETAKER ONSE TO (B)
	THE POLESWING MAIN OTHER POINS	YES	NO	YES	NO	YES	NO
01	Fever	1 02 ₄	2 → B	1→C	2 02	1	2
02	Cough or difficult breathing (e.g., fast breathing or chest in-drawing)	1 03 ∢	2 → B	1 → C	2 03	1	2
03	Diarrhea	1 04 ∢	2 → B	1 → C	2 04	1	2
04	Ear pain or discharge	1 106₄	2 → B	1 → C	2 106	1	2
106	RECORD WHETHER A PROVIDER ASKED ABOUT OR WHETHER THE CARETAKER MENTIONED ANY OF THE FOLLOWING GENERAL DANGER SIGNS	A) CARE MENTIC		B) PROV			ARETAKER ONSE TO (B)
	GENERAL DANGER SIGNS	YES	NO	YES	NO	YES	NO
01	Child is unable to drink or breastfeed	1 7 024	2 → B	1 → C	2 02	1	2
02	Child vomits everything	1 7 03 ₄	2 → B	1 → C	2 03	1	2
03	Child has had convulsions with this illness	1 107	2 → B	1 → C	2 107 ←	1	2
107	RECORD WHETHER A PROVIDER CHECK FOR SUSPECTED SYMPTOMATIC HIV INFECTION BY ASKING FOR ANY OF	A) CARE MENTIC		B) PROV			ARETAKER ONSE TO (B)
	THE FOLLOWING:	YES	NO	YES	NO	YES	NO
01	Mother's HIV status	1 7	2 → B	1 → C	2 02 ←	1	2
02	TB disease in any parent in the last 5 years	1 7 03₄	2 → B	1 → C	2 03 ∢	1	2
03	Two or more episodes of diarrhea in child each lasting 14 days or more	h 1	2 → B	1 → C	2 ¬ 04 4	1	2
04	Severe pneumonia (history of cough with che in drawing, convulsion, coma or or irritability)		2 → B	1 → C	2 05 ∢	1	2
05	Very severe disease (In absence of cough, history of chest in drawing, convulsion, coma or irritability)	1 10&	2 → B	1 → C	2 108 ←	1	2

PHYSICAL EXAMS

	RECORD WHETHER A PROVIDER PERFORMED ANY OF THE FOLLOWING PHYSICAL EXAMINATIONS ON THE SICK CHILD	
108A	PREPARATION FOR PHYSICAL EXAMINATION	
100A	PREFARATION FOR FITTOICAL EXAMINATION	
01	Washed his/her hands with soap or use alcohol hand rub prior to examination	Α
02	Explained the procedure to be performed including physical examination to be conducted	В
03	Explained why the procedure (including physical examination) was needed	С
04	Obtained permission before procedure (including physical examination)	D
05	None of the above	Υ
108B	PHYSICAL EXAMINATION	
02	Took child's temperature by thermometer	Α
03	Felt the child for fever or body hotness	В
04	Counted respiration (breaths) for 60 seconds	L
05	Auscultated child (listen to chest with stethoscope) or count pulse	М
06	Checked skin turgor for dehydration (e.g., pinch abdominal skin)	N
07	Checked for pallor by looking at palms	0
08	Checked for pallor by looking at conjunctiva	Р
09	Looked into child's mouth	Н
10	Checked for neck stiffness	С
11	Looked in child's ear	F
12	Felt behind child's ear	G
13	Undressed child to examine (up to shoulders/down to ankles)	Q
14	Pressed both feet to check for edema	R
15	Weighed the child	S
16	Plotted weight on growth chart	Т
17	Checked for enlarged lymph nodes in 2 or more of the following sites: neck, axillae, groin	V
18	None of the above	Y

OTHER ASSESSMENTS

109	RECORD WHETHER A PROVIDER ASKED ABOUT OR PERFORMED OTHER ASSESSMED OF THE CHILD'S HEALTH BY DOING ANY OF THE FOLLOWING :	NTS
01	Offered the child something to drink or asked the mother to put the child to the breast MARK AS YES IF YOU OBSERVE CHILD DRINKS OR BREASTFEEDS DURING VISIT	А
02	Asked about normal feeding habits or practices when the child is not ill	В
03	Asked about normal <i>breastfeeding</i> habits or practices when the child is not ill	С
04	Asked about feeding or breastfeeding habits or practices for child during this illness	D
05	Mentioned the child's weight or growth to the caretaker, or discussed growth chart	E
06	Looked at the child's immunization card or asked caretaker about child vaccination history	F
07	Asked if child received Vitamin A within past 6 months	G
08	Looked at the child's health card either before beginning the consultation, or while collecting information from the caretaker, or while examining the child	Н
	THIS ITEM MAY BE EITHER THE VACCINATION CARD OR OTHER HEALTH CARD	
09	Wrote on the child's health card	I
10	Asked if child received any de-worming medication in last 6 months	J
11	None of the above	Y

COUNSELING OF CARETAKER

110	RECORD WHETHER A PROVIDER DID ANY OF THE FOLLOWING	
01	Provided general information about feeding or breastfeeding the child even when not sick	Α
02	Told the caretaker to give extra fluids to the child during this illness	В
03	Told the caretaker to continue feeding the child during this illness	С
04	Told the caretaker what illness(es) the child has	D
05	Described signs and/or symptoms in the child for which to immediately bring child back	E
06	Used a visual aid to educate caretaker	F
07	None of the above	Υ

ADDITIONAL COUNSELING

111	RECORD WHETHER A PROVIDER DID ANY OF THE FOLLOWING THIS REFERS ONLY TO MEDICINES THAT THE CARETAKER WILL GIVE TO THE SICK CHILD AT HOME AND DOES NOT INCLUDE STAT DOSES OR ONE TIME MEDS GIVEN TO THE CHILD DURING THE VISIT (E.G., ORS OR PAIN MEDICINE) FOR URGENT TREATMENT OF SYPMTOMS.	
01	Prescribed or provided oral medications during or after consultation	Α
02	Explained how to administer oral treatment(s)	В
03	Asked the caretaker to repeat the instructions for giving medications at home	С
04	Gave the first dose of the oral treatment	D
05	Discuss follow-up visit for the sick child	E
06	None of the above	Υ

NO.	QUESTIONS / OBSERVATIONS	CODES
-----	--------------------------	-------

REFERRALS AND ADMISSIONS

	TEI EITIVAES AITS AE			
112	RECORD WHETHER THE PROVIDER DID ANY OF T	HE FOLLOWING		
01	RECOMMEND THAT CHILD BE HOSPITALIZED URGENTLY (I.E., ADMITTED TO THE HOSPITAL OR REFERRED TO ANOTHER HOSPITAL)			А
02	REFERRED CHILD TO ANOTHER PROVIDER WITH	N FACILITY FOR OTHER CARE		В
03	REFERRED CHILD FOR A LABORATORY TEST WIT	HIN OR OUTSIDE FACILITY		С
04	EXPLAINED THE REASON FOR (ANY) REFERRAL			D
05	GAVE REFERRAL SLIP TO CARETAKER			Е
06	EXPLAINED WHERE (OR TO WHOM) TO GO			F
07	PROVIDER EXPLAINED WHEN TO GO FOR REFER	RAL		G
08	NOTIFY CARETAKER SPECIFICALLY OF A MALARIA	A RDT OR BF RESULT		Н
09	NONE OF THE ABOVE			Υ
113	WHAT WAS THE OUTCOME OF THIS CONSULTATION? [THIS IS THE POINT WHEN THE OBSERVATION IS CONCLUDED]	TREATED AND SENT HOME CHILD REFERRED TO PROVIDER, SAME FACILITY. CHILD ADMITTED, SAME FACILITY CHILD SENT TO LAB CHILD REFERRED TO OTHER FACILITY	2 3	
	OVERALL OBSERVATIONS	OF INTERACTION		
114A	RECORD WHETHER THE PROVIDER ASKED IF THE CLIENT HAD ANY QUESTIONS AND ENCOURAGED QUESTIONS.	YES, ASKED QUESTIONS NO, DID NOT ASK QUESTIONS.		1 2
114B	RECORD WHETHER THE PROVIDER DID ON OF THE FO	LLOWING		
01	Shouted at the client			Α
02	Insulted the client			В
03	Slapped/pinched the client			С
04	Threatened to withold care			D
05	Non of the above	_	_	Υ
	•			

6. DIAGNOSIS

ASK THE PROVIDER TO TELL YOU THE DIAGNOSIS FOR THE SICK CHILD. IF A DIAGNOSIS OF DEHYDRATION WAS MADE, ASK IF IT WAS SEVERE, MODERATE, OR NO DEHYDRATION AND INDICATE ACCORDINGLY. FOR ANY OTHER DIAGNOSIS, SIMPLY CIRCLE THE DIAGNOSIS MADE.

	OSIS (OR MAIN SYMPTOM, IF NO DIAGNOSIS)	
201	DEHYDRATION	
	SEVERE DEHYDRATION	1
	MODERATE DEHYDRATION	2 3
	NO DEHYDRATION.	4
	NONE OF THE ABOVE	8
202	RESPIRATORY SYSTEM	
	SEVERE PNEUMONIA/ VERY SEVERE DISEASE	Α
	PNEUMONIA	B C
	BRONCHIAL SPASM/ASTHMA	D
	UPPER RESPIRATORY INFECTION (URI)	Ē
	RESPIRATORY ILLNESS, DIAGNOSIS UNCERTAIN.	F
	NONE OF THE ABOVE	Υ
203	DIGESTIVE SYSTEM / INTESTINAL	
	ACUTE WATERY DIARRHEA.	A
	DYSENTERY	B C
	PERSISTENT DIARRHEA	D
	OTHER DIGESTIVE / INTESTINAL (SPECIFY)	
	NONE OF THE ABOVE	Υ
204	MALARIA	
	MALARIA (CLINICAL DIAGNOSIS)	1
	MALARIA (BLOOD SMEAR)	2 3
	NONE OF THE ABOVE.	8
205	FEVER/MEASLES	
	FEVER OF UNKNOWN ORIGIN	1
	MEASLES WITH NO COMPLICATIONS	2 3
	TYPHOID FEVER	4
	URINARY TRACK INFECTION	5
	SEPTICEMIA	6
	MENINGITIS	7 8
206	EAR	
	MASTOIDITIS.	A
	ACUTE EAR INFECTION.	B
	CHRONIC EAR INFECTION. OTHER EAR INFECTION.	C
	NONE OF THE ABOVE.	Ŷ
206A	MALNUTRITION	
	SEVERE MALNUTRITION	1
	MODERATE MALNUTRITION.	_
	MILD MALNUTRITION.	3
207	NONE OF THE ABOVE THROAT	0
-0.		1
	SORE THROAT DIAGNOSIS (SPECIFY)	2
	NONE OF THE ABOVE	8

NO.	QUESTIONS / OBSERVATIONS	С	ODES
208	OTHER DIAGNOSIS		
	ABSESS. BACTERIAL CONJUCTIVITIS. SKIN CONDITIOIN. ANY OTHER DIAGNOSIS (SPECIFY) NO OTHER DIAGNOSIS.	С	

7. TREATMENT

	7. TREATME			
	OUT THE TREATMENT THAT WAS EITHER PRESCRI		ESSA	RY.
209	Did you prescribe any treatment today for this child? IF YES, CIRCLE ALL TREATMENTS THAT WERE PRESCRIBED OR PROVIDED TO CHILD IN THE FOLLOWING QUESTIONS	YES	→	215
210*	GENERAL TREATMENT			
01	BENZYL PENICILLIN INJECTION			Α
02	OTHER ANTIBIOTIC INJECTION			В
03	OTHER INJECTION			С
04	CO-TRIMOXAZOLE TABLETS			D
05	CO-TRIMOXAZOLE SYRUP			E
06	AMOXICILLIN CAPSULES			F
07	AMOXICILLIN SYRUP			G
80	OTHER ANTIBIOTIC TABLET/SYRUP			Н
09	PARACETAMOL			I
10	OTHER FEVER REDUCING MEDICINE			J
11	ZINC			K
12	VITAMINS (OTHER THAN VITAMIN A)			L
13	COUGH SYRUPS/OTHER MEDICATION AMOXICILLIN INJECTION			M N
14 15	GENTAMYCIN INJECTION			0
16	CHLORAMPHENICOL INJECTION			P
17	NONE OF THE ABOVE			Y
211	RESPIRATORY			
01	NEBULISER OR INHALER			Α
02	INJECTABLE BRONCHODILATOR (E.G., ADRENALII	NE)		В
03	ORAL BRONCHODILATOR			С
04	DRY EAR BY WICKING			D
05	NONE OF THE ABOVE			Υ
212*	MALARIA			
01	INJECTABLE QUININE			Α
02	INJECTABLE ARTEMETHER / ARTESUNATE			В
03	OTHER INJECTABLE ANTIMALARIAL (E.G., FANSID	AR)		С
04	SUPPOSITORY ARTEMETHER / ARTESUNATE			D
05	ORAL ARTEMETER / ARTESUNATE (ACT/AL, E.G.,	COARTEM)		F
06	ORAL QUININE			I
07	OTHER ORAL ANTIMALARIAL			J
08	NONE OF THE ABOVE			Υ

NO.	QUESTIONS / OBSERVATIONS	CODES
213*	DEHYDRATION	
01	HOME ORT (PLAN A)	А
02	INITIAL ORT IN FACILITY (4 HOURS - PLAN B)	В
03	INTRAVENOUS FLUIDS (PLAN C)	С
04	HOME ORT (PLAN A) WITH ZINC	D
05	GAVE ORT AND REFERRED	Е
06	NONE OF THE ABOVE	Υ
213A	MALNUTRITION	
01	CHILD ADMITTED OR REFERRED TO ANOTHER FACILITY (SEVERE MALNUTRITION)	1
02	MOTHER COUNSELED ACCORDING TO FEEDING RECOMMENDATION (MODERATE MAL)	2
03	MOTHER ADVISED ON WHEN TO RETURN TO FACILITY (MILD MALNUTRITION)	3
04	NONE OF THE ABOVE	8
214	OTHER TREATMENT & ADVICE	
01	VITAMIN A (MAY ALSO BE FOR IMMUNIZATION)	А
02	FEEDING SOLID FOODS	В
03	FEEDING EXTRA LIQUIDS	С
04	FEEDING BREAST MILK	D
05	PRESCRIBED/GAVE DEWORMING TABLETS	E
06	ANY OTHER TREATMENT	Х
07	NONE OF THE ABOVE	Y

ASK PROVIDER

215	Is this [NAME'S] first visit to this facility for this illness, or is this a follow-up visit?	FIRST VISIT	
215A	Did [NAME] have a malaria RDT done anywhere in this facility before coming into this consultation room to see you today?	YES	→ 216
215B	Did you see, or did the client show you the malaria RDT result as part of this consultation?	YES	216
215C	What was the malaria RDT result?	RDT POSITIVE	
216	Did you vaccinate the child during this visit or or refer the child for vaccination today other than VITAMIN A supplementation? IF NO: Why not?	YES, VACCINATED CHILD	
217	RECORD THE TIME THE OBSERVATION ENDED	:	
Observe	r's comments:		

5. PROVIDER INTERACTION WITH CARETAKER AND CHILD

NO.	QUESTIONS / C	BSERVA	ATIONS				CODES	
105Aa	RECORD WHETHER THE PROVIDER DID ONE OF THE FOLLOWING							
01	Called the client by her/his appropriate name							
02	Greet the caretaker (and others present) in a friendly and respectful manner							
03	Introduced her/himself and title (midwife, nurse, e	etc)					D	
04	None of the above						Y	
	I CLIENT	Г НІЅТОІ	RY					
105a	RECORD WHETHER A PROVIDER ASKED ABOUT OR WHETHER THE CARETAKER MENTIONED THAT THE CHILD HAD ANY O	A) CARI	ETAKER ONNED	B) PRO ASK		RESP	RETAKEF ONSE TO (B)	
	THE FOLLOWING MAIN SYMPTOMS	YES	NO	YES	NO	YES	NO	
01	Fever	1702	2 → B	1 → C	2 02	1	2	
02	Cough or difficult breathing (e.g., fast breathing or chest in-drawing)	1 03	2 → B	1 → C	2 03 -	1	2	
03	Diarrhea	1 04	2 → B	1 → C	2 04	1	2	
04	Ear pain or discharge	1 7 106a	2 → B	1 → C	2 106a	1	2	
106a	MENTIONED ANY OF THE FOLLOWING	A) CARI			· · · · · · · · · · · · · · · · · · ·		RESP	RETAKE ONSE TO (B)
	GENERAL DANGER SIGNS	YES	NO	YES	NO	YES	NO	
01	Child is unable to drink or breastfeed	1 02	2 → B	1 → C	2 02	1	2	
02	Child vomits everything	1 03	2 → B	1 → C	2 03	1	2	
03	Child has had convulsions with this illness	1 04	2 → B	1 → C	2 04	1	2	
04*	Child is very thirsty	1 0 5	2 → B	1 → C	2 05	1	2	
05*	Child restless, irritable	1 06	2 → B	1 → C	2 06	1	2	
	RECORD WHETHER THE PROVIDER CHECKED IF							
06*	Child is lethargique or unconscious			1	2			
07*	Child is drinking eagerly after given fluid			1	2			

107	FOR SUSPECTED SYMPTOMATIC HIV INFECTION BY ASKING FOR ANY OF THE FOLLOWING:	A) CARETAKER MENTIONNED		B) PROVIDER ASKED		C) CARETAKER RESPONSE TO (B)	
		YES	NO	YES	NO	YES	NO
01	Mother's HIV status	1702	2 → B	1 → C	2 02	1	2
02	TB disease in any parent in the last 5 years	1 03	2 → B	1 → C	2 ¬ 03+	1	2
03	Two or more episodes of diarrhea in child each lasting 14 days or more	ch 1 ¬ 04≠	2 → B	1 → C	2 ¬ 04	1	2
04	Severe pneumonia (history of cough with che in drawing, convulsion, coma or or irritability)		2 → B	1 → C	2 05	1	2
05	Very severe disease (In absence of cough, history of chest in drawing, convulsion, coma or irritability)	1 — 10 8a	2→B	1 → C	2 108 e	1	2

PHYSICAL EXAMS

108a	RECORD WHETHER A PROVIDER PERFORMED ANY OF THE FOLLOWING PHYSICAL EXAMINATIONS ON THE SICK CHILD	
108Aa	PREPARATION FOR PHYSICAL EXAMINATION	
01	Washed his/her hands with soap or use alcohol hand rub prior to examination	Α
02	Explained the procedure to be performed including physical examination to be conducted	В
03	Explained why the procedure (including physical examination) was needed	С
04	Obtained permission before procedure (including physical examination)	D
05	None of the above	Υ
108Ba	PHYSICAL EXAMINATION FEVER, RECORD WHETHER THE PROVIDER	
01	Took child's temperature by thermometer	Α
02	Felt the child for fever or body hotness	В
04	Checked for neck stiffness	С
05	Looked or felt for bulguing fontanels (for age ≤ 12 months)	D
06	Looked for any bacterial causes of fever (Looked for local tenderness; orals sores; refusal to us a limb: hot tender swelling; red tender skin or boils; lower abdominal pain or pain on passing uri in older children (age > 12 months)	
08	Looked in child's ear	F
09	Felt behind child's ear	G
10	Looked into child's mouth	Н
11	Examined child skin	I
12	Looked into child eyes for redness or draining	J
13	Examined child cornea	K

	IF COUGH, RECORD WHETHER A PROVIDER	
14	Counted respiration (breaths) for 60 seconds	L
15	Counted pulse	М
	IF DIARRHEA	
16	Checked skin turgor for dehydration (e.g., pinch abdominal skin)	N
	OTHER	
17	Checked for pallor by looking at palms	0
18	Checked for pallor by looking at conjunctiva	Р
19	Undressed child to examine (up to shoulders/down to ankles)	Q
20	Pressed both feet to check for edema	R
21	Weighed the child	S
22	Plotted weight on growth chart	Т
23	Checked for enlarged lymph nodes in 2 or more of the following sites: neck, axillae, groin	V
24	None of the above	Y

OTHER ASSESSMENTS

109a	RECORD WHETHER A PROVIDER ASKED ABOUT OR PERFORMED OTHER ASSESSME OF THE CHILD'S HEALTH BY DOING ANY OF THE FOLLOWING :	NTS
01	Offered the child something to drink or asked the mother to put the child to the breast MARK AS YES IF YOU OBSERVE CHILD DRINKS OR BREASTFEEDS DURING VISIT	А
02	Asked about normal feeding habits or practices when the child is not ill	В
03	Asked about normal <i>breastfeeding</i> habits or practices when the child is not ill	С
04	Asked about feeding or breastfeeding habits or practices for child during this illness	D
05	Mentioned the child's weight or growth to the caretaker, or discussed growth chart	E
06	Looked at the child's immunization card or asked caretaker about child vaccination history	F
07	Asked if child received Vitamin A within past 6 months	G
08	Looked at the child's health card either before beginning the consultation, or while collecting information from the caretaker, or while examining the child	Н
	THIS ITEM MAY BE EITHER THE VACCINATION CARD OR OTHER HEALTH CARD	
09	Wrote on the child's health card	I
10	Asked if child received any de-worming medication in last 6 months	J
11*	Did blood film or RDT	K
12	None of the above	Υ

COUNSELING OF CARETAKER

110a	RECORD WHETHER A PROVIDER DID ANY OF THE FOLLOWING	
01	Provided general information about feeding or breastfeeding the child even when not sick	Α
02	Told the caretaker to give extra fluids to the child during this illness	В
03	Told the caretaker to continue feeding the child during this illness	С
04	Told the caretaker what illness(es) the child has	D
05	Described signs and/or symptoms in the child for which to immediately bring child back	E
06	Used a visual aid to educate caretaker	F
07	None of the above	Y

ADDITIONAL COUNSELING

111a	RECORD WHETHER A PROVIDER DID ANY OF THE FOLLOWING THIS REFERS ONLY TO MEDICINES THAT THE CARETAKER WILL GIVE TO THE SICK C HOME AND DOES NOT INCLUDE STAT DOSES OR ONE TIME MEDS GIVEN TO THE CHI	
01	Prescribed or provided oral medications during or after consultation	А
02	Explained how to administer oral treatment(s)	В
03	Asked the caretaker to repeat the instructions for giving medications at home	С
04	Gave the first dose of the oral treatment	D
05	Discuss follow-up visit for the sick child	Е
06	None of the above	Υ
112a	RECORD WHETHER THE PROVIDER DID ANY OF THE FOLLOWING	•
01	RECOMMEND THAT CHILD BE HOSPITALIZED URGENTLY (I.E., ADMITTED TO THE HOSPITAL OR REFERRED TO ANOTHER HOSPITAL)	Α
02	REFERRED CHILD TO ANOTHER PROVIDER WITHIN FACILITY FOR OTHER CARE	В
03	REFERRED CHILD FOR A LABORATORY TEST WITHIN OR OUTSIDE FACILITY	С
04	EXPLAINED THE REASON FOR (ANY) REFERRAL	D
05	GAVE REFERRAL SLIP TO CARETAKER	Е
06	EXPLAINED WHERE (OR TO WHOM) TO GO	F
07	PROVIDER EXPLAINED WHEN TO GO FOR REFERRAL	G
08*	NOTIFY CARETAKER SPECIFICALLY OF A MALARIA RDT OR BF RESULT	Н
09*	REFERRED TO HEALTH CENTER	I
10	NONE OF THE ABOVE	Y

REFERRALS AND ADMISSIONS 113a WHAT WAS THE OUTCOME OF THIS TREATED AND SENT HOME..... 1 CHILD REFERRED TO CONSULTATION? PROVIDER, SAME FACILITY..... 2 CHILD REFERRED TO [THIS IS THE POINT WHEN THE OTHER FACILITY..... 5 OBSERVATION IS CONCLUDED] OVERALL OBSERVATIONS OF INTERACTION 114Aa RECORD WHETHER THE PROVIDER ASKED YES, ASKED QUESTIONS..... 1 IF THE CLIENT HAD ANY QUESTIONS NO, DID NOT ASK QUESTIONS..... 2 AND ENCOURAGED QUESTIONS. RECORD WHETHER THE PROVIDER DID ON OF THE FOLLOWING 114Ba Shouted at the client 02 Insulted the client В С 03 Slapped/pinched the client 04 Threatened to withold care D 05 None of the above Υ

6. DIAGNOSIS

ASK THE PROVIDER TO TELL YOU THE DIAGNOSIS FOR THE SICK CHILD. IF A DIAGNOSIS OF DEHYDRATION WAS MADE, ASK IF IT WAS SEVERE, MODERATE, OR NO DEHYDRATION AND INDICATE ACCORDINGLY. FOR ANY OTHER DIAGNOSIS, SIMPLY CIRCLE THE DIAGNOSIS MADE.

DIAGNIC	AND COR MAIN CYMPTOM IE NO DIAGNOSIS	
201a	DSIS (OR MAIN SYMPTOM, IF NO DIAGNOSIS) DEHYDRATION	
	SEVERE DEHYDRATION. MODERATE DEHYDRATION. MILD DEHYDRATION. NO DEHYDRATION. NONE OF THE ABOVE.	1 2 3 4 8
202a	RESPIRATORY SYSTEM	
	SEVERE PNEUMONIA/ VERY SEVERE DISEASE PNEUMONIA NO PNEUMONIA, COUGH, OR COLD BRONCHIAL SPASM/ASTHMA UPPER RESPIRATORY INFECTION (URI) RESPIRATORY ILLNESS, DIAGNOSIS UNCERTAIN. NONE OF THE ABOVE.	A B C D E F Y
203a	DIGESTIVE SYSTEM / INTESTINAL	
	ACUTE WATERY DIARRHEA. DYSENTERY. AMEBIASIS PERSISTENT DIARRHEA. OTHER DIGESTIVE / INTESTINAL (SPECIFY) NONE OF THE ABOVE.	B C D
204a	MALARIA	
	MALARIA (CLINICAL DIAGNOSIS). MALARIA (BLOOD SMEAR)	1 2 3 8
205a	FEVER/MEASLES	
	FEVER OF UNKNOWN ORIGIN. MEASLES WITH NO COMPLICATIONS. MEASLES WITH COMPLICATIONS (E.G., MOUTH/EYE OR SEVERE). TYPHOID FEVER. URINARY TRACK INFECTION. SEPTICEMIA. MENINGITIS. NONE OF THE ABOVE.	1 2 3 4 5 6 7 8
206a	EAR	
	MASTOIDITIS. ACUTE EAR INFECTION. CHRONIC EAR INFECTION. OTHER EAR INFECTION. NONE OF THE ABOVE.	A B C X Y
206Aa	MALNUTRITION	
	SEVERE MALNUTRITION. MODERATE MALNUTRITION. MILD MALNUTRITION. NONE OF THE ABOVE.	2 3

207a	THROAT	
	SORE THROAT	
	OTHER THROAT DIAGNOSIS (SPECIFY) 2 NONE OF THE ABOVE 8	
208a	OTHER DIAGNOSIS	
	ABSESSA	
	BACTERIAL CONJUCTIVITIS B	
	BACTERIAL CONJUCTIVITIS. B SKIN CONDITIOIN. C	
	BACTERIAL CONJUCTIVITIS B	
	BACTERIAL CONJUCTIVITIS. B SKIN CONDITIOIN. C	

7. TREATMENT

ASK ABOUT THE TREATMENT THAT WAS EITHER PRESCRIBED OR PROVIDED. PROMPT IF NECESSARY.				
209a	Did you prescribe any treatment today for this child? IF YES, CIRCLE ALL TREATMENTS THAT WERE PRESCRIBED OR PROVIDED TO CHILD IN THE FOLLOWING QUESTIONS	YES	→	215
210a	GENERAL TREATMENT			
04	CO-TRIMOXAZOLE TABLETS			D
05	CO-TRIMOXAZOLE SYRUP			Е
06	AMOXICILLIN CAPSULES			F
07	AMOXICILLIN SYRUP			G
08	OTHER ANTIBIOTIC TABLET/SYRUP			Н
09	PARACETAMOL			1
11	ZINC			K
17	NONE OF THE ABOVE			Υ
211a	RESPIRATORY			
01	NEBULISER OR INHALER			Α
02	INJECTABLE BRONCHODILATOR (E.G., ADRENALINE)			В
03	ORAL BRONCHODILATOR			С
04	DRY EAR BY WICKING			D
05	NONE OF THE ABOVE Y			Υ
212a	MALARIA			
01	INJECTABLE QUININE			Α
02	INJECTABLE ARTEMETHER / ARTESUNATE			В
03	OTHER INJECTABLE ANTIMALARIAL (E.G., FANSIDAR)			С
04	SUPPOSITORY ARTEMETHER / ARTESUNATE			D
05	ORAL ARTEMETER / ARTESUNATE (ACT/AL, E.G., COARTEM)			F
06	ORAL QUININE			I
07	OTHER ORAL ANTIMALARIAL			J
08	NONE OF THE ABOVE			Υ

213a	DEHYDRATION	
01	HOME ORT (PLAN A)	Α
02	INITIAL ORT IN FACILITY (4 HOURS - PLAN B)	В
03	INTRAVENOUS FLUIDS (PLAN C)	С
04	HOME ORT (PLAN A) WITH ZINC	D
05	GAVE ORT AND REFERRED	E
06	NONE OF THE ABOVE	Y
213a	MALNUTRITION	
01	CHILD REFERRED TO ANOTHER FACILITY (SEVERE MALNUTRITION)	1
02	MOTHER COUNSELED ACCORDING TO FEEDING RECOMMENDATION (MODERATE MAL)	2
03	MOTHER ADVISED ON WHEN TO RETURN TO FACILITY (MILD MALNUTRITION)	3
04	NONE OF THE ABOVE	8
214a	OTHER TREATMENT & ADVICE	
01	VITAMIN A (MAY ALSO BE FOR IMMUNIZATION)	Α
02	FEEDING SOLID FOODS	В
03	FEEDING EXTRA LIQUIDS	С
04	FEEDING BREAST MILK	D
05	PRESCRIBED/GAVE DEWORMING TABLETS	E
06	ANY OTHER TREATMENT	Х
07	NONE OF THE ABOVE	Υ

ASK PROVIDER

215a	Is this [NAME'S] first visit to this facility for this illness, or is this a follow-up visit?	FIRST VISIT 1 FOLLOW-UP 2 DON'T KNOW 8	
215Aa	Did [NAME] have a malaria RDT done anywhere in this facility before coming into this consultation room to see you today?	YES	→ 216
215Ba	Did you see, or did the client show you the malaria RDT result as part of this consultation?	YES	→ 216
215Ca	What was the malaria RDT result?	RDT POSITIVE	
216a	Did you vaccinate the child during this visit or or refer the child for vaccination today other than VITAMIN A supplementation? IF NO: Why not?	YES, VACCINATED CHILD 1 YES, REFERRED	
217a	RECORD THE TIME THE OBSERVATION ENDED	:	
Observer's comments:			

2021 ETHIOPIAN SERVICE PROVISION ASSESSMENT PLUS SURVEY

ANC CLIENT EXIT INTERVIEW

FACILITY IDENT	IFICATION		
FACILITY NUMBER			
PROVIDER SERIAL NUMBER [FROM STAFF LISTING FORM]			
CLIENT CODE [FROM CLIENT LISTING FORM]			
INFORMATION ABO	UT INTERVIEW		
DATE:	DAY		
Name of the interviewer:	INTERVIEWER CODE		

1. Information About Visit - ANTENATAL CARE

NO.	QUESTIONS	CODING CLASSIFICATION	GO TO
	READ TO CLIENT: Hello, I am As my colleague mentioned, we are representing the ETHIOPIAN PUBLIC HEALTH INSTITUTE (EPHI) and the FMoH. We are conducting a study of health facilities in ETHIOPIA in order to improve the services this facility offers and would like to ask you some questions about your experiences here today.		J
	Please know that whether you decide to allow this interview or not is completely voluntary and will not affect services you receive during any future visit. You may refuse to answer any question, and you may stop the interview at any time.		
	Information from this interview may be provided to researchers for analyses, but neither your name nor the date of services will be on any shared information, so your identity will remain completely confidential. Data collection will take place (August – December, 2021), data will be released on July 2022 Datasets from this study will only be available for legitimate research purposes If you have any question regarding the survey please contact: Fikreselassie Getachew, CO Principle Investigator, EPHI, Addis Ababa, Ethiopia, Cell No. 0913210444		
	Do you have any questions for me? Do I have your p	permission to continue with the interview	√?
		_ 2 0 2	
	Interviewer's signature (Indicates respondent's willingness to participate)	DAY MONTH YEAR	
100	May I begin the interview now?	AGREES 1 CLIENT REFUSES 2	→ END
101	RECORD THE TIME THE INTERVIEW STARTED. USING 24-HOURS FORMAT		
101A	Did your partner ever accompanied you at any of the ANC visit during this pregnancy?	YES, ALWAYS 1 YES, SOMETIMES 2 NEVER 3	
102	Do you have an antenatal care appointment card, , or vaccination card with you today? IF YES: ASK TO SEE THE CARD/BOOK.	YES	106
103	CHECK THE ANC APPOINTMENT CARD, OR VACCINATION CARD. INDICATE WHETHER THERE IS ANY NOTE OR RECORD OF THE CLIENT HAVING RECEIVED TETANUS TOXOID.	YES, 1 TIME. 1 YES, 2 TIMES. 2 YES, 3 OR MORE TIMES. 3 NO RECORD. 4	
104	HOW MANY WEEKS PREGNANT IS THE CLIENT, ACCORDING TO THE ANC APPOINTMEN	l ————	
	CARD, OR VACCINATION CARD?	NOT AVAILABLE	
106	Have you ever been pregnant, regardless of the duration or outcome, or is this your first pregnancy?	FIRST PREGNANCY	

NO.	QUESTIONS	CODING CLASSIFICATION	GO TO
107	Is this your first antenatal visit at this facility for this pregnancy? IF THIS IS NOT THE 1ST VISIT, ASK: How many times have you visited this antenatal clinic for this pregnancy?	FIRST VISIT 1 SECOND VISIT 2 THIRD VISIT 3 FOURTH VISIT 4 MORE THAN 4 VISITS 5	
108	During this visit (or previous visits) did a provider give you iron pills, folic acid or iron with folic acid, or give you a prescription for them? SHOW THE CLIENT AN IRON PILL, A FOLIC-ACID PILL, OR A COMBINED PILL.	YES, THIS VISIT ONLY	- 114
109	During this visit (or previous visits) has a provider explained to you how to take the iron pills?	YES, THIS VISIT ONLY	
110	During this visit (or previous visits) has a provider discussed with you the side effects of the iron pill?	YES, THIS VISIT ONLY	1 ₁₄
111	Please tell me any side effects of the iron pill that you know of. PROBE: ANY OTHER?	NAUSEA A BLACK STOOLS B CONSTIPATION C OTHER	
114	During this visit (or a previous visit) did a provider advice you to use mosquito net that has been treated with an insecticide?	YES, THIS VISIT ONLY	
115	During this visit (or a previous visit) did a provider offer you a mosquito net that has been treated with an insecticide free of charge?	YES, THIS VISIT ONLY	1 117
116	During this visit (or a previous visit) did a provider offer to sell you a mosquito net that has been treated with an insecticide or recommend a place to buy one?	YES, THIS VISIT ONLY	
117	During this visit (or previous visits) has a provider talked to you about nutrition or what is good for you to be eating during your pregnancy?	YES, THIS VISIT ONLY	

NO.	QUESTIONS	CODING CLASSIFICATION	GO TO
118	Please tell me any signs of complications (danger signs) that you know of. CIRCLE ALL RESPONSES CLIENT MENTIONS. YOU MAY PROBE WITHOUT USING SPECIFIC ANSWERS GIVEN ON RIGHT (E.G., "ANYTHING ELSE?")	VAGINAL BLEEDING. A FEVER. B SWOLLEN FACE OR HAND. C TIREDNESS OR BREATHLESSNESS. D HEADACHE OR BLURRED VISION. E SEIZURES/CONVULSIONS. F REDUCED OR NO FETAL MOVEMENT. G OTHER. X DON'T KNOW ANY. Z	→ 120
119	During this visit or previous visits, has a provider talked with you about any signs that should warn you of problems or complications with the pregnancy?	YES, THIS VISIT ONLY	
120	What did the provider advise you to do if you experienced any of the signs of complications? CIRCLE LETTER FOR ALL COURSES OF ACTION THE CLIENT MENTIONS. PROBE WITHOUT USING SPECIFIC ANSWERS.	SEEK CARE AT A FACILITYA REDUCE PHYSICAL ACTIVITYB CHANGE DIETC OTHERX (SPECIFY) PROVIDER DID NOT ADVISEY	
121	During this visit (or previous visits) has a provider discussed things you should have in preparation for this delivery? This may include planning in case of emergency, things you should bring to a facility, or things you should prepare at home for this delivery.	YES, THIS VISIT ONLY. 1 YES, THIS & PREVIOUS VISIT. 2 YES PREVIOUS VISIT ONLY. 3 NO. 4 DON'T KNOW ANY. 8	
122	Please tell me some of the things you know of that you should have in preparation for the delivery. CIRCLE ALL RESPONSES YOU MAY PROBE WITHOUT USING SPECIFIC ANSWERS GIVEN ON RIGHT (E.G., "ANYTHING ELSE?")	EMERGENCY TRANSPORT A MONEY B DISINFECTANT C STERILE BLADE OR SCISSORS TO CUT CORD D BABY TOWEL I OTHER X DON'T KNOW Z	
123	Do you have money set aside for the delivery? IF YES, ASK: Do you think you have enough?	YES, ENOUGH	
124	During this visit (or previous visits) did a provider talk to you about where you plan to deliver your baby?	YES, THIS VISIT ONLY	

NO.	QUESTIONS	CODING CLASSIFICATION	GO TO
125	Have you decided where you will go for the delivery of your baby? IF YES PROBE FOR WHETHER THE PLAN IS TO DELIVER IN A FACILITY OR AT HOME.	AT THIS HEALTH FACILITY. 1 OTHER HEALTH FACILITY. 2 AT HOME. 3 AT TBA'S HOME. 4 OTHER LOCATION 6 NO/DON'T KNOW. 8	
126	Do you know any complications during or immediately following childbirth? IF YES: What danger signs do you know?	EXCESSIVE BLEEDING. A FEVER. B GENITAL INJURIES. C OTHER X (SPECIFY) NO. Y	
127	During this visit (or previous visits) has a provider given you advice on the importance of exclusively breastfeeding—that is, about giving your baby nothing apart from breast milk for a specific period of time?	YES, THIS VISIT ONLY	129
128	For how many months did the provider recommend that you exclusively breastfeed, that is, that you do not give your baby any fluids or food in addition to breast milk?	BETWEEN 4 TO 6 MONTHS. 1 6 MONTHS. 2 OTHER. 6 DON'T KNOW 8	
129	During this visit (or previous visits) did a provider talk with you about using family planning after the birth of your baby?	YES, THIS VISIT ONLY	

2. Client Satisfaction						
NO.	QUESTIONS	CODING CLA	ASSIFICAT	ΓΙΟΝ	GC	OT C
	n going to ask you some questions about the services y pinion about the things that we will talk about. This info			•		
201	How long did you wait between the time you arrived at this facility and the time you were able to see a provider for the consultation? TRY TO DETERMINE THE TIME THE CLIENT ARRIVED AT THE FACILITY AND WHEN THE FACILITY OPENS FOR SERVICES. WE ARE INTERESTED IN THE WAITING TIME FROM THE TIME THE FACILITY OFFICIALLY OPENS.	MINUTES SAW PROVIDEF IMMEDIATELY DON'T KNOW	 ₹ 7			
202	Now I am going to ask about some common problems each one, please tell me whether any of these were pwere major or minor problems for you.					
			MAJOR PROBL EM	MINOR F PROBLEM	NO PROB- <u>LEM</u>	<u>DK</u>
01	Time you waited to see a provider		1	2	3	8
02	Ability to discuss problems or concerns about your pr	regnancy	1	2	3	8
03	Amount of explanation you received about the problem or treatment 1 2 3		8			
04	Privacy from having others see the examination 1 2 3		8			
05	Privacy from having others hear your consultation dis	cussion	1	2	3	8
06	Availability of medicines at this facility		1	2	3	8
07	The hours of service at this facility, i.e., when they op	en and close	1	2	3	8
08	The number of days services are available to you		1	2	3	8
09	The cleanliness of the facility		1	2	3	8
10	How the staff treated you		1	2	3	8
11	Cost for services or treatments		1	2	3	8
203	Are you a part of any prepayment plan (such as medical aid, insurance or a similar program) or institutional arrangement that pays for some or all of the services you receive at this or any other facility?	YES NO DON'T KNOW		2		
204	Were you charged, or did you pay fees for any services your received or were provided today?	YES			→ 2	:06

205	What is the total amount of birr you paid for all services or treatments you received at this facility today?	TOTAL AMOUNT 99998	
206	Is this the closest health facility to your home?	YES	→ 208 → 208
207*	What was the main reason you did not go to the facility nearest to your home? IF CLIENT MENTIONS SEVERAL REASONS, PROBE FOR THE MOST IMPORTANT, OR MAIN REASON.	INCONVENIENT OPERATING HOURS	
208	In general, which of the following statements best describes your opinion of the services you either received or were provided at this facility today READ ALL STATEMENTS, CIRCLE ONLY ONE 01) I AM VERY SATISFIED WITH THE SERVICES I RECEIVED IN FACILITY		
209	Will you recommend this health facility to a friend or family member?	YES	

3. Client Personal Characteristics			
NO.	QUESTIONS	CODING CLASSIFICATION GO TO	
	m going to ask you some questions about yourself. I wo ion will help to improve services in general.	ould like to have your honest responses as this	
302	How old were you at your last birthday?	AGE IN YEARS	
303	Have you ever attended formal school?	YES	
304	What is the highest level of school you attended?	PRIMARY	
305	Do you know how to read or how to write?	YES, READ AND WRITE 1 YES, READ ONLY 2 NO 3	
305A	What is your marital status now?	SINGLE 1 MARRIED 2 WIDOWED 3 DIVORCED 4 SEPARATED 5	
305B	In total how many pregnancies do you have during your life?	NUMBER OF PREGNANCIES	
305C	In total how many births do you have during your life?	NUMBER OF BIRTHS	
305D	How many of your children are alive?	NUMBER OF CHILDREN ALIVE	

NO.	4. Interaction with care prov	CODING CLASSIFICATION	GO TO
	nking about all of your antenatal care, on average, how		100 10
401	Friendliness of your provider	EXCELLENT 11 GOOD 22 FAIR 33 POOR 44 DON'T KNOW 88 NO RESPONSE 99	:
402	The amount of time your provider spent with you	EXCELLENT GOOD FAIR POOR DON'T KNOW NO RESPONSE	
403	How clearly your provider communicated information to you (By this, I mean, how well did they explain things to you during your antenatal care service in this facility)	EXCELLENT 1 GOOD 2 FAIR 3 POOR 4 DON'T KNOW 8 NO RESPONSE 9	1
404	Wait time before you saw a provider	EXCELLENT GOOD FAIR POOR DON'T KNOW NO RESPONSE	
405	Overall, taking everything into account, how would you rate the quality of antenatal care service you received during this visit?	EXCELLENT 11 GOOD 22 FAIR 33 POOR 44 DON'T KNOW 88 NO RESPONSE 99	
406	If your family member, friend or neighbor were pregnant, how likely are you to recommend she get antenatal care service from your provider (in this facility)?	VERY LIKELY LIKELY 2 UNLIKELY VERY UNLIKELY DON'T KNOW NO RESPONSE	

	•		-
407	The provider was friendly and warm towards me	STRONGLY AGREE 1 AGREE 2 UNDECIDED 3 DISAGREE 4 STRONGLY DISAGREE 5 NO RESPONSE 9	
408	The care provider was sympathetic and concerned about me	STRONGLY AGREE 1 AGREE 2 UNDECIDED 3 DISAGREE 4 STRONGLY DISAGREE 5 NO RESPONSE 9	
409	The care provider did not always understand the way I felt inside	STRONGLY AGREE 1 AGREE 2 UNDECIDED 3 DISAGREE 4 STRONGLY DISAGREE 5 NO RESPONSE 9	
410	Overall, how would you rate the respect the providers showed you at this facility for this antenatal care service? (By respect I mean being treated with the care and attention you deserve)	EXCELLENT 1 GOOD 2 FAIR 3 POOR 4 DON'T KNOW 8 NO RESPONSE 9	
411	How confident are you that if you become very sick tomorrow, you would be able to receive effective treatment from the health system?	COMPLETELY CONFIENT 1 MOSTLY CONFIDENT 2 SLIGHTLY CONFIDENT 3 NOT CONFIDENT AT ALL 4 DON'T KNOW 8 NO RESPONSE 9	
412	Do you felt that you could trust the care provider during today's consultation?	YES	

413	With which statement do you agree most?		
	Our health care system has so much wrong with it that we need to completely rebuild it.	REBUILD THE SYSTEM 1	
	b) There are some good things in our health care system, but major changes are needed to make it work better.	MAJOR CHANGES 2	
	c) On the whole, the system works pretty well and only minor changes are necessary to make it work better	MINOR CHANGES 3	
414	How would you rate the knowledge and competence of health providers at this facility for this antenatal care service?	EXCELLENT 1 GOOD 2 FAIR 3 POOR 4 DON'T KNOW 8 NO RESPONSE 9	
415	How would you rate the availability of drugs, supplies, and medical equipment at this facility for this antental care service?	EXCELLENT 1 GOOD 2 FAIR 3 POOR 4 DON'T KNOW 8 NO RESPONSE 9	
416	Overall, how satisfied are you with your experience during this antenatal care?	VERY SATISFIED 1 SOMEWHAT SATISFIED 2 SOMEWHAT DISSATISFIED 3 VERY DISSATISFIED 4 DON'T KNOW 8 NO RESPONSE 9	
417	RECORD THE TIME THE INTERVIEW ENDED		
	Thank you very much for taking the time to answer minformation you have given will be kept completely complete	• •	
	Interviewer's comments:		

2021 ETHIOPIAN SERVICE PROVISION ASSESSMENT PLUS SURVEY

FP CLIENT EXIT INTERVIEW

FACILITY IDENT	FACILITY IDENTIFICATION		
FACILITY NUMBER			
CLIENT CODE [FROM CLIENT LISTING FORM]			
INFORMATION ABOUT INTERVIEW			
DATE:	DAY		
Name of the interviewer:	INTERVIEWER CODE		

1. Information About Visit - FAMILY PLANNING							
NO.	QUESTIONS		CODING CLASSIFICATION	GO TO			
	READ TO CLIENT: Hello, I am A the ETHIOPIAN PUBLIC HEALTH INSTITUTE (EP We are conducting a study of health facilities in ET in order to improve the services this facility offers a your experiences here today.	PHI) and th	е FMoH.				
	Please know that whether you decide to allow this interview or not is completely voluntary and will not affect services you receive during any future visit. You may refuse to answer any question, and you may stop the interview at any time.						
	Information from this interview may be provided to researchers for analyses, but neither your name nor the date of services will be on any shared information, so your identity will remain completely confidential. Data collection will take place (August – December, 2021), data will be released on July 2022 Datasets from this study will only be available for legitimate research purposes If you have any question regarding the survey please contact:						
	Fikreselassie Getachew, CO Principle Investigator, EPHI		ba, Ethiopia, Cell No. 0913210444				
	Do you have any questions for me? Do I have you	r permissic	n to continue with the interview?				
			202				
	Interviewer's signature (Indicates respondent's willingness to participate) DAY MONTH YEAR						
100	May I begin the interview?		CLIENT AGREES 1 CLIENT REFUSES 2	→ END			
101	RECORD THE TIME THE INTERVIEW STARTED		·				
102	RECORD THE SEX OF THE CLIENT		MALE				
103	Before coming to this facility today, were you taking any steps or using any methods to prevent a pregna		YES	→ 105			
104	Have you used a family planning method or taken any steps to prevent pregnancy at any time during the past 6 months?		YES	→ 112			
105*	What method were you (last) using?		ED ORAL PILL				
	BROBE TO OBTAIN INFORMATION ON ALL METHODS THE CLIENT WAS LAST USING.	PILL (TY COMBIN DEPO P	PE UNSPECIFIED)				
	IF THE CLIENT SIMPLY SAYS "CONDOMS" PROBE TO CLARIFY IF MALE OR FEMALE CONDOMS	FEMALE IUCD IMPLAN' EMERGI CYCLE E NATURA	CONDOM				
		MALE ST FEMALE LACTAT OTHER_					

NO.	QUESTIONS		CODING CLASSIFICATION	GO TO
106	Did a provider ask you today whether you were having (or had had) a problem with the method?		YES, ASKED	
107	Have you been having (did you have) any problems with the method?		YES	→ 110
108	Did you mention the problem to the provider during the consultation?		YES	
109	Did the provider suggest any action(s) you should take to resolve the problem?		YES	
110	What was the outcome of this visit—did you decide to continue (restart) the same method or to switch methods?		CONTINUE WITH OR RESTART SAME METHOD	→ 201
111	Had you thought about switching methods, and which method to switch to, before you came here today?		YES	
112	Had you thought about what family planning method you wanted to use before you came here today?		YES	→ 115
113*	What method was that? IF CLIENT MENTIONS CONDOMS ALONG WITH ANOTHER METHOD, CIRCLE BOTH METHODS.	PROGES PILL (TY COMBIN DEPO P MALE COMBIN INPLAN EMERGI CYCLE E NATURA (PERIOMALE SOME) FEMALE SOME	IED ORAL PILL	
114	Did the provider talk to you about any of the method(s) you just mentioned?	<u> </u>	YES	

NO.	QUESTIONS		CODING CLASSIFICATION	GO TO		
115*	What (other) family planning methods did the provider talk with you about? CIRCLE ALL METHODS MENTIONED.	COMBIN PROGES PILL (TY COMBIN DEPO P MALE C FEMALE IUCD IMPLAN' EMERGI CYCLE I NATURA (PERI MALE S' FEMALE LACTAT				
116*	What family planning method did you either		SPECIFY PRES	REF REC		
110	receive or get a prescription or referral for? CIRCLE ALL METHODS THE CLIENT HAS A PRESCRIPTION OR A REFERRAL (PRES), OR RECEIVED IN FACILITY (REC). IF THE CLIENT IS CONTINUING WITH A PRIOR METHOD AND DID NOT RECEIVE ANY METHOD, PRESCRIPTION OR REFERRAL DURING THIS VISIT, CIRCLE "Y" CHECK PACKET OR PRESCRIPTION TO CONFIRM TYPE OF PILL OR INJECTION	COMBIN PROGES PILL (TY COMBIN DEPO P MALE C FEMALE IUCD IMPLAN EMERGI CYCLE I PERIOD MALE S' FEMALE LACTAT OTHER CONTIN NO MET	A B C D E F G H I J K L M N O X Y			
		[ONLY IE, NO OTHER	:D CRIBED]			
117	During your consultation today, did the provider		YES N	NO DK		
01	Explain how to use the method?		HOW TO USE 1	2 8		
02	Talk about possible side effects?		TELL SIDE EFFECTS 1	2 8		
03	Tell you what to do if you have any problems?		TELL PROBLEMS 1	2 8		
04	Tell you when to return for follow-up?		TELL WHEN RETURN 1	2 8		

NO.	C	QUESTIONS	CODING CLASSIFICATION GO TO					
118*		D THAT IS CIRCLED IN QUES IN RELATED TO THAT METHO	*					
А	PILL (ANY PILL)	How often do you take the pill?	ONCE A DAY. 1 OTHER. 2 DON'T KNOW 8					
В	CONDOM (MALE)	How many times can you use one condom?	ONCE 1 OTHER. 2 DON'T KNOW 8					
С	CONDOM (FEMALE) [country-specific, depends on type of female condom available]	What type of lubricant can you use with the female condom?	ANY OIL OR LUBRICANT					
D	IUCD	What should you do to make sure that your IUCD is in place?	CHECK STRING 1 OTHER 2 DON'T KNOW 8					
E	INJECTABLE (3-MONTHLY)	How long does the injection provide protection from pregnancy?	3 MONTHS 1 OTHER 2 DON'T KNOW 8					
F	MONTHLY INJECTABLE	How long does the injection provide protection from pregnancy?	1 MONTH. 1 OTHER. 2 DON'T KNOW 8					
G	IMPLANT [country-specific, depends on type of implant available?]	How long does your implant provide protection against pregnancy?	3-5 YEARS 1 OTHER. 2 DON'T KNOW 8					
Н	NATURAL METHOD (PERIODIC ABSTINENCE OR SDM)	How do you recognize the days on which you should not have sexual intercourse?	BODY TEMPERATURE RISES A MUCUS IN VAGINA B DAYS 12-16 OF THE MENSTRUAL CYCLE C WHITE BEAD' DAYS/DAYS 8-19 OF MENSTRUAL CYCLE D OTHER X DON'T KNOW Z					
I	VASECTOMY [obvs. section asks if provider counsels on slight risk]	After you have been sterilized (and after the first 3 months), can you make a woman pregnant again?	YES, DEFINITELY. 1 YES, ONLY SLIGHT RISK 2 NO. 3 DON'T KNOW. 8					
J	TUBAL LIGATION [obvs. section asks if provider counsels on slight risk]	After you have been sterilized, could you ever become pregnant again?	YES, DEFINITELY. 1 YES, ONLY SLIGHT RISK. 2 NO. 3 DON'T KNOW. 8					
К	LAM	Can you use this method if your menstrual period has returned?	YES					
119	Does your method protect ag Transmitted Infections (STIs)		YES	→ 201				

2. Client Satisfaction						
NO.	QUESTIONS	CODING CL	ASSIFICATION GO TO			
	n going to ask you some questions about the services you bout the things that we will talk about. This information				your h	ionest
201	How long did you wait between the time you arrived at this facility and the time you were able to see a provider for the consultation? TRY TO DETERMINE THE TIME THE CLIENT ARRIVED AT THE FACILITY AND WHEN THE FACILITY OPENS FOR SERVICES. WE ARE INTERESTED IN THE WAITING TIME FROM THE TIME THE FACILITY OFFICIALLY OPENS.	MINUTES				
202	Now I am going to ask about some common problems clients have at health facilities. As I mention each one, please tell me whether any of these were problems for you today, and if so, whether they were <u>major</u> or <u>minor</u> problems for you.					
			MAJOR	MINOR	NO PROB- <u>LEM</u>	<u>DK</u>
01	Time you waited to see a provider		1	2	3	8
02	Ability to discuss problems or concerns about your me	ethod	1	2	3	8
03	Amount of explanation you received about the probler	m or treatment	1	2	3	8
04	Privacy from having others see the examination		1	2	3	8
05	Privacy from having others hear your consultation disc	cussion	1	2	3	8
06	Availability of family planning commodities at this facil	lity	1	2	3	8
07	The hours of service at this facility, i.e., when they ope	en and close	1	2	3	8
08	The number of days services are available to you		1	2	3	8
09	The cleanliness of the facility		1	2	3	8
10	How the staff treated you		1	2	3	8
11	Cost for services or treatments		1	2	3	8
	services your received or were provided today? medical aid, insurance or a similar program) or institutional arrangement that pays for some or all of the services you receive at this or any other facility?	YES		2		
204	Were you charged, or did you pay fees for any services your received or were provided today?	YES			→ 2	206

205	What is the total amount of birr you paid for all services or treatments you received at this facility today?	TOTAL AMOUNT DON'T KNOW 99998	
206	Is this the closest health facility to your home?	YES	→ 208 → 208
207	What was the main reason you did not go to the facility nearest to your home? IF CLIENT MENTIONS SEVERAL REASONS, PROBE FOR THE MOST IMPORTANT, OR MAIN REASON.	INCONVENIENT OPERATING HOURS	
208	In general, which of the following statements best describes your opinion of the services you either received or were provided at this facility today READ ALL STATEMENTS, CIRCLE ONLY ONE 01) I AM VERY SATISFIED WITH THE SERVICES I RECEIVED IN FACILITY		
209	Will you recommend this health facility to a friend or family member?	YES	

3. Client Personal Characteristics						
NO.	QUESTIONS	CODING CLASSIFICATION	GO TO			
	m going to ask you some questions about yourself. I wo ion will help to improve services in general.	uld like to have your honest responses	as this			
302	How old were you at your last birthday?	AGE IN YEARS				
303	Have you ever attended formal school?	YES	→ 305			
304	What is the highest level of school you attended?	PRIMARY	305A			
305	Do you know how to read or how to write?	YES, READ AND WRITE 1 YES, READ ONLY 2 NO				
305A	What is your marital status now?	SINGLE 1 MARRIED 2 WIDOWED 3 DIVORCED 4 SEPARATED 5				
305B	In total how many pregnancies do you have during your life?	NUMBER OF PREGNANCIES	IF 00 Skip to 40			
305C	In total how many births do you have during your life?	NUMBER OF BIRTHS				
305D	How many of your children are alive?	NUMBER OF CHILDREN ALIVE				

NO.	QUESTIONS	CODING CLASSIFICATION	GO TO
	nking about all of your family planning services, on aver		1
401	Friendliness of your provider	GOOD FAIR POOR DON'T KNOW	1 2 3 4 8 9
402	The amount of time your provider spent with you	GOOD FAIR POOR DON'T KNOW	1 2 3 4 8 9
403	How clearly your provider communicated information to you (By this, I mean, how well did they explain things to you during your family planning service in this facility)	GOOD FAIR POOR DON'T KNOW	1 2 3 4 8 9
404	Wait time before you saw a provider	GOOD FAIR POOR DON'T KNOW	1 2 3 4 8 9
405	Overall, taking everything into account, how would you rate the quality of family planning service you received during this visit?	FAIR POOR DON'T KNOW	1 2 3 4 8 9
406	If your family member, friend or neighbor need FP, how likely are you to recommend she get family planning service from your provider (in this facility)?	LIKELY UNLIKELY VERY UNLIKELY DON'T KNOW	1 2 3 4 8 9
407	The provider was friendly and warm towards me	AGREE UNDECIDED DISAGREE STRONGLY DISAGREE	1 2 3 4 5 9

		-	
408	The care provider was sympathetic and concerned about me	STRONGLY AGREE AGREE UNDECIDED DISAGREE STRONGLY DISAGREE NO RESPONSE	1 2 3 4 5 9
409	The care provider did not always understand the way I felt inside	STRONGLY AGREE AGREE UNDECIDED DISAGREE STRONGLY DISAGREE NO RESPONSE	1 2 3 4 5 9
410	Overall, how would you rate the respect the providers showed you at this facility for this FP service? (By respect I mean being treated with the care and attention you deserve)	EXCELLENT GOOD FAIR POOR DON'T KNOW NO RESPONSE	1 2 3 4 8 9
411	How confident are you that if you become very sick tomorrow, you would be able to receive effective treatment from the health system?	COMPLETELY CONFIENT MOSTLY CONFIDENT SLIGHTLY CONFIDENT NOT CONFIDENT AT ALL DON'T KNOW NO RESPONSE	1 2 3 4 8 9
412	Do you felt that you could trust the care provider during today's consultation?	YES NO DON'T KNOW NO RESPONSE	
413	With which statement do you agree most? a) Our health care system has so much wrong with it that we need to completely rebuild it. b) There are some good things in our health care	REBUILD THE SYSTEM MAJOR CHANGES	1 2
	system, but major changes are needed to make it work better. c) On the whole, the system works pretty well and only minor changes are necessary to make it work better	MINOR CHANGES	3
414	How would you rate the knowledge and competence of health providers at this facility for this family planning service?	EXCELLENT GOOD FAIR POOR DON'T KNOW NO RESPONSE	1 2 3 4 8 9

415	How would you rate the availability of drugs, supplies, and medical equipment at this facility for this family planning service?	EXCELLENT GOOD FAIR POOR DON'T KNOW NO RESPONSE	3 4 3 3
416	Overall, how satisfied are you with your experience during this family planning service?	SOMEWHAT DISSATISFIED 3	3
417	RECORD THE TIME THE INTERVIEW ENDED Thank you very much for taking the time to answer n information you have given will be kept completely or		
	Interviewer's comments:		

2021 ETHIOPIAN SERVICE PROVISION ASSESSMENT PLUS SURVEY

SICK CHILD CARETAKER EXIT INTERVIEW

FACILITY IDENTIFICATION				
FACILITY NUMBER				
PROVIDER SERIAL NUMBER [FROM STAFF LISTING FORM]				
CLIENT CODE [FROM CLIENT LISTING FORM]				
INFORMATION ABO	OUT INTERVIEW			
DATE:	DAY			
Name of the interviewer:	INTERVIEWER CODE			

1.	. Information About Visit - CAF	RETAK	(EF	3 (OF	S	Ck	C	HIL	_D	
NO.	QUESTIONS	COI	DING	CLA	ASSII	FICA	OITA	١		GO	ТО
	READ TO CLIENT: Hello, I am As my the ETHIOPIAN PUBLIC HEALTH INSTITUTE (EPHI) at We are conducting a study of health facilities in ETHIOPIA in order to improve the services this facility offers and wor your experiences here today.	nd the FMo A.	H.								
	Please know that whether you decide to allow this intervie not affect services you receive during any future visit. Yo you may stop the interview at any time.										
	Information from this interview may be provided to researchers for analyses, but neither your name nor the date of services will be on any shared information, so your identity will remain completely confidential. Data collection will take place (August – December, 2021), data will be released on July 2022 Datasets from this study will only be available for legitimate research purposes If you have any question regarding the survey please contact: Fikreselassie Getachew, CO Principle Investigator, EPHI, Addis Ababa, Ethiopia, Cell No. 0913210444										
	Do you have any questions for me? Do I have your perm	ission to co	ntinue	e wit	th the	inte	erview	/?			
							2	0	2		
	Interviewer's signature (Indicates respondent's willingness to participate)		DA	Υ	MON	NTH		YE	AR		
100	May I begin the interview?	CLIENT CLIENT							1 2	→ F	END
101	RECORD THE TIME THE INTERVIEW STARTED										
102	What is the name of the sick child?	NAME									
	CLIENT A	GE									
103	What month and year was [NAME] born?	MONTH DON'T k		 / MC					98		
		YEAR DON'T K	 (NOW	 / YE	 :AR	<u> </u>		9	998		
104	How old is [NAME] in completed months?	AGE IN					<u> </u>	9	8		
	SIGNS AND SYMPTOMS OF	CURF	REN	ΙT	ILL	.NI	ESS	3			
105	Has [NAME] had fever with this illness or any time in the past two days?	YES NO									
106	Has [NAME] had a convulsion with this illness?	YES NO									
107	Does [NAME] have cough or difficulty breathing with this illness?	YES NO									
108	Can [NAME] drink, eat or breastfeed?	YES NO									

109	Does [NAME] vomit everything when he/she eats or breastfeeds during this illness?	YES
110	Has [HE/SHE] had watery and frequent stools with this illness or any time in the past two days?	YES
111	Has [HE/SHE] been excessively sleepy or lethargic during this illness?	YES
112	For what other reason(s) did you bring [NAME] to this health facility today? CIRCLE ALL ITEMS THE RESPONDENT MENTIONS	EAR PROBLEMS
	PROBE: Anything else?	NO OTHER REASON
113	Has [NAME] been brought to this facility before for this same illness? IF YES, ASK: How long ago was that?	WITHIN THE PAST WEEK
114	How many days ago did the illness for which you brought [NAME] here begin?	DAYS AGO
	IF LESS THAN 1 DAY, ENTER 00	DON'T KNOW98

INFORMATION PROVIDED TO CARETAKER

115	Did the provider tell you what illness [NAME] has?	YES
116	What would you do if [NAME] does not get completely better or becomes worse?	RETURN TO FACILITY
117	Did the provider tell you about any signs or symptoms you may see for which you must immediately bring the child back? IF YES, ASK: Can you tell me what these are? IF NECESSARY, PROBE: Were there any serious symptoms or danger signs for which you were told to bring [NAME] back immediately?	FEVER A BREATHING PROBLEMS B BECOMES SICKER C BLOOD IN STOOL D VOMITING E POOR/NOT EATING/NOT FEEDING F POOR/NOT DRINKING G CONVULSION H OTHER X (SPECIFY) NO, NONE Y DON'T KNOW Z
118	Did the provider tell you anything about bringing [NAME] back to the health facility for follow-up or non-emergency reasons? IF YES: Why were you to return?	MORE MEDICINES A IF SYMPTOMS INCREASE OR BECOME WORSE B FOLLOW-UP APPOINTMENT. C VIT. A SUPPLEMENTATION. D LAB TEST RESULTS. E CHILD ADMITTED. F ROUTINE IMMUNISATION G OTHER X (SPECIFY) NO. Y DON'T KNOW Z

TREATMENT AND CARETAKER COMFORT LEVEL

119	Did the provider give or prescribe any medicines for [NAME] to take at home?	YES, GAVE MEDS
120	ASK TO SEE ALL MEDICATIONS THAT THE CARETAKER RECEIVED AND ANY PRESCRIPTIONS THAT HAVE NOT YET BEEN FILLED. CIRCLE THE RESPONSE DESCRIBING THE MEDICATIONS AND PRESCRIPTIONS YOU SEE.	HAS ALL MEDS
121	Did a provider at the facility explain to you how to give these medicines to [NAME] at home? IF "2" OR "8" SEND CLIENT BACK TO PROVIDER AT THE END OF THE INTERVIEW	YES
122	Do you feel comfortable or confident that you know how much of each medication to give [NAME] each day and for how many days to give it? IF "2" OR "8" SEND CLIENT BACK TO PROVIDER AT THE END OF THE INTERVIEW	YES
123	Has [NAME] been given a dose of any of these medications here at the facility already?	YES
124	Did [NAME] receive an injection for treating the sickness here at the facility today? IF NO, CHECK PRESCRIPTIONS AND RECORD IF THERE IS A PRESCRIPTION FOR AN INJECTION.	YES, RECEIVED INJECTION
125	Did anyone at the health facility weigh [NAME] today?	YES
126	Did anyone talk to you today about [NAME]'s weight and how [NAME] is growing?	YES
127	Did any provider ask you today about the types of foods and amounts that you normally feed [NAME] when [NAME] is not sick?	YES 1 NO 2 CANNOT REMEMBER 8
128	What did the provider tell you about feeding solid foods to [NAME] during this illness?	GIVE LESS THAN USUAL
129	What did the provider tell you about giving fluids (or breast milk, if the child is breastfed) to [NAME] during this illness?	GIVE LESS THAN USUAL
130	Was [NAME] given a vaccination today? IF YES, ASK TO SEE THE HEALTH CARD OR BOOKLET TO VERIFY.	YES, OBSERVED. 1 REPORTED, NOT SEEN. 2 NO. 3 DON'T KNOW. 8

REFERRAL

130A	Before [NAME] was seen by the health care provider who treated [HIM/HER] today, was a finger or heel stick done anywhere in this facility for blood to be taken for a test?	YES NO			
131	Did the provider instruct you to take [HIM/HER] to see another provider, or to go to the laboratory in this facility for a finger or heel stick for blood to be taken for a test?	YES NO			→ 134
132	Did you take [NAME] to the provider or laboratory for the finger or heel stick?	YES NO			→ 134
133	Were you told the result of the test that was done?	YES			
134	Did the provider instruct you to take [NAME] to see a provider in another facility, or for a laboratory test outside of this facility, for further care for [NAME]?	YES NO			→ 136
135	Regarding this referral, please tell me:	YES	NO	DK	
01	Were you given any paper or record to take with you for the referral?	1	2	8	
02	Were you told where to go for the referral?	1	2	8	
03	Were you told <u>who</u> to see for the referral?	1	2	8	
04	Were you told <u>why</u> you are to go for the referral?	1	2	8	
05	Do you intend to go to this (these) referral(s)?	1	2	8	
136	Did you take [NAME] to see another health provider or traditional healer before coming here?	YES, OTHER	IS FACILITY.		
	IF YES, ASK: Whom did you see and where?	YES, TRADITI YES, SPIRITU	AL HEALER.	D	
	CIRCLE ALL THAT APPLY	SAW NO ONE		Y	

	2. Client Satis	faction				ļ
NO.	QUESTIONS	CODING CLA	ASSIFICA	TION	GC	OT C
	n going to ask you some questions about the services you bout the things that we will talk about. This information				∍ your h	ionest
201	How long did you wait between the time you arrived at this facility and the time you were able to see a provider for the consultation? TRY TO DETERMINE THE TIME THE CLIENT ARRIVED AT THE FACILITY AND WHEN THE FACILITY OPENS FOR SERVICES. WE ARE INTERESTED IN THE WAITING TIME FROM THE TIME THE FACILITY OFFICIALLY OPENS.	MINUTES				
202	Now I am going to ask about some common problems each one, please tell me whether any of these were powere <u>major</u> or <u>minor</u> problems for you.					
			MAJOR	MINOR	NO PROB- <u>LEM</u>	<u>DK</u>
01	Time you waited to see a provider		1	2	3	8
02	Ability to discuss problems or concerns about [CHILD]	'S] illness	1	2	3	8
03	Amount of explanation you received about the problem	n or treatment	1	2	3	8
04	Privacy from having others see the examination		1	2	3	8
05	Privacy from having others hear your consultation disc	cussion	1	2	3	8
06	Availability of medicines at this facility		1	2	3	8
07	The hours of service at this facility, i.e., when they ope	en and close	1	2	3	8
08	The number of days services are available to you		1	2	3	8
09	The cleanliness of the facility		1	2	3	8
10	How the staff treated you		1	2	3	8
11	Cost for services or treatments		1	2	3	8
203	Are you a part of any prepayment plan (such as medical aid, insurance or a similar program) or institutional arrangement that pays for some or all of the services you receive at this or any other facility?	YES NO DON'T KNOW		2		
204	Were you charged, or did you pay fees for any services your received or were provided today?	YES				206

		į.	
205	What is the total amount of birr you paid for all services or treatments you received at this facility today?	TOTAL AMOUNT DON'T KNOW 99998	
206	Is this the closest health facility to your home?	YES	→ 208
		DON'T KNOW 8	→ 208
207	What was the main reason you did not go to the facility nearest to your home? IF CLIENT MENTIONS SEVERAL REASONS, PROBE FOR THE MOST IMPORTANT, OR MAIN REASON.	INCONVENIENT OPERATING HOURS	
208	In general, which of the following statements best describes your opinion of the services you either received or were provided at this facility today READ ALL STATEMENTS, CIRCLE ONLY ONE 01) I AM VERY SATISFIED WITH THE SERVICES I RECEIVED IN FACILITY		
209	Will you recommend this health facility to a friend or family member?	YES	

	3. Client Personal Characteristics				
NO.	QUESTIONS	CODING CLASSIFICATION GO TO			
	m going to ask you some questions about yourself. I wo tion will help to improve services in general.	ould like to have your honest responses as this			
301	What is your relationship to [SICK CHILD]?	MOTHER			
302	How old were you at your last birthday?	AGE IN YEARS 98			
303	Have you ever attended formal school?	YES			
304	What is the highest level of school you attended?	PRIMARY			
305	Do you know how to read or how to write?	YES, READ AND WRITE 1 YES, READ ONLY 2 NO 3			

	4. Interaction with care provider and health system			
NO.	QUESTIONS	CODING CLASSIFICATION	GO TO	
401	Friendliness of your provider	EXCELLENT GOOD FAIR POOR DON'T KNOW NO RESPONSE	1 2 3 4 8 9	
402	The amount of time your provider spent with you	EXCELLENT GOOD FAIR POOR DON'T KNOW NO RESPONSE	1 2 3 4 8 9	
403	How clearly your provider communicated information to you (By this, I mean, how well did they explain things to you during your sick child service in this facility)	EXCELLENT GOOD FAIR POOR DON'T KNOW NO RESPONSE	1 2 3 4 8 9	
404	Wait time before you saw a provider	EXCELLENT GOOD FAIR POOR DON'T KNOW NO RESPONSE	1 2 3 4 8 9	
405	Overall, taking everything into account, how would you rate the quality of sick child care you received during this visit?	EXCELLENT GOOD FAIR POOR DON'T KNOW NO RESPONSE	1 2 3 4 8 9	
406	If your family member, friend or neighbor need sick child care, how likely are you to recommend she get sick child care service from your provider (in this facility)?	VERY LIKELY LIKELY UNLIKELY VERY UNLIKELY DON'T KNOW NO RESPONSE	1 2 3 4 8 9	
407	The provider was friendly and warm towards me	STRONGLY AGREE AGREE UNDECIDED DISAGREE STRONGLY DISAGREE NO RESPONSE	1 2 3 4 5 9	

408	The care provider was sympathetic and concerned about me	UNDECIDED DISAGREE STRONGLY DISAGREE	1 2 3 4 5 9
409	The care provider did not always understand the way I felt inside	STRONGLY AGREE AGREE UNDECIDED DISAGREE STRONGLY DISAGREE NO RESPONSE	1 2 3 4 5 9
410	Overall, how would you rate the respect the providers showed you at this facility for this sick child care? Service (By respect I mean being treated with the care and attention you deserve)	FAIR POOR DON'T KNOW	1 2 3 4 8 9
411	How confident are you that if you become very sick tomorrow, you would be able to receive effective treatment from the health system?	SLIGHTLY CONFIDENT NOT CONFIDENT AT ALL DON'T KNOW	1 2 3 4 8 9
412	Do you felt that you could trust the care provider during today's consultation?		1 2 8 9
413	 With which statement do you agree most? a) Our health care system has so much wrong with it that we need to completely rebuild it. b) There are some good things in our health care system, but major changes are needed to make it work better. c) On the whole, the system works pretty well and only minor changes are necessary to make it work better 	REBUILD THE SYSTEM MAJOR CHANGES MINOR CHANGES	1 2 3
414	How would you rate the knowledge and competence of health providers at this facility for this sick child care service?	FAIR POOR DON'T KNOW	1 2 3 4 8 9

415	How would you rate the availability of drugs, supplies, and medical equipment at this facility for this sick child care service?	EXCELLENT 1 GOOD 2 FAIR 3 POOR 4 DON'T KNOW 8 NO RESPONSE 9	
416	Overall, how satisfied are you with your experience during this sick child care service?	VERY SATISFIED 1 SOMEWHAT SATISFIED 2 SOMEWHAT DISSATISFIED 3 VERY DISSATISFIED 4 DON'T KNOW 8 NO RESPONSE 9	
417	RECORD THE TIME THE INTERVIEW ENDED Thank you very much for taking the time to answer maniformation you have given will be kept completely com		
	Interviewer's comments:		1

Sample List for ANTENATAL CARE Observation				
Date	DAY MONTH YEAR	FA	ACILITY#	
PROVI	DER SERIAL NUMBER			
TOTAL	# OF ANC CLIENTS ON DAY OF VISIT FOR ALL PROVIDERS	S		
USE TH	HIS FORM TO LIST ANC CLIENTS SELECTED FOR ANC OBS	ERVATION FOR PROV	/IDER #1	
	NAME/INITIALS	FIRST VISIT	FOLLOW-UP	
101				
102				
103				
104				
105				
106				
107				
108				
109				
110				
111				
112				
113				
114				
115				
116				
117				
118				
119				
120				
121				
122				
123				
124				
125				

Sample List for ANTENATAL CARE Observation			
Date	DAY MONTH YEAR	FA	ACILITY#
PROVII	DER SERIAL NUMBER		
USE TH	HIS FORM TO LIST ANC CLIENTS SELECTED FOR ANC OBS	ERVATION FOR PROV	/IDER #2
	NAME/INITIALS	FIRST VISIT	FOLLOW-UP
126			
127			
128			
129			
130			
131			
132			
133			
134			
135			
136			
137			
138			
139			
140			
141			
142			
143			
144			
145			
146			
147			
148			
149			
150			

Sample List for ANTENATAL CARE Observation				
Date PROVII	DAY MONTH YEAR DER SERIAL NUMBER	FACILITY#		
USE TH	HIS FORM TO LIST ANC CLIENTS SELECTED FOR ANC OBS	ERVATION FOR PROVIDER #3		
	NAME/INITIALS FIRST VISIT FOLLOW-U			
151				
152				
153				
154				
155				
156				
157				
158				
159				
160				
161				
162				
163				
164				
165				
166				
167				
168				
169				
170				
171				
172				
173				
174 175				

Sample List for FAMILY PLANNING Observation				
Date	DAY MONTH YEAR	F#	ACILITY #	
PROVII	DER SERIAL NUMBER			
TOTAL	# OF FP CLIENTS ON DAY OF VISIT FOR ALL PROVIDERS			
USE TH	HIS FORM TO LIST FP CLIENTS SELECTED FOR FP OBSERV	ATION FOR PROVIDE	ER #1	
	NAME/INITIALS	FIRST VISIT	FOLLOW-UP	
201				
202				
203				
204				
205				
206				
207				
208				
209				
210				
211				
212				
213				
214				
215				
216				
217				
218				
219				
220				
221				
222				
223				
224				
225				

Sample List for FAMILY PLANNING Observation				
Date DAY MONTH	0 2 1 YEAR	FA	CILITY#	
PROVIDER SERIAL NUMBER				
USE THIS FORM TO LIST FP CLIENTS SE	LECTED FOR FP OBSERV	ATION FOR PROVIDE	R #2	
NAME/INITI	ALS	FIRST VISIT FOLLOW-UP		
226				
227				
228				
229				
230				
231				
232				
233				
234				
235				
236				
237				
238				
239				
240				
241				
242				
243				
244				
245				
246				
247				
248				
249				
250				

Sample List for FAMILY PLANNING Observation				
Date	DAY MONTH YEAR	FA	CILITY#	
PROVI	IDER SERIAL NUMBER			
USE T	HIS FORM TO LIST FP CLIENTS SELECTED FOR FP OBSERV	ATION FOR PROVIDE	R #3	
	NAME/INITIALS	FIRST VISIT	FOLLOW-UP	
251				
252				
253				
254				
255				
256				
257				
258				
259				
260				
261				
262				
263				
264				
265				
266				
267				
268				
269				
270				
271				
272				
273				
274 275				

Sample List for SICK CHILD Observation				
Date	DAY MONTH YEAR FA	ACILITY#		
PROVID	DER SERIAL NUMBER			
TOTAL	# OF SICK CHILDREN ON DAY OF VISIT FOR ALL PROVIDERS	(2-59 months)		
TOTAL	# OF SICK NEW BORN ON DAY OF VISIT FOR ALL PROVIDERS	(< 2 months)		
USE TH	IIS FORM TO LIST FP CLIENTS SELECTED FOR SC OBSERVATION FOR PROVIDE	ER #1		
	NAME/INITIALS OF SAMPLED SICK CHILDREN	AGE IN MONTHS DAYS (if child is child is < 2 Months) AGE IN MONTHS (if child is 2-59 months)		
301				
302				
303				
304				
305				
306				
307				
308				
309				
310				
311				
312				
313				
314				
315				
316				
317				
318				
319				
320				
321				
322				
323				
324				
325				

Sample List for SICK CHILD Observation				
Date	DAY MONTH YEAR FA	ACILITY#		
PROVI	DER SERIAL NUMBER			
USE TI	HIS FORM TO LIST FP CLIENTS SELECTED FOR SC OBSERVATION FOR PROVIDE	ER #2		
	NAME/INITIALS OF SAMPLED SICK CHILDREN	AGE IN DAYS (if child is < 2 Months)	AGE IN MONTHS (if child is 2-59 months)	
326				
327				
328				
329				
330				
331				
332				
333				
334				
335				
336				
337				
338				
339				
340				
341				
342				
343				
344				
345				
346				
347				
348				
349				
350				

Sample List for SICK CHILD Observation				
	NAME/INITIALS OF SAMPLED SICK CHILDREN	AGE IN DAYS (if child is < 2 Months)	AGE IN MONTHS (if child is 2-59 months)	
351				
352				
353				
354				
355				
356				
357				
358				
359 360				
361				
362				
363				
364				
365				
366				
367				
368				
369				
370				
371				
372				
373				
374				
375				

Facility No.:	Team No.:
Facility Name:	_ Closing Date:

		TOTAL NUMBER OF OBSERVATIONS/EXITS			
	TOTAL NUMBER OF	ADMINISTERED			
	HEALTH WORKERS INTERVIEWED	ANC	FAMILY PLANNING	SICK CHILD	NOTE
	INTERVIEWED	ANC	PLAININING	SICK CHILD	NOTE
TOTAL (FROM					
INVENTORY -					
QUESTIONNAIRE)					
		TOTAL NUMBER OF OBSERVATIONS/EXITS ASSOCIATED WITH LISTED HEALTH WORKERS			
	HEALTH WORKER	WITH LISTED HEALTH WORKERS			
	SERIAL NUMBER		FAMILY		
	(Staff Listing Form)	ANC	PLANNING	SICK CHILD	NOTE
	, ,				

ADDITIONAL DHS PROGRAM RESOURCES

DHSprogram.com	
Statcompiler.com	
Search DHS Program in your iTunes or Google Play store	
userforum.DHSprogram.com	
www.youtube.com/DHSProgram	
DHSprogram.com/Data	
spatialdata.DHSprogram.com	
Learning.DHSprogram.com	
en access to Stata, SPSS and R code Github.com/DHSprogram cators for public use.	
Twitter www.twitter.com/ DHSprogram	□ (%) □ 3.772
LinkedIn www.linkedin.com/ company/dhs-program	
Blog	
	Statcompiler.com Search DHS Program in your iTunes or Google Play store userforum.DHSprogram.com www.youtube.com/DHSProgram DHSprogram.com/Data spatialdata.DHSprogram.com Learning.DHSprogram.com Github.com/DHSprogram Twitter www.twitter.com/ DHSprogram LinkedIn www.linkedin.com/ company/dhs-program